
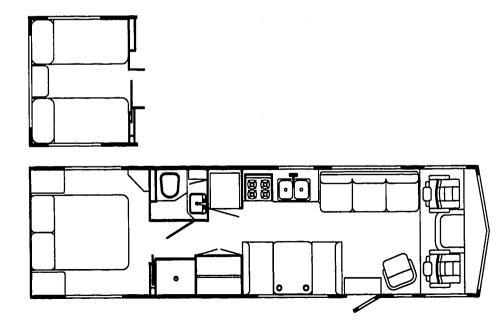
1994 ICF31RQ E27 E28 E29





ACCESSORIES GROUP OPERATOR MANUAL

KEY	PART NUMBER	U/M	DESCRIPTION
	054185-B8-000	EA	MANUAL, OPERATOR 94 SUNRISE - F-SERIES
	092318-01-000	EA	BINDER-3 RING, MOTOR HOME MANUAL
	092319-01-000	EA	POCKET PAGE-3 RING BINDER, PLASTIC
	112106-01-000	DW	TOP LEVEL DRAWING-F, 1994

AUDIO VIDEO GROUP PATIO ENTERTAINMENT CENTER

KEY	PART NÚMBER	U/M DESCRIPTION	
	108847-01-000	EA BRACKET-ANTENNA GROUND	
	110469-01-000	EA SPEAKER-4" X 6", OVAL - MAGNADYNE F46XB-12	
	110470-01-01A	EA GRILLE-SPEAKER, OVAL - 4" X 6" - BLACK - MAGNADYNE G46WI	
	087683-01-000	EA RADIO-AM/FM STEREO W/CASSETTE - AUDIOVOX 144D1559	
	090944-01-000	EA ANTENNA-RADIO, 16" RUBBER	
	109889-02-000	EA ANTENNA-SHAFT EXTENDER 2" - MAGNADYNE RV71EX2	
		RADIO SYSTEM & ANTENNA	
KEY	PART NUMBER	U/M DESCRIPTION	
	110267-01-000	EA RADIO-AM/FM STEREO, AUDIOVOX IM-200	
	077069-02-000	EA CABLE-ANTENNA, RADIO - EXTENSION 96" - ARA 6700667	
	090944-01-000	EA ANTENNA-RADIO, 16" RUBBER	
	081059-02-000	EA WIRE ASM-9-PIN, RADIO - AUDIOVOX 112B-1761	
	089340-02-000	EA GRILLE-SPEAKER, 6.5" SQUARE	
	089340-03-000	EA SPACER-GRILLE, 6.5° SQUARE - TAN - MAGNADYNE G514	
	094097-01-000	EA SPEAKER-RADIO, W/O GRILLE - 5.25" DIA - AUDIOVOX 110C3030	
	110469-01-000	EA SPEAKER-4" X 6", OVAL - MAGNADYNE F46XB-12	
	110470-01-01A	EA GRILLE-SPEAKER, OVAL - 4" X 6" - BLACK - MAGNADYNE G46WI	
		CB ANTENNA	

KEY PART NUMBER U/M DESCRIPTION

105248-01-000 EA ANTENNA-CB, ADVANCE 8604

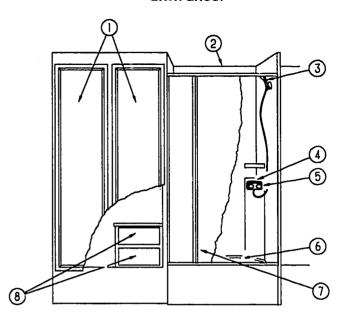
AUDIO VIDEO GROUP (CONTINUED) TV, VCR & COMPONENTS

KEY	PART NUMBER	U/M	DESCRIPTION
	098447-03-000	EA	TV-13", COLOR W/JACK - U.S MAGNAVOX RR1342C
			FROM: 00-00-00 THRU: 08-29-93
	098447-07-000	EΑ	TV-13", COLOR W/JACK - U.S MAGNAVOX RR1342C
			FROM: 08-30-93 THRU: 99-99-99
	098447-07-700	EΑ	REMOTE-TV, MAGNAVOX RR1342C
	098447-04-000	EΑ	TV-13", COLOR W/REMOTE - CANADIAN - MAGNAVOX RR133OW
			FROM: 00-00-00 THRU: 08-29-93
	098447-03-700	EΑ	REMOTE-TV, MAGNAVOX XR1333C
	098447-08-000	EΑ	TV-13*, COLOR W/JACK - CANADIAN - MAGNAVOX XR1332C
			FROM: 08-30-93 THRU: 99-99-99
	098447-08-700	EΑ	REMOTE-TV, MAGNAVOX XR1333C
	098448-04-000	EA	VCR-VHS CABLE READY - REMOTE - MAGNAVOX VR9110
			FROM: 00-00-00 THRU: 07-18-93
	098446-04-700		REMOTE F/MODEL #9110 ONLY
	098446-05-000	EA	VCR-VHS CABLE READY- REMOTE - MAGNAVOX VR9120
			FROM: 07-19-93 THRU: 99-99-99
	098446-05-700		REMOTE CONTROL F/MODEL #9120 ONLY
	092310-02-000		TV-COLOR, 9" - AC/DC - W/REMOTE - MAGNAVOX RD0945
	092310-02-700		REMOTE-TV, MAGNAVOX RD0945
	086757-03-000		CONTROL CENTER-SWITCH, VCR/TV - MAGNADYNE VCS-6
	086777-05-000		PLATE-WALL, ANTENNA 1 OUTPUT IVORY - WINEGARD RV-0921
	093214-01-02A		GRILL-SPEAKER, 4" BROWN
	098819-01-000		SPEAKER-2 WATT, 8 OHM - 4°
	099717-01-000		TIEDOWN-TV, STRAP ON FEMALE END IS 22.8° LONG
	099717-02-000		TIEDOWN-TV, STRAP ON FEMALE END IS 28.7° LONG
	076319-09-000		WALLPLATE-CABLE RECEPTACLE, TV - SINGLE - BROWN
	076319-08-000		WALLPLATE-CABLE RECEPTACLE, TV - SINGLE - IVORY
	086777-01-000 076319-12-000		WALLPLATE-TV CABLE, WANTENNA SWITCH - IVORY
	082134-01-000		CONNECTOR-COAXIAL, ONE PIECE
	086756-01-000		ADAPTER-TV, CABLE TO CABLE - WINEGARD F-81M SPLITTER-TV, 2 WAY
	076319-03-000		CABLE-COAXIAL, 75 OHM
	076319-08-000		ADAPTOR-CABLE ROOF PLATE, WINEGARD RPJ-1
	0,0019-00-000	-A	ADAL FOR OADLE NOOF PLATE, WINEGARD REST

TV ANTENNA

KEY	PART NUMBER	U/M DESCRIPTION	
	076319-01-000	EA ANTENNA-TV, ROOF MOUNT - 44.5" MAST - RVA W02	
	076319-01-700	EA HEAD-ANTENNA, AMPLIFIED - WINEGARD# RVSA U/V	
	076319-01-701	EA GEAR-ELEVATING, PLASTIC - WINEGARD# 2200046	
	076319-01-702	EA SHAFT ASM-ELEVATING, WINEGARD# RVP-400A	
	076319-01-703	EA BEARING-NYLON, 5'OD - WINEGARD# 3200656	
	076319-01-705	EA GROMMET-NYLON, 7/8"ID - WINEGARD# 3200658	
	076319-01-706	EA CRANK-ELEVATING, W/SET SCREW - WINEGARD# 5755100	
	076319-01-707	EA SPRING-HANDLE, WINEGARD# 5160800	
	076319-01-709	EA PLATE-DIRECTIONAL, FOR HEAD - WINEGARD #3200644	
	076319-01-711	EA BASE & LIFT ASM - 2762802	
	076319-01-712	EA PLATE-CEILING, WINEGARD# 3200608	
	076319-01-713	EA PLATE-BASE, STEEL - WINEGARD# 3100523	

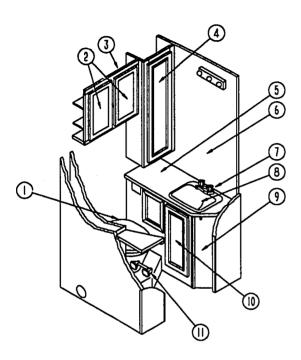
BATH GROUP



BATHROOM CABINET & COMPONENTS

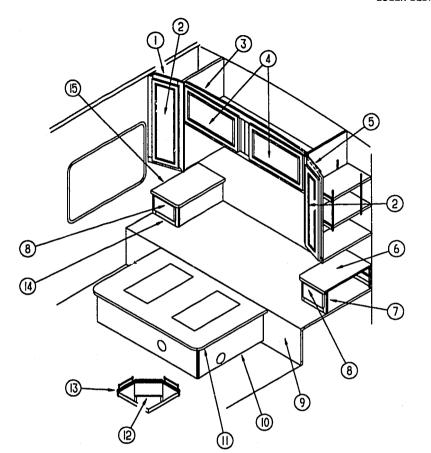
KEY	PART NUMBER	U/M	DESCRIPTION
1	M06803-11-E07	EA	GOOR ASM-W/O HARDWARE - 410 X 1660
2	101805-01-01A	EA	SURROUND-SHOWER, OFF WHITE
3	103092-02-000	EΑ	SHOWER HEAD-W/HOSE, CANADIAN
3	103092-01-000	EΑ	SHOWER HEAD-W/60" HOSE, US
	103092-01-700	EA	BRACKET ONLY-CLEAR FOR SHOWER
	103092-01-701	EΑ	BRACKET ONLY-BONE FOR SHOWER
4	075606-01-000	EΑ	PANEL-FAUCET BACK, SHOWER - 5" X 9" - PLASTIC
5	075241-05-000	EΑ	FAUCET-SHOWER, BONE
6	M02429-07-000	EΑ	PAN-SHOWER
	066436-01-000	EΑ	NUT-SLIP, TAILPIECE - 1.5"
	066440-01-000	EA	STRAINER-SHOWER, W/RUBBER WASHER
7	089318-01-000	EΑ	DOOR-SHOWER, HINGED - W/GOLD FRAME - PLASTIC - 29.8" WIDE
	089318-02-000	EΑ	JAMB-EXPANDER
	057671-01-000	EΑ	COVER-SCREW, #8 - PLASTIC - OFF WHITE
	089318-01-700	EΑ	STRAP F/SHOWER DOOR
	089318-01-701	EA	VINYL SWEEP
	089318-01-702	EΑ	BUSHING W/ARM
	092574-01-703	EA	GOLD DOOR PULL - COASTAL 8149G
	092574-01-704	EA	SCREW-GOLD, #6 3/8 - COASTAL 638G
	092574-01-705	EΑ	MAGNETIC STRIP-56.9" - COASTAL 98-41
	092574-01-707	EA	PIVOT BUSHING - 18712B
8	P11023-03-E07	EA	DRAWER COMPLETE-SLIDE
	057671-01-000	EA	COVER-SCREW, #8 - PLASTIC - OFF WHITE

BATH GROUP (CONTINUED) BATHROOM CABINET & COMPONENTS



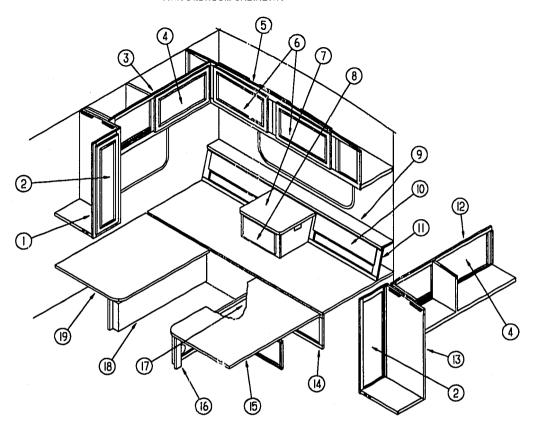
-		OMPONENTS		
		PART NUMBER		DESCRIPTION TO THE PROPERTY OF
	1	067487-02-000		TOILET-12.37", IVORY - FOOT FLUSH - THETFORD
		063740-01-700		LEVER-WATER, THETFORD 12514
		063740-01-708		BOLT PACKAGE-CLOSET, THETFORD 12524
		063740-01-710		LINK, THETFORD 12513
		063740-01-713		SEAL-BALL VALVE TO BOWL, THETFORD 12502
		063740-01-714		VALVE ASM-WATER, THETFORD 12492
		083740-01-717		TUBE-FLUSH, TOILET - THETFORD 12509
		063740-02-700		SEAT & COVER, PARCHMENT - THETFORD 20829
		063641-01-000		FLANGE-CLOSET, TOILET - 4" X 3" - US
		024676-02-000		FLANGE-CLOSET, 4" X 3" - ABS - CANADIAN
	2	M06803-06-E07		DOOR-W/O HARDWARE - 285 X 500
	3	111178-01-E07	EΑ	CABINET ASM-LINEN
	4	M06803-10-E07		DOOR-W/O HARDWARE - 275 X 925
	5	106300-11-E27	EΑ	COUNTERTOP ASM
	5	106300-11-E28		COUNTERTOP ASM
	5	106300-11-E29	EΑ	COUNTERTOP ASM
	6	058331-51-000	EΑ	MIRROR-GLASS, SAFETY - 660 X 1016MM
	7	075240-06-000	EΑ	FAUCET-LAVATORY, BONE
		091253-01-000	EΑ	GASKET-FAUCET, LAVATORY/GALLEY
	8	096927-01-01A	EΑ	SINK-LAVATORY, RECTANGULAR - PLASTIC - BONE
		096927-01-700		SINK-STOPPER
		096927-01-701	EΑ	TAILPIECE-SINK
	9	P06300-01-E27	EΑ	CABINET ASM-LAVATORY, W/O DOORS OR HARDWARE
	9	P06300-01-E28	EΑ	CABINET ASM-LAVATORY, W/O DOORS OR HARDWARE
	9	P06300-01-E29	EΑ	CABINET ASM-LAVATORY, W/O DOORS OR HARDWARE
	10	M06803-12-E07	EΑ	DOOR-W/O HARDWARE - 285 X 500
	11	075452-02-000	EΑ	HOLDER-TOILET TISSUE, BRASS
		075453-02-000		BAR-TOWEL, 18" BRASS
		100357-01-000	EΑ	ROD-TOWEL, BRASS W/ENDS BENT FOR BACK OF BATH DOOR
		102089-13-E07		WOOD RAIL - TOWEL RACK - RIGHT SIDE - 26" LONG
		102089-14-E07	EΑ	WOOD RAIL - TOWEL RACK - LEFT SIDE - 26" LONG
		M87868-10-E07		DOOR-CABINET BATH
		094485-02-01A	EΑ	KNOB-DOOR, BRASS - INTERTEK YDLC20
				FROM: 00-00-00 THRU: 09-17-93
		094485-03-01A	EΑ	KNOB-DOOR, BRASS - THUNADER L132PB
				FROM: 09-18-93 THRU: 99-99-99
		102920-01-01A		HINGE-DOOR, SPRING LOADED - BRASS
		104013-02-D35	EΑ	DOOR ASM-SLIDING
		103874-01-000		HANGER-SLIDING DOOR
		101859-02-E27		SHELF ASM-BATH
		101859-02-E28		SHELF ASM-BATH
		101859-02-E29	EΑ	SHELF ASM-BATH

BEDROOM GROUP QUEEN BEDROOM CABINETRY



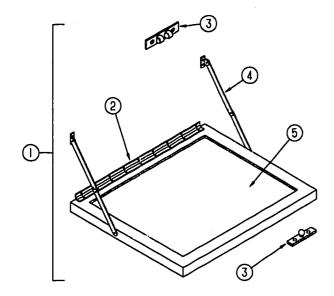
KEY	PART NUMBER	LI/M	DESCRIPTION
1	110625-01-E07		CABINET-SHIRT CLOSET, W/O DOOR OR HARDWARE
•	009112-01-000		FLANGE-1" ROD. CLOTHES - PLASTIC - OFF WHITE
	042438-01-000		DOWEL-WOOD, CLOTHES ROD - 1° DIAMETER X 4'
2	M06803-10-E07		DOOR-W/O HARDWARE - 275 MM X 925 MM
3	M08852-01-E10		CABINET-OVERHEAD, W/O DOORS OR HARDWARE - EUROPEAN OPTION
3	106523-01-E07		CABINET-OVERHEAD, W/O DOORS OR HARDWARE
4	M06803-82-E10		DOOR-W/O HARDWARE W/O MIRROR - 400 MM X 710 MM - EUROPEAN OPTION
4	M06803-13-E07		DOOR-W/O HARDWARE W/MIRROR - 400 MM X 710 MM
•	108536-04-03A		MIRROR-GLASS SHINDIG. 317X627
			FROM: 00-00-00 THRU: 08-08-93
	108536-04-07A	EΑ	MIRROR-GLASS INTERLUDE, 317X627
			FROM: 08-09-93 THRU: 99-99-99
5	110625-02-E07	EΑ	CABINET-SHIRT CLOSET, W/O DOOR OR HARDWARE
	009112-01-000	EΑ	FLANGE-1" ROD, CLOTHES - PLASTIC - OFF WHITE
	042438-01-000	EΑ	DOWEL-WOOD, CLOTHES ROD - 1" DIAMETER X 4"
6	110626-12-E27	EΑ	COUNTERTOP-NIGHTSTAND
6	110626-12-E28	EA	COUNTERTOP-NIGHTSTAND
6	110626-12-E29	EΑ	COUNTERTOP-NIGHTSTAND
7	P10626-02-E27	EΑ	CABINET-NIGHTSTAND W/COUNTERTOP
7	P10626-02-E28	EΑ	CABINET-NIGHTSTAND W/COUNTERTOP
7	P10626-02-E29	EΑ	CABINET-NIGHTSTAND W/COUNTERTOP
8	M05971-56-E07	EΑ	DRAWER-CABINET, W/O HARDWARE - 155 MM X 290 MM FACE SIZE
9	P10624-01-000		CABINET-COMPARTMENT, W/O CARPET OR TOP
10	P10623-01-E07	EΑ	CABINET-QUEEN BED W/O TOP
11	M05706-05-000		TOP-QUEEN BED CABINET
12	111236-15-E07		WEDGE-TV
13	111236-01-E07		SHELF ASM-TV, W/BRASS RAILING & WEDGE - 420 MM X 410 MM
	105219-01-E07		SHELF ASM-W/BRASS RAILING - 273 MM X 274 MM
	084070-02-000		POST-END, 2.4" - BRASS
	084071-15-000		ROD-BRASS, 210 MM LONG
	058331-17-000		MIRROR-GLASS, SAFETY - 8.75" X 12.5"
	105004-01-01A		MOLDING-MIRROR, VINYL WRAPPED - OAK
14	P10626-01-E27		CABINET-NIGHTSTAND W/COUNTERTOP
14	P10626-01-E28		CABINET-NIGHTSTAND W/COUNTERTOP
14	P10626-01-E29		CABINET-NIGHTSTAND W/COUNTERTOP
15	110626-11-E27		COUNTERTOP-NIGHTSTAND
15	110626-11-E28		COUNTERTOP-NIGHTSTAND
15	110626-11-E29	EA	COUNTERTOP-NIGHTSTAND

BEDROOM GROUP (CONTANUED) TWIN BEDROOM CABINETRY



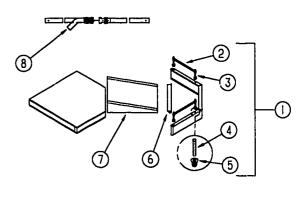
KEY	PART NUMBER	U/M DESCRIPTION	KEY	PART NUMBER	U/M C	DESCRIPTION
1	110946-01-E07	EA CABINET-SHIRT CLOSET, W/O DOOR OR HARDWARE	10	110826-12-E07	EA D	DOOR-W/O HARDWARE - FABRIC COVERED - 176 MM X 802 MM - EITHER SIDE
	009112-01-000	EA FLANGE-1" ROD, CLOTHES - PLASTIC - OFF WHITE			((E27,E29)
	042438-01-000	EA DOWEL-WOOD, CLOTHES ROD - 1" DIAMETER X 4"	10	110826-12-E08	EA C	DOOR-W/O HARDWARE - FABRIC COVERED - 176 MM X 802 MM - EITHER SIDE
2	M06803-15-E07	EA DOOR-W/O HARDWARE - 305 MM X 1015 MM			(E28)
3	111185-01-E07	EA CABINET-OVERHEAD, W/O DOOR OR HARDWARE	11	110826-01-E07	EA C	CABINET-NIGHTSTAND, W/COUNTERTOPS - W/O DOORS OR DRAWER (E27,E29)
	111775-01-01A	EA RAIL-DECORATIVE, 1830 MM - OAK	11	110826-01-E08		CABINET-NIGHTSTAND, W/COUNTERTOPS - W/O DOORS OR DRAWER (E28)
	058331-A5-000	EA MIRROR-GLASS, SAFETY - 398 MM X 516 MM	12	111186-01-E07	EA C	CABINET-OVERHEAD, W/O DOOR OR HARDWARE
4	M06803-02-E07	EA DOOR-W/O HARDWARE - 400 MM X 710 MM		111775-01-01A	EA F	RAIL-DECORATIVE, 1830 MM - OAK
5	111239-01-E07	EA CABINET-OVERHEAD, W/O DOORS OR HARDWARE		058331-A5-000	EA N	MIRROR-GLASS, SAFETY - 398 MM X 516 MM
6	M06803-02-E07	EA DOOR-W/O HARDWARE W/O MIRROR - 400 MM X 710 MM - EUROPEAN OPTION	13	110347-01-E07	EA C	CABINET-SHIRT CLOSET, W/O DOOR OR HARDWARE - DRIVER SIDE
6	M06803-13-E07	EA DOOR-W/O HARDWARE W/MIRROR - 400 MM X 710 MM		000112-01-000	EA F	FLANGE-1" ROD, CLOTHES - PLASTIC - OFF WHITE
7	110826-13-E07	EA COUNTERTOP-NIGHTSTAND CABINET (E27,E29)		042#38-01-000	EA D	DOWEL-WOOD, CLOTHES ROD - 1" DIAMETER X 4"
7	110826-13-E08	EA COUNTERTOP-NIGHTSTAND CABINET (E28)	14	P:0877-01-000	EA C	CABINET-COMPARTMENT, W/O TOP OR CARPET
8	M05971-59-E07	EA DRAWER-CABINET, W/O HARDWARE - 235 MM X 410 MM FACE SIZE	15	M04170-05-000	EA T	TOP-TWIN BED
9	110826-11-E07	EA COUNTERTOP-NIGHTSTAND CABINET (E27,E29)	16	P11184-01-E07	EA C	CABINET-TWIN BED W/O TOP
9	110826-11-E08	EA COUNTERTOP-NIGHTSTAND CABINET (E28)	17	M06803-68-E07	EA C	DOOR-W/O HARDWARE - 305 MM X 555 MM - DRIVER SIDE TWIN BED CABINET
			18	P10828-01-E07	EA C	CABINET-TWIN BED W/O TOP
			19	M04170-04-000	EA 1	TOP-TWIN BED, PASSENGER SIDE

BEDROOM GROUP (CONTINUED)



		TV STAND	
KEY	PART NUMBER	U/M DESCRIPTION	
1	084357-02-E07	EA STAND-FOLD DOWN, TV - W/MIRROR	
2	084413-01-000	EA HINGE-CONTINUOUS, W/HOLES	
3	084451-01-000	EA CATCH-TV SHELF, BRASS	
4	084412-01-000	EA SUPPORT-HINGED (PAIR)	
5	084356-08-000	EA INSERT-TV STAND, W/SUPPORT HINGE - METAL - OFF WHITE	
5	058331-14-000	EA MIRROR-GLASS, SAFETY - 14" X 12.7"	

BEDROOM GROUP (CONTINUED)



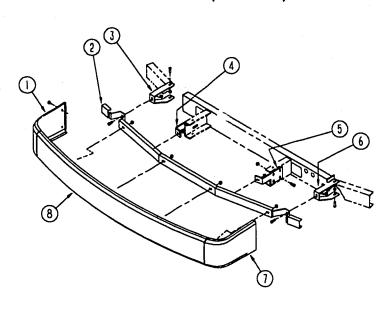
TV SHELVES

KEY	PART NUMBER	U/M	DESCRIPTION
1	111236-01-E07	EA	SHELF ASM-TV, W/BRASS RAILING & WEDGE - 420 MM X 410 MM
2	084071-15-000	EA	ROD-BRASS, 210 MM LONG
3	084070-02-000	EA	POST-END, 2.4° - BRASS
4	105247-01-000	EΑ	NUT-INSERT, 8-32 THREAD X .394" LONG - STAFAST PRODUCTS
5	105246-01-000	EΑ	POST-ANCHOR
6	103186-01-01A	FT	MOLDING-EDGE, SHELF78" WIDE - PLASTIC - RAMBLING OAK
7	111236-15-E07	EΑ	WEDGE-TV
8	099717-01-000	EΑ	TIEDOWN-TV, STRAP ON FEMALE END IS 22.8" LONG

REAR BUMPER, TRAILER HITCH & COMPONENTS

KEY	PART NUMBER	U/M	DESCRIPTION
1	102944-01-000	EA	BRACKET ASM-TIRE CARRIER
1	102944-02-000	EA	BRACKET ASM-TIRE CARRIER (FORD)
2	078678-02-000	EA	PLATE-MOUNTING, BUMPER - REAR
3	078668-01-000	EA	SUPPORT ANGLE-BUMPER, REAR
4	083376-01-000		SKID PLATE
5	102945-03-000	EA	BRACKET ASM-BUMPER, REAR
6	103228-01-05A		CAP-END, BUMPER - REAR - DRIVER OR PASSENGER SIDE
-	094362-02-000		CLIP-CHRISTMAS TREE, FLAT HEAD5" X .95"
7	083425-07-000		TIRE-7.50XR16 LRD, MICHELIN XPS RIB - GAS
7	007324-04-000		TIRE-8R19.5 LRD, MICHELIN XZA - DIESEL OPTION
•	051377-01-000		STEM-VALVE, TR 500 - DIESEL OPTION
	051377-03-000		STEM-VALVE, TRO 600HP - GAS
	089359-03-000		WHEEL-STEEL, 16' X 6'K - 8 HOLE - PRIMED - GAS
	095853-01-000		WHEEL-STEEL, 16' X 6K - E8TZ - 1015 - A - ACCURIDE 28375-12
	083030-01-000		FORD #E8TZ-1015-A (FORD)
			FROM: 00-00-00 THRU: 08-01-93
	095853-02-000	EA	WHEEL-STEEL, 16 X 6K, F2TA-1015-NA ACCURIDE 28513-7 (FORD)
	083033-02-000	EM	FROM: 08-02-93 THRU: 99-99-99
	034513-01-000	E A	PIN-HITCH-3/16 WIRE
8 9	034512-01-000		PIN-LOCKING-DRAWBAR
10	077617-01-000		
10	0//61/-01-000	EA	HITCH ASM W/O DRAWBAR
	107707 01 000		FROM: 00-00-00 THRU: 10-19-93
10	107707-01-000	EA	HITCH ASM W/O DRAWBAR
			FROM: 10-20-93 THRU: 99-99-99
11	103099-01-04A		BUMPER-REAR, ASH GRAY
12	102945-04-000		BRACKET ASM-BUMPER, REAR
	097744-02-000	EA	HOUSING-TRAILER PIN, 48"
			FROM: 00-00-00 THRU: 10-26-93
	113589-02-000	EΑ	CONNECTOR-SOCKET, TRAILER - GENERAL 433601
			FROM: 10-27-93 THRU: 99-99-99
	097745-02-000	EA	HOUSING-RECEPTACLE, TRAILER - 48" WIRE LENGTH
			FROM: 00-00-00 THRU: 10-26-93
	113589-01-000	EΑ	CONNECTOR-PLUG, TRAILER - GENERAL 433501

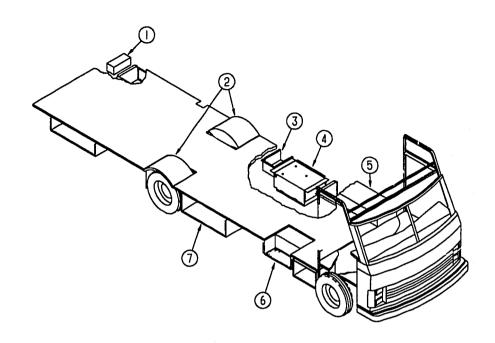
CHASSIS GROUP (CONTINUED)

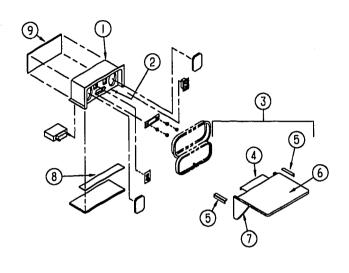


FRONT BUMPER

KEY	PART NUMBER	U/M	DESCRIPTION
1	103692-01-03A	EA	PANEL-FACIA, BUMPER - FRONT RIGHT - ASH GRAY
2	103512-01-000	EΑ	CHANNEL ASM-BUMPER
3	103497-01-000	EA	BRACE-BUMPER, FRONT
4	086140-03-000	EA	SUPPORT-FRONT BUMPER, PASSENGER SIDE - 9.1" X 4" - STEEL
5	086140-04-000	EΑ	SUPPORT-FRONT BUMPER, DRIVER SIDE - 9.1" X 4" - STEEL
6	103611-01-000	EA	BRACE-BUMPER, FRONT
7	103692-02-03A	EA	PANEL-FACIA, BUMPER - FRONT LEFT - ASH GRAY
8	103758-01-E27	EA	BUMPER ASM-FRONT, W/DRIVER & PASSENGER SIDE FACIA PANELS
	087234-01-000	EA	NUT-JACK, 1/4" X 20 THREADS, MOLLY - ARDEN 8-L. JN BRASS

CHASSIS GROUP (CONTINUED)



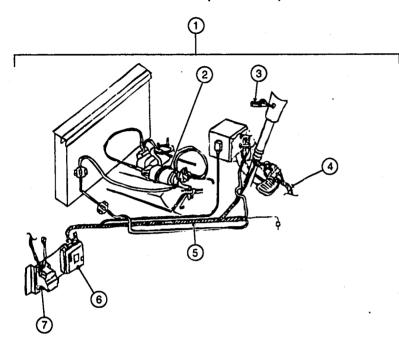


STORAGE COMPARTMENTS & WHEELWELLS

KEY 1 2 3 4 5 6	PART NUMBER 085967-01-000 102921-01-000 102979-01-000 078137-04-000 103036-02-000 077848-01-000 091176-01-000 0103032-06-000 017516-01-000 020167-04-000 0556748-01-000	/M DESCRIPTION A COMPARTMENT-SEWER HOSE, 6" X 6.6" X 17.8" - PLAST A WHEELWELL - PLASTIC A BOX-POWER CORD A TRAY-COMPARTMENT, GENERATOR - 29.1" WIDE X 22.4 A COMPARTMENT ASM-STORAGE A STEP-PULLOUT A STEP-PULLOUT, W/BRACKETS - BLACK A SUPPORT-BASE-ENTRANCE STEP A COMPARTMENT ASM-STORAGE A FLAP-MUD, 14" X 18" - BLACK A GUARD-DIRT A TIEDOWN-BATTERY, 8.4" TUBE A PLUG-CAP, 1.5" DIAMETER - BLACK	
	056748-01-000	A PLUG-CAP, 1.5" DIAMETER - BLACK	
	061420-01-000	A PLUG-PLASTIC, 1.75" - BROWN	

PATIO ENTERTAINMENT CENTER

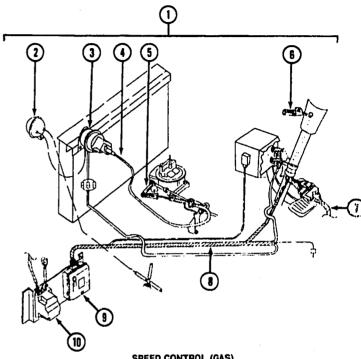
KEY	PART NUMBER 104897-03-01A		DESCRIPTION BOX-ENTERTAINMENT CENTER - OFF WHITE
2	104899-01-C05	EΑ	PLATE-RADIO MOUNTING
3	105230-01-E01		SHELF
4	105377-01-01A		BRACKET-TABLE HANGER, OFF WHITE
5	105376-01-02A		HINGE-CONTINUOUS, 2" X 140 MM - OFF WHITE
6	105230-11-E01		SHELF
7	105230-12-E01		SUPPORT-SHELF
8	104898-01-01A		PLATE-PLASTIC, BOTTOM - 19.38" X 3.1" - OFF WHITE
9	104898-02-01A	EA	PLATE-PLASTIC, REAR - 16.1" X 6.3" - OFF WHITE



SPEED CONTROL (DIESEL) FROM: 00-00-00 THRU: 01-31-94

KEY	PART NUMBER	U/M DESCRIPTION
1	102362-02-000	EA SPEED CONTROL, DANA 59L111020P
2	094369-01-706	EA SERVO-DANA# 53D-11116-R
3	102362-02-700	EA CONTROL SWITCH & LEVER - 8D-08X63-F
4	102362-01-703	EA HARNESS-PIVOT SW TO WIPER CONTROL, DANA 59C-02973
5	102362-01-704	EA HARNESS-MAIN WIRING, DANA 59D-02975
6	102362-01-701	EA REGULATOR-ELECTRONIC, DANA 57C-08X13-R
7	102362-01-702	EA WIPER CONTROL MODULE-DANA# 66C-00061
	094863-01-704	EA HOUSING-4 PIN, SPEED CONTROL - DANA 59C-02291
	102362-02-701	EA JUMPER WIRE ASSEMBLY - 59C-3003
	102362-02-702	EA STOP LAMP-CRUISE RELEASE SW 59C-3008 GM15644318
	094389-02-700	EA CABLE-SERVO, DANA 59C-02262
	094369-02-701	EA VACUUM REGULATOR-DIESEL, DANA# 59B-02117
	094369-02-702	EA EXTENSION-WIRE HARNESS, DANA# 59C-02279

CHASSIS GROUP (CONTINUED)



SPEED CONTROL (GAS) FROM: 00-00-00 THRU: 09-12-93

KEY	PART NUMBER	U/M	DESCRIPTION
1	102362-04-000	EΑ	SPEED CONTROL, DANA 59L-111022-B
2	094369-01-705	EΑ	VACUUM RESERVOIR, DANA 59C-02249
3	094369-01-706	EΑ	SERVO, DANA 53D-11116-R
4	102362-01-700	EΛ	CABLE ONLY-REF" ACEMENT, DANA 59C-03001
5	102362-01-706	EΑ	THROTTLE STUD, DANA 59A-02979
6	102362-01-707	EΑ	CONTROL SWITCH & LEVER ASM, DANA 53D-08X63-F
7	102362-01-703	EA	HARNESS ASM-PIVOT SW. TO WIPER, DANA 59C-02973
8	102362-01-704	EΑ	HARNESS ASM-MAIN WIRING, DANA 59D-02975
9	102362-01-701	EA	REGULATOR ASM-ELECTRONIC, DANA 57C-08X13-R
10	102362-01-702	EΑ	WIPER CONTROL MODULE, DANA 66D-00061
	102362-01-705	EA	THROTTLE RETAINER CLIP, DANA 59A-02821
	094863-01-704	EΑ	HOUSING-4 PIN, DANA 59C-02291

CHASSIS GROUP (CONTINUED) CHASSIS MISCELLANEOUS

	CHASSIS MISCELLANEOUS					
VEV	DART WILLIAM					
KET	PART NUMBER 070579-06-000		DESCRIPTION PLATE-ANCHOR, W/7/16 WELD NUT - 1.5" X 3.3"			
	077001-01-000		ANGLE-MOUNTING, ROOF PANEL - V ANGLE - 3" X 2.4" X 1.5"			
	103136-01-000		BRACKET-SUPPORT, UPPER, HINGE, RH			
	103136-02-000		BRACKET-SUPPORT, UPPER, HINGE, LH			
	110934-01-000		CONNECTOR-PLASTIC, BARB 5/16 KEVCO TC 7055			
	113007-01-000		PIN-SPRING, .375 X 3.00 IN (FORD)			
			FROM: 08-09-93 THRU: 99-99-99			
	087234-01-000	EA	NUT-JACK, 1/4 X 20 THD, MOLLY ARDEN 8-L,JN BRASS			
			MOUNTS LICENSE PLATES			
	093719-01-000	EA	HOSE-OIL FILL, PREFORMED 90 DEGREE BEND			
	076310-01-000		SHEET-RUBBER, RADIATOR BAFFLE12" X 15" X 62" - BLACK			
	098443-03-000		SUPPORT-SHIELD, EXHAUST - 1.5" X 29.2" - STEEL - PRIMED			
	075307-03-000	EA	SHIELD-HEAT, LP			
	101544-01-000	EA	SHIELD-HEAT, EXHAUST - 19.7" X 28.9" - STEEL			
	105732-02-000	EA	TRAY ASM-GENERATOR			
			FRONT SHOCKS			
			rnoni snocks			
KEY	PART NUMBER	U/M	DESCRIPTION			
	104993-01-000	ĒΑ	SHOCK ABSORBER-GAS, P30 FRONT - BILSTEIN B46-1173			
			DRIVESHAFT			
			DNIVESHAFI			
KEY	PART NUMBER	U/M	DESCRIPTION			
	075302-16-000	EA	DRIVESHAFT ASM-YOKE/YOKE/BEARING, 46.72°			
			FROM: 00-00-00 THRU: 01-31-94			
	075302-18-000	EA	DRIVESHAFT ASM-YOKE/BEARING/SPLINE, 33.79"			
			FROM: 00-00-00 THRU: 01-31-94			
	075302-19-000	EA	DRIVESHAFT ASM-SPLINE/YOKE/YOKE, 50.99*			
			FROM: 00-00-00 THRU: 01-31-94			
	075466-01-000		UNION-INVERTED FLARE TUBE, 1/4" REPLACED BY 88498-02			
	083415-01-000		SHIELD-HEAT, DRIVESHAFT BEARING - 4" X 5.5" - STEEL			
	085771-03-000	EA	NUT-HEX, FLARE PREVAILING TORQUE - GRADE G DRIVESHAFT			
			TIRE COVERS			
VEV	DART WILLDER	****	RECODISTION			
KEY	PART NUMBER		DESCRIPTION COVER THE COLL CUMPIER			
	104408-09-E27		COVER-TIRE, 32" - SUNRISE			
	104408-10-E27 108163-02-01A		COVER-TIRE, 34" - SUNRISE - DIESEL OPTION COVER ASM-TIRE, 19.5" CHEVY - DIESEL - CHROME - EXTERIOR TRIM OPTION			
			INSERT-TIRE COVER, 19.5° CHEVY - ASH GRAY - EXTERIOR TRIM OPTION			
	108560-03-02A 108163-01-01A	EA	COVER ASM-TIRE, 16" CHEVY - GAS - CHROME - EXTERIOR TRIM OPTION			
	108560-02-02A	FΔ	INSERT-TIRE COVER, 16" CHEVY - ASH GRAY - EXTERIOR TRIM OPTION			
	TOODOG OF OF		MODELL-ING ONE T - NOT GUALT - EXTENIOR IMIN OF HOLD			
			ELECTRIC STEP			
VEV	PART NUMBER	1181	DESCRIPTION			
NG I	075723-02-000		SPACER-SWITCH, W/HOLE2" X .9" X 2" - METAL - OFF WHITE			
	094708-01-01A		STEP-ENTRY DOOR, ELECTRIC - SINGLE - KWIKEE 2813			
	094707-02-700		MOTOR REPLACEMENT KIT - MODELS 32 & 28 - KWIKEE 9520			
	094707-02-702		GEAR KIT - KWIKEE 9525			
	094707-02-703		PARTS KIT, (BEARINGS & PINS) - KWIKEE 9530			
	094707-02-704		CONNECTOR KIT-MOTOR, KWIKEE 9537			
	094707-02-705		CONTROL UNIT, (ORANGE) - KWIKEE 9513			
	094708-02-700		CONVERSION KIT 28 SERIES - 9570 KWIKEE			
	094708-03-700		LINKAGE ASM F/28 SERIES - 95/2			
	P01713-01-000		SWITCH ASM-ELECTIC STEP W/SEAL			
			FROM: 09-13-93 THRU: 99-99-99			
	113285-01-01A	ĘΑ	SEAL-STEP, SWITCH - BLACK			
			FROM: 09-13-93 THRU: 99-99-99			
			- · · · · · · · · · · · · · · · · · · ·			

CHASSIS GROUP (CONTINUED) 19.5° CHEVY STAINLESS STEEL WHEEL LINERS

KEY	PART NUMBER	U/M DESCRIPTION
	091209-01-000	EA LINER-WHEEL, 19.5" - STAINLESS STEEL - SET OF 4 - KAPER 1954-ION
	091209-01-700	EA LINER-WHEEL, 19.5" FRONT - 10 LUG - CHEVY P-30
	091209-01-701	EA LINER-WHEEL, 19.5" REAR-10 LUG-CHEVY P-30 SINGLE
	091209-01-702	EA COVER-AXLE, 19.5° FRONT - 10 LUG - CHEVY P-30
	091209-01-703	EA COVER-AXLE, 19.5" REAR - 10 LUG - CHEVY P-30
	091209-01-704	EA COVER-LUG NUT
	095012-03-000	EA EXTENSION-VALVE STEM, DUAL WHEEL
	095012-04-000	EA STABILIZER-VALVE STEM EXTENSION, DICOR AG-STA-2
	077030-02-000	EA EXTENSION-VALVE STEM, 1.25"
		FROM: 00-00-00 THRU: 07-18-93
		16" FORD CHROME WHEEL LINERS

KEY	PART NUMBER	U/M DESCRIPTION
	091209-08-000	EA LINER-WHEEL, SET OF 4 - 16" - CHROME - KAPER II 1604-10FOL
	091209-08-700	EA LINER-WHEEL, 16" FRONT - W/AXLE COVER - 10 LUG
	091209-08-701	EA LINER-WHEEL, 16" REAR - 10 LUG
	091209-08-702	EA COVER-AXLE, 16" REAR - 10 LUG
	091209-01-704	EA COVER-LUG NUT
	091209-11-702	EA JAMB NUT (LONG) REAR
	095012-03-000	EA EXTENSION-VALVE STEM, DUAL WHEEL
	095012-04-000	EA STABILIZER-VALVE STEM EXTENSION, DICOR AG-STA-2
	077030-02-000	EA EXTENSION-VALVE STEM, 1.25°
		FROM: 00-00-00 THRU: 07-18-93

16" FORD WHEEL COVERS

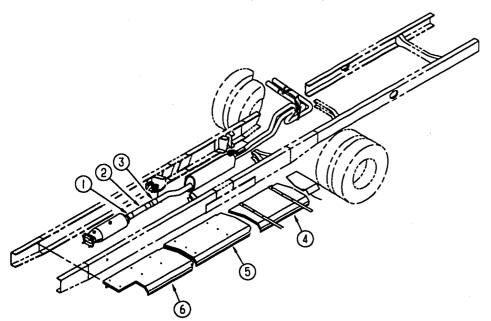
KEY	PART NUMBER 098532-01-000 098532-01-700 098532-01-701	/M DESCRIPTION A COVER-WHEEL, FORD - 16* - SET OF 4 - DICC A COVER-LUG NUT, FORD - CHROME - DICCOR: A COVER-LUGHEL FORD - 16*	

19.5" CHEVY WHEEL COVERS

KEY	PART NUMBER	U/M	DESCRIPTION
	109443-01-000	EA	WHEEL-COVER 4/SET 19.5 W/HDW DICOR SHAG95
	109443-01-700	EA	WHEEL-COVER 19.5 SHAG 95 L ONLY DICOR
	109443-01-701	EA -	SET-BRACKET, 1 FRONT WHEEL - SHAG95-FBS DICOR
	109443-01-702	EA	SET-BRACKET, 1 REAR WHEEL - SHAG95-RBS DICOR
	109443-01-703	EA	CAP-CENTER, HUB - DICOR - SP-AUCAP

LUG WRENCH & LEVERAGE BAR

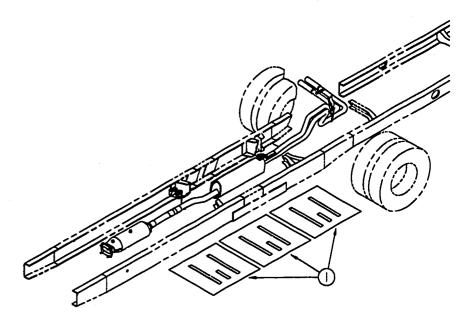
KEY	PART NUMBER	U/M	DESCRIPTION
	080208-01-000	EA	LUG WRENCH, 1.06 X 1.00
	080208-02-000	EΑ	BAR-LEVERAGE, LUG WRENCH



EXHAUST SYSTEM (FORD)

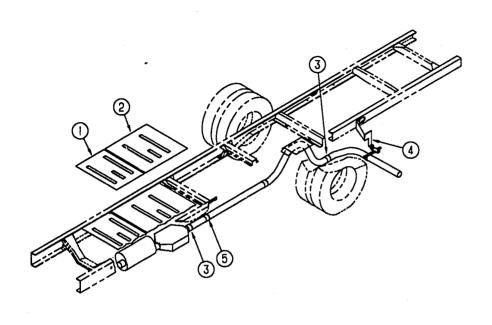
KEY	PART NUMBER	U/M DESCRIPTION
1	094918-03-000	EA CLAMP-EXHAUST, 2.5"
2	096753-02-000	EA PIPE-EXHAUST, FORD - 2.5" X 14.8"
3	108084-01-000	EA PIPE-EXHAUST, STRAIGHT - FORD - 2.5 ID X 5°
4	098795-02-000	EA SHIELD-EXHAUST, 35.4" X 19.8" - GALVANIZED STEEL
		FROM: 00-00-00 THRU: 11-28-93
5	098795-03-000	EA SHIELD-EXHAUST, CENTER - 49.5" X 19.8" - GALVANIZED STEEL
		FROM: 00-00-00 THRU: 11-28-93
6	098795-01-000	EA SHIELD-EXHAUST, 41" X 19.8" - GALVANIZED STEEL
		FROM: 00-00-00 THRU: 11-28-93
	098443-03-000	EA SUPPORT-SHIELD, EXHAUST - 1.5" X 29.2" - STEEL - PRIMED

CHASSIS GROUP (CONTINUED)



HEAT SHEILDS (FORD) FHOM: 11-29-93 THRU: 99-99-99

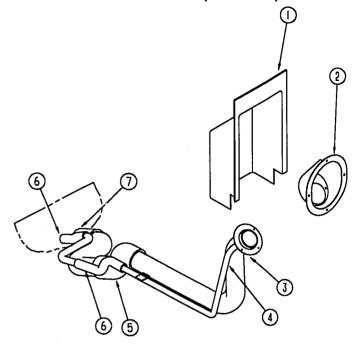
KEY PART NUMBER 1 01544-06-000 EA SHIELD-HEAT, EXHAUST - STEEL



EXHAUST SYSTEM (CHEVY)

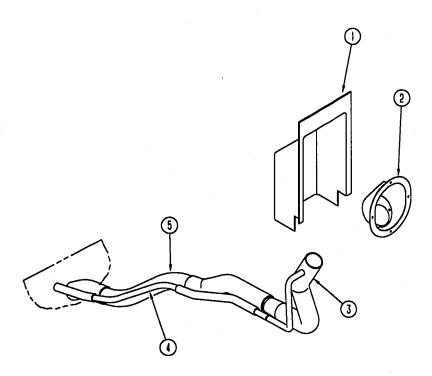
KEY	PART NUMBER	U/M	DESCRIPTION
1	101544-01-000	EΑ	SHIELD-HEAT, EXHAUST - 19.7" X 28.9" - STEEL
2	101544-02-000	EA	SHIELD-HEAT, EXHAUST - 30" X 28.9" - STEEL
3	094918-01-000		CLAMP-EXHAUST, 3° - GUILLOTINE STYLE
-			FROM: 00-00-00 THRU: 06-30-93
4	095190-01-000	EΑ	HANGER-EXHAUST, 4" X 1.4"
			FROM: 00-00-00 THRU: 06-30-93
	098833-02-000	EΑ	BRACKET-EXHAUST, HANGER
			FROM: 07-01-93 THRU: 99-99-99
	095222-02-000	EA	BRACKET-EXHAUST, UPPER - W/BEND & NUTS
			FROM: 00-00-00 THRU: 06-30-93
	095223-03-000	EΑ	BRACKET-EXHAUST, LOWER
			FROM: 00-00-00 THRU: 06-30-93
	095523-06-000	EΑ	BRACKET ASM-EXHAUST, UPPER
			FROM: 00-00-00 THRU: 06-30-93
	099887-01-000	EΑ	SUPPORT-TAILPIPE
			FROM: 00-00-00 THRU: 06-30-93
5	098608-02-000	EΑ	PIPE-EXHAUST, SINGLE
			FROM: 00-00-00 THRU: 06-30-93
	098762-05-000	EA	EXTENSION-EXHAUST, STRAIGHT - 3" OD X 7.9" LONG - SST
			FROM: 07-01-93 THRU: 99-99-99
	110236-01-000	EΑ	PIPE-EXHAUST, EXTENSION
	081918-01-000	EΑ	EXTENSION-EXHAUST, 2.25'OD X 9.44" - STAINLESS STEEL

CHASSIS GROUP (CONTINUED)



FUEL SYSTEM (FORD)

K	EY	PART NUMBER	U/M	DESCRIPTION
1		072447-04-000	EΑ	SHROUD-FUEL FILL, UPPER - PLASTIC
2		095854-01-03A	EA	SHROUD-FUEL FILL, ASH GRAY
3		078200-01-000	EA	GASKET-FUEL FILL, 3.5"OD X 2"ID
4		095606-01-000	EA	NECK-FUEL FILL, W/CHECK VALVE - L-SHAPED - 18.2" LONG
5		100156-01-000	EA	HOSE-FUEL FILL, 8.3" LONG W/2" ID
6		066732-03-000	FT	HOSE-FUEL FILL, .75" ID
7		007111-02-000	EA	HOSE-FUEL FILL, 2.00 ID - IN 3FT LENGTHS
		007063-01-000	FT	HOSE-GAS 1/4"ID X 1/2"OD
		084884-01-000	EΑ	PLUG-BRASS, 3/8°
		080081-01-000	EA	STRAP-MOUNTING, FUEL LINE - 2" X 32"



FUEL SYSTEM (CHEVY)

	012771-07-000	6,71	CHILDOD TOLL TILL, OF TELL TO	5110
2	095854-01-03A	EA	SHROUD-FUEL FILL, ASH GRAY	
3	078200-01-000	EA	GASKET-FUEL FILL, 3.5"OD X 2"ID	
4	098804-01-000	EA	PIPE-VENT, FUEL FILL - 12" LONG	
5	098805-01-000	EA	PIPE-FUEL, FUEL FILL - 11.4' LONG	3
	084884-01-000	EA	PLUG-BRASS, 3/8"	
	007063-01-000	FĪ	HOSE-GAS 1/4"ID X 1/2"OD	
	044317-01-000	EA	HOSE-FUEL, 3/8" ID - DIESEL OPTI	ON
	024138-01-000		HOSE-FUEL, 5/16° ID	
	098779-01-000		COUPLER-FUEL LINE M14X1.5-6H	GM 15550219
				FROM: 00-00-00 THRU: 01-31-94
	098779-02-000	EA	COUPLER-FUEL LINE M16X1.5-6H	
				FROM: 00-00-00 THRU: 01-31-94
	087269-01-000	FA	TEE-1/4" X 1/4" X 1/4", BRASS	
	024142-01-000		TEE-BARB, 3/16" - PLASTIC	
l	054145-01-000	E/A	IEE-DAND, OF TO PERSON	

EA SHROUD-FUEL FILL UPPER - PLASTIC

PART NUMBER

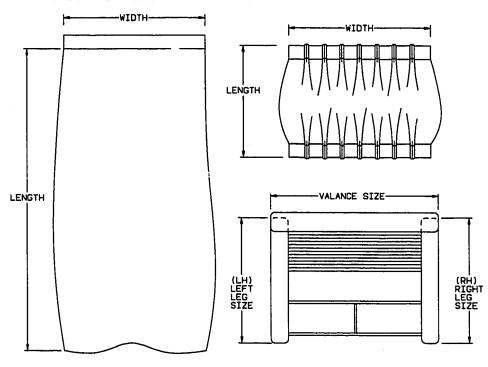
072447-04-000

U/M DESCRIPTION

CURTAIN & CUSHION GROUP

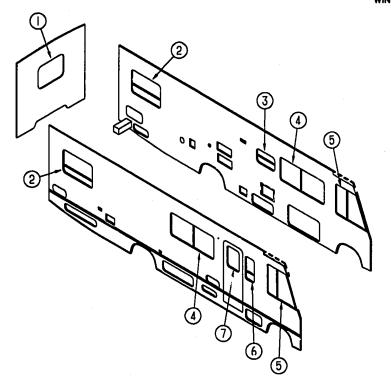
IN ORDER TO ASSIST OUR PARTS SALES DEPT. IN PROVIDING INTERIOR SOFTGOODS ITEMS, PLEASE INCLUDE THE SERIAL NUMBER AND THE COLOR CODE NUMBER FROM THE VEHICLE CERTIFICATION LABEL WHEN ORDERING. THIS LABEL IS LOCATED ON THE LEFT SIDEWALL AT THE END OF THE DASH (A-BODY), OR ON THE DRIVER'S DOOR LATCH PLATE (C-BODY).

AN EXAMPLE OF A COLOR CODE NUMBER IS 807, WHICH DESIGNATES AN OVERALL COLOR SCHEME OF A PARTICULAR UNIT. THE COLOR LISTED AFTER THE ITEM DESCRIPTION ON THE MICROFICHE, INDICATES THE OVERALL UNIT COLOR. ORDER THE ITEM YOU DESIRE ACCORDING TO UNIT COLOR CODE.



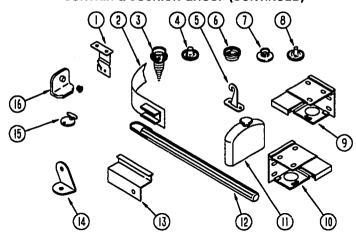
NOTE: USE THIS ILLUSTRATION WHEN DETERMINING LENGTH AND WIDTH MEASUREMENTS FOR CURTAINS. YOU WILL NOTE THE WIDTH MEASUREMENT IS TAKEN ON THE TOP OF THE CURTAIN WITH THE CURTAIN FULLY EXTENDED. THE LENGTH MEASUREMENT IS TAKEN FROM TOP TO BOTTOM. LEFT AND RIGHT WINDOW LEGS ARE DETERMINED WHEN FACING THE WINDOW.

CURTAIN & CUSHION GROUP (CONTINUED) WINDOW TREATMENT



```
KEY PART NUMBER
                      U/M DESCRIPTION
     107766-06-E27
                      EA VALANCE ASM-52° TWIST
     107766-08-E28
                      EA VALANCE ASM-52* TWIST
     107766-06-E29
                      EA VALANCE ASM-52" TWIST
     100281-85-E27
                      EA LEG-RH. PLAIN, W/O HOLE, 27"
     100281-85-E28
                      EA LEG-RH. PLAIN, W/O HOLE, 27"
     100281-85-E29
                      EA LEG-RH. PLAIN, W/O HOLE, 27"
     100281-86-E27
                      EA LEG-LH. PLAIN, W/O HOLE, 27"
     100281-86-E28
                      EA LEG-LH. PLAIN, W/O HOLE, 27°
     100281-86-E29
                      EA LEG-LH. PLAIN, W/O HOLE, 27"
     093475-55-03A
                      EA BLIND-MINI, 48 X 28 DROP (E27,E29)
     093475-55-04A
                      EA BLIND-MINI, 48 X 28 DROP (E28)
2
     107766-04-E27
                     EA VALANCE ASM-45° TWIST
2
     107766-04-E28
                     EA VALANCE ASM-45" TWIST
2
     107766-04-E29
                      EA VALANCE ASM-45° TWIST
2
                      EA LEG-LH. PLAIN, W/O HOLE, 27°
     100281-86-E27
2
     100281-86-E28
                      EA LEG-LH, PLAIN, W/O HOLE, 27°
2
     100281-86-E29
                      EA LEG-LH. PLAIN, W/O HOLE, 27"
2
     100281-87-E27
                      EA LEG-RH. PLAIN, W/HOLE, 27°
2
     100281-87-E28
                      EA LEG-RH. PLAIN, W/HOLE, 27°
2
     100281-87-E29
                      EA LEG-RH. PLAIN, W/HOLE, 27°
2
     093475-97-01A
                      EA BLIND-MINI, 39 X 28.5 DROP (E27,E29)
2
     093475-97-03A
                     EA BLIND-MINI, 39 X 28.5 DROP (E28)
3
     093475-32-16A
                     EA BLIND-MINI, 27 X 18.5 DROP (E27,E29)
3
     093475-32-17A
                     EA BLIND-MINI, 27 X 18.5 DROP (E28)
3
     109353-03-02A
                     EA BLIND-SLATS, 27" (E27,E29)
3
     109353-03-03A
                     EA BLIND-SLATS, 27° (E28)
                     EA CLIP-VALANCE SLAT MOUNTING, CLEAR PLASTIC - PAR
     109353-04-000
     111650-01-E27
                     EA VALANCE ASM-65" UNITY
     111650-02-E28
                     EA VALANCE ASM-65" UNITY
     111650-01-E29
                      EA VALANCE ASM-65" UNITY
     109234-29-E27
                      EA LEG-RH., 27°, PLAIN, W/O HOLE
     109234-29-E28
                     EA LEG-RH., 27", PLAIN, W/O HOLE
     109234-29-E29
                      EA LEG-RH., 27", PLAIN, W/O HOLE
     109234-30-E27
                     EA LEG-LH., 27°, PLAIN, W/O HOLE
     1C9234-30-E28
                     EA LEG-LH., 27°, PLAIN, W/O HOLE
     109234-30-E29
                      EA LEG-LH., 27", PLAIN, W/O HOLE
     093475-76-05A
                     EA BLIND-MINI, 60 X 28.5 DROP (E27.E29)
     093475-76-06A
                     EA BLIND-MINI, 60 X 28.5 DROP (E28)
     101668-30-D10
                     EA CURTAIN-38 X 80 TAPE TOP, RH. (E27,E29)
     101668-30-D09
                     EA CURTAIN-38 X 80 TAPE TOP, RH. (E28)
     101668-31-D10
                     EA CURTAIN-38 X 80 TAPE TOP, LH. (E27,E29)
     101668-31-D09
                      EA CURTAIN-38 X 80 TAPE TOP, LH. (E28)
     073260-42-D10
                      EA TIEBACK ASM-6 X 18 (E27,E29)
     073260-42-D09
                      EA TIEBACK ASM-6 X 18 (E28)
     101668-32-D10
                     EA CURTAIN ASM-40 X 40, TAPE TOP (E27,E29) (BUNK OPTION)
     101668-33-D10
                     EA CURTAIN ASM-38 X 125, TAPE TOP (E28) (BUNK OPTION)
                      EA VALANCE ASM-51.5*, UNITY
     111650-03-E27
     111650-04-E28
                     EA VALANCE ASM-51.5", UNITY
     111650-03-E29
                      EA VALANCE ASM-51.5", UNITY
     093475-82-04A
                      EA BLIND-MINI, 14.5 X 33 DROP (E27,E29)
                     EA BLIND-MINI, 14.5 X 33 DROP (E28)
     093475-82-05A
     084755-57-E07
                      EA SHADE ASM-PULL-27.25, W/O TRIM
                      EA TIEBACK/TIEDOWN-BED/CURTAIN/DOOR, 6" - PLASTIC - CLEAR
     057534-01-000
```

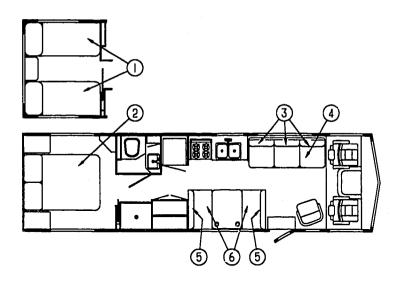
CURTAIN & CUSHION GROUP (CONTINUED)



CURTAIN, BLIND HARDWARE & TRACKS

			CONTAIN, DEIRD HANDWARE & TRACKS
KFY	PART NUMBER	LI/M	DESCRIPTION
1	084434-01-000		BRACKET-MOUNTING, ROLLER SHADE - 1 3/8"
ż	101031-01-000		TAPE-GLIDE, CURTAIN - 4.25" SPACING
3	029130-01-000		SCREW-SNAP SOCKET, #8 PH X 5/8"
3	029130-03-000		SCREW-SNAP SOCKET, #8 PH X 1"
4	029155-01-000		CAP-SNAP, 5/32" O.D. OF PIN
4	029155-02-000		CAP-SNAP, 7/64" O.D. OF PIN
5	109441-01-000		HOLD DOWN-BLIND, HOOK
6	029156-01-000	EA	SOCKET-SNAP, 9/16" O.D.
6	029156-02-000	EΑ	SOCKET-SNAP, 27/64° O.D.
7	029092-01-000	EA	STUD-SNAP, NICKEL
8	029093-01-000	EA	EYELET-SNAP, NICKEL
9	083170-01-000	EA	BRACKET-BLIND, LEFT SIDE WHEN FACING WINDOW
10	083170-02-000	EA	BRACKET-BLIND, RIGHT SIDE WHEN FACING WINDOW
11	093475-01-701	EΑ	END CAP-BLIND, W/STUD
12	093475-01-700	EA	WAND-BLIND, W/METAL CLIP - 8" LONG
13	105450-01-01A	EΑ	TRACK-CURTAIN, 30.8" LONG - ALUMINUM - OFF WHITE
14	099205-02-02A	EΑ	BRACKET-WRAPAROUND O/W
15	102555-01-000	EΑ	CLEAT-CORD, BLIND - OFF WHITE
16	106544-01-000		PULL-SHADE, BRASS
	106544-01-001		SCREW-BRASS, SHADE
	046867-01-000		GROMMET-BRASS - 7/16" ID X 1" OD
	048394-02-000		VELCRO TAPE-HOOK, ADHESIVE BACK75" WIDE - BEIGE
	068716-01-001		BRACE-90 DEGREE L-ANGLE, 192" - EXTRUDED ALUMINUM
	075943-01-000		BRACE-WINDOW VALANCE, 1" X 1.5" X 20" - ALUMINUM - BEIGE
	075943-09-000		BRACE-VALANCE, O/WHT 8.00 IN
	084432-06-000		SLAT-ROLLER SHADE, WOOD
	085283-01-000		BRACKET-HOLD BACK, CLEAR
	088792-01-000		VELCRO-HOOK, .75" WIDE - BEIGE
	088792-02-000		VELCRO TAPE-LOOP, ADHESIVE BACKED75° WIDE - BEIGE
	089522-02-000	EA	PANEL-LEG, TWO SIDED 31.5" LONG - PLASTIC - BLACK LEFT SIDE
	096843-01-000	EA	SPRING-REWIND, ROLLER SHADE
	101589-02-C05	EA	TRACK ASM-CURTAIN, WRAPAROUND
	105324-01-01A	EA	TRACK-CURTAIN, WRAPAROUND O/W
	105324-02-01A	EA	TRACK-CURTAIN, WRAPAROUND - PASSENGER SIDE - OFF WHITE
	105324-03-01A	EA	TRACK-CURTAIN, WRAPAROUND - DRIVER SIDE - OFF WHITE
	109353-04-000		CLIP-VALANCE SLAT MOUNTING, CLEAR PLASTIC
	089916-01-000	EΑ	MOUNT-WINDOW LEG, 23.75" - ALUMINUM - BLACK
			23.75° LONG

CURTAIN & CUSHION GROUP (CONTINUED)



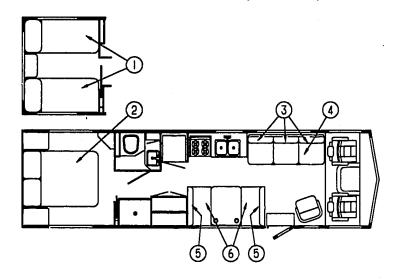
TWIN MATTRESS & BEDSPREAD

KEY	PART NUMBER	U/M	DESCRIPTION
1	101123-07-000	EA	MATTRESS COMPLETE-FOAM 32 X 79
1	P01123-07-000	EΑ	COVER-MATTRESS, 32 X 79, FOAM
1	085365-17-E27	EA	BEDSPREAD-33 X 80, THROW W/ROUND CORNER
1	085365-17-E28	EA	BEDSPREAD-33 X 80, THROW W/ROUND CORNER
1	085365-17-E29	EΑ	BEDSPREAD-33 X 80, THROW W/ROUND CORNER
1	104259-06-E27	EΑ	PILLOW-15 X 15 W/MAIN RUFFLE
1	104259-06-E28	EΑ	PILLOW-15 X 15 W/MAIN RUFFLE
1	104259-06-E29	EA	PILLOW-15 X 15 W/MAIN RUFFLE

QUEEN MATTRESS & BEDSPREAD

KEY	PART NUMBER	U/M DESCRIPTION	
2	101123-08-000	EA MATTRESS COMPLETE-FOAM 60 X 75	
2	P01123-08-000	EA COVER-MATTRESS, 60 X 75, FOAM	
2	102410-11-E27	EA BEDSPREAD-THROW W/6" RUFFLE, 60)"
2	102410-11-E28	EA BEDSPREAD-THROW W/6" RUFFLE, 60) "
2	102410-11-E29	EA BEDSPREAD-THROW W/6" RUFFLE, 60)*
2	104259-06-E27	EA PILLOW-15 X 15 W/MAIN RUFFLE	
2	104259-06-E28	EA PILLOW-15 X 15 W/MAIN RUFFLE	
2	104259-06-E29	EA PILLOW-15 X 15 W/MAIN RUFFLE	
2	081997-09-E27	EA PILLOW SHAM-W/4" RUFFLE	
2	081997-09-E28	EA PILLOW SHAM-W/4" RUFFLE	
2	081997-09-E29	EA PILLOW SHAM-W/4" RUFFLE	

CURTAIN & CUSHION GROUP (CONTINUED)



COUCH

3	111319-01-E27	EΑ	BED ASM-JACKKNIFE BACK, KNIFE EDGE, 74
3	111319-01-E28	EΑ	BED ASM-JACKKNIFE BACK, KNIFE EDGE, 74
3	111319-01-E29	EΑ	BED ASM-JACKKNIFE BACK, KNIFE EDGE, 74
3	P11319-01-E27	EΑ	COVER-BED, JACKKNIFE BACK, KNIFE EDGE, 74
3	P11319-01-E28	EA	COVER-BED, JACKKNIFE BACK, KNIFE EDGE, 74
3	P11319-01-E29	EΑ	COVER-BED, JACKKNIFE BACK, KNIFE EDGE, 74
	101085-10-000	EA	FRAME-74.5 X 16, BACK FRAME - JACKKNIFE
4	100032-43-E27	EA	BED-JACKKNIFE, SEAT, 74" TUCK, W/O ARMS
4	100032-43-E28	EA	BED-JACKKNIFE, SEAT, 74" TUCK, W/O ARMS
4	100032-43-E29	EΑ	BED-JACKKNIFE, SEAT, 74" TUCK, W/O ARMS
4	P00032-43-E27	EΑ	COVER-JACKKNIFE, SEAT, 74° TUCK, W/O ARMS
4	P00032-43-E28	EΑ	COVER-JACKKNIFE, SEAT, 74° TUCK, W/O ARMS
4	P00032-43-E29	EA	COVER-JACKKNIFE, SEAT, 74" TUCK, W/O ARMS
	101085-04-000	EΑ	FRAME-SEAT, 74,75°
	101085-06-000	EA	FRAME-BASE, 74,75°
	111637-01-E27	EA	· · · · · · · · · · · · · · · · · · ·
	111637-01-E28	EA	PILLOW ASM-22 X 22, K.E. W/WELT
	111637-01-E29	EA	

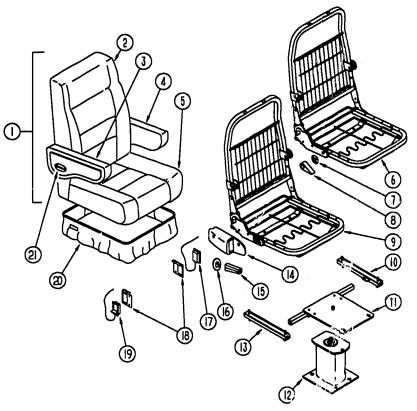
KEY PART NUMBER U/M DESCRIPTION

CURTAIN & CUSHION GROUP (CONTINUED) DINETTE CUSHIONS

KEY	PART NUMBER	U/M	DESCRIPTION
5	108141-01-E27	EΑ	CUSHION-13.5 X 38 X 5, DINETTE BACK
5	108141-01-E28	EΑ	CUSHION-13.5 X 38 X 5, DINETTE BACK
5 5	108141-01-E29	EΑ	CUSHION-13.5 X 38 X 5, DINETTE BACK
5	P08141-01-E27	EΑ	COVER-13.5 X 38 X 5, DINETTE BACK
5	P08141-01-E28	EΑ	COVER-13.5 X 38 X 5, DINETTE BACK
5	P08141-01-E29	EA	COVER-13.5 X 38 X 5, DINETTE BACK
5	078155-01-000	EΑ	STRAP-SNAP, BACKREST CUSHION
6	088927-87-E27	EΑ	CUSHION-23 X 38 X 5, DINETTE SEAT
6	088927-87-E28	EΑ	CUSHION-23 X 38 X 5, DINETTE SEAT
6	088927-87-E29	EΑ	CUSHION-23 X 38 X 5, DINETTE SEAT
6	M88927-87-E27	EA	COVER-23 X 38 X 5, DINETTE SEAT
6	M88927-87-E28	EΑ	COVER-23 X 38 X 5, DINETTE SEAT
6	M88927-87-E29	EA	COVER-23 X 38 X 5, DINETTE SEAT
			BUNK CUSHION
KEY	PART NUMBER	U/M	DESCRIPTION
	079145-06-000	EΑ	CUSHION-BUNK, 30" X 77" X 4"
	M79145-06-000	EΑ	COVER-CUSHION, BUNK
	102695-08-000	YD	TAPE-CARPET BIND, #481 BROWN
	102695-11-000	ΥD	TAPE-CART BIND, MATTRESS - 3/4" WIDE - LIGHT TAN

102695-12-000 YD TAPE-CART BIND, #474 LIGHT TAN - ESHCO 1 1/4"

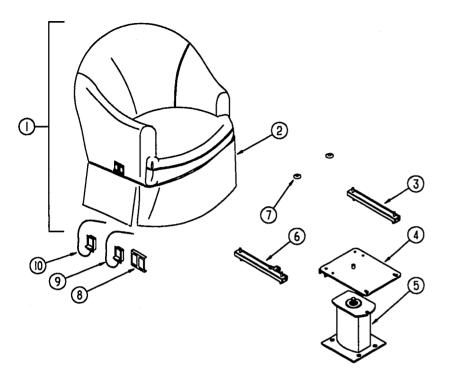
CURY/\IN & CUSHION GROUP (CONTINUED) DRIVER & PASSENGER BUCKET SEATS



KEY	PART NUMBER	U/M DESCRIPTION				
1	083909-64-E27	EA SEAT-BUCKET, W/ARMRESTS - W/O SKIRT				
			00 დ. √ ე	THRU:	07-18-93	
1	083909-64-E28	EA SEAT-BUCKET, W/ARMRESTS - W/O SKIRT				
		FROM:	00 75 00	THRU:	07-18-93	
1	083909-64-E29	EA SEAT-BUCKET, W/ARMRESTS - W/C SKIRT				
		FROM.	00-60	THRU:	07-18-93	
1	083909-65-E27	EA SEAT-BUCKET, W/ARMRESTS - W/O SKIRT				
		FROM:	07-1 93	THRU:	02-06-94	
1	083909-65-E28	EA SEAT-BUCKET, W/ARMRESTS - W/O SKIRT				
		FROM:	07-19-93	THRU:	02-06-94	
1	083909-65-E29	EA SEAT-BUCKET, W/ARMRESTS - W/O SKIRT				
		FROM:	07-19-93	THRÚ:	02-06-94	
1	083909-72-E27	EA SEAT-BUCKET, W/ARMRESTS - W/O SKIFIT	•			
		FROM:	02-07-94	THRU:	99-99-99	
1	083909-72-E28	EA SEAT-BUCKET, W/ARMRESTS - W/O SKIRT	•			
			02-07-94	THRU:	99-99-99	
1	083909-72-E29	EA SEAT-BUCKET, WARMRESTS - W/O SKIRT	•			
			02-07-94	THRU:	99-99-99	

141	JEN D	OUNEI SERIS						
	KEY	PART NUMBER	U/M	DESCRIPTION				
	2	M03445-70-E27		COVER-STRATON, BACK				
	2	M03445-70-E28		COVER-STRATON, BACK				
	2	M03445-70-E29		COVER-STRATON, BACK				
	3	111320-03-E27		ARMREST-RIGHT, BUCKET SEAT				
	3	111320-03-E28		ARMREST-RIGHT, BUCKET SEAT				
	3	111320-03-E29		ARMREST-RIGHT, BUCKET SEAT				
		P11320-03-E27		COVER-ARMREST, RIGHT				
		P11320-03-E28		COVER-ARMREST, RIGHT				
		P11320-03-E29	EΑ	COVER-ARMREST, RIGHT				
	4	111320-04-E27	EΑ	ARMREST-LEFT, BUCKET SEAT				
	4	111320-04-E28		ARMREST-LEFT, BUCKET SEAT				
	4	111320-04-E29		ARMREST-LEFT, BUCKET SEAT				
		P11320-04-E27		COVER-ARMREST, LEFT				
		P11320-04-E28		COVER-ARMREST, LEFT				
		P11320-04-E29	EA	COVED ADMDEST LEET				
	-			COVER-ARMREST, LEFT				
	5	M03445-71-E27	EA	COVER-STRATON, SEAT				
	_				FROM:	00-00-00	THRU:	07-18-93
	5	M03445-71-E28	EΑ	COVER-STRATON, SEAT				
					FROM:	00-00-00	THRU:	07-18-93
	5	M03445-71-E29	EA	COVER-STRATON, SEAT				
					FROM:	00-00-00	THRU:	07-18-93
	5	M05962-08-E27	EΑ	COVER-STRATON, SEAT				
	_				FROM:	07-19-93	THRIL	99-99-99
	5	M05962-08-E28	EΛ	COVER-STRATON, SEAT	1 1 10111.	0.1-10-00		33-33-33
	J	M03302-00-LE0		COVER-STRATON, SEAT	EDOM:	07 10 02	TUDIL	00.00.00
	-	MODOCO AO EGO		00VED 070470V 0547	FHOM:	07-19-93	IRHU:	88-88-88
	5	M05962-08-E29	EA	COVER-STRATON, SEAT				
					FROM:	07-19-93	THRU:	99-99-99
	6	M80906-07-000	EA	FRAME-SEAT, BACK & SPRING				
					FROM:	00-00-00	THRU:	01-31-94
		080730-02-000	EA	RECLINER-SEAT BACK, LEFT HAND)			
					FROM:	00-00-00	THRU:	01-31-94
	7	080730-06-000	EA	SHIELD - RECLINER HANDLE				
	8	080730-03-700		HANDLE KIT-RECLINER				
	•	080730-04-000		SCREW-RECLINER, HANDLE - KEIP	EB 3006	19-07		
	9	M80906-09-000		FRAME-SEAT, BACK & SPRING	L11 3000	,10-01		
	3	14100300-03-000		Phame-Seat, back & Staine	EDOM:	00.04.04	TUDU	00 00 00
		000700 07 000		DECUNED CEAT DACK LEFT HAVE		02-01-94	innu:	33.33.33
		080730-07-000	EA	RECLINER-SEAT BACK, LEFT HAND				
						02-01-94	THRU:	99-99-99
	10	069246-02-000		ADJUSTER-SLIDE, FORWARD & BA	CK			
	11	107921-05-000	EΑ	PLATE-TOP, W/SEAT BELT BAR				
	12	107921-01-000	EΑ	PLATE-SUB, FLOOR MOUNTED PEI	DESTAL	- W/9.75"	EXTENS	ION
		107921-06-000	EΑ	BEARING KIT-SEAT SWIVEL				
	13	069246-05-000		ADJUSTER-BUCKET SEAT W/LOCK	. FORW	ARD AND	BACK	
		069246-05-700		SPRING-ADJUSTER, FOR REMOTE				
		069246-05-701		CLIP-CABLE, FOR REMOTE				
	14	080730-09-000		SHIELD-RECLINER HANDLE				
	1-4				_			
	4-	090730-10-000		SCREW-RECLINER HANDLE SHIELI	٠			
	15	080730-08-000		HANDLE-RECLINER, BLACK				
	16	080730-11-000		SHIELD-RUBBER BOOT				
	17	089368-04-000		CABLE-SLIDE, W/SWITCH				
	18	097683-03-000	EΑ	BRACKET-REMOTE, SIDE MOUNT -	SINGLE	•		
	19	108049-01-000		CABLE W/SWITCH - 28", F/FLEXSTE				
		108049-02-000		CLIP-CABLE, PEDESTAL				
	20	071126-43-E27		SKIRT-BUCKET SEAT				
	20	071126-43-E28		SKIRT-BUCKET SEAT				
	20							
		071126-43-E29		SKIRT-BUCKET SEAT				
	21	111169-01-000		PLATE-BACK, ARMREST				
	21	111169-03-000		INSERT-ARMREST, OVAL DECAL -	HASCA			
		007221-01-000	EΑ	SPACER-SEAT, ADJUSTER				

CURTAIN & CUSHION GROUP (CONTINUED)



SWIVEL CHAIR

KEY	PART NUMBER	U/M DESCRIPTION
1	107957-01-E27	EA CHAIR-SWIVEL, W/O SKIRT
1	107957-01-E28	EA CHAIR-SWIVEL, W/O SKIRT
1	107957-02-E29	EA CHAIR-SWIVEL, W/O SKIRT
	P07957-01-E27	EA COVER-SWIVEL CHAIR
	P07957-01-E28	EA COVER-SWIVEL CHAIR
	P07957-02-E29	EA COVER-SWIVEL CHAIR
2	107977-01-E27	EA SKIRT-SWIVEL CHAIR
2	107977-01-E28	EA SKIRT-SWIVEL CHAIR
2	107977-01-E29	EA SKIRT-SWIVEL CHAIR
3	069246-06-000	EA ADJUSTER-SWIVEL CHAIR, FORWARD & BACK
4	107921-08-000	EA PLATE-TOP, W/O SEAT BELT BAR
	107921-06-000	EA BEARING KIT-SEAT SWIVEL
5	107921-01-000	EA PLATE-SUB, FLOOR MOUNTED PEDESTAL - W/9.75" EXTENSION
6	069246-08-000	EA ADJUSTER-SWIVEL CHAIR, REMOTE - FORWARD & BACK
7	007221-01-000	EA SPACER-SEAT, ADJUSTER
8	097683-02-000	EA BRACKET-MOUNT, REMOTE
9	108049-01-000	EA CABLE W/SWITCH - 28', F/FLEXSTEEL PEDESTAL
	108049-02-000	EA CLIP-CABLE, PEDESTAL
10	089368-04-000	EA CABLE-SLIDE, W/SWITCH
		·

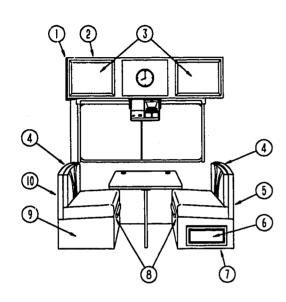
CURTAIN & CUSHION GROUP (CONTINUED) BUTTON, ASSIST HANDLE & SEAT BELT

KEY	PART NUMBER	J/M DESCRIPTION	
	070578-02-B29	A BUTTON-SCREW, STUD - #30 - VINYL	
	079349-04-E27	'D WELT ASM-NARROW, ACCENT	
	079349-04-E28	'D WELT ASM-NARROW, ACCENT	
	079349-04-E29	'D WELT ASM-NARROW, ACCENT	
	057759-01-000	A WASHER BRACKET-SEAT BELT, 4° DIAMETER	
	007021-01-000	A BELT-SEAT, 2" X 90" - BLACK	
	056271-02-000	A BELT-SEAT, 2" X 72" - BLACK	
	069178-02-000	A BRACKET-MOUNTING, ASSIST HANDLE - L ANGLE - W/HOLES - STEE	L
	070578-02-B29	A BUTTON-SCREW, STUD - #30 - VINYL	
	053552-02-AA8	A HANDLE-ASSIST, INTERIOR - ENTRY DOOR - VINYL - OFF WHITE	

FABRICS

KEY	PART NUMBER	U/M	DESCRIPTION
	089351-03-000	YD	VINYL-CEILING, DIAMOND DESIGN - 54" WIDE
	079680-07-000	YD	FABRIC-VINYL, 54" WIDE - BEIGE
	103907-01-01A	YD	FABRIC-VINYL, 54° WIDE - OFF WHITE
	079680-12-000	YD	VINYL-EXPANDED, 54" WIDE - OFF WHITE (SPARE TIRE COVER)
	072333-82-000	ΥD	FABRIC-CURTAIN, 54" WIDE - BEIGE (E27/E29)
	072333-90-000	ΥD	FABRIC-CURTAIN, 54" WIDE - TAN (E28)
	087272-03-000	YD	FABRIC-LINING, CURTAIN - 54" WIDE - IVORY
	105745-42-000	YD	FABRIC-CURTAIN/BEDSPREAD, PATTERNED - 54" WIDE (E27)
	105745-61-000	YD	FABRIC-CURTAIN/BEDSPREAD, PLAIN - 54° WIDE (E27)
	105745-43-000	YD	FABRIC-CURTAIN/BEDSPREAD, PATTERNED - 54" WIDE (E28)
	105745-63-000	YD	FABRIC-CURTAIN/BEDSPREAD, PLAIN - 54" WIDE (E28)
	105745-44-000	ΥD	FABRIC-CURTAIN/BEDSPREAD, PATTERNED - 54" WIDE (E29)
	105745-45-000	YD	FABRIC-CURTAIN/BEDSPREAD, PLAIN - 54" WIDE (E29)
	108446-45-000	ΥD	FABRIC-UPHOLSTERY, PATTERNED FLAT WOVEN - 54" WIDE (E27)
	108446-46-000	YD	FABRIC-UPHOLSTERY, PATTERNED WOVEN - 54" WIDE (E28)
	108446-47-000		FABRIC-UPHOLSTERY, PATTERNED VELOUR - 54° WIDE (E29)
	108446-48-000	YD	FABRIC-UPHOLSTERY, STRIPED WOVEN - 54" WIDE (E27)
	108446-57-000	YD	FABRIC-UPHOLSTERY, STRIPED VELOUR - 54" WIDE (E28)
	108446-51-000	YD	FABRIC-UPHOLSTERY, DOTTED VELOUR - 54" WIDE (E29)
	108446-49-000	YD	FABRIC-UPHOLSTERY, PLAIN VELOUR - 54" WIDE (E27)
	104233-74-000		FABRIC-UPHOLSTERY, PLAIN VELOUR - 54" WIDE (E28)
	108446-50-000	YD	FABRIC-UPHOLSTERY, PLAIN VELOUR - 54" WIDE (E29)
	075244-04-000	YD	FABRIC-VINYL, SHOWER CURTAIN - 72" WIDE - SALMON

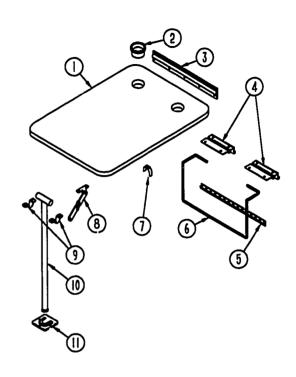
DINETTE GROUP



DINETTE CABINETRY

KEY 1 2 2	PART NUMBER 103128-02-C27 M05974-02-E27 M05974-02-E28	EA EA	DESCRIPTION END CAP ASM, OVERHEAD CABINET ASM-OVHD DINETTE CABINET ASM-OVHD DINETTE
2	M05974-02-E29		CABINET ASM-OVHD DINETTE
3	M06803-02-E07		DOOR ASM-W/O HARDWARE - 400 X 710
4	104787-01-E27	EΑ	PAD ASM-DINETTE
4	104787-01-E28	EA	PAD ASM-DINETTE
4	104787-01-E29	EΑ	PAD ASM-DINETTE
5	M04174-41-E07	EΑ	CABINET-SEATBACK RH
6	M06803-07-E07	EA	DOOR ASM-W/O HARDWARE - 255 X 485
7	M04175-41-E07	EA	CABINET-SEATBASE RH
8	081295-01-AA8	EA	SUPPORT-BED, DINETTE, 712 LG
9	M04175-49-E07	EA	CABINET-SEATBASE LH
10	M04174-49-E07	EΑ	CABINET-SEATBACK LH
	103596-11-C27	EA	SEAT ASM
	081518-01-B27	EA	SEAT-TOP, DINETTE - PLYWOOD

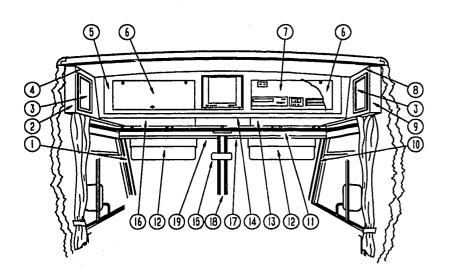
DINETTE GROUP (CONTINUED)



DINETTE TABLE

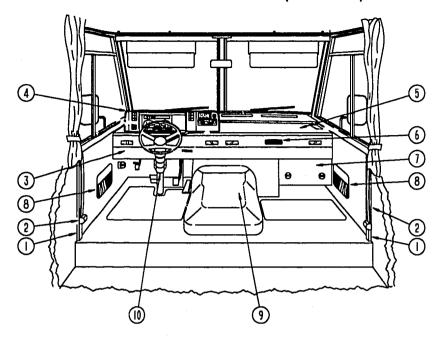
KEY	PART NUMBER	U/M DESCRIPTION
1	M02115-09-E07	EA TABLE-DINETTE, W/O EDGE BAND OR HARDWARE (E27,E29)
1	M02115-09-E01	EA TABLE-DINETTE, W/O EDGE BAND OR HARDWARE (E28)
2	064781-06-000	EA HOLDER-CUP, TWO STEP - OFF WHITE
3	053200-12-000	EA SUPPORT-TABLE, 23.5" - BEIGE
4	088410-02-000	EA BRACKET-LIFT, TABLE MOUNTED - OFF WHITE
5	024281-14-000	EA BRACKET-LIFT ROD, LOWER WALL MOUNTED - 22.12" - OFF WHITE
6	024275-12-000	EA ROD-TABLE LIFT, OFF WHITE
7	024283-01-000	EA CLIP-LEG, 1" X 1.125" OD - BLACK
8	024282-01-000	EA BRACE-TABLE LEG, HINGED
9	064050-05-000	EA HINGE-TABLE LEG, OFF WHITE
10	024276-23-000	EA LEG-TABLE, METAL - OFF WHITE
11	049493-12-000	EA CATCH-LEG, FLOOR MOUNTED - 2.5" X 2.7" - METAL - OFF WHITE
11	049493-11-700	EA CATCH-LEG, FLOOR MOUNTED - 2.5" X 2.7" - METAL - E-COAT

DRIVERS COMPARTMENT GROUP DRIVERS COMPARTMENT - UPPER



KEY	PART NUMBER	U/M	DESCRIPTION
1	103931-02-02A		COVER-INNER. A-PILLAR - DRIVERS
2	103128-09-D35		CAP-END, FRONT OVERHEAD, DRIVERS SIDE
3	M06803-04-E07		DOOR-CABINET, W/O HARDWARE - 255 MM X 485 MM
4	109561-02-E27		CABINET-FRONT OVERHEAD W/O DOOR, DRIVERS SIDE
4	109561-02-E28		CABINET-FRONT OVERHEAD W/O DOOR, DRIVERS SIDE
4	109561-02-E29		CABINET-FRONT OVERHEAD W/O DOOR, DRIVERS SIDE
	P09561-02-E07		BOTTOM-VINYL COVERED, FRONT OVERHEAD - DRIVERS SIDE
	104289-02-C05	EΑ	PAD-VINYL COVERED, 30.3" X 9.6" - ANGLED - DRIVERS SIDE
5	M05893-01-E07	EΑ	FACE-TV CABINET W/O DOORS, FRONT OVERHEAD
	106699-01-01A	EΑ	BRACKET-L-ANGLE, TV CABINET FACE - 5.1° LONG - OFF WHITE STEEL
	108911-01-E07	EΑ	TRIM-TV, 15.3" X 13.9" - WOOD
	100676-02-000	EΑ	STAND-VCR, STEEL
6	100708-06-000	EΑ	DOOR-GLASS, TV CABINET - W/O HARDWARE - 9.68" X 28.42"
	100710-01-01A		LOCK-TWIST TYPE
	100711-01-01A		HINGE-DOOR, GLASS
	100707-01-000		SPACER
	101272-01-000	EΑ	CATCH-GLASS DOOR
	101766-01-000	EΑ	PIN-SUPPORT, GLASS DOOR
7	103040-01-C05	EΑ	PANEL-HEADLINER FRONT OVERHEAD - PADDED - STANDARD
7	103040-02-C05		PANEL-HEADLINER FRONT OVERHEAD - PADDED - TV OPTION
7	103040-03-C05		PANEL-HEADLINER FRONT OVERHEAD - PADDED - TV/VCR/EUROPEAN OPTIONS
7	103040-04-C05	EΑ	PANEL-HEADLINER FRONT OVERHEAD - PADDED - TV/VCR/INVERTER OPTION
7	103040-05-C05		PANEL-HEADLINER FRONT OVERHEAD - PADDED - TV/INVERTER OPTION
8	109561-01-E27		CABINET-FRONT OVERHEAD W/O DOOR, PASSENGERS SIDE
8	109561-01-E28		CABINET-FRONT OVERHEAD W/O DOOR, PASSENGERS SIDE
8	109561-01-E29		CABINET-FRONT OVERHEAD W/O DOOR, PASSENGERS SIDE
9	103128-08-D35		CAP-END, FRONT OVERHEAD, PASSENGERS SIDE
	P09561-01-E07		BOTTOM-VINYL COVERED, FRONT OVERHEAD - PASSENGERS SIDE
	104289-01-C05		PAD-VINYL COVERED, 30.3" X 9.6" - ANGLED - DRIVERS SIDE
10	103931-01-02A		COVER-INNER, A-PILLAR - PASSENGERS
11	078811-05-C07		PANEL-HEADER W/RECEPTACLE CUTOUTS - 90.2" LONG - VINYL COVERED
12	082286-18-EB1		SUNVISOR-DRIVER OR PASSENGER - W/O POCKET
	102377-01-000		BRACKET-SUNVISOR, 1 PIECE - STEEL
	007211-01-000		HINGE-SUNVISOR
	074012-01-000		CLIP-SUNVISOR, SQUARE PINCH-ON
13	P03077-02-C05		SHELF-CABINET, PASSENGERS SIDE - VINYL COVERED
14	P04415-01-C05		SHELF-TV CABINET, VINYL COVERED
	100628-02-000		SHELF ASM-TV, STEEL
	101150-01-000		SUPPORT-SHELF, TV - PASSENGER SIDE - STEEL
	101150-02-000		SUPPORT-SHELF, TV - DRIVER SIDE - STEEL
	104417-01-E07		CABINET-BLANKET (STANDARD CABINET)
15	040714-01-000		MIRROR-REAR VIEW, W/ARM MOUNT & SET SCREW - GM# 911722
	067490-01-000		BUTTON-MIRROR, REAR VIEW
16	P03077-01-C05		SHELF-CABINET, DRIVERS SIDE - VINYL COVERED
17	078579-09-000	-	TRIM - WINDSHIELD - UPPER INNER - RIGHT - GRAY
18	079765-08-000		TRIM - WINDSHIELD - CENTER INNER - GRAY
19	078579-10-000	EA	TRIM - WINDSHIELD - UPPER INNER - LEFT - GRAY

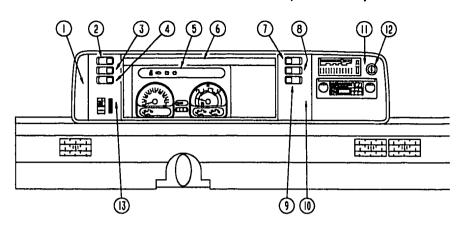
DRIVERS COMPARTMENT GROUP (CONTINUED)



DRIVERS COMPARTMENT - LOWER

KEY	PART NUMBER	U/M	DESCRIPTION
1	024700-44-000	EA	COVER-SIDEWALL ROLL BAR, OFF WHITE - 53"
1	024700-45-000	EΑ	COVER-SIDEWALL ROLL BAR, OFF WHITE - 12.8"
2	091990-01-01A	EA	SEAT BELT-SHOULDER HARNESS - DRIVERS/PASSENGERS - BLACK
	091990-01-700	EΑ	BOLT COVER
	109146-01-000	EΑ	BOLT-SHOULDER, SEATBELT
	103961-01-01A	EA	COVER-BRACKET, SEATBELT - OFF WHITE
	103961-02-01A	EA	COVER-BRACKET, SEATBELT - OFF WHITE - DRIVER DOOR OPTION
3	103812-01-02A		TRIM-DASH, LOWER - GRAY
4	111499-01-02A	EA	POD-INSTRUMENT PANEL, GRAY PLASTIC
5	P03817-06-000	EΑ	DASH ASM, W/O VINYL
	106569-02-02A		VINYL-LAMINATE, 26 OZ - 54" WIDE - GRAY
	105927-02-000		PANEL-DASH TOP, STEEL
6	104279-01-01A		DECAL-LOGO "SUNRISE" PASSENGERS SIDE DASH
7	095757-03-E27		COVER-HEATER W/CARPET (E27)
7	095757-03-D09		COVER-HEATER W/CARPET (E28)
7	095757-03-E29		COVER-HEATER W/CARPET (E29)
8	086120-01-E27		PAD-MAP POCKET, 12" X 16'
8	086120-01-E28		PAD-MAP POCKET, 12" X 16'
8	086120-01-E29		PAD-MAP POCKET, 12" X 16'
9	097552-01-000		COVER-MOTOR, W/O CARPET
9	114512-01-01A		COVER-MOTOR, W/O CARPET (6.5 DIESEL OPTION)
	075564-01-000		BRACKET-MOUNTING, MOTOR COVER
	114519-01-E07		TRIM-MOTOR COVER (6.5 DIESEL OPTION)
	092406-01-000	EA	TRIM-MOTOR COVER, ALUMINUM
			FROM: 00-00-00 THRU: 12-12-93
	113828-01-01A	EA	TRIM-MOTOR COVER, MILL
			FRCM: 12-13-93 THRU: 99-99-99
	039623-01-000		SEAL-MOTOR COVER, RUBBER BULB TYPE - BLACK
	111618-01-E10		TRAY ASM-BEVERAGE
	111618-13-E07		LID-BEVERAGE TRAY ASM
	046886-03-000		ASHTRAY-CHROME, W/COVER
10	103498-06-000	EA	BOOT-STEERING COLUMN, BLACK VINYL
•			

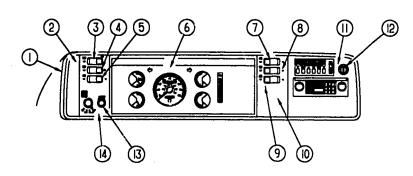
DRIVERS COMPARTMENT GROUP (CONTINUED)



INSTRUMENT CLUSTER (CHEVY)

KEY	PART NUMBER	U/M	DESCRIPTION
1	104056-01-01A	EΑ	APPLIQUE-BEZEL
2	108356-02-01A	EA	COVER-SWITCH W/DIMPLES, CARLING VVAZCOO BLA
2	108357-05-000	EA	SWITCH-ROCKER, SPDT ON/NONE/ON - RADIO POWER - CARLING V4D1000B-0
3	108356-02-01A	EΑ	COVER-SWITCH W/DIMPLES, CARLING VVAZCOO BLA
3	108357-09-000	EA	SWITCH-ROCKER, SPDT ON/NONE/MOM - DUAL BATTERY - CARLING V5D1000B
4	108356-02-01A	EA	COVER-SWITCH W/DIMPLES, CARLING VVAZCOO BLA
4	108357-06-000	EΑ	SWITCH-ROCKER, DPDT MOM/OFF/MOM - CARLING VLD1000B-0
			BATTERY DISCONNECT SWITCH OPTION
4	096241-03-000		SWITCH-BLANK
5	094796-05-000	EA	CLUSTER-INSTRUMENT PANEL, KILOMETERS - GM #16156355
			1993 GAS CHASSIS
5	094796-07-000	EΑ	CLUSTER-INSTRUMENT PANEL, KILOMETERS - GM #16167145
			1994 GAS CHASSIS
5	094796-06-000	EA	CLUSTER-INSTRUMENT PANEL, KILOMETERS - GM #16161325
_			1993 DIESEL CHASSIS
5	094796-08-000	EA	CLUSTER-INSTRUMENT PANEL, KILOMETERS - GM #16164645
			1994 DIESEL CHASSIS
6	103662-01-01A		BEZEL-INSTRUMENT PANEL
7	108356-04-01A		COVER-SWITCH W/DIMPLES & LENS, CARLING VVAGCOO
7	108357-10-000	EA	SWITCH-ROCKER, SPDT MOWOFF/MOM - LIGHTED - CARLING V8D1160B-0
_			GENERATOR OPTION
7	096241-03-000		SWITCH-BLANK
8	108356-02-01A		COVER-SWITCH W/DIMPLES, CARLING VVAZCOO BLA
8	108357-03-000	EA	SWITCH-ROCKER, SPDT ON/OFF/ON - CARLING V6D1000B-0
^	000044 00 000		REAR HEATER OPTION
8	096241-03-000		SWITCH-BLANK
9	096241-03-000		SWITCH-BLANK
10 11	104056-21-01A		APPLIQUE-BEZEL
12	104056-06-01A		APPLIQUE-BEZEL LIGHTER ASM-CIGARETTE - CASCO C213275
13	089294-01-000 104056-22-01A		APPLIQUE-BEZEL
13	100138-01-000		MODULE-DAYTIME RUNNING LIGHT - CANADIAN
	077031-01-000		FILM-BLACK, 1" X 1.75"
	077031-01-000		FILM-AMBER, 1" X 1.75"
	077031-02-000		FILM-WHITE, .75" X 1"
	103603-01-000		BULB-12V NO.74 0.12A WEDGE
	105615-01-000		FILM-PROTECTIVE CLEAR
	077539-01-000		BRACKET-MOUNTING, DASH PANEL • L/SHAPED • 2.5" X 1" X 1.5"
	062901-02-000		FUSE-5 AMPS, AUTOMOTIVE
	062901-05-000		FUSE-15 AMPS, AUTOMOTIVE
	062901-03-000		FUSE-15 AMPS, AUTOMOTIVE
	00500 1-01-000	LA	TOOL TO NITH OF NOTOTHOTITE

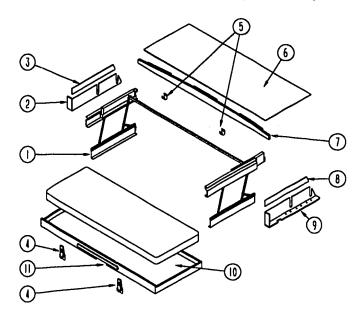
DRIVERS COMPARTMENT GROUP (CONTINUED)



DASH, GAUGES & SWITCHES (FORD)

KEY	PART NUMBER	U/M	DESCRIPTION
1	103862-04-01A	EA	BEZEL-INSTRUMENT PANEL
2	104056-01-01A	EA	APPLIQUE-BEZEL
3	108356-02-01A	EA	COVER-SWITCH W/DIMPLES, CARLING VVAZCOO BLA
3	108357-05-000	EA	SWITCH-ROCKER, SPDT ON/NONE/ON - RADIO POWER - CARLING V4D1000B-0
4	108356-02-01A	EA	COVER-SWITCH W/DIMPLES, CARLING VVAZCOO BLA
4	108357-09-000	EA	SWITCH-ROCKER, SPDT ON/NONE/MOM - DUAL BATTERY - CARLING V5D1000B-0
5	108356-02-01A	EA	COVER-SWITCH W/DIMPLES, CARLING VVAZCOO BLA
5	108357-06-000	EA	SWITCH-ROCKER, DPDT MOM/OFF/MOM - CARLING VLD1000B-0
			BATTERY DISCONNECT SWITCH OPTION
5	096241-03-000	EA	SWITCH-BLANK
6	094794-04-000	EA	CLUSTER-INSTRUMENT PANEL, KILOMETERS - FORD F3TD-10849-BA
7	108356-04-01A	EA	COVER-SWITCH W/DIMPLES & LENS, CARLING VVAGCOO
7	108357-10-000	EA	SWITCH-ROCKER, SPDT MOM/OFF/MOM - LIGHTED - CARLING V8D1160B-0
			GENERATOR OPTION
7	098241-03-000		SWITCH-BLANK
8	108356-02-01A	EA	COVER-SWITCH W/DIMPLES, CARLING VVAZCOO BLA
8	108357-03-000	EΑ	SWITCH-ROCKER, SPDT ON/OFF/ON - CARLING V6D1000B-0
			REAR HEATER OPTION
8	096241-03-000		SWITCH-BLANK
9	096241-03-000		SWITCH-BLANK
10	104056-21-01A		APPLIQUE-BEZEL
11	104056-06-01A	EΑ	APPLIQUE-BEZEL
12	089294-01-000	EΑ	LIGHTER ASM-CIGARETTE - CASCO C213275
13	096674-01-000	EΑ	NUT-HEADLAMP KNOB, BLACK
13	096675-01-000		KNOB - HEADLAMP - W/SHAFT
14	104056-24-01A		APPLIQUE-BEZEL
	100138-01-000		MODULE-DAYTIME RUNNING LIGHT - CANADIAN
	111915-03-000	EΑ	WIRE ASM-DAY RUN LAMPS, FUSE - CANADIAN
	103603-01-000	EA	BULB-12V NO.74 0.12A WEDGE
	077031-01-000		FILM-BLACK, 1" X 1.75"
	077031-03-000	EA	FILM-WHITE, .75" X 1"
	105615-01-000	FT	FILM-PROTECTIVE CLEAR
	111904-01-000	EA	INDICATOR ASM-TRANSMISSION - FORD F2US-78053

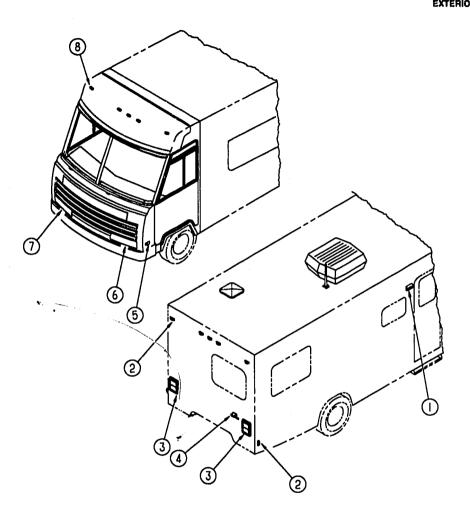
DRIVERS COMPARTMENT GROUP (CONTINUED)



FRONT BUNK-SINGLE

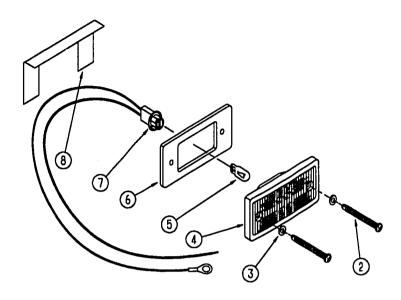
KEY	PART NUMBER	U/M	DESCRIPTION
1	076760-02-000	EA	BUNK HARDWARE (COMPLETE)
	076760-02-700	EA	SPRING-GAS-BUNK HARDWARE
2	101499-06-C05	EA	PANEL ASM BOTTOM DRIVERS - PADDED - USED W/BUNK
3	101497-08-C05	EA	PANEL ASM UPPER DRIVERS - PADDED - USED W/BUNK
4	042541-04-000	EA	LATCH-W/O STRIKE, BRASS
5	042541-05-000	EA	STRIKE-BRASS
6	103040-06-C05	EΑ	PANEL-HEADLINER FRONT OVERHEAD - PADDED - USED W/BUNK
7	P03199-01-C05	EA	BOARD ASM-TRIM, BUNK - CEILING MOUNTED
8	101497-07-C05	EA	PANEL ASM - UPPER PASSENGERS - PADDED - USED W/BUNK
9	101499-05-C05	EA	PANEL ASM. BOTTOM PASSENGERS - PADDED - USED W/BUNK
10	081717-03-E07	EΑ	BED ASM-BUNK, FRONT
11	094658-01-E07	EA	HANDLE-BUNK, OAK

ELECTRICAL GROUP EXTERIOR LIGHTS



JH LIG	HIS		
KEY	PART NUMBER	U/M	DESCRIPTION
1	097917-01-03A	EA	LIGHT-PORCH, ENTRY DOOR - GRAY
	008215-01-000	EA	BULB-12V, #100394 AMP
	097917-01-700	EA	LENS-LIGHT, PORCH
2	111102-01-000	EA	LAMP-MARKER, BASE - TRIPLEX 117XAS
2	111102-03-000	EA	LENS-MARKER LAMP, RED - TRIPLEX 117R
	036196-01-000	EA	BULB-12V, #194 · .27 AMP - BAYONETTE
3	081638-01-000	EA	TAILLIGHT-DOUBLE, W/BLACK TRIM - DRIVER OR PASSENGER SIDE
	037934-01-000	EΑ	BULB-12V, #1156 - 2.1 AMP - CLEAR GLASS
	037935-01-000	EΑ	BULB-12V, #1157 OR #2057 - 2.1 AMP - CLEAR GLASS
	081638-01-700	EΑ	LENS-TAILLIGHT, RED - BARGMAN 30-84-010
	081638-01-701	EA	LENS-TAILLIGHT, W/BACKUP - BARGMAN 30-84-700
	103355-01-03A	EΑ	POD-TAILLIGHT, ASH GRAY
4	066432-02-000	EA	LIGHT-LICENSE, BLACK
	066432-03-000	EΑ	BRACKET-LICENSE PLATE - BARGMAN 30-60-030
5	111102-01-000	EA	LAMP-MARKER, BASE - TRIPLEX 117XAS
5	111102-02-000	EA	LENS-MARKER LAMP, AMBER - TRIPLEX 118A
	036196-01-000	EΑ	BULB-12V, #19427 AMP - BAYONETTE
6	049186-02-000	EΑ	HEADLAMP CAPSULE-DRIVER, HIGH/LOW BEAM - RECTANGULAR - BLACK TRIM
	049188-02-000	EΑ	HEADLAMP CAPSULE-DRIVER, HIGH BEAM - RECTANGULAR - BLACK TRIM
7	049185-02-000	EA	HEADLAMP CAPSULE-PASSENGER, HIGH/LOW BEAM - RECTANGULAR - BLK
			TRIM
	049187-02-000		HEADLAMP CAPSULE-PASSENGER, HIGH BEAM - RECTANGULAR - BLACK TRIM
	P03783-01-000		WIRE ASM-HEADLAMP
	049359-01-000		SPRING-RETAINER, HEADLAMP - GM 496096
	110750-01-000		SCREW-ADJUSTING, HEADLAMP
	110783-01-01A		BRACKET-HEADLAMP, QUAD - PASSENGER - UNPAINTED
	110783-02-01A		BRACKET-HEADLAMP, QUAD - DRIVER - UNPAINTED
	089292-01-000		LIGHT-TURN, DRIVER OR PASSENGER - W/AMBER LENS
	037935-01-000		BULB-12V, #1157 OR #2057 - 2.1 AMP - CLEAR GLASS
8	102520-01-000		LIGHT-CLEARANCE, W/O SOCKET CONNECTIONS - AMBER
	036196-01-000		BULB-12V, #19427 AMP - BAYONETTE
	102540-01-000		SEAL-SCREW, ROUND - RUBBER
	102541-01-000		GASKET-CLEARANCE LIGHT
	102582-01-000		BRACKET-LIGHT, CLEARANCE - L-SHAPED METAL - 2.2" X 4.7"
	112823-01-000		SPLICE-REDUCER, 16-14 TO 18-22 - ETC BA-631X
	067789-02-000	EA	SOCKET-LAMP

ELECTRICAL GROUP (CONTINUED)



EXTERIOR CLEARANCE LIGHTS

KEY	PART NUMBER	U/M DESCRIPTION
2	000G39-08-24B	EA SCREW, SELF DRIVING
3	102540-01-000	EA SEAL-SCREW, ROUND - RUBBER
4	102520-01-000	EA LIGHT-CLEARANCE, W/O SOCKET CONNECTIONS - AMBER
5	036196-01-000	EA BULB - #1194 - CLEARANCE LIGHT
6	102541-01-000	EA GASKET-CLEARANCE LIGHT
7	087789-02-000	EA SOCKET ASMCAB MARKER
8	102582-01-000	EA BRACKET-LIGHT, CLEARANCE - L-SHAPED METAL - 2.2" X 4.7"

CONDUIT

KEY	PART NUMBER	U/M	DESCRIPTION
	041953-01-000	FT	CONDUIT-CONVOLUTE SLIT, .5'ID
	041953-03-000	FT	CONDUIT-CONVOLUTE SLIT, 1° ID (CLOTHES ROD COVER)
	041953-05-000	FT	CONDUIT-CONVOLUTE SOLID, .62" ID
	041953-06-000	FT	CONDUIT-CONVOLUTE, SLIT .375°ID
	041953-07-000	FT	CONDUIT-CONVOLUTE, SLIT25" ID
	041953-08-000	FT	CONDUIT-CONVOLUTE, SLIT, 1.50"ID
	041953-09-000	FT	CONDUIT-CONVOLUTE, SLIT .50°ID
	041953-10-000	FT	CONDUIT-CONVOLUTE, SLIT75" ID
	041953-11-000	FT	CONDUIT-CONVOLUTE, SLIT- 1.06" ID
	041953-12-000	FT	CONDUIT-CONVOLUTE, NON SLIT 1.1° ID

ELECTRICAL GROUP (CONTINUED) INTERIOR LIGHTS

KEY	PART NUMBER	E I/M	DESCRIPTION
	061424-01-000		LIGHT-AISLE, 12V - RECTANGULAR
	008103-01-000	EA	
	065201-09-000	EA	
	065202-29-000		LAMP-WALL, BRASS - CANADIAN
	065202-28-000		LAMP-WALL, BRASS - US
	067479-01-000	EA	· ···· · · · · · · · · · · · · · · · ·
	110235-01-01A		LIGHT-MAKE UP. 3 BULB PANLESS - PD PD200-621 BRASS
	081633-01-700		BULB-MAKE UP LIGHT, JENSEN
	086280-01-000		LIGHT-SURFACE MOUNT, 12V - JENSEN 1236
	086280-01-700		BULB-12 VOLT. 6 WATT
	098024-01-01A		LIGHT-DOME, 1 BULB • US • IVORY
	008218-01-000		BULB-DOME LIGHT, 12V - NUMBER 1141
			LENS-DOME LIGHT
	098024-01-700		
	098024-03-01A		LIGHT-DOME, 2 BULB - IVORY
	008218-01-000	EA	BULB-DOME LIGHT, 12V - NUMBER 1141
	098024-01-700	EΑ	LENS-DOME LIGHT
			FUSES & CIRCUIT RREAKERS

FUSES & CIRCUIT BREAKERS

KEY	PART NUMBER	U/M	DESCRIPTION
	008234-01-000	EA	FUSE-12V, 10 AMP
	062037-01-000	EA	HOUSING-AUTO FUSE, NATURAL
	062037-02-000	EA	HOUSING-AUTO FUSE, GREEN
	062037-03-000	EA	HOUSING-AUTO FUSE, BLACK
	062037-04-000	EA	HOUSING-AUTO FUSE, BLUE
	062037-05-000	EA	HOUSING-AUTO FUSE, GRAY
	062037-06-000		HOUSING-AUTO FUSE, BROWN
	062901-02-000		FUSE-5 AMPS. AUTOMOTIVE
	062901-05-000	EA	FUSE-15 AMPS, AUTOMOTIVE
	062901-07-000		FUSE-AUTOMOTIVE, 25 AMPS
	062901-08-000	EΑ	FUSE-30 AMPS, AUTOMOTIVE
	083209-01-000	EA	CIRCUIT BREAKER-15 AMP, 120V - BW G-15 - CANADIAN
	083209-02-000	EΑ	CIRCUIT BREAKER-15/15AMP, 120V - BW H-15/15
	083209-03-000	EΑ	CIRCUIT BREAKER-15/20AMP, 120V - BW 0-15/20
	083209-04-000	EΑ	CIRCUIT BREAKER-30A, 120V - BW L-30
	083209-05-000	EΑ	CIRCUIT BREAKER-20A, 120V - BW J-20
	083209-06-000	EA	CIRCUIT BREAKER-30/15 AMP, 120V - BW D-30/15
	093655-03-000	EΑ	CIRCUIT BREAKER-40A, 12V - USD 17440-4E03A2A
	097611-01-000	EA	CIRCUIT BREAKER-10A, 12V - VB3-A10-F57
	106655-02-000	EΑ	TERMINAL-FUSE BLOCK, 10-12AWG - PACKARD 12020400
	106656-01-000		FUSE BLOCK-4 CAVITY AUTOFUSE, PACKARD 12004943
	108669-01-000		HOUSING-AUTO FUSE HOLDER, PACKARD 12010105

COMMERTED & MURRYER

		CONVENIER & INVENIER
KEY	PART NUMBER 083208-02-000 099048-01-000	U/M DESCRIPTION EA CONVERTER-POWER, 45A - 120V/12V - BW 6345 EA INVERTER-100 WATT
		TERMINALS

113307-01-000

KEY PART NUMBER U/M DESCRIPTION 008326-01-000 EA TERMINAL-RING, 16/14 WIRE - 3/8" STUD 008328-01-000 EA TERMINAL-RING, 12/10 WIRE - #10 STUD FIT EA TERMINAL-RING, TONGUE - #4 WIRE - 3/8" STUD - COPPER 008331-01-000 EA TERMINAL-RING, 3/8" STUD - #2 WIRE 008348-01-000 EA TERMINAL-.250 RECEPTACLE FIT, INSULATED - 16/14 AWG 047443-01-000 062036-01-000 EA TERMINAL-PACK-CON, 12/10 AWG - PACKARD 12033817 EA TERMINAL-PACK-CON, 16/14 AWG 062036-02-000 035416-04-000 EA TERMINAL-RING #10 STUD FIT, INSULATED BARREL #16/14 104100-03-000 EA TERMINAL-75 AMP, AMP 53880-4 LOOSE 106655-01-000 EA TERMINAL-FUSE BLOCK, 14-16AWG - PACKARD 12020321 113306-01-000 EA TERMINAL-FEMALE, METRI-PACK - PACKARD12048451 EA TERMINAL-FEMALE, METRI-PACK - PACKARD12048074

ELECTRICAL GROUP (CONTINUED) RECEPTACLES

074897-01-000 EA COVER-ELECTRIC BOX, 1 LARGE & 2 SMALL HOLES - 4" X 4"

091910-01-000 EA BOX-ELECTRIC, 3.75" X 3.5" X 1.75" - PLASTIC

091910-02-000 EA BOX-ELECTRICAL, PLASTIC - 57 X 88MM

		ELECTRICAL GROUP (CONTINUED) RECEPTACLES			ELECTRICAL GROUP (CONTINUED) WIRE ASSEMBLIES
KEY	PART NUMBER 024924-02-000 058707-01-000 058708-01-000 058708-02-000 075736-02-000	U/M DESCRIPTION EA RECEPTACLE-POWER CORD, W/PARTIAL PLATE EA RECEPTACLE-ELECTRIC, SINGLE - BROWN EA RECEPTACLE-ELECTRIC, DOUBLE - BROWN EA RECEPTACLE-ELECTRIC, DOUBLE - IVORY EA COVER-EXTERIOR RECEPTACLE, OFF WHITE	KEY	PART NUMBER 073328-B4-000 096449-01-000 097618-01-000	U/M DESCRIPTION EA CABLE ASSEMBLY-BATTERY, W/TERMINALS EA WIRE ASSEMBLY-WATER TANK TO MONITOR PANEL EA WIRE ASM-MONITOR PANEL, W/3 WIRES & ORANGE RESISTOR- LVS ORANGE RESISTOR W/3 (ORANGE-GREEN-BLUE) WIRES EA WIRE ASM-CLEARANCE LAMPS
	084076-02-000	FROM: 00-00-00 THRU: 09-08-93 EA RECEPTACLE-GFI, 15A - 125V - BROWN		103328-06-000 111448-01-000	EA WIRE ASM-PUMP, EXTERIOR SHOWER EA WIRE ASM-IP, MAIN (GM)
	091927-01-000 102568-01-B32 102568-01-E90 112822-01-01A	EA COVER-RECEPTACLE, DOUBLE - IVORY EA SPACER-RECEPTACLE, BETWEEN SIDEWALL & PLATE - WOOD EA SPACER-RECEPTACLE, SIDEWALL EA RECEPTACLE-DUPLEX, IVORY - WIRECON WDRU15IV		111915-01-000 111915-03-000 P03783-01-000 P03783-02-000	EA WIRE ASM-DAY RUN LAMPS, FUSE - GM EA WIRE ASM-DAY RUN LAMPS, FUSE - FORD EA WIRE ASM-HEADLAMP (GM) EA WIRE ASM-HEADLAMP (FORD)
	112824-01-01A	FROM: 09-09-93 THRU: 99-99-99 EA COVER-EXTERIOR DUPLEX RECEPTACLE, GRAY - P&S 3780-SC FROM: 09-09-93 THRU: 99-99-99			HOUSINGS, CONNECTORS & MISCELLANOUS
		SWITCHES	KEY	PART NUMBER 088473-01-000	U/M DESCRIPTION EA HOUSING-PIN, 12 CAVITY - AMP 1-480708-0
		LATE BEAGBINETAL		088473-03-000	EA HOUSING-PIN, 9 CAVITY - AMP 1-480706-0
KEY	PART NUMBER 054250-01-000	U/M DESCRIPTION EA. COVER ANGLED W/O HOLE - 2 6' V 4 5' - DI ASTIC - DEIGE		088473-06-000	EA HOUSING-PIN, 6 CAVITY - AMP 1-480704-0
	034230-01-000	EA COVER-ANGLED, W/O HOLE - 3.6" X 4.5" - PLASTIC - BEIGE ELECTRICAL PLATE SUPPORT W/O HOLES		088473-08-000	EA HOUSING-PIN, 4 CAVITY - AMP 1-480702-0
	054250-04-000	EA COVER-ANGLED, W/O HOLE - 3.6" X 4.5" - PLASTIC - OFF WHITE		088473-09-000 088473-10-000	EA HOUSING-PIN, 3 CAVITY - AMP 1-480700-0 EA HOUSING-PIN, 2 CAVITY - AMP 1-480698-0
		ELECTRICAL PLATE SUPPORT		088474-01-000	EA HOUSING-SOCKET, 12 CAVITY - AMP 1-480709-0
	073626-04-000	EA COVER-ELECTRIC, 10.4" X 7.8" - BEIGE PLASTIC		088474-02-000	EA HOUSING-SOCKET, 12 CAVITY - AMP 1-480711-0
	075723-01-000	EA SPACER-SWITCH, W/O HOLE2" X .9" X 2" - METAL - OFF WHITE		088474-03-000	EA HOUSING-SOCKET, 9 CAVITY - AMP 1-480707-0
	075723-02-000	EA SPACER-SWITCH, W/HOLE2" X .9" X 2" - METAL - OFF WHITE		088474-06-000	EA HOUSING-SOCKET, 6 CAVITY - AMP 1-480705-0
	070004 04 000	FOR ELECTRIC STEP DOOR JAMB SWITCH		088474-07-000	EA HOUSING-SOCKET, 5 CAVITY - AMP 1-480764-0
	079364-01-000 079364-03-000	EA SWITCH-ON/OFF ROCKER, 2 PRONGS - BROWN EA SWITCH-ON/OFF ROCKER, 3 PRONGS - BROWN		088474-08-000	EA HOUSING-SOCKET, 4 CAVITY - AMP 1-480703-0
	095188-01-01A	EA SPACER-SWITCH, 2.3' X 3.4' - PLASTIC - DARK BROWN		088474-09-000	EA HOUSING-SOCKET, 3 CAVITY - AMP 1-480701-0
	095188-02-01A	EA SPACER-SWITCH, 2.3" X 4.1" - PLASTIC - DARK BROWN		088474-10-000	EA HOUSING-SOCKET, 2 CAVITY - AMP 1-480699-0
	098351-01-01A	EA PLATE-SWITCH, 1 GANG - POLISHED BRASS - JENSEN		101571-01-000 104100-01-000	EA HOUSING-2 POSITION, MALE EA HOUSING-1 POSITION, 75 AMP - AMP 53884-1
	098351-02-01A	EA PLATE-SWITCH, 2 GANG - POLISHED BRASS - JENSEN		106006-01-000	EA HOUSING-1 POSITION, FEMALE - PACKARD 12015952
	098351-05-01A	EA PLATE-SWITCH, 3 GANG - POLISH BRASS - JENSEN		063910-01-000	EA HOUSING-RELAY, BOSCH 3 334 485 008
	098351-06-01A	EA PLATE-SWITCH, 2 GANG W/LABEL - JENSEN - POLISHED BRASS		207949-01-000	EA TAB-HOUSING, 1 POSITION
	108355-01-000	EA HOUSING-SWITCH CARLING VCH		007940-01-000	EA RECEPTACLE-SLIDE, 16 TO 12 AWG - FEMALE END
	108356-01-01A	EA COVER-SWITCH W/GROOVES, CARLING VVCZCOO BLA		080015-02-000	EA RECEPTACLE-FLAG, .185 - 16/14 GA - AMP 3
	108356-02-01A 108356-04-01A	EA COVER-SWITCH W/DIMPLES, CARLING VVAZCOO BLA EA COVER-SWITCH W/DIMPLES & LENS, CARLING VVAGCOO		008311-01-000	EA CONNECTOR-WIRE NUT, INSULATED - RED
	108357-03-000	EA SWITCH-ROCKER, SPDT ON/OFF/ON - CARLING V6D1000B-0		008312-01-000	EA CONNECTOR-WIRE NUT, INSULATED - BLUE
	108357-05-000	EA SWITCH-ROCKER, SPDT ON/NONE/ON - CARLING V4D1000B-0		008314-01-000 008355-01-000	EA CONNECTOR-WIRE NUT, INSULATED - GRAY EA CONNECTOR-CABLE CLAMPING, 3/4*
	108357-06-000	EA SWITCH-ROCKER, DPDT MOM/OFF/MOM - CARLING VLD1000B-0		008356-01-000	EA CONNECTION-CABLE CLAMPING, 3/4 EA CONNECTOR-PLASTIC, 3/8° AVG
	108357-08-000	EA SWITCH-ROCKER, DPDT ON/NONE/ON - CARLING VDD1S00C-0		008398-01-000	EA CONNECTOR-1/2" X 90 DEGREE, FLEX CONDUIT - UL AND CSA
	108357-09-000	EA SWITCH-ROCKER, SPDT ON/NONE/MOM - CARLING V5D1000B-0		082740-01-000	EA CONNECTOR-PLASTIC BODY, FOR 2 MALE SPADES
	108357-10-000	EA SWITCH-ROCKER, SPDT MOM/OFF/MOM - CARLING V8D1160B-0		082741-01-000	EA CONNECTOR BODY-2 CONNECTOR MALE
		LIGHTED		058028-01-000	EA CONNECTOR-ELECTRICAL PIGTAIL, NYLON - CLEAR
		ELECTRIC BOXES & CORDS		088475-01-000	EA PIN-CONNECTOR, 14 TO 20 AWG
		ELECTRIC BOXES & CORDS		088475-02-000	EA PIN-CONNECTOR, 10 TO 12 AWG
KEY	PART NUMBER	U/M DESCRIPTION		088476-01-000 088476-02-000	EA SOCKET-CONNECTOR, BRASS - PRE-TIN EA SOCKET-CONNECTOR, 12-10 GA - PHOS. BRZ - PRE-TIN
	008052-01-000	EA CORD-POWER, 10/3 - 30 AMP - 25' - CANADIAN		103608-01-000	EA SOCKET-CONNECTOR, 12-10 GR - PROS. BRZ - PRE-TIN
	008054-01-000	EA CORD-POWER, 10/3 - 30 AMP - 25'		036346-02-000	EA BUSHING-STEEL 3/4MPT X 318FPT
	008289-01-000	EA BOX-ELECTRIC, STEEL - 1/2" AND 3/4" KNOCKOUTS - 4" X 4"		077479-01-000	EA BOOT-BATTERY TERMINAL, DOUBLE CABLE
	008289-02-000	EA BOX-ELECTRICAL, 4" X 4" - 1/2" & 3/4" KNOCKOUTS - CANADIAN		077479-02-000	EA BOOT-BATTERY TERMINAL, SINGLE CABLE
	008294-01-000	EA COVER-ELECTRICAL BOX, BLANK STEEL - 4" X 4" - GRAY		087225-01-000	FT SLEEVING-1/2", TYPE H - VARFLEX
	008294-02-000	EA COVER-ELECTRICAL BOX, BLANK STEEL - 4" X 4" - CANADIAN		087225-02-000	FT SLEEVING-5/8", TYPE H - VARFLEX VARGLAS
	058049-01-000	EA BOX-ELECTRIC SWITCH, 2" X 3" X 2.25"		103987-02-000	EA SEAL-SOLENOID ACCESS
	069238-01-000	FROM: 00-00-00 THRU: 08-08-93		104100-03-000	EA TERMINAL-75 AMP - AMP 53880-4 LOOSE
	O09520-01-000	EA COVER-ELECTRICAL BOX, W/HOLE - 4" X 4" - GRAY USED WITH 30 AMP RECEPTACLE		106655-01-000	EA TERMINAL-FUSE BLOCK, 14-16AWG - PACKARD 12020321
	074890-01-000	FA ROY, FYTENSION STEEL OPEN SIDES - 4" Y 4" Y 1 1/0"		007093-01-000	EA FLASHER-SIGNAL, STAT
	074897-01-000	EA BOX-EXTENSION, STEEL - OPEN SIDES - 4" X 4" X 1 1/2" EA COVER-ELECTRIC BOX, 1 LARGE & 2 SMALL HOLES - 4" X 4"		008188-01-000	EA SOLENOID-3 POST, BATTERY CHANGE OVER

067789-02-000

086233-01-000

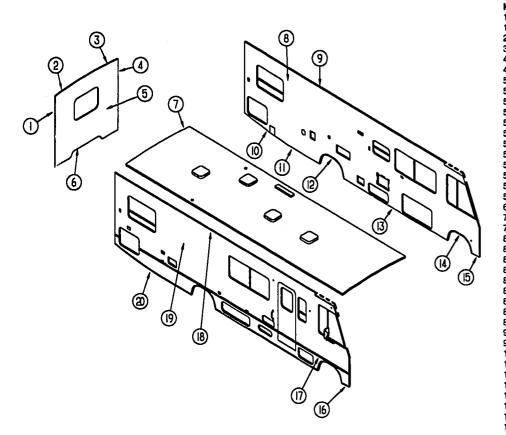
086273-01-000

EA SOCKET-LAMP

EA STUD-ISOLATED, 3/8" X 7/8" LONG

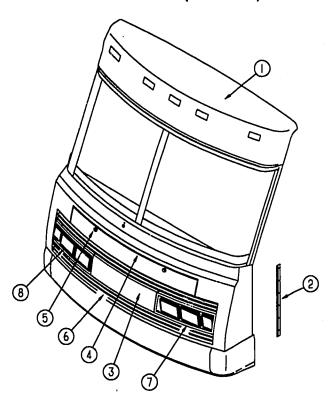
EA RELAY-BATTERY DISCONNECT

EXTERIOR BODY GROUP EXTERIOR BODY PANELS AND TRIM



KEY	PART NUMBER	11/81	DESCRIPTION
1	103598-01-700		TRIM-BACKWALL, SIDE, RIGHT - PRIMED
i	104033-01-03A	EA	TRIM-J, BACKWALL, RIGHT - ASH GRAY
2	103599-01-03A		TRIM-BACKWALL, TOP, RIGHT - ASH GRAY
3	103600-01-03A	EΑ	TRIM-BACKWALL, TOP, LEFT - ASH GRAY
4	103598-02-700	EΑ	TRIM-BACKWALL, SIDE, LEFT - PRIMED
4	104033-02-03A		TRIM-J, BACKWALL, LEFT - ASH GRAY
5	M05703-07-E27		BACKWALL ASM W/QUEEN BED FORD
5	M05703-07-E28	EA	BACKWALL ASM W/QUEEN BED FORD
5	M05703-07-E29		BACKWALL ASM W/QUEEN BED FORD
5	M05703-05-E27		BACKWALL ASM W/QUEEN BED GM
5	M05703-05-E28	EA	BACKWALL ASM W/QUEEN BED GM
5	M05703-05-E29		BACKWALL ASM W/QUEEN BED GM
5 5	M05703-08-E27		
5 5	M05703-08-E28	EA	BACKWALL ASM W/TWIN BED FORD
5	M05703-08-E29 M05703-06-E27		BACKWALL ASM W/TWIN BED FORD BACKWALL ASM W/TWIN BED GM
5	M05703-06-E28		BACKWALL ASM W/TWIN BED GM
5	M05703-06-E29		BACKWALL ASM W/TWIN BED GM
6	050406-17-000		TRIM-BACKWALL, LOWER - ASH GRAY
7	M05702-08-E27		ROOF ASM W/TWIN
7	M05702-07-E27	EA	ROOF ASM W/QUEEN
8	M05705-07-E27	EΑ	SIDEWALL ASM-LH W/TWIN
8	M05705-07-E28		SIDEWALL ASM-LH W/TWIN
8	M05705-07-E29	EΑ	SIDEWALL ASM-LH W/TWIN
8	M05705-06-E27	EΑ	SIDEWALL ASM-LH W/QUEEN
8	M05705-06-E28		SIDEWALL ASM-LH W/QUEEN
8	M05705-06-E29		SIDEWALL ASM-LH W/QUEEN
8	M05705-08-E27	EA	SIDEWALL ASM-LH EUROPE
8	M05705-08-E28		SIDEWALL ASM-LH EUROPE
8	M05705-08-E29		SIDEWALL ASM-LH EUROPE
9	103801-01-03A	EA	TRIM-ROOF, W/DRILLED HOLES - ASH GRAY
9 10	103801-02-03A 111108-01-02A		TRIM-ROOF, W/O DRILLED HOLES - ASH GRAY TRIM-SIDEWALL, BOTTOM, REAR - ASH GRAY
11	108038-10-02A		TRIM-SIDEWALL, BOTTOM, REAR - ASH GRAY
12	108070-01-02A	EA	TRIM-SIDEWALE, BOTTOM, REAR - ASH GRAY
13	108039-03-02A		TRIM-SIDEWALL, BOTTOM, CENTER - ASH GRAY
14	108069-02-02A		TRIM-WHEELWELL, FRONT - ASH GRAY
15	108109-01-02A	EA	TRIM-SIDEWALL, LOW, FRONT - DRIVER OR PASSENGER - ASH GRAY
16	108109-01-02A	EΑ	TRIM-SIDEWALL, LOW, FRONT - DRIVER OR PASSENGER - ASH GRAY
17	108688-01-02A		FEATURE STRIP-W/HOLES - ASH GRAY
	002444-05-001	EΑ	STRIP-FEATURE, W/O INSERT - 15' LONG - ASH GRAY
	108651-01-01A		END CAP-FEATURE STRIP
	001030-11-100		INSERT-FEATURE STRIP, 17' LONG - ASH GRAY
18	103802-01-03A		RAIL-AWNING, W/DRILLED HOLES - ASH GRAY
18	103802-02-03A		RAIL-AWNING, W/O DRILLED HOLES - ASH GRAY
19	M05704-06-E27		SIDEWALL ASM-RH W/QUEEN
19	M05704-06-E28		SIDEWALL ASM-RH W/QUEEN
19 19	M05704-06-E29		SIDEWALL ASM-RH W/QUEEN
19	M05704-07-E27 M05704-07-E28		SIDEWALL ASM-RH W/TWIN SIDEWALL ASM-RH W/TWIN
19	M05704-07-E29		SIDEWALL ASM-RH W/TWIN
19	M05704-07-E25		SIDEWALL ASM-RH EUROPE
19	M05704-08-E28		SIDEWALL ASM-RH EUROPE
19	M05704-08-E29		SIDEWALL ASM-RH EUROPE
20	108038-02-02A	EA	TRIM-SIDEWALL, BOTTOM, REAR - ASH GRAY
	058267-01-000	FT	CHANNEL-STEEL, W/HOLES - SIDEWALL STIFFENER - 2" X 20'
	002754-01-001		ANGLE-EXTRUDED, .75" X .75" X 18' - MILL ALUMINUM
	086180-55-010		U-CHANNEL-EXTRUDED, 1.7" X 16' - ASH GRAY - SERRATED
	086754-08-000	EΑ	CAP-JOINT, ROOF TO SIDEWALL TRIM - 2" X 1.25" - ASH GRAY
	002726-01-001	EΑ	GARNISH-U-CHANNEL, 1.38" X 19' - SERRATED - MILL ALUMINUM
	089922-25-000	EA	TRIM-FIBERGLASS, PANEL - ASH GRAY
	093673-01-04A	FT	TRIM-ENTRANCE DOOR, 1.3' WIDE - ASH GRAY
	103814-01-000	EA	BRACKET-TRIM ATTACHMENT

EXTERIOR BODY GROUP (CONTINUED)



FRONT END COMPONENTS

KEY	PART NUMBER	U/M DESCRIPTION
1	M05145-03-E27	EA CAP ASM-FRONT, ASH GRAY
		FROM: 00-00-00 THRU: 10-18-93
1	M05145-05-E27	EA CAP ASM-FRONT, ASH GRAY
		FROM: 10-19-93 THRU: 99-99-99
2	089922-25-000	EA TRIM-FRONT END/SIDEWALL, DRIVER OR PASSENGER SIDE - ASH GRAY
3	103485-01-03A	EA FRONT END ASM-W/GRILLE ASM, W/O HOOD OR HOOD HINGES - ASH GRAY
4	103478-02-E27	EA PANEL ASM-HOOD
	058786-01-000	EA BOLT-ADJUSTING, HOOD - W/BLACK PAD31" #18 X 2"
5	102330-02-000	EA LOCK-SINGLE HOLE, VISE ACTION - SOUTHCOE 3-56-715-5
	102328-01-000	EA KEY-BARREL, NICKEL PLATED - SOUTHCOE 3-26-715-19
	104584-03-000	EA BRACKET ASM-HOOD HINGE, BODY - RIGHT
	104584-04-000	EA BRACKET ASM-HOOD HINGE, BODY - LEFT
	105095-01-000	EA LINK ASM-HINGE, HOOD - INNER RIGHT
	105095-02-000	EA LINK ASM-HINGE, HOOD - INNER LEFT
	104582-02-000	EA LINK ASM-HINGE, HOOD - OUTER
6	110598-01-E07	EA GRILLE ASSEMBLY-4 BAR
7	103617-02-03A	EA BEZEL-HEADLIGHT, DRIVER SIDE - ASH GRAY
8	103817-01-03A	EA BEZEL-HEADLIGHT, PASSENGER SIDE - ASH GRAY
	110690-01-D18	EA PLATE ASM-HEADLAMP, QUAD - PASSENGER - BLACK - STEEL
	110692-01-01A	EA PLATE·HEADLAMP, QUAD · PASSENGER · UNPAINTED · STEEL
	110690-02-D18	EA PLATE ASM-HEADLAMP, QUAD - DRIVER - BLACK - STEEL
	110692-02-01A	EA PLATE-HEADLAMP, QUAD - DRIVER - UNPAINTED - STEEL
	110891-01-01A	EA BRACKET-SPRING, HEADLAMP - DRIVER OR PASSENGER SIDE - UNPAINTED

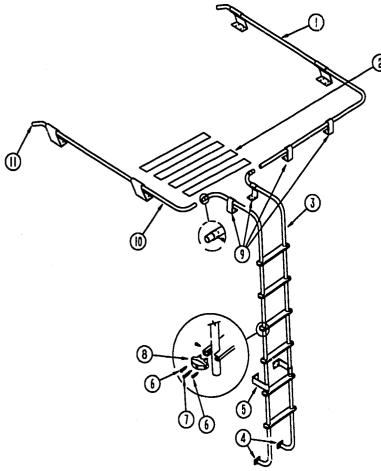
EXTERIOR BODY GROUP (CONTINUED) FIBERGLASS, STYROFOAM, ALUMINUM & INSULATION

KEY	PART NUMBER	M DESCRIPTION	
	076054-J1-000	A FIBERGLASS SHEET 2438 X 2438 - ASH GRAY	
	076054-J3-000	A FIBERGLASS SHEET 2438 X 9030 - ASH GRAY	
	077517-60-000	A SHEET-FIBERGLASS, FLAT - 48" X 96" - ASH GRAY	
	083574-03-000	F STYROFOAM-3/4" X 48" X 96"	
	083574-02-000	F STYROFOAM, DOW TYPE SM - 1.5" X 24" X 90.5" - INCREMENTS OF 15 S	F
	000870-06-000	F STYROFOAM-1.34" X 48" X 96" - INCREMENTS OF 32 SF	
	000868-01-000	F STYROFOAM75" X 24" X 96" - INCREMENTS OF 16 SF	
	044487-01-002	A AL019" X 96" X 432"COIL MILL	
	044487-01-001	A ALUMINUM SHEET019" X 96" X 360" - MILL FINISH	
	108535-01-702	A FIBERGLASS PEBBLE 6" X 34' - ASH GRAY	
	108535-01-705	A FIRERGLASS PEBBLE 104" X 348" - ASH GRAY	
	072878-01-000	A INSULATION-SOUND BARRIER PAD, .058" X 33" X 58"	
	072877-01-000	A INSULATION-SOUND BARRIER PAD, 1.25" X 46" X 54"	
	065747-01-000	F INSULATION-MICROFOAM, .5" THICK X 72" X 112'	
	105077-01-000	A FOAM-COVE, ROOF	

ASSIST HANDLE

KEY	PART NUMBER	U/M	DESCRIPTION
	009126-02-000	EΑ	HANDLE-ASSIST, ENTRY DOOR - BLACK
	069726-02-000	EΑ	BUMPER88"DIA X .40", BLACK

EXTERIOR BODY GROUP (CONTINUED)

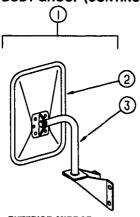


LADDER & LUGGAGE RACK

1	107438-05-C07	EA	RACK ASM-PASSENGER SIDE
2	038327-02-000	EΑ	TAPE-ANTI SLIP, 2" X 60' - W/ADHESIVE
3	102953-01-C05	EA	LADDER ASM, STRAIGHT
4	067165-01-000	EΑ	MOUNTING BRACKET-LADDER, LOWER
5	NOT AVAILABLE	EA	STANDOFF-LADDER, BRIGHT DIPPED - LOWER
6	000G39-06-10T	EA	SCREW-SF/DR, 6-20 X 5/8 PPH - BLACK
7	000G68-10-36T	EA	SCREW-10-12 X 2.25 POH - BLACK
			FROM: 00-00-00 THRU: 12-14-93
7	000G67-10-36T	EΑ	SCREW-10-12 X 2.25 PPH - BLACK
			FROM: 12-15-93 THRU: 99-99-99
8	076980-02-000	EA	END CAP-STEP, BLACK
9	NOT AVAILABLE	EA	STANDOFF-RACK & LADDER, BRIGHT DIPPED
10	107438-06-C07	EA	RACK ASM-DRIVER SIDE
11	081114-01-000	EA	PLUG-ROUND, RACK & LADDER ENDS - PLASTIC - 1" DIA.
	038327-01-000	EA	TAPE-ANTI SLIP, 2" X 60' (BUMPER MOUNTED)
			•

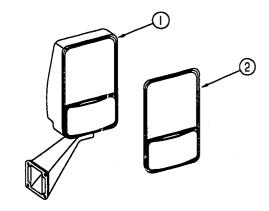
KEY PART NUMBER U/M DESCRIPTION

EXTERIOR BODY GROUP (CONTINUED)



EXTERIOR MIRROR

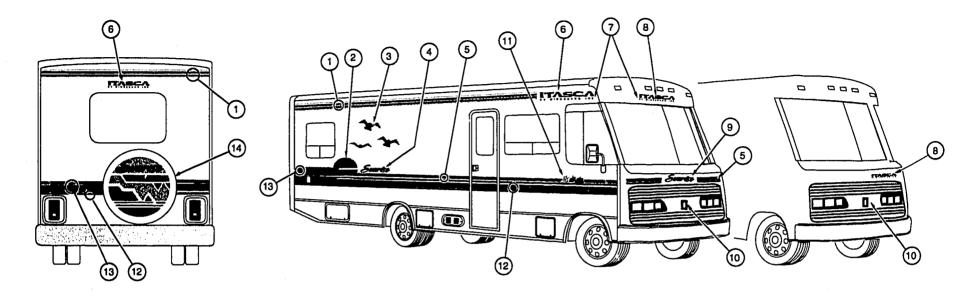
KEY	PART NUMBER	U/M	DESCRIPTION
1	105076-01-702	EA	MIRROR ASM-LOW MOUNT RH/LH (FLAT) 713196 1 ONLY W/BRACKET
2	105076-01-703	EA	MIRROR HEAD ONLY(FLAT BLK) 709275-8
	049347-01-700	EA	GLASS-EXTERIOR MIRROR, 7.5" X 10.5"
3	105076-01-704	EA	ARM Q780521-9
	105439-01-000	EA	MIRROR-AUX, CONVEX STICK-ON VELVAC 723068-6



EXTERIOR MIRROR

PAHI NUMBEH	U/M	DESCRIPTION
106015-09-01A	EA	MIRROR ASM-EXTERIOR GLASS RIGHT - VELVAC 713126 BLACK
106015-10-01A	EA	MIRROR ASM-EXTERIOR ADJUST GLASS LEFT - VELVAC 713125 BLACK
106015-01-703	EΑ	MIRROR KIT (BEZEL W/MIRRORS) PASSENGER SIDE
106015-02-702	EA	MIRROR KIT (BEZEL W/MIRRORS) DRIVER SIDE
	106015-10-01A 106015-01-703	106015-09-01A EA 106015-10-01A EA 106015-01-703 EA

EXTERIOR BODY GROUP (CONTINUED) DECALS & FILM STRIPES



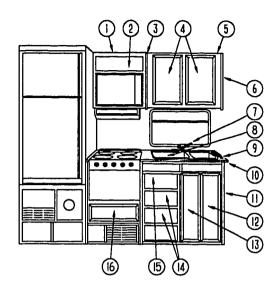
KEY 1 2	PART NUMBER 093689-15-01A 110191-01-01A 110191-02-01A	U/M DESCRIPTION FT FILM-MULTISTRIPE, 4 STRIPES - 101.6 MM - BRIGHT TEAL/ALPINE GREEN EA DECAL-SUN, PASSENGER SIDE EA DECAL-SUN, DRIVER SIDE	KEY 8	PART NUMBER 111588-04-03A		I DESCRIPTION DECAL-LOGO, ITASCA - 76.2 MM HIGH - ALPINE GREEN/ASH GRAY/ALPINE GREEN FROM: 01-17-94 THRU: 99-99-99
3	110192-01-01A 110193-01-01A	EA DECAL-THREE BIRDS - BRIGHT TEAL/ALPINE GREEN EA DECAL-SUNRISE, LARGE - BRIGHT TEAL/ALPINE GREEN	9 10	110193-02-01A 088772-03-000		DECAL-SUNRISE, SMALL - BRIGHT TEAL/ALPINE GREEN MEDALLION-HOOD. 1 - BLACK/CHROME
5	105781-02-08A 11158P-01-02A	FT FILM-MULTISTRIPE, 2 STRIPES - 63.5 MM - BRIGHT TEAL EA DECAL-LOGO, ITASCA - 133.4 MM HIGH - ASH GRAY/ALPINE GREEN	11	106315-06-000 110190-01-01A	FT	POLYETHYLENE FILM TAPE-4*, GRILLE - SHORE PAPER 30LD23 DECAL-THREE MOUNTAINS, PASSENGER SIDE
6	111588-03-05A	FROM: 00-00-00 THRU: 01-16-94 EA DECAL-LOGO, ITASCA - 133.4 MM HIGH - ALPINE GREEN/ASH GRAY/ALPINE EA DECAL-LOGO, ITASCA - 133.4 MM HIGH - ALPINE GREEN/ASH GRAY/ALPINE	• • •	110190-02-01A		BRIGHT TEAL/POPPY/ALPINE GREEN DECAL-THREE MOUNTAINS, DRIVER SIDE
J	111000-00-007	GREEN FROM: 01-17-94 THRU: 99-99-99	12	094443-20-01A		BRIGHT TEAL/POPPY/ALPINE GREEN FILM-MULTISTRIPE, 3 STRIPES - 146.1 MM - ALPINE GREEN
7	084075-01-000	EA DECAL-'BY WINNEBAGO INDUSTRIES', BLACK	13	094423-05-01A		FILM-MULTISTRIPE, 3 STRIPES - 209.6 MM - BRIGHT TEAL/ALPINE GREEN
8	111588-02-01A	EA DECAL-LOGO, ITASCA - 76.2 MM HIGH - ASH GRAY/ALPINE GREEN FROM: 01-17-94 THRU: 99-99-99	14	110194-01-01A 041561-03-000 044486-03-000	EA	DECAL-SPARE TIRE COVER PAINT-LOW BAKE, OFF WHITE REF:72897-01 PAINT-LOW BAKE, BEIGE REF:72897-02

DUPONT COLOR CODES ASH GRAY #G9707

EXTERIOR BODY GROUP (CONTINUED) AWNING

KEY	PART NUMBER	UM	DESCRIPTION
	110634-01-04A	EA	AWNING-ROLLER ASM, 18'
	110634-01-700	EΑ	RAFTER LOCKING MECHANICAL KIT - 7605-0001
	110634-01-701	EA	SAFETY & LATCH KIT - 7509-0001
	110634-01-702	EΑ	BOTTOM BRACKET KIT - 7512-0001
	110634-01-703	EΑ	HEIGHT LOCK HANDLE KIT - 7510-0001
	110834-01-704	EA	UPPER BRACKET KIT W/BOLTS - 7505-0001
	110634-01-705	EΑ	ULTRA RAFTER KNOB KIT - 7522-0001
	110634-01-706	EΑ	RAFTER SLIDE KIT
	110634-01-707	EΑ	GROUND BRACKET KIT - 7511-0001
	110634-01-708	EΑ	LIFT HANDLES W/RIVETS - 7000-0001
	110634-01-709	EΑ	RATCHET HANDLE KIT - 7507-0001
	110634-01-710	EΑ	ARM CAP KIT - 7503-0001
	110634-01-711	EΑ	FRONT SPRING ASM - 6598-0001
	110634-01-712	EΑ	REAR SPRING ASM - 6599-0001
	110634-01-713	EΑ	REAR END CAP KIT - 7504-0001
	110634-02-03A	EΑ	AWNING-HARDWARE KIT, SATIN
	111037-01-01A	EΑ	SPACER-AWNING, UPPER BLACK
	111038-01-01A	EΑ	SPACER-AWNING, LOWER BLACK

GALLEY GROUP



GALLEY CABINETRY

KEY	PART NUMBER	U/M	DESCRIPTION
1	M05974-06-E07	EΑ	CABINET ASM-MICROWAVE OVERHEAD
2	M05992-11-E07	EΑ	DOOR-CABINET, W/O HARDWARE - 180 X 555
3	081320-16-B25	EΑ	CAP-END, OVERHEAD
4	M06803-05-E07	EΑ	DOOR-CABINET, W/O HARDWARE - 365 X 555
5	103276-01-E07	EΑ	CABINET ASM-OVERHEAD, GALLEY
6	081320-17-B25	EΑ	CAP ASM-END, OVERHEAD
7	103243-01-000	EΑ	FAUCET-GALLEY, DUAL CONTROL 8 IN CENTERSET
8	110654-01-000	EΑ	SINK-SST, DOUBLE/SMALL BASIN - DAYTON FR2917
	092303-01-000	EΑ	STRAINER-SINK
	108464-04-E07	EΑ	COVER ASM-SINK (E27,E29)
	108464-04-E08	EΑ	COVER ASM-SINK (E28)
9	098335-02-E27	EΑ	RAIL-GALLEY, 565
9	098335-02-E28	EΑ	RAIL-GALLEY, 565
9	098335-02-E29	EΑ	RAIL-GALLEY, 565
10	111181-13-E07	EΑ	COUNTERTOP ASM (E27,E29)
10	111181-13-E08	EΑ	COUNTERTOP ASM (E28)
11	P11181-01-E27	EΑ	CABINET ASM-GALLEY
11	P11181-01-E28	EΑ	CABINET ASM-GALLEY
11	P11181-01-E29	EΑ	CABINET ASM-GALLEY
12	M06803-08-E07	EΑ	DOOR-CABINET, W/O HARDWARE - 230 X 675
13	M06803-09-E07	EΑ	DOOR-CABINET, W/O HARDWARE - 230 X 675
14	M05971-11-E07	EA	DRAWER-CABINET, W/O HARDWARE
15	M05971-83-E07	EΑ	DRAWER-CABINET, W/O HARDWARE
16	M05971-50-E07	EA	DRAWER-CABINET, W/O HARDWARE
	103445-01-01A	EΑ	HOLDER-PAPER TOWEL - PLASTIC - ALMOND
	090329-01-000	FT	SEAL-T, REFRIGERATOR CABINET6" WIDE TOP X 2" TAIL

GALLEY GROUP (CONTINUED)

		GALLEY GROUP (CONTINUED) RANGE HOOD (CANADIAN)			GALLEY GROUP (CONTINUED) REFRIGERATOR & LEVEL
KEY	PART NUMBER 100258-17-01A	U/M DESCRIPTION EA HOOD-RANGE, W/O MONITOR PANEL - VENTLINE - CANADIAN		PART NUMBER 04138-05-01A	U/M DESCRIPTION EA REFRIGERATOR SMALL DOUBLE DOOR 2-WAY - NORCOLD 6162 LH BL
	090973-01-700	EA MOTOR - LVS CA508-1	0	75217-01-734	EA FUSE-3 AMP, NORCOLD# 61538822
	090973-01-702	EA BLADE-FAN, LVS VA183-1		75217-01-738	EA SWITCH-HUMIDITY, NORCOLD 61525922
	092696-01-709	EA BULB-912, VENTLINE VA415		84879-03-700	EA COOLING UNIT - HORIZONTAL BURNER, NORCOLD# 61687237
	092696-01-710	EA SOCKET-LIGHT, VENTLINE CB267-2		84880-01-705	EA ORIFICE - NORCOLD# 614522
	096983-01-700 096983-01-702	EA SWITCH-ON/OFF, VENTLINE 108 EA SWITCH-TWO WAY MOMENTARY, VENTLINE 112		84880-01-713	EA CONNECTOR-MALE, INLET FITTING - NORCOLD# 615256
	096983-01-707	EA FILTER-GREASE, 8" X 8" - LVS CC246)84880-01-718)84880-01-720	EA VALVE-GAS, NORCOLD 61551822 EA SPRING (FOR DOOR HANDLE) NORCOLD 61558822
	092696-02-701	EA LENS-LAMP, VENTLINE CC179)84880-01-722	EA CRISPER COVER - NORCOLD 61558622
	100258-01-700	EA HOOD-NOSE LABEL, CC428		84880-01-726	EA HINGE BRACKET (CENTER HINGE), NORCOLD 61566523
	100258-10-01A	EA METER-HOUR, VENTLINE 150		84880-01-731	EA HINGE PIN, NORCOLD 61578123
				84880-01-732	EA LATCH, NORCOLD 61578522
		RANGE HOOD		84880-01-734	EA BRACKET-HINGE, TOP RH - BOTTOM LH - BROWN NORCOLD 61580837
			0	84880-01-735	EA HINGE BRKT, TOP LH-BTM RH BRN - NORCOLD 61580937
KEY	PART NUMBER	U/M DESCRIPTION		84880-01-739	EA END CAP (SPRING CATCH) BRN NORCOLD 61593722
	100258-18-01A	EA HOOD-RANGE 22W W/O MONITOR PANEL - VENTLINE - US TPS5007NAD		84880-01-740	EA END CAP (STOP CATCH) NORCOLD 61593830
	090973-01-700 090973-01-702	EA MOTOR - LVS CA508-1 EA BLADE-FAN, LVS VA183-1		84880-01-746	EA CABLE, NORCOLD 61571522
	092696-01-709	EA BULB-912, VENTLINE VA415		084880-01-747	EA PLUG-HOLE, NORCOLD 61582022 EA HINGE BUSHING - NORCOLD 615807
	092696-01-710	EA SOCKET-LIGHT, VENTLINE CB267-2)84880-01-749)84880-01-753	EA THERMISTER 78" - NORCOLD 61693822
	096983-01-700	EA SWITCH-ON/OFF, VENTLINE 108		84880-01-760	EA CLIP (THERMISTER) NORCOLD 61689122
	096983-01-702	EA SWITCH-TWO WAY MOMENTARY, VENTLINE 112		84880-01-761	EA END CAP (SPRING CATCH) BLACK NORCOLD 61593730
	096983-01-707	EA FILTER-GREASE, 8" X 8" - LVS CC246		84880-02-700	EA LOWER FLANGE 8663 & 8683, NORCOLD 61622123
	092696-02-701	EA LENS-LAMP, VENTLINE CC179	0	84880-03-702	EA HINGE PIN TOP/BOTTOM FEMALE NORCOLD 61580630
	100258-01-700	EA BLADE-FAN, LVS VA183-1 EA BULB-912, VENTLINE VA415 EA SOCKET-LIGHT, VENTLINE CB267-2 EA SWITCH-ON/OFF, VENTLINE 108 EA SWITCH-TWO WAY MOMENTARY, VENTLINE 112 EA FILTER-GREASE, 8° X 8° - LVS CC246 EA LENS-LAMP, VENTLINE CC179 EA HOOD-NOSE LABEL, CC428 EA METER-HOUR, VENTLINE 150		084880-03-705	EA BRACKET FOR INTERIOR REFRIGERATOR LIGHT - NORCOLD 61629722
	100258-10-01A 100258-16-01A	EA METER-HOUR, VENTLINE 150 EA HOOD-RANGE, W/O MONITOR PANEL - VENTLINE - US TCS5008NAD		084880-03-706	EA LAMP (BULB) - NORCOLD 61628922
	090973-01-700	EA MOTOR - LVS CA508-1		084880-03-707	EA COVER FOR LAMP OR BULB - NORCOLD 61627922
	090973-01-702	EA BLADE-FAN, LVS VA183-1		088248-01-706 088248-01-707	EA BURNER-HORIZONTAL, NORCOLD 61588122 EA ELECTRODE-SENSOR, (HORIZONTAL), NORCOLD# 61573322
	092696-01-709	EA BULB-912, VENTLINE VA415		088248-01-709	EA HEATER-AC, (HORIZONTAL) - NORCOLD# 615627
	092696-01-710	EA BLADE-FAN, LVS VA183-1 EA BULB-912, VENTLINE VA415 EA SOCKET-LIGHT, VENTLINE CB267-2 EA SWITCH-ON/OFF, VENTLINE 108 EA SWITCH-TWO WAY MOMENTARY, VENTLINE 112 EA FILTER-GREASE, 8" X 8" - LVS CC248 EA LENS-LAMP, VENTLINE CC179 EA HOOD-NOSE LABEL, CC428 EA METER-HOUR, VENTLINE 150		088248-01-710	EA HEATER-DC, (HORIZONTAL) - 3 WAY - NORCOLD# 615628
	096983-01-700	EA SWITCH-ON/OFF, VENTLINE 108		94038-01-700	EA GASKET-LOWER, GRAY - NORCOLD 61567930
	096983-01-702	EA SWITCH-TWO WAY MOMENTARY, VENTLINE 112	0	94038-01-701	EA LINER-DOOR, LOWER - BROWN/WHITE - NORCOLD 61581937-B
	096983-01-707	EA FILTER-GREASE, 8" X 8" - LVS CC248		094038-01-702	EA LINER-DOOR, LOWER - BLACKWHITE - NORCOLD 61581938-B
	092696-02-701 100258-01-700	EA LENS-LAMP, VENTLINE CC179 EA HOOD-NOSE LABEL, CC428		094038-01-703	EA HANDLE-DOOR, LOWER - BROWN - NORCOLD 61650137
	100258-10-01A	EA METER-HOUR, VENTLINE 150		094038-01-704	EA HANDLE-DOOR, LOWER - BLACK - NORCOLD 61650138
	102765-03-01A	EA PANEL-MONITOR, W/PLUG - FOR 2 TANKS & WATER HEATER - LVS		094039-01-702 094039-01-703	EA GASKET (GRAY) UPPER - NORCOLD 61567830 EA PLATE-HINGE, LH - BROWN - NORCOLD 61631422
				094039-01-704	EA PLATE-HINGE, BLACK - NORCOLD 61631430
		MICROWAVE OVEN		94039-01-706	EA UPPER DOOR LINER (WHITE) BLK - NORCOLD 61581838-B
				094039-01-708	EA HANDLE-DOOR, UPPER - BLACK - NORCOLD 61650038
KEY	PART NUMBER	U/M DESCRIPTION	0	094039-01-709	EA PLATE-HINGE, TOP RH - LH BOTTOM - BROWN - NORCOLD 61631322
	091269-06-000	EA OVEN-MICROWAVE - MAGIC CHEF DM15-5B		094039-01-710	EA PLATE-HINGE, BLACK - NORCOLD 61631330
	091269-05-000	FROM: 00-00-00 THRU: 08-24-93 EA OVEN-MICROWAVE - MAGIC CHEF DM15H-4B		094039-01-722	EA HOLE PLUG (BLK) HINGE HOLES - NORCOLD 61582030
	081208-03-000	FROM: 08-25-93 THRU: 99-99-99		094039-01-723	EA HINGE BRACKET, TOP RH-BTM LH BLK - NORCOLD 61580838
	094745-01-01A	EA TRIM-MICROWAVE, LOWER - BLACK		094039-01-724 094039-01-725	EA BRACKET-HINGE, TOP LH - BOTTOM RH - BLK - NORCOLD 61580938
	094774-03-01A	EA TRIM-MICROWAVE, EITHER SIDE - 1.5" X 14.8" - METAL - BLACK		094039-01-726	EA HINGE PIN (BLACK)(MALE) - NORCOLD 61578130 EA SHELF-FREEZER EVAPORATOR, NORCOLD 615236
	094750-01-000	EA BRACKET-MICROWAVE, 90 DEGREE - STEEL		094039-01-730	EA HINGE PIN SHAFT(BLK) CENTER HGE - NORCOLD 61566730
	098916-03-01A	EA BRACE-MICROWAVE CABINET, LEFT - 9.4" X 7.5" - STEEL		094039-01-732	EA FRONT COVER (BLK) BOTTOM TRIM - NORCOLD 61622130
	098916-04-01A	EA BRACE-MICROWAVE CABINET, RIGHT - 9.4" X 7.5" - STEEL		094039-01-733	EA WIRE SHELF (MIDDLE) - NORCOLD 61563822
			C	094039-01-734	EA WIRE SHELF (TOP) W/RISER - NORCOLD 61563722
		COFFEE MAKER	C	094039-01-735	EA INSIDE DRIP TRAY (WHITE) NORCOLD 61572830
VEV	DADT MILLIOS	HAL DESCRIPTION		094039-01-736	EA SWITCH-LIGHT, BLACK - NORCOLD 615810
REY	PART NUMBER 103799-01-02A	U/M DESCRIPTION EA COFFEE MAKER - GRAY - BLACK & DECKER - W/GLASS POT		094039-01-739	EA SHELF (CUTOUT) NORCOLD 61646722
	104610-01-000	EA STRAP ASM-COFFEE MAKER		094039-04-700	EA PRINTED CIRCUIT BOARD-2 WAY, NORCOLD# 61647322
	.5-010-01-000	OTTO NORTOWN EL MINES		094039-04-701	EA EYEBROW (SHELL) 2 WAY - NORCOLD 61669822 EA POWER SUPPLY (2 WAY) - NORCOLD 61647422
				094039-04-702 104137-02-700	EA MODULE-CONTROL, CHANNEL - NORCOLD 61717037
				104137-02-700	EA EYEBROW SHELL (2-WAY) NORCOLD 61726622
				104137-08-702	EA RACK-JUICE (WHITE) NORCOLD 61580525
					• •

GALLEY GROUP (CONTINUED) REFRIGERATOR & LEVEL (CONTINUED)

KEY	PART NUMBER	U/M	DESCRIPTION
	104137-06-703	EΑ	BIN-DOOR SHELF (WHITE) NORCOLD 61564025
	104137-06-706	EA	WIRE SHELF (SHORT) NORCOLD 61718222
	104137-06-707	EΑ	CRISPER (WHITE) NORCOLD 61571325
	104137-06-709		VALVE SHUT-OFF-MANUAL ASM NORCOLD 61694922
	104137-06-710		PRESSURE TAP NORCOLD 61594422
	104137-08-711		FUSE 5 AMP NORCOLD 61611622
	104137-06-712		FITTING-GAS TUBE CONNECTION NORCOLD 61692722
	104137-06-713		ORFICE GASKET NORCOLD 61475122
	104137-08-714		BURNER ASSEMBLY (5-SLOT) NORCOLD 61705222
	104137-08-715		SPARWSENSE ELECTRODE(SINGLE) NORCOLD 61692222
	104138-04-701		FOAMED CAB ASM (BLK W/WHITE) NORCOLD 61725038
	054450-01-000	EA	LEVEL-REFRIGERATOR
			RANGE
KEV	PART NUMBER	11/84	DESCRIPTION
	102022-01-02A		RANGE-16", 4 BURNER - MAGIC CHEF BT16RA-4Z
	102022-01-027	EA	
	00000 00 700		FROM: 00-00-00 THRU: 08-15-93
	055282-03-705	EA	TRIM-CABINET, LEFT - BLACK - MAGIC CHEF 3608F011-70
	055282-03-707		TRIM-CABINET, RIGHT - BLACK - MAGIC CHEF 3608F012-70
	098507-02-701		INSERT-BURNER (SLOTTED VENT), MAGIC CHEF 7214P015-60
	102020-01-700		SHELF-OVEN, MAGIC CHEF - 7801-P027-60
	102020-01-701		HANDLE-DOOR, MAGIC CHEF - 7701P092-60
	102020-01-702		PANEL-MANIFOLD, MAGIC CHEF 2616F080-70
	102020-01-704	EΑ	PANEL-DOOR, BLACK - MAGIC CHEF - 2401F075-70
	102020-01-708	EΑ	BURNER ASSEMBLY-OVEN, MAGIC CHEF 3403W003-45
	102020-01-711	EΑ	GRATE-TOP, MAGIC CHEF 7518P012-60
	102020-01-712	EΑ	KNOB-BURNER VALVE, MAGIC CHEF 7733P044-60
	102020-01-713	EA	KNOB-THERMOSTAT, MAGIC CHEF 7731P042-60
	102020-01-714		PILOT-OVEN, MAGIC CHEF 968-143
	102020-01-715	EA	PIPE-MANIFOLD, MAGIC CHEF 7513P095-60
	102020-01-717	EA	THERMOSTAT, MAGIC CHEF 7515P024-60
	102020-01-718		TOP-MAIN, ALMOND - MAGIC CHEF 2001F085-84
	102020-01-720		VALVE-MERCURY CONTROL, MAGIC CHEF 7501P056-60
	102020-01-722	EΑ	VALVE-TOP BURNER, MAGIC CHEF 7502P095-60
	102020-01-722	EA	PILOT-BURNER, MAGIC CHEF 7505P147-60
	102020-01-724	EA	EUMPER-MAIN TOP, MAGIC CHEF 8003P008-60
	102020-01-724		PIPE-MANIFOLD, MAGIC CHEF 8003F008-80
	102022-01-703		REGULATOR-PRESSURE, MAGIC CHEF 7510P031-60
	102022-01-708		TRIM-LEFT, FLAT - MAGIC CHEF 3608W022-70
	102022-01-707		TRIM-RIGHT, FLAT - MAGIC CHEF 3608W023-70
	112881-01-01A	ĿΑ	RANGE-16" 3 BURNER ALMOND - MAGIC CHEF 16RA-3B
			FROM: 08-16-93 THRU: 99-99-99
	055282-04-700		PANEL-OVEN DOOR, ALMOND - MAGIC CHEF 50-26577-2A
	102020-01-700		SHELF-OVEN, MAGIC CHEF - 7801-P027-60
	102020-01-701		HANDLE-DOOR, MAGIC CHEF - 7701P092-60
	102020-01-709		BUMPER-GRATE, MAGIC CHEF 8007P018-60
	102020-01-711		GRATE-TOP, MAGIC CHEF 7518P012-60
	102020-01-722	EΑ	VALVE-TOP BURNER, MAGIC CHEF 7502P095-60
	102020-01-724		BUMPER-MAIN TOP, MAGIC CHEF 8003P008-60
	102022-01-708	EA	REG. PRESSURE 1/4 IN 1/2 OUT - MAGIC CHEF 7510P041-60
	112881-01-700		TOP, MAIN-ALMOND - MAGIC CHEF 2001F110-84
	112881-01-701		MANIFOLD PANEL - MAGIC CHEF 2618F091-70
	112881-01-702		VALVE-MERCURY (SAFETY VALVE) - MAGIC CHEF 7501-P121-60
	112881-01-703	EA	VALVE-TOP BURNER HI-OUTPUT - MAGIC CHEF 7502P180-60
	112881-01-704		KNOB-THERMOSTAT - MAGIC CHEF 7731P067-60
	112881-01-705		KNOB-TOP BURNER - MAGIC CHEF 7733P072-60
	112881-01-706		THERMOSTAT - MAGIC CHEF 12400026
	112881-01-707	EA	TRIM-FLAT (LEFT) (BLK) - MAGIC CHEF 3608W035-70
	112881-01-708	EA	TRIM-FLAT (RIGHT) (BLK) - MAGIC CHEF 3608W038-70
	112881-01-709	EA	PIPE-MANIFOLD - MAGIC CHEF 7513P097-60
	112881-01-710		OVEN PILOT - MAGIC CHEF - MAGIC CHEF 7505P202-60
	112881-01-711	EΑ	OVEN BURNER - MAGIC CHEF 3404W025045

GENERATOR GROUP 5.0 KW EMERALD PLUS EXPORT

		4,000 WATT CHAIT EMETIALS FLOS
		4,000 WATT ONAN EMERALD PLUS
	007125-04-000	EA CLAMP-MUFFLER - 1.1" DIA.
	007125-03-000	EA CLAMP-MUFFLER - 1.5" DIA.
	105958-03-000	EA PIPE-EXHAUST,GENERATOR
	105732-02-000	EA TRAY ASM-GENERATOR
	094059-01-000	EA SPACER-GENERATOR, ONAN
	082272-01-000	EA MUFFLER-GENERATOR
	079654-05-000	EA PIPE-EXHAUST, ANGLED - W/FLANGE - 2" ID - ONAN# 154-2539
	007131-01-000	EA HANGER-TAILPIPE, 6 SLOTS
		WITH ONAN TRAY #403-2218
	100975-03-000	EA GENERATOR-5.0 KW EMERALD PLUS - ONAN NHE-FN/29236G
KEY	PART NUMBER	U/M DESCRIPTION

KEY	PART NUMBER	U/M	DESCRIPTION
	100974-01-000	EΑ	GENERATOR-4,000 WATT EMERALD PLUS, ONAN BGE-FA/26100G
	007067-01-000	SF	INSULATION-FIBERGLASS, 1" THICK X 4' - INCREMENTS OF 4 SF
	007125-03-000	EA	CLAMP-MUFFLER, 1.5* DIA
	007125-04-000	EA	CLAMP-MUFFLER, 1.1° DIA
	079654-05-000	EΑ	PIPE-EXHAUST, ANGLED - W/FLANGE - 2" ID - ONAN# 154-2539
	081364-03-000	EΑ	MUFFLER-GENERATOR, ONAN
	094059-01-000	EΑ	SPACER-GENERATOR, ONAN
	105732-02-000	EA	TRAY ASM-GENERATOR
	106602-01-000	EA	PIPE-EXHAUST, GENERATOR
	106607-01-000	EA	ANGLE-SUPPORT, EXHAUST

4.0 KW EMERALD PLUS EXPORT

KEY	PART NUMBER	U/M	DESCRIPTION
	100974-04-000	EΑ	GENERATOR-4.0KW EMERALD PLUS ONAN BGE-FN/29236G
			WITH ONAN TRAY #403-2218
	007131-01-000	EΑ	HANGER-TAILPIPE, 6 SLOTS
	079654-05-000	EA	PIPE-EXHAUST, ANGLED - W/FLANGE - 2" ID - ONAN# 154-2539
	082272-01-000	EA	MUFFLER-GENERATOR
	094059-01-000	EA	SPACER-GENERATOR, ONAN
	105732-02-000	EΑ	TRAY ASM-GENERATOR
	105958-03-000	EΑ	PIPE-EXHAUST, GENERATOR
	007067-01-000	SF	INSULATION-FIBERGLASS, 1" THICK X 4' - INCREMENTS OF 4 SF
	007125-01-000	EΑ	CLAMP-MUFFLER - 1.62° DIA.
	007125-03-000	EΑ	CLAMP-MUFFLER - 1.5" DIA.
	007125-04-000	EΑ	CLAMP-MUFFLER - 1.1" DIA.
	093511-01-000	EΑ	VAPOR KIT-LP, GENERATOR
			·

4.0 KW EMERALD PLUS

KEY	PART NUMBER 100974-01-000 007067-01-000 079654-05-000 082272-01-000 105732-02-000 105958-03-000 007125-04-000	I/M DESCRIPTION A GENERATOR-4.0KW EMERALD PLUS, ONAN F INSULATION-FIBERGLASS, 1" THICK X 4' - IN A PIPE-EXHAUST, ANGLED - W/FLANGE - 2" ID A MUFFLER-GENERATOR A SPACER-GENERATOR, ONAN A TRAY ASM-GENERATOR A PIPE-EXHAUST, GENERATOR A CLAMP-MUFFLER - 1.1" DIA.	CREMENTS OF 4 SF
	082272-01-000 094059-01-000 105732-02-000 105958-03-000	A MUFFLER-GENERATOR A SPACER-GENERATOR, ONAN A TRAY ASM-GENERATOR A PIPE-EXHAUST, GENERATOR	- UNAN# 154-253

GENERATOR GROUP (CONTINUED) 6.5 KW EMERALD PLUS

00G OF 4 SF
4-2539

5000W KOHLER LOW PROFILE

KEY	PART NUMBER	U/M	DESCRIPTION
	105524-01-000	EΑ	GENERATOR 5KW LOW PROFILE KOHLER 5CKM21
	007067-01-000	SF	INSULATION-FIBERGLASS, 1" THICK X 4' - INCREMENTS OF 4 SF
	105526-01-000	EΑ	ARRESTER-SPARK, KOHLER 278621
	105527-01-000	EΑ	PIPE-EXHAUST ADAPTER, KOHLER 278524
	105530-01-000	EΑ	MUFFLER-SIDE EXHAUST W/O SPARK KOHLER 278733
	105602-01-000	EA	GASKET-EXHAUST, KOHLER-278320
	105732-02-000	EA	TRAY ASM-GENERATOR
	105958-03-000	EΑ	PIPE-EXHAUST,GENERATOR
	007125-03-000	EΑ	CLAMP-MUFFLER - 1.5" DIA.
	007125-04-000	EΑ	CLAMP-MUFFLER - 1.1" DIA.

7.0KW KOHLER LOW PROFILE

KEY	PART NUMBER	U/M DESCRIPTION	
	105525-01-000	EA GENERATOR-7.0KW - LOW PROFILE - KOHLER 7CKM21	
	007067-01-000	SF INSULATION-FIBERGLASS, 1" THICK X 4' - INCREMENTS OF 4 5	3F
	094059-01-000	EA SPACER-GENERATOR, ONAN	
	105526-01-000	EA ARRESTER-SPARK, KOHLER 278621	
	105527-02-000	EA PIPE-EXHAUST ADAPTER, KOHLER-278979	
	105530-01-000	EA MUFFLER-SIDE EXHAUST W/O SPARK KOHLER 278733	
	105602-01-000	EA GASKET-EXHAUST, KOHLER-278320	
	105732-02-000	EA TRAY ASM-GENERATOR	
	105958-03-000	EA PIPE-EXHAUST, GENERATOR	
	007125-03-000	EA CLAMP-MUFFLER - 1.5" DIA.	
	007125-04-000	EA CLAMP-MUFFLER - 1.1" DIA.	

5 KW EMERALD PLUS

KEY	PART NUMBER	U/M	DESCRIPTION
	109303-01-000		GENERATOR-5KW EMERALD PLUS - ONAN
			WITH ONAN TRAY #403-2727
	007067-01-000	SF	INSULATION-FIBERGLASS, 1" THICK X 4" - INCREMENTS OF 4 SF
	007125-04-000	EA	CLAMP-MUFFLER, 1.1° DIA
	079654-05-000	EA	PIPE-EXHAUST, ANGLED - W/FLANGE - 2" ID - ONAN# 154-2539
	082272-01-000	EΑ	MUFFLER-GENERATOR
	094059-01-000	EΑ	SPACER-GENERATOR, ONAN
	105732-02-000	EA	TRAY ASM-GENERATOR
	105059-03-000	FΔ	PIPE-FYHALIST GENERATOR

HEATING & AIR CONDITIONING GROUP 30,000 BTU SUBURBAN FURNACE & WALL THERMOSTAT

KFV	PART NUMBER	11/14	DESCRIPTION
	098668-05-000		FURNACE-30,000 BTU, SUBURBAN SF-30
	030000-03-000		FROM: 00-00-00 THRU: 06-13-93
	093365-01-000	FΔ	THERMOSTAT - WALL, FURNACE - SUBURBAN 160902
	098668-01-700		CABINET-FRONT - SUBURBAN 101242
	098668-01-701		CABINET ASSEMBLY - SUBURBAN 101299
	098668-01-704		VALVE, (JOHNSON) - SUBURBAN 160938
	098668-01-705		SWITCH-LIMIT - SUBURBAN 231630
	098668-01-706		WHEEL-COMBUSTION AIR - SUBURBAN 350122
	098668-01-707		VENT ASSEMBLY-CAP AND TUBE - SUBURBAN 260193
	098668-01-708		BLOWER ASSEMBLY-COMBUSTION AIR - SUBURBAN 390441
	098668-01-709		MOTOR ASSEMBLY-F/SF-25, SF-30 - SUBURBAN 231706
	098668-01-710		BLOWER ASSEMBLY-ROOM AIR - SUBURBAN 390440
	098668-01-711		WHEEL-ROOM AIR - SUBURBAN 350123
	098668-01-712		BOARD-MODULE - SUBURBAN 231741
	098668-01-713		INTAKE VENT TUBE ASSEMBLY - SUBURBAN 051044
	098668-01-714		VALVE-GAS, (WHITE ROGERS) - SUBURBAN 161070
	098668-01-715		ELECTRODE ASSEMBLY-SINGLE PROBE - SUBURBAN 232166
	098668-02-700		BURNER ASM COMPLETE (SF-30/SF35), SUBURBAN 010745
	069634-01-733		RELAY-TIME DELAY, 20,000 BTU & 30,000 BTU - SUBURBAN 231202
	075695-01-709		MICROSWITCH ASM F/30 & 34S - SUBURBAN 230509
	090039-01-709		GASKET-OBSERVATION HOLE COVER - SUBURBAN 070367
	092300-01-704		GASKET-ELECTRODE - SUBURBAN 070163
	092300-01-704		ORFICE, MAIN BURNER - SUBURBAN 180214
	098668-20-000		FURNACE-30,000 BTU, SUBURBAN SF-30 2273
	030000-20-000	LA	FROM: 06-14-93 THRU: 99-99-99
	093365-01-000	FΔ	THERMOSTAT - WALL, FURNACE - SUBURBAN 160902
	098668-01-700		CABINET-FRONT - SUBURBAN 101242
	098668-01-701		CABINET ASSEMBLY - SUBURBAN 101299
	098668-01-704		VALVE, (JOHNSON) - SUBURBAN 160938
	098668-01-705		SWITCH-LIMIT - SUBURBAN 231630
	098668-01-706		WHEEL-COMBUSTION AIR - SUBURBAN 350122
	098668-01-707		VENT ASSEMBLY-CAP AND TUBE - SUBURBAN 260193
	098668-01-708		BLOWER ASSEMBLY-COMBUSTION AIR - SUBURBAN 390441
	098668-01-709		MOTOR ASSEMBLY-F/SF-25, SF-30 - SUBURBAN 231706
	098688-01-710		BLOWER ASSEMBLY-ROOM AIR - SUBURBAN 390440
	098668-01-711		WHEEL-ROOM AIR - SUBURBAN 350123
	098668-01-712		BOARD-MODULE - SUBURBAN 231741
	098668-01-713		INTAKE VENT TUBE ASSEMBLY - SUBURBAN 051044
	098668-01-714		VALVE-GAS, (WHITE ROGERS) - SUBURBAN 161070
	098668-01-715		ELECTRODE ASSEMBLY-SINGLE PROBE - SUBURBAN 232166
	069634-01-733		RELAY-TIME DELAY, 20,000 BTU & 30,000 BTU - SUBURBAN 231202
	075695-01-709		MICROSWITCH ASM F/30 & 34S - SUBURBAN 230509
	092300-02-701		ORIFICE-(MAIN BURNER) - SUBURBAN 180214
	098668-02-700		BURNER ASSEMBLY COMPLETE - (SF-30/SF35), SUBURBAN 010745
	090039-01-709		GASKET-OBSERVATION HOLE COVER - SUBURBAN 070367
	092300-01-704	_	GASKET-ELECTRODE - SUBURBAN 070163
	098668-09-000		DOOR-ACCESS, FURNACE - ASH GRAY - SUBURBAN 520582
	093614-01-01A		GRILLE-RETURN AIR, FURNACE - 15.6" X 7.6" - BROWN

HEATING & AIR CONDITIONING GROUP (CONTINUED) 35,000 BTU SUBURBAN FURNACE

KEA	PART NUMBER	11/84	DESCRIPTION
NEI	098668-08-000		FURNACE-35,000 BTU, SUBURBAN SF-35
	090000-00-000	LA	FROM: 00-00-00 THRU: 06-13-93
	089634-01-720	FA	ORIFICE-MAIN BURNER, SUBURBAN# 0180222
	074486-01-702		RELAY-TIME DELAY, SUBURBAN# 230625
	075695-01-709		MICRO SWITCH (FOR MODELS 30 & 34S) - SUBURBAN#230509
	093365-01-000		THERMOSTAT-WALL, FURNACE - SUBURBAN 0160902
	098668-01-700		CABINET FRONT. SUBURBAN 101242
	098668-01-706		WHEEL-COMBUSTION AIR, SUBURBAN 350122
	098668-01-707		VENT CAP & EXHAUST TUBE ASM, SUBURBAN 260193
	098668-01-708		BLOWER ASM (COMBUSTION AIR), SUBURBAN 390441
	098668-01-709		MOTOR ASM. FOR SF-25, SF-30 - SUBURBAN 231706
	098668-01-710		BLOWER ASM (ROOM AIR), SUBURBAN 390440
	098668-01-711		WHEELROOM AIR - SUBURBAN 350123
	098668-01-712		BOARD-MODULE, SUBURBAN 231741
	098668-01-713		INTAKE VENT TUBE ASM 051044
	098668-02-700		BURNER ASM COMPLETE (SF-30/SF35), SUBURBAN 010745
	098668-03-700		MOTOR ASM-SF-35. SUBURBAN# 231707
	101990-01-714	EA	MICROSWITCH GASKET, SUBURBAN 230877
	098668-21-000	EA	FURNACE-35,000 BTU, SUBURBAN SF-35 2274
			FROM: 08-14-93 THRU: 99-99-99
	069634-01-720	EΑ	ORIFICE-MAIN BURNER, SUBURBAN# 0180222
	074466-01-702	EA	RELAY-TIME DELAY, SUBURBAN# 230625
	075695-01-709	EA	MICRO SWITCH (FOR MODELS 30 & 34S) - SUBURBAN#230509
	093365-01-000	EA	THERMOSTAT-WALL, FURNACE - SUBURBAN 0160902
	098668-01-700	EΑ	CABINET FRONT, SUBURBAN 101242
	098668-01-706		WHEEL-COMBUSTION AIR, SUBURBAN 350122
	098668-01-707		VENT CAP & EXHAUST TUBE ASM, SUBURBAN 260193
	098668-01-708		BLOWER ASM (COMBUSTION AIR), SUBURBAN 390441
	098668-01-709		MOTOR ASM.·FOR SF-25, SF-30 · SUBURBAN 231706
	098668-01-710		BLOWER ASM (ROOM AIR), SUBURBAN 390440
	098668-01-711		WHEEL,ROOM AIR - SUBURBAN 350123
	098668-01-712		BOARD-MODULE, SUBURBAN 231741
	098668-01-713		INTAKE VENT TUBE ASM 051044
	098668-02-700		BURNER ASM COMPLETE (SF-30/SF35), SUBURBAN 010745
	098668-03-700		MOTOR ASM-SF-35, SUBURBAN# 231707
	101990-01-714		MICROSWITCH GASKET, SUBURBAN 230877
	009198-01-000		DUCT-HEAT, FLEXIBLE - 4* ID X 25 FT
	009200-01-000		TAPE-FURNACE, 1 1/2"
	023146-01-000	EA	CLAMP-SCREW TYPE - 4* FROM: 00-00-00 THRU: 10-18-93
	069638-02-000	EA	CONNECTOR-DUCT, 4" ID - SUBURBAN 050715
	V09030-UZ-UUU	EA	COMMECTOR-DUCT, 4 ID - SUBURBAN 050/15

HEATING & AIR CONDITIONING GROUP (CONTINUED) REAR HEATER & WATER HEATER WIMOTOR AID

			HEAR REALER & WATER REALER WINOTOH AID				
KEY	PART NUMBER	U/M	DESCRIPTION				
	009198-01-000	FT	DUCT-HEAT, FLEXIBLE - 4" ID - INCREMENTS OF 25"				
	009200-01-000	EA	TAPE-FURNACE, 1 1/2"				
	023146-01-000	EA	CLAMP-SCREW TYPE - 4"				
	069636-02-000	EA	CONNECTOR-DUCT, 4" ID				
	007076-01-000	EΑ	HOSE-FLEXIBLE PVC - 2" ID - INCREMENTS OF 50"				
	007108-01-000	FT	HOSE-HEATER, 5/8" ID				
	008042-01-000	FT	TUBING-VINYL, .65° ID				
	056464-04-000	EA	REGISTER-W/DAMPER, 4° DIAMETER - PLASTIC - SAND				
	056464-05-000	EA	REGISTER-14/O DAMPER, 4" DIAMETER - PLASTIC - GOLDEN				
	061673-01-000	EΑ	BRACKET-MOTOR AID TUBES, 4" X 1.5" - STEEL				
	088753-01-000	FT	TUBE-ALUMINIZED STEEL, 5/8" - 18 GAUGE				
	079059-01-000	EA	HOSE-90 DEGREE, 5/8" ID X 4" X 36"				
	079059-02-000	EΑ	HOSE-90 DEGREE, .61"ID X 4" X 6"				
	079059-03-000	EA	HOSE-90 DEGREE, .61"ID X 4" X 18"				
	010227-01-000	EΑ	TEE-BARB, 5/8" OR 3/4" HOSE - PLASTIC				
	EVANS REAR HEATER						
KEY	PART NUMBER	U/M	DESCRIPTION				
	084405-01-000	EA	HEATER ASM-REAR, DUCTED - W/MOTOR AID - EVANS				
	084405-01-700	EA	HEATER CORE-EVANS# FT200229				
	084405-01-701	EA	FAN BLADES-EVANS# HV029931				

084405-01-702 EA MOTOR ASM-12 V, EVANS# 200146

HEATING & AIR CONDITIONING GROUP (CONTINUED)

EA VALVE-CONTROL HEAD, SCS 034-0015

EA HARNESS-WIRE CONTROL, SCS 036-0048

EA DECAL-FAN SWITCH, SCS 058-0008

103930-02-700 EA PANEL-CONTROL, SCS 032-0018

103930-02-701

103930-02-702

103930-02-703

	AUTO A/C & HEATER COMPONENTS				1993 GAS & DIESEL CHASSIS ONLY (CONTINUED)			
							,	
KEY	PART NUMBER	U/N	DESCRIPTION HOSE-FLEXIBLE PVC - 2" ID HOSE-HEATER, 5/8" ID HOSE-FLEXIBLE PVC, 2.5" ID X 50" HOSE-FLEXIBLE PVC, 2.5" ID OUTLET-DEFROSTER, W/SWIVEL - 2" DIAMETER - BLACK GASKET-INSTRUMENT PANEL TO DEFROSTER PLENUM6" X 11.3" GASKET-INSTRUMENT PANEL TO DEFROSTER PLENUM SHIFL D-A/C, 6.8" X 3.1", STEFI	KEY	PART NUMBER		DESCRIPTION	
	007076-01-700	FT	HOSE-FLEXIBLE PVC - 2" ID		103930-02-704		HARNESS-VACUUM CONTROL, SCS 036-0049	
	007108-01-000	FT	HOSE-HEATER, 5/8' ID		103930-02-705		CABLE-CONTROL, BOWDEN - SCS 074-0011	
	007281-01-000	EA	HOSE-FLEXIBLE PVC, 2.5" ID X 50"		103930-02-706		CLIP-CABLE, CONTROL - SCS 022-0017	
	007281-01-700	FŢ	HOSE-FLEXIBLE PVC, 2.5" ID		103930-02-707		RELAY, SCS 031-0001	
	024990-05-000	EA	OUTLET-DEFROSTER, W/SWIVEL - 2" DIAMETER - BLACK		103930-02-708		MOTOR-VACUUM SERVO, A/C - SCS 030-0002	
	077075-01-000	EA	GASKET-INSTRUMENT PANEL TO DEFROSTER PLENUM6" X 11.3"		103930-02-710		CANISTER-VACUUM, SCS 054-0002	
	077075-03-000	EA	GASKET-INSTRUMENT PANEL TO DEFROSTER PLENUM		103930-02-711	EA	VALVE-WATER, SCS 034-00114	
	085000-01-000		CHILLE TO, GIO A GIT CILLE					
	103016-01-000	EA	PLENUM-TRANSITION		*		1993 DIESEL CHASSIS ONLY	
	103017-01-000	EA	PLENUM-DEFROSTER VENT-DEFROSTER, ABS - OFF WHITE LOUVER ASM-A/C CARY PROD - BLACK BRACKET-HEATER VENT, ROUND - W/BEND - BLACK MANUAL-OWNERS, HEATER-A/C - SCS 057-0049 1993 GAS & DIESEL CHASSIS ONLY DESCRIPTION		072342-04-000		CONDENSER ASM-W/O FANS, ARA 0519377	
	103558-01-01A	EA	VENT-DEFROSTER, ABS - OFF WHITE		072341-01-716		VALVE-DISCHARGE, 1/2" O'RING - ARA 0548325	
	103796-01-01A	EA	LOUVER ASM-A/C CARY PROD - BLACK		072342-03-701		RECEIVER-DRIER, ARA 1273235	
	058402-05-000	EA	BRACKET-HEATER VENT, ROUND - W/BEND - BLACK		072342-03-706		O'RING-SCS 0543513	
	103930-05-000	ΕA	MANUAL-OWNERS, HEATER-A/C - SCS 057-0049		072342-03-707		O'RING-SCS 045-0010	
					072342-03-709		O'RING-SCS 045-00012	
			1993 GAS & DIESEL CHASSIS ONLY		072342-03-711		FITTING-AEROQUIP W/CHECK, ARA 0058337	
					072342-04-700		HOSE-DISCHARGE, ARA 0986306	
KEY	PART NUMBER	U/N	DESCRIPTION		072342-04-701		COIL-CONDENSER, ARA 0519384	
	103930-01-000	EΑ	EVAPORATOR/HEATER ASSEMBLY - SCS 090-0041		098815-01-702		O'RING, #8 - ARA 0059608	
			FROM: 00-00-00 THRU: 05-01-94		072343-06-000		COMPRESSOR-CLUTCH, REAR DISCHARGE - SANKYO - ARA 052917.)	
	088227-02-701	EA	DESCRIPTION EVAPORATOR/HEATER ASSEMBLY - SCS 090-0041 FROM: 00-00-00 THRU: 05-01-94 BRACKET-BOWDEN CABLE MOUNTING, ARA 0409417 CLAMPS-ROD, 3/16' - MOTIVAIR/SCS ZGG14431		074026-01-000	EA	MOUNT PACKAGE - A/C COMPRESSOR	
	094831-01-709	EΑ	CLAMPS-ROD, 3/16" - MOTIVAIR/SCS ZGG14431					
	094831-01-724		O'RING-#4, MOTIVAIR/SCS ZGG14561				1994 GAS & DIESEL CHASSIS ONLY	
	103930-01-700	EA	ROD-AIR BLEND DOOR, SCS 073-0017		103930-12-000		EVAPORATOR/HEATER ASSEMBLY - SCS 090-00063	
	103930-01-701	EΑ	PANEL-DOOR, FOR AIR BLEND - SCS 071-0123		094831-01-709		CLAMPS-ROD, 3/16" - MOTIVAIR/SCS ZGG14431	
	103930-01-702	EA	EVAPORATOR/HEATER ASSEMBLY - SCS 090-0041 FROM: 00-00-00 THRU: 05-01-94 BRACKET-BOWDEN CABLE MOUNTING, ARA 0409417 CLAMPS-ROD, 3/16' - MOTIVAIR/SCS ZGG14431 O'RING-#4, MOTIVAIR/SCS ZGG14561 ROD-AIR BLEND DOOR, SCS 073-0017 PANEL-DOOR, FOR AIR BLEND - SCS 071-0123 GASKET-DOOR, FOR AIR BLEND - SCS 045-0080 COIL-HEATER, SCS 042-0010 COIL EVAPORATOR, SCS 041-0017 VALVE EXPANSION BLOCK GASKET-O'RING, #8 - SCS 045-0012 BRACKET-O'RING, #10 - SCS 045-0012 BRACKET-O'RING, #10 - SCS 035-0006 THERMOSTAT, SCS 033-0003 GASKET-O'RING, SCS 045-0010 FITTING-QUICK CONNECT, #4 - SCS 050-0031 SWITCH-BINARY, SCS 032-0030 SWITCH-PRESSURE, FAN - SCS 032-0029		103930-01-700		ROD-AIR BLEND DOOR, SCS 073-0017	
	103930-01-703	EΑ	COIL-HEATER, SCS 042-0010		103930-01-701		PANEL-DOOR, FOR AIR BLEND - SCS 071-0123	
	103930-01-704	EΑ	COIL EVAPORATOR, SCS 041-0017		103930-01-702		GASKET-DOOR, FOR AIR BLEND - SCS 045-0080	
	103930-01-705	EΑ	VALVE EXPANSION BLOCK		103930-01-703		COIL-HEATER, SCS 042-0010	
	103930-01-706	EΑ	GASKET-O'RING, #8 - SCS 045-0011		103930-01-706		GASKET-O'RING, #8 - SCS 045-0011	
	103930-01-707		GASKET-O'RING, #10 - SCS 045-0012		103930-01-708		BRACKET-VACUUM MOTOR, SCS 070-0113	
	103930-01-708		BRACKET-VACUUM MOTOR, SCS 070-0113		103930-01-711		THERMOSTAT, SCS 033-0003	
	103930-01-710	EΑ	RESISTOR-FUSED, SCS 035-0006		103930-01-716		SWITCH-PRESSURE, FAN - SCS 032-0029	
	103930-01-711	EΑ	THERMOSTAT, SCS 033-0003		103930-01-717		WHEEL-CLOCKWISE, SCS 062-0010	
	103930-01-712		GASKET-O'RING, SCS 045-0010		103930-01-720		MOTOR, SCS 030-0004	
	103930-01-713		FITTING-QUICK CONNECT, #4 - SCS 050-003		103930-02-701	EA	VALVE-CONTROL HEAD, SCS 034-0015	
	103930-01-714	EA	FITTING-SERVICE VALVE, #10 - SCS 050-0031		103930-02-708	EA	MOTOR-VACUUM SERVO, A/C - SCS 030-0002	
	103930-01-715	EA	SWITCH-BINARY, SCS 032-0030		103930-06-702		BACK ASM-CASE, SCS 086-0025	
	103930-01-716	EA	SWITCH-PRESSURE, FAN - SCS 032-0029				CASE ASM-FRONT, 134A#1903 - SCS 086-0056	
	103930-01-717	EA	WHEEL-CLOCK-WISE, SCS 062-0010		103930-12-701		FITTING-5/8" HS X 3/8" MP ADCO# 1903 - SCS 05-0076	
	103930-01-718	EA	HOSE #6, SCS 051-0036		103930-12-702 103930-12-703		VALVE-EXPANSION, SCS 034-0029	
	103930-01-719	EA	HOSE-#10, SCS 051-0017		103930-12-703		COIL-EVAPORATOR, SCS 041-0033	
	103930-01-720	EA	MOTOR, SCS 030-0004		103930-12-704	EA	ROD-RECIRCULATE DOOR, SCS 050-0018	
	103930-01-721	EA	GASKET O-RING #12, SCS 045-0062		103930-12-706	EA	FITTING-SERVICE VALVE, W/O COMPRESSION - SCS 050-0130 FITTING-#06, 90 DEGREE - METRIC - SCS 050-0140	
	103930-02-708	EA	MOTOR-VACUUM SERVO, A/C - SCS 030-0002		103930-12-708			
	103930-13-000	EA	EVAPORATOR/HEATER FORD H134A SCS 090-00074		103930-12-707		FITTING-#6, W/SWITCH PORT - SCS 050-0141 SWITCH-BINARY, R-134A - SCS 032-0048	
	007004 04 000		FROM: 05-02-94 THRU: 99-99-99		103930-12-708		FITTING-QUICK CONNECT, SCS 050-0120	
	007281-01-000	FA	HOSE-FLEXIBLE PVC, 2.5'ID X 50' - ATCOFLEX A-182-355				GASKET OR SAE 015 #10 33-781, SCS 045-0127	
	056402-05-000	EA	SWITCH-BINARY, SCS 032-0030 SWITCH-PRESSURE, FAN - SCS 032-0029 WHEEL-CLOCK-WISE, SCS 062-0010 HOSE #6, SCS 051-0036 HOSE-#10, SCS 051-0017 MOTOR, SCS 030-0004 GASKET O-RING #12, SCS 045-0062 MOTOR-VACUUM SERVO, A/C - SCS 030-0002 EVAPORATOR/HEATER FORD R134A SCS 090-00074 FROM: 05-02-94 THRU: 99-99-99 HOSE-FLEXIBLE PVC, 2.5"ID X 50' - ATCOFLEX A-182-355 BRACKET-HEATER VENT, ROUND - W/BEND - BLACK GASKET-INSTRUMENT PANEL TO DEFROSTER PLENUM6" X 11.3" GASKET-INSTRUMENT PANEL TO DEFROSTER PLENUM, SPL BLENUM-TPANELTION		103930-17-702 110279-01-703		HOSE-VENT, MOTOR BLOWER - SCS 051-0034	
	077075-01-000	EA	GASKET-INSTRUMENT PANEL TO DEFROSTER PLENUM6" X 11.3"		110279-01-705		HOSE-REFRIGERANT. #6 SAE J51 - SCS 051-006	
	077075-03-000	EA	GASKET-INSTRUMENT PANEL TO DEFHOSTER PLENUM, SPL		102/3-01-703	EM	1100E-DEL BIGERMIT, #0 3ME 001 - 3U3 U01-000	
	100010-01-000		FEETOM-TRANSITION				1004 CAC CHACCIC ONLY	
	103558-01-01A	ΕA	VENT-DEFROSTER,ABS - O/W		103930-17-000	E A	1994 GAS CHASSIS ONLY HOSE KIT #10 GM-SANDEN COMPRESSOR - SCS 093-00076	
	103796-01-01A	ΕV	LOUVEH ASM-A/C CARY PHOD BLK - 268-3B,100-2-4-8		103930-17-000		BRACKET-VACUUM MOTOR, SCS 070-0113	
	103930-04-000	EA	VENT-DEFROSTER,ABS - O/W LOUVER ASM-A/C CARY PROD BLK - 268-3B,100-2-4-8 CONTROL/PLENUM SET, SCS 093-00037 SWITCH-4 SPEED, FAN - ARA 0883502 CLAMPS-ROD, 3/16° - MOTIVAIR/SCS ZGG14431		103930-01-708		FITTING-PAD COMPRESSOR SUCTION SANDEN - SCS 050-0131	
	072341-08-700	EA	SWITCH-4 SPEED, FAN - ARA 0883502		103930-17-700		FITTING #10.90 W/FERRULE/1342CP - SCS 050-0132	
	094831-01-709	EA	CLAMPS-HUD, 3/16" - MOTIVAIR/SCS ZGG14431		103930-17-701		GASKET OB SAE 015 #10 32-701 SCS 050-0132	

103930-17-702

103930-17-703

HEATING & AIR CONDITIONING GROUP (CONTINUED)

EA GASKET OR SAE 015 #10 33-781, SCS 045-0127

EA GASKET-SEAL, SANDEN COMPRESSOR 33-76 - SCS 045-0142

HEATING & AIR CONDITIONING GROUP (CONTINUED) AUTO A/C & HEATER COMPONENTS (CONTINUED)

			AUTO A/C & HEATER COMPONENTS (CONTINUED)
KEY	PART NUMBER	U/M	DESCRIPTION
			1993 & 1994 GAS & DIESEL CHASSIS
	103930-04-000	EA	CONTROL/PLENUM SET - SCS 093-00037
	094831-01-709	EA	CLAMPS-ROD, 3/16" - MOTIVAIR/SCS ZGG14431
	103930-02-700	EΑ	PANEL-CONTROL, SCS 032-0018
	103930-02-701	EA	VALVE-CONTROL HEAD, SCS 034-0015
	103930-02-702		DECAL-WINNEBAGO "N", SCS 058-0008
	103930-02-703	EA	HARNESS-WIRE CONTROL, SCS 036-0048
	103930-02-704		HARNESS-VACUUM CONTROL, SCS 036-0049
	103930-02-705		CABLE-CONTROL, BOWDEN - SCS 074-0011
	103930-02-708		CLIP-CABLE, CONTROL - SCS 022-0017
	103930-02-707		RELAY, SCS 031-0001
	103930-02-708	EΑ	MOTOR-VACUUM SERVO, A/C - SCS 030-0002
	103930-02-710		CANISTER-VACUUM, SCS 054-0002
	103930-02-711	EA	VALVE-WATER, SCS 034-00114
			1994 DIESEL CHASSIS ONLY
	103930-18-000	EA	HOSE KIT #10 GM-HARRISON COMPRESSOR - SCS 093-00077
	103930-17-701	EA	FITTING #10.90 W/FERRULE/1342CP - SCS 050-0132
	103930-17-702	EΑ	GASKET OR SAE 015 #10 33-781, SCS 045-0127
	103930-17-703	EA	GASKET-SEAL, SANDEN COMPRESSOR 33-76 - SCS 045-0142
	103930-18-700	EA	FITTING-PAD COMPRESSOR SUCTION HARRISON - SCS 050-00133
	110279-01-708	EA	HOSE-REFRIGERANT BARRIER #10 SAEJ51 - SCS 051-0008
			13,500 BTU COLEMAN ROOF A/C
1/21/	DADT MUIDED		PECAPITAL
KEY	PART NUMBER		DESCRIPTION
	108889-01-02A 091225-01-709		A/C-ROOF, 13,500 TSR HO GRAY - COLEMAN 7333-887 RELAY-START, COLEMAN 1497-4131
	091225-01-709		CAPACITOR-START, COLEMAN 1497-9131
	093308-01-701		DECAL PACKAGE-LEFT & RIGHT - COLEMAN 6798B3591
	105620-01-704		COMPRESSOR, RH & LH - COLEMAN 1450-2009
	105620-01-704		FOOT PACKAGE-COMPRESSOR, 3 PER PACKAGE - COLEMAN 6759-3081
	063903-01-700		SHROUD-(IVORY/IVORY), W/O LOGO - COLEMAN 6759-4601
	108889-01-703		CONDENSER COIL - COLEMAN 1452-1301
	100000-01-700		COMPENSED COLE - COLEMNIA 1405-1901

EA OVERLOAD - COLEMAN 6749-3541

EA IMPELLOR - COLEMAN 1472-1041

EA MOTOR-115V, 60HZ - COLEMAN 1468-3049

EA EVAPORATOR COIL - COLEMAN 1452-1311

EA GASKET PACKAGE - COLEMAN 6792-3301

EA CAPACITOR-RUN, COMPRESSOR-25MFD/370 - COLEMAN 1499-5661

EA CAPACITOR-FAN, (7.5MFD.370U) - COLEMAN 1499-5461

EA REDUCER-SUCTION LINE, (3/8" X 1/2") - COLEMAN 1215-2161

EA SUCTION LINE, (3/8" OD X .032" WALL) - COLEMAN 6792-130

EA MOTOR MOUNT & SHAFT SEAL KIT - COLEMAN 6792-3361

EA SPRING-SCREW, ROOF A/C GASKET - COLEMAN 6757-150

EA FILLER PAD-COND AIR SEAL - COLEMAN 6759A3971

EA DISCHARGE LINE ASSEMBLEY - COLEMAN 6792-531

108889-01-704

108889-01-705

108889-01-706

108889-01-707

108889-01-708

108889-01-709

108889-01-710

108889-01-711

108889-01-712

108889-01-713

108889-01-714

108889-01-715

102289-01-000

HEATING & AIR CONDITIONING GROUP (CONTINUED) CEILING ASSEMBLY 13.500 BTU A/C

KEY	PART NUMBER	U/M	DESCRIPTION
	108891-01-01A		CEILING ASM-A/C COOL TSR HO - COLEMAN 7330-714 IV
	042204-01-709		THERMOSTAT-IN 64 OUT 58, COLEMAN 6701-3401
	063903-01-702		LOUVER-COLEMAN 6703A5191
	073742-01-701		SELECTOR SWITCH (5 TERMINAL), COLEMAN 6759-3251
	073742-01-702		DECAL COOL ONLY, COLEMAN 6759C3431
	076303-01-707		FILTER-6" X 14 3/4" X 1/2", 12 PER PKG - COLEMAN 6703A3151
	081606-01-712		CEILING SHROUD (IVORY), COLEMAN 6769-5061
	091225-01-713		KNOB (2 PER PACKAGE), COLEMAN 6701-3351
	091225-01-717		DECAL (THERMOSTAT) COOL ONLY, COLEMAN 6799A3441
	093766-02-701		DECAL-LEFT SIDE, COLEMAN 6799-3971
	108891-01-700		SINGLE PARTS PACKAGE, COLEMAN 6792-5991
	108891-01-701		RETAINER CLIPS F/FILTER, COLEMAN 6799-3141
	1110051-01-701	EA	NETAINER OLIFS FIFILIER, OOLEMAN 0785-5141
			13,500 BTU COLEMAN ROOF A/C - EUROPEAN
VEV	PART NUMBER	11/84	DESCRIPTION
KEI	108889-02-01A		A/C-ROOF, 13,500 TSR 220 IVORY - COLEMAN 7373-597
			SHROUD, COLEMAN 6759-4601
	063903-01-700		
	093306-01-701		DECAL PACKAGE-LEFT & RIGHT - COLEMAN 6798B3591
	093763-01-712		FAN BLADE-CONDENSER, COLEMAN 6733-3221
	105620-01-705		PROTECTOR-OVERLOAD, RH & LH - COLEMAN 6759-3791
	105620-01-706		FOOT PACKAGE-COMPRESSOR, 3 PER PACKAGE - COLEMAN 6759-3081
	108889-01-703		CONDENSER COIL - COLEMAN 1452-1301
	108889-01-706		IMPELLOR - COLEMAN 1472-1041
	108889-01-707		CAPACITOR-RUN, COMPRESSOR-25MFD/370 - COLEMAN 1499-5661
	108889-01-708		CAPACITOR-FAN, (7.5MFD.370U) - COLEMAN 1499-5461
	108889-01-709		EVAPORATOR COIL - COLEMAN 1452-1311
	108889-01-710		FILLER PAD-COND AIR SEAL - COLEMAN 6759A3971
	108889-01-711		GASKET PACKAGE - COLEMAN 6792-3301
	108889-01-713		SUCTION LINE, (3/8" OD X .032" WALL) - COLEMAN 6792-130
	108889-01-714		DISCHARGE LINE ASSEMBLEY - COLEMAN 6792-531
	108889-01-715		MOTOR MOUNT & SHAFT SEAL KIT - COLEMAN 6792-3361
	108889-02-700		COMPRESSOR-TECUMSEH, COLEMAN 1452-2029
	108889-02-701		MOTOR, COLEMAN 1468-3059
	108889-02-702		CAPACITOR-START, COLEMAN 1497-0891
	108889-02-703	EA	RELAY-START, COLEMAN 1497-4141
			CEILING ASSEMBLY 13,500 BTU A/C - EUROPEAN
KEY	PART NUMBER	U/M	DESCRIPTION
	108891-01-01A	EΑ	CEILING ASM-A/C COOL TSR HO - COLEMAN 7330-714 IV
	042204-01-709	EA	THERMOSTAT-IN 64-OUT 58, COLEMAN 6701-3401
	063903-01-702	EA	LOUVER-COLEMAN 6703A5191
	073742-01-701	EA	SELECTOR SWITCH (5 TERMINAL), COLEMAN 6759-3251
	073742-01-702	EA	DECAL COOL ONLY, COLEMAN 6759C3431
	076303-01-707		FILTER-6" X 14 3/4" X 1/2", 12 PER PKG - COLEMAN 6703A3151
	081606-01-712		CEILING SHROUD (IVORY), COLEMAN 6769-5061
	091225-01-713		KNOB (2 PER PACKAGE), COLEMAN 6701-3351
	091225-01-717		DECAL (THERMOSTAT) COOL ONLY, COLEMAN 6799A3441
	093766-02-701		DECAL-LEFT SIDE, COLEMAN 6799-3971
	108891-01-700		SINGLE PARTS PACKAGE (KNOBS &NUTS) COLEMAN 6792-5991
	108891-01-701		RETAINER CLIPS F/FILTER (6 PER) COLEMAN 6799-3141

ROOF A/C COVER

KEY	PART NUMBER	U/M DESCRIPTION
	092633-02-02A	EA COVER-BLANK, ROOF A/C - 5.1" X 5.1" - PLASTIC - OFF WHITE
	022756-03-000	EA COVER-A/C, OFF WHITE - PLASTIC
	022756-02-000	EA COVER-PROTECTIVE 55° ENDS Y 82° - PLASTIC - OFF WHITE

HEATING & AIR CONDITIONING GROUP (CONTINUED) 11,000 BTU COLEMAN ROOF A/C

KEV	PART NUMBER	11/14	DESCRIPTION
1161	10889:)-01-02A		A/C-ROOF,11,000 TSR HO GRAY - COLEMAN 7332-897
	063903-01-700		SHROUD 6759-4601
	091225-01-709		START RELAY, COLEMAN# 1497-4131
	093306-01-701		DECAL PKG, LEFT & RIGHT - COLEMAN 6798B3591
	093306-01-707		START CAPACITOR, 47 - 56 MFD - 250 - COLEMAN 62503421
	093763-01-712		FAN BLADE-CONDENSER, COLEMAN# 6733-3221
	105850-01-700		COMPRESSOR (TEC.#AK144AT-02L) 6757-3679
	108889-01-703		CONDENSER COIL 1452A1301
	108889-01-705		MOTOR (115, 60HZ) 1468-3049
	108889-01-706		IMPELLOR 1472-1041
	108889-01-707		RUN CAPACITOR (COMP-25MFD/370) 1499-5661
	108889-01-708		FAN CAPACITOR (7.5MFD.370U) 1499-5461
	108889-01-709		EVAPORATOR COIL 1452-1311
	108889-01-710		FILLER PAD-COND AIR SEAL 6759A3971
	108889-01-711		GASKET PKG 6792-3301
	108890-01-700		OVERLOAD CRA #2718-250 - 6757-3551
	108891-01-01A		CEILING ASM-A/C COOL TSR HO - COLEMAN 7330-714 IV
	042204-01-709		THERMOSTAT-IN 64 OUT 58, COLEMAN# 6701-3401
	063903-01-702	EA	
	073742-01-701		SELECTOR SWITCH (5 TERMINAL), COLEMAN# 6759-3251
	073742-01-702	EA	
	076303-01-707		FILTER-6" X 14 3/4" X 1/2", 12 PER PKG - COLEMAN 6703A3151
	081606-01-712	EA	
	091225-01-713	EA	
	091225-01-717	EA	
	093766-02-701		DECAL-LEFT SIDE, COLEMAN #6799-3971
	108891-01-700		SINGLE PARTS PKG (KNOBS & NUTS) 6792-5991
	108891-01-701		RETAINER CLIPS F/FILTER (6 PER) 6799-3141
		_, ,	

INTERIOR FINISH GROUP MOLDINGS

KEY	PART NUMBER	U/M	DESCRIPTION
	009767-12-000	FT	MOLDING-SIDEWALL TO CEILING/CABINET - WELTING - OFF WHITE
	009809-21-000	EA	MOLDING-CORNER, OUTSIDE - 1" - PLASTIC - WOODGRAIN
	009812-22-000	EΑ	MOLDING-CORNER, OUTSIDE5" X 7" - PLASTIC - BROWN
	009812-25-000	EΑ	MOLDING-PLASTIC, OUTSIDE CORNER50" - PECAN
	022992-11-000	FT	MOLDING-REVERSE COVE, T-SHAPED - VINYL - IVORY
	083620-07-000	FT	MOLDING-T, END CAP EDGE - W/EDGE LIPS75° - THOR PECAN
	100041-01-000	EΑ	MOLDING-VINYL WRAPPED, .7" X 1.57" X 84.02" - RAMBLING OAK
	100041-02-000	EΑ	MOLDING-VINYL WRAPPED, .7" X 2.5" X 84" - RAMBLING OAK
	100659-01-E01	EΑ	MOLDING-TRIM, VINYL FLOOR
	100818-01-02A	EΑ	
	100819-01-02A	EΑ	
	103186-01-01A	FT	MOLDING-EDGE, SHELF78° WIDE - PLASTIC - RAMBLING OAK
	103186-02-01A	FT	MOLDING-EDGE, SHELF - 1.3" WIDE - PLASTIC - RAMBLING OAK
	104676-01-01A	FT	T-MOLDING,5/16 RIGID - GOLD
	105004-01-02A	EA	MOLDING-VINYL WRAP - RAMBLING OAK
	105709-01-000	FT	T-MOLDING-1", MODERN IVORY
	112198-01-000	FT	MOLDING-#90227 J-MOLDING - CRILA PLASTICS
	077840-01-E07	EA	MOLDING-CAP, WALL 2438

BATT STRIP

KEY	PART NUMBER	U/M	DESCRIPTION
	085284-87-000	FT	BATT STRIP-DECORATIVE, ADHESIVE BACKED (E27)
			(MAIN WALL & BATH & GALLEY)
	085284-86-000	FT	BATT STRIP-DECORATIVE, ADHESIVE BACKED (E28)
			(MAIN WALL & BATH & GALLEY)
	085284-82-000	FT	BATT STRIP-DECORATIVE, W/BUBBLES - ADHESIVE BACKED (E29) (MAIN WALL)
	085284-83-000	FT	BATT STRIP-DECORATIVE, ADHESIVE BACKED (E29) (BATH & GALLEY)
	085284-67-000	FT	BATT STRIP-WOODGRAIN, ADHESIVE BACKED - WINNI OAK
	085284-76-000	FT	BATT STRIP-SHOWER, ADHESIVE BACKED - OFF WHITE
	088263-78-000	EΑ	BATT STRIP-SHOWER, 8' LONG - OFF WHITE
	088263-97-000	EΑ	BATT STRIP-DECORATVE, 8' LONG (E27) (MAIN WALL & BATH & GALLEY)
	088263-96-000	EΑ	BATT STRIP-DECORATVE, 8' LONG (E28) (MAIN WALL & BATH & GALLEY)
	088263-92-000	EΑ	BATT STRIP-DECORATVE, W/BUBBLES - 8' LONG (E29) (MAIN WALL)
	088263-93-000	EΑ	BATT STRIP-DECORATVE, 8' LONG (E29) (BATH & GALLEY)
	069733-80-000	EA	BATT STRIP-WOODGRAIN, 8' LONG - WINNI OAK

086229-01-000 EA RETAINER-BATTEN, CEILING - .75' WIDE - 7.6' LONG 086229-04-000 EA BATTEN-CEILING, 1' WIDE - IVORY - 7.6' LONG

INTERIOR FINISH GROUP (CONTINUED) U-CHANNEL, TRIM & LUMBER

KEY	PART NUMBER	U/M	DESCRIPTION
	070504-01-000	FT	U-CHANNEL-PLASTIC, .065" WIDE - LIGHT BROWN - INCREMENTS OF 8"
	009778-12-000	FT	U CHANNEL-PLASTIC, 1" WIDE X 8' INCREMENTS - WOODGRAIN
	070504-18-000	FT	U-CHANNEL-PLASTIC, .065" WIDE - IVORY - INCREMENTS OF 8'
	070504-19-000	FT	U-CHANNEL-PLASTIC, .815" WIDE - BROWN - INCREMENTS OF 8'
	072368-02-000	EA	TRIM-VINYL, EDGE - BLACK - GM 14004305
	093873-01-01A	EΑ	TRIM-CARPET, L-ANGLE - 1.1" X 1.3" X 12' - VINYL - GRAY
	100040-01-000	EΑ	LUMBER-VINYL WRAPPED, .71" X 1.5" X 8' - RAMBLING OAK
	100040-03-000	EΑ	LUMBER-VINYL WRAPPED, .71" X 2" X 8" - RAMBLING OAK
	100040-06-000	EΑ	LUMBER-VINYL WRAPPED, .71" X 3" X 8' - RAMBLING OAK
	100040-07-000	EA	LUMBER-VINYL WRAPPED ALL AROUND, .71° X 3" X 8' - RAMBLING OAK

DETECTORS. FIRE EXTINGUISHER & CLOCK

ΞY	PART NUMBER	U/M DESCRI	IPTION
	072852-01-000	EA DETECT	FOR-SMOKE, W/9 VOLT BATTERY
	072852-02-000	EA DETECT	FOR-SMOKE, W/9 VOLT BATTERY - CANADIAN
	094499-01-000	EA EXTING	UISHER-FIRE, DRY W/MOUNTING BRACKET - 10 BC
	094499-01-700	EA BRACKI	ET-MOUNTING, W/PLASTIC STRAP - FIRE EXTINGUISHER
	094499-02-000	EA EXTING	UISHER-FIRE, DRY - 1A10BC - CANADIAN
	100793-02-01A	EA CLOCK-	WALL, 11" DIAMETER - BOLDEN 9988
	112320-01-000	EA DETECT	FOR-CO GAS, MODEL 9B-I - COSTAR 940000000
	112320-02-000	EA BATTER	RY/SENSOR-CO GAS, COSTAR 940001000

ANTISLIP & FLOOR MATS

			ANTISLIP & PLOOR MATS
KEY	PART NUMBER	U/M	DESCRIPTION
	091261-01-000	FT	SLIPNOT-ANTISLIP, 1' WIDE (100' ROLL)
	105924-01-E27	EA	MAT-FLOOR 18 X 27
	105924-01-E28	EA	MAT-FLOOR 18 X 27
	105924-01-E29	EA	MAT-FLOOR 18 X 27

INTERIOR FINISH GROUP (CONTINUED) PANELING & PLYWOOD

KEY	PART NUMBER	U/M	DESCRIPTION
	074497-21-000	SF	PANELING-WOODGRAIN, 4' X 8' - INCREMENTS OF 32 SF
	088272-89-000	SF	PANELING-DECORATIVE, W/FLOWERS - 4' X 7' - INCREMENTS OF 28 SF (E27)
			(MAIN WALL & BATH & GALLEY)
	088272-B8-000	SF	PANELING-DECORATIVE, 4' X 7' - INCREMENTS OF 28 SF (E28)
			(MAIN WALL & BATH & GALLEY)
	088272-98-000	SF	PANELING-SHOWER, OFF WHITE - 4' X 7' - INCREMENTS OF 28 SF
	088272-B4-000	SF	PANELING-DECORATIVE, 4' X 7' - INCREMENTS OF 28 SF (E29) (MAIN WALL)
	088272-B5-000	SF	PANELING-DECORATIVE, 4' X 7' - INCREMENTS OF 28 SF (E29) (BATH & GALLEY)
	089297-01-000	SF	PLYWOOD-LUAN, OVERLAY GRADE - 4' X 8' - INCREMENTS OF 32 SF
	089351-03-000		VINYL-CEILING, DIAMOND DESIGN - 54" WIDE
	095688-01-000	SF	VENEER-FLAT LUANA 48 X 96

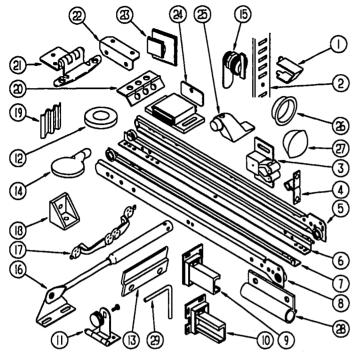
PLASTIC LAMINATE

KEY	PART NUMBER	U/M	DESCRIPTION
	074498-46-000	SF	LAMINATE-PLASTIC, 5' X 8' - INCREMENTS OF 40 SF
			FROM: 00-00-00 THRU: 01-02-94
	074498-67-000	SF	LAMINATE-PLASTIC, ORCHID MIST (ALL)
			FROM: 01-03-94 THRU: 99-99-99
	074498-53-000	SF	LAMINATE-PLASTIC, CLOUD SPEKTR AB041-PIONITE
	074498-54-000	SF	LAMINATE-PLASTIC, SAND SPEKTR AT921 PIONITE
	076325-32-000	FT	MOLDING-EDGEBAND, 1 5/16"
			FROM: 00-00-00 THRU: 01-02-94
	076325-34-000	FT	MOLDING-EDGE BAND, 1 5/16" WIDE
			FROM: 01-03-94 THRU: 99-99-99
	076325-43-000	FT	MOLDING-EDGEBAND, 1035 CLOUD .876 X .024 X 600
	076325-44-000	FT	MOLDING-EDGEBAND, 1032 SAND .94
	076325-46-000	FT	MOLDING-EDGEBAND, 1035 CLOUD 15/16 X .030 X 600
	076325-47-000	FT	MOLDING-EDGEBAND, 1032 SAND 15/16 X .030 X 600

CARPET

KEY	PART NUMBER	U/M	DESCRIPTION
	047034-02-000	SF	PLASTIC-CARPET, 4'WIDE - CLEAR POLY
	075233-01-000	SY	PAD-CARPET, 3/8" X 6' ROLL
	093486-01-000	SY	CARPET-COMPARTMENT, 54" WIDE - DARK GRAY
	096060-65-000	SY	CARPET-12' ROLL, INCREMENTS OF 4 SY (E27)
	096060-47-000	SY	CARPET-12' ROLL, INCREMENTS OF 4 SY (E28)
	096060-86-000	SY	CARPET-12' ROLL, INCREMENTS OF 4 SY (E29)

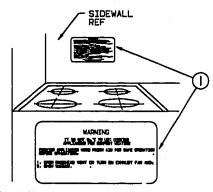
INTERIOR FINISH GROUP (CONTINUED) CABINET HARDWARE



KEY	PART NUMBER	U/M	DESCRIPTION
1	098979-01-000	EΑ	CLIP-ADJUSTABLE SHELF
2	098980-01-000	EΑ	PILASTER-ADJUSTABLE SHELF, 18" LONG
2	098980-02-000	EΑ	PILASTER-ADJUSTABLE SHELF, 12" LONG
3	093586-03-000	EΑ	CATCH-SPRING, ROLLER
4	093586-04-000	EA	STRIKE-SPRING STEEL
5	106913-02-000	EA	SLIDE-DRAWER, CABINET - RIGHT SIDE - 12"
			FROM: 00-00-00 THRU: 01-16-94
5	114031-02-000	EΑ	SLIDE-DRAWER, CABINET - RIGHT SIDE - 12"
			FROM: 01-17-94 THRU: 99-99-99
5	106913-06-000	EA	SLIDE-DRAWER, CABINET - RIGHT SIDE - 18"
			FROM: 00-00-00 THRU: 01-16-94
. 5	114031-14-000	EΑ	SLIDE-DRAWER, CABINET - RIGHT SIDE - 18"
			FROM: 01-17-94 THRU: 99-99-99
5	106913-18-000	EΑ	SLIDE-DRAWER, CABINET - RIGHT SIDE - 22"
			FROM: 00-00-00 THRU: 01-16-94
5	114031-22-000	EA	SLIDE-DRAWER, CABINET - RIGHT SIDE - 22"
			FROM: 01-17-94 THRU: 99-99-99
6	106913-04-000	EΑ	SLIDE-DRAWER, 12" RIGHT DRAWER - TRANSFER FLOW
			FROM: 00-00-00 THRU: 01-16-94
6	114031-04-000	EΑ	SLIDE-DRAWER, 12° RIGHT DRAWER - TRANSFER FLOW
			FROM: 01-17-94 THRU: 99-99-99
6	106913-08-000	EA	SLIDE-DRAWER, DRAWER MOUNT - RIGHT SIDE - 18*
			FROM: 00-00-00 THRU: 01-16-94
6	114031-16-000	EA	SLIDE-DRAWER, DRAWER MOUNT - RIGHT SIDE - 18"
			FROM: 01-17-94 THRU: 99-99-99
6	106913-20-000	EA	SLIDE-DRAWER, DRAWER MOUNT - RIGHT SIDE - 22°
			FROM: 00-00-00 THRU: 01-16-94
6	114031-24-000	EA	SLIDE-DRAWER, DRAWER MOUNT - RIGHT SIDE - 22"
_			FROM: 01-17-94 THRU: 99-99-99
7	106913-03-000	EA	SLIDE-DRAWER, 12" LEFT DRAWER - TRANSFER FLOW
			FROM: 00-00-00 THRU: 01-16-94

HAHDW	AHE			
KEY 7	PART NUMBER 114031-03-000		DESCRIPTION SLIDE-DRAWER, 12* LEFT DRAWER - TRANSFER FLOW	
7	106913-07-000	ΕA	FROM: 01-17-94 THRU: 99-99-99 SLIDE-DRAWER, DRAWER MOUNT - LEFT SIDE - 18*	
7	114031-15-000		FROM: 00-00-00 THRU: 01-16-94 SLIDE-DRAWER, DRAWER MOUNT - LEFT SIDE - 18*	
7	106913-19-000	EA	FROM: 01-17-94 THRU: 99-99-99 SLIDE-DRAWER, DRAWER MOUNT - LEFT SIDE - 22"	
7	114031-23-000		FROM: 00-00-00 THRU: 01-16-94 SLIDE-DRAWER, DRAWER MOUNT - LEFT SIDE - 22*	
8	106913-01-000		FROM: 01-17-94 THRU: 99-99-99 SLIDE-DRAWER, CABINET- LEFT SIDE - 12*	
8	114031-01-000	EA	FROM: 00-00-00 THRU: 01-16-94 SLIDE-DRAWER, CABINET- LEFT SIDE - 12*	
8	106913-05-000	EA	FROM: 01-17-94 THRU: 99-99-99 SLIDE-DRAWER, CABINET - LEFT SIDE - 18*	
8	114031-13-000	EA	FROM: 00-00-00 THRU: 01-16-94 SLIDE-DRAWER, CABINET - LEFT SIDE - 18"	
8	106913-17-000	EA	FROM: 01-17-94 THRU: 99-99-99 SLIDE-DRAWER, CABINET - LEFT SIDE - 22*	
8	114031-21-000	EA	FROM: 00-00-00 THRU: 01-16-94 SLIDE-DRAWER, CABINET - LEFT SIDE - 22*	
9	107030-01-000	EA	FROM: 01-17-94 THRU: 99-99-99 BACKSOCKET-ADJUSTABLE, LEFT SIDE	
9	114045 01 000	EA	FROM: 00-00-00 THRU: 01-16-94 BACKSOCKET-ADJUSTABLE, LEFT SIDE	
10	107030-02-000	EA	FROM: 01-17-94 THRU: 99-99-99 BACKSOCKET-ADJUSTABLE, RIGHT SIDE	
10	114045-02- 000	EA	FROM: 00-00-00 THRU: 01-16-94 BACKSOCKET-ADJUSTABLE, RIGHT SIDE FROM: 01-17-94 THRU: 99-99-99	
11	100711-01-01A	EΑ	HINGE-DOOR, GLASS	
12	100707-01-000		SPACER-DOOR, GLASS8" DIA3" HOLE - PLASTIC	
13	101272-01-000		CATCH-DOOR, GLASS	
14	101766-01-000		PIN-SUPPORT, GLASS DOOR	
15	100710-01-01A		LOCK-GLASS DOOR, TWIST TYPE - BRASS	
16	074493-02-000		SUPPORT-PISTON SPRING, CABINET DOOR	
17	111765-01-000		PULL-CABINET, BRASS - AMEROCK D1390-3	
18	065740-01-000	EΑ	BRACE-CABINET CORNER, PLASTIC	
19	105037-02-000	EΑ	FASTENER-WOOD, CORNER - METAL5" X .6"	
20	009059-02-000	EΑ	HINGE-DOOR, 2" X 2.7" - BRASS	
20	009059-01-000		HINGE-DOOR, 2" X 1.4" - BRASS	
	009063-01-000		HINGE-CONTINUOUS, 1 1/2" X 72" - UNPAINTED	
21	108138-01-000		HINGE-CABINET DOOR, BURNISHED BRASS	
22	016604-01-000		BRACE-CABINET, ANGLE - 2.5" - METAL - UNPAINTED	
22	016604-03-000		BRACE-CABINET, ANGLE - 2.5" - METAL - BEIGE	
22 22	016604-05-000		BRACE-CABINET, ANGLE - 2.5" - METAL - OFF WHITE	
23	111866-01-01A 102327-01-01A		BRACE-CABINET, ANGLE - 2.5" - METAL - BEIGE (FOR DINETTE BACK PADS) PULL-MIRROR. SQUARE	
24	088254-01-000		CATCH-MAGNETIC, 1.8' X .7'	
25	103257-01-000		STOP-DOOR	
26	009148-01-000	_	PULL-FINGER, .75" DIAMETER - BRASS	
27	042356-01-000		PLUG-BUTTON, MAHOGANY - 3/8" DIAMETER - WOOD	
28	108486-01-01A		BRACKET-PROP ROD, OVERHEAD - BLACK	
29	108487-02-01A		SUPPORT-PROP ROD, OVERHEAD - BLACK	
	000G13-06-08G		SCREW, 6-20 X 1/2 PFH - ANTIQUE BRASS	
	000G13-06-10G		SCREW, 6-20 X 5/8 PFH - ANTIQUE BRASS	
	004354-01-000	EA	BUMPER-RUBBER, .5" DIA - BROWN	
	023320-01-000		PAD-FELT, 3/8" DIAMETER - BROWN	
	094658-01-E07		HANDLE-BUNK, 2" X 27" - WOOD - OAK	
	042438-01-000		DOWEL-WOOD, CLOTHES ROD - 1" DIA. X 4"	
	042541-04-000		LATCH-BRASS, W/O STRIKE - HASP TYPE - BRASS	
	042541-05-000		BRASS STRIKE	
	104181-01-01A 113374-01-01A		SUPPORT-LEAF, 5.3" - EXTENDS TO 7.5" - SAFETY RING - METAL LATCH-MEDICINE CABINET, JENSEN RP1096B	

LABELS GROUP

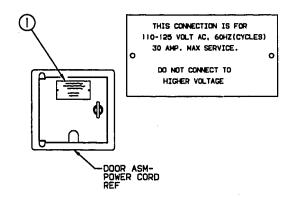


KEY PART NUMBER

U/M DESCRIPTION

050225-01-000 EA LABEL-WARNING, STOVE VENT - US 050222-01-000

EA LABEL-WARNING, STOVE VENT - CANADIAN

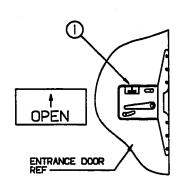


KEY PART NUMBER 006062-01-000

U/M DESCRIPTION

EA TAG-ELECTRIC, 110V CONNECTION

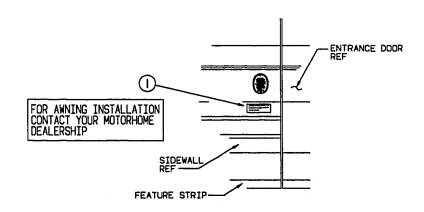
LABELS GROUP (CONTINUED)



KEY PART NUMBER 040944-01-000

U/M DESCRIPTION

EA LABEL-ENTRANCE DOOR, "OPEN"

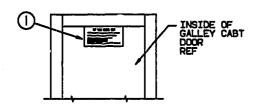


KEY PART NUMBER

U/M DESCRIPTION

099509-01-000 EA LABEL-AWNING INSTALLATION

LABELS GROUP (CONTINUED)



IF YOU SMELL GAS

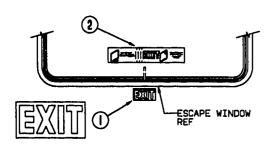
- 1. EXTENSION MY OFFIN PLANE, PELOY LEGHTS AND ALL SMOKING MYTORIALS.
- 2. SHIT OF THE SAM SUPPLY AT THE TANK VALVE(OR SAM SUPPLY CONSCITION. 3. OPEN DOORS AND OTHER VENTILATES OF SUBSES.
- 4. DO NOT TOUCH ELECTRICAL SWITCHES.
- S. LEAVE THE AREA UNITEL COOR CLEARS.
- 6. HAVE THE GAS SYSTEM CHECKED AND LEAKABL SOURCE CONSECTED SECTION VALUE.

073998-01-000

PART NUMBER U/M DESCRIPTION

EA LABEL-LPG ODOR WARNING





KEY PART NUMBER

U/M DESCRIPTION

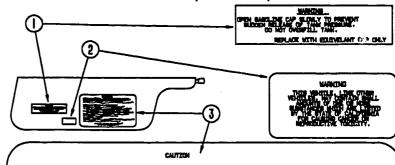
039290-01-000

EA LABEL-WARNING, EXIT

107571-01-000

EA LABEL-ESCAPE EXIT. WINDOW

LABELS GROUP (CONTINUED)



THER METER HERE HAS BEEN CREEDED, MALFACTURED AND TESTED KITH CONCIDE FOR THE MINISTERS OF IT'S COLUMNITS. WE RECOMMED YOU PROVING THE FOLLOWING DISPUTICION FOR YOUR SAFETY AND THE SHETT OF YOUR PARESHED REPORT STATUTED YOUR WOOLLS.

- 1. LP GAS SYSTEM— TURN OFF AT TANK FOR TRAVELING. TEST FOR LEASE UPON ARRIVAL AT DESTINATION.
- 2. WEELS- DEFECT FOR DANAGE AND CHECK LLID NUTS FOR TECHNISMS.
- 3. TIMES- INSPECT FOR WEAR AND DANAGE AND CHECK FOR RECOMMENDED ATR PROBLEM.
- TING- TEST FOR PROPER OPERATION OF ALL INTERTOR AND EXTERIOR LIGHTS INCLIDING DAGH LYBRIG, HEADLIGHTS, TAIL LIGHTS, BRANE LIGHTS, CLEARANCE LIGHTS AND TURN SIGNALS.
- 8. EXTR- INSPECT RELEASE NEXT-MIGHT ON ENERGINETY EXIT WEREN, TEST BOTH LOOKS ON MAIN CHITRANEE BOOK FOR EASE OF OPERATION AND ENERGINET PARENTEES FOR TO USE BOTH NEASE OF EXIT.
- 6. MEAT BELTS-CONTEST PARAMETERS TO DESIGNATED SEATS AND REMAINS USE OF SEAT BELTS.
- TURN OFF AND LATCH OR LOCK DOORS WHERE PROVIDED.
- 8. LODGE PARCELS-
- 9. UTILITY SUPPLY LINES-DISCONSECT ALL CLECTRIC, SENSE AND VATER LINES AND SECURE PROPERLY.
- PLACE IN RETRACTED POSITION FOR TRAVELING. 10.DITRANCE DOOR STEP-

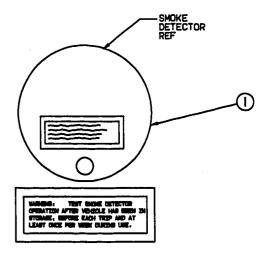
HEAD YOUR MOTOR HOME AND CHARGES CONDITIONS
HANGAL FOR FURTHER PRECAUTIONS

KEY PART NUMBER U/M DESCRIPTION

087207-05-000 EA LABEL-FUEL CAP REMOVAL

EA LABEL-WARNING, CANCER/TOXICITY 2 099689-01-000

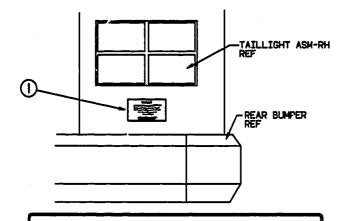
056259-01-000 EA LABEL-SAFETY CHECK LIST 3



KEY PART NUMBER U/M DESCRIPTION

EA LABEL-WARNING, SMOKE DETECTOR 077956-01-000

LABELS GROUP (CONTINUED)



WARNING

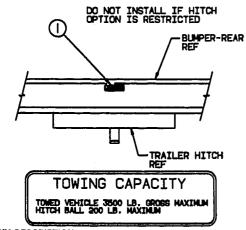
DO NOT EXCEED THE VEHICLE WEIGHT RATINGS OR LOADING RECOMMENDATIONS (E.G., GROSS VEHICLE, GROSS AXLE, GROSS COMBINED) OF THE CHASSIS MANUFACTURER OR WINNEBAGO IND.

> REFER TO YOUR OWNERS MANUAL. BEFORE LOADING OR TOWING.

KEY PART NUMBER 075220-01-000

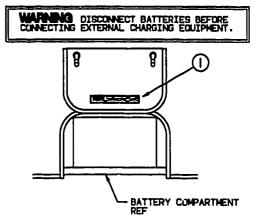
U/M DESCRIPTION

EA LABEL-WARNING, EXTERIOR LOAD



KEY PART NUMBER U/M DESCRIPTION 111104-01-000 EA LABEL-HITCH, READ MANUAL

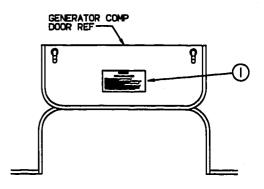
LABELS GROUP (CONTINUED)



KEY PART NUMBER 065748-01-000

U/M DESCRIPTION

EA LABEL-CAUTION, BATTERY CHARGING



WARNING

WHEN ADDING A GENERATOR SET.

HOSH VOLTABE-LIKE EXTRIBE CAUTION WHICH WONCHING ON ELECTRICAL COMPOSITIES.

HAVE ALL ELECTRICAL DISTALLATION PROFOSION BY A CHALTYRED LICENSESS.

ELECTRICAL-POLLOW ALL STATE AND LOCAL CODES.

DAY INSTALLED BY CHALTYRED TECHNICIAN.

TO ANCID REAT SECULD-IF MOD TO SHAMANTER AN ADEQUATE ARE SUPPLY TO THE COMPOSITION CAUTIONS.

THE COMPOSITION CARRIER TOPS. FOLLOW DISTALLATION DISTRICTIONS.

SHEWARTOR SHOURCE COMMUNICATIONS OF TORICO AND MIST NOT TENNOMITE LICENSES.

SHEWARTOR SHOUNCE COMMUNICATIONS OF TORICO AND MIST NOT TENNOMITE LICENSES.

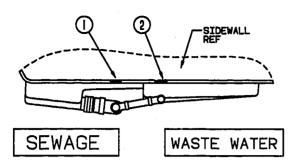
KEY PART NUMBER

U/M DESCRIPTION

077510-01-000

EA LABEL-GENERATOR PREP

LABELS GROUP (CONTINUED)



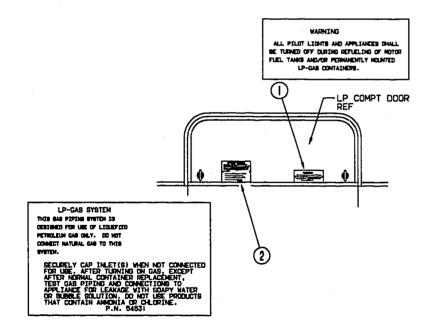
KEY PART NUMBER 006187-01-000

U/M DESCRIPTION

006188-01-000

EA LABEL-SEWAGE

EA LABEL-WASTE WATER



PART NUMBER U/M DESCRIPTION

006040-01-000

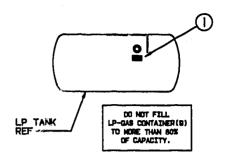
EA TAG-GAS REFUELING WARNING

EA TAG-GAS REFUEL WARNING, CANADIAN 008040-02-000

054531-01-000 EA LABEL-LP GAS ONLY

023769-01-000 EA LABEL-WARNING, LPG - CANADIAN

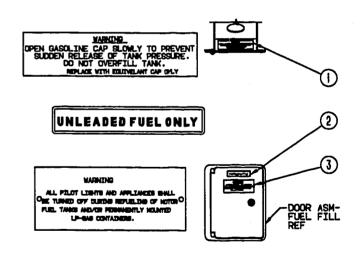
LABELS GROUP (CONTINUED)



KEY PART NUMBER

U/M DESCRIPTION

079965-01-000 **EA LABEL-LPG 80 CAPACITY**

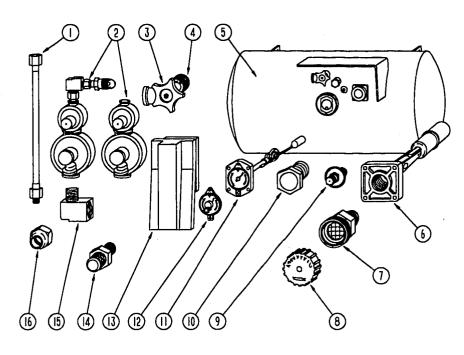


KEY	PART NUMBER	U/M DESCRIPTION	
1	087207-05-000	EA LABEL-FUEL CAP REMOVAL	
2	062043-01-000	EA LABEL-FUEL, UNLEADED	
3	006040-01-000	EA TAG-GAS REFUELING WARNING	
3	006040-02-000	EA TAG-GAS REFUEL WARNING, CANAD	IAN

LABELS GROUP (CONTINUED) MISCELLANEOUS LABELS

			DECORPTION
KEY	PART NUMBER 093236-01-000	-,	DESCRIPTION LARGE CIRCUIT BREAKER MAIN
	093236-01-000		LABEL-CIRCUIT BREAKER, MAIN LABEL-CIRCUIT BREAKER, FRONT - BATTERY CONDITION/RADIO
			LABEL-CIRCUIT BREAKER, FRONT - BATTERY CONDITION/RADIO
	093237-03-000		LABEL-CIRCUIT BREAKER, FRONT - POWER SEAT (LIFT)
	093237-06-000 093237-07-000		· _ · _ · · · · · · · · · · · · ·
			LABEL-CIRCUIT BREAKER, FRONT - REAR PNL/CONV
	093237-09-000 050225-01-000		LABEL-CIRCUIT BREAKER, FRONT - INVERTER
	050223-01-000		LABEL-WARNING, STOVE VENT - US LABEL-STOVE VENT - CANADIAN
			LABEL-CABLE, INPUT
	087236-01-000 087236-02-000		LABEL-TV.OUTLET
	008031-01-000		LABEL-POTABLE WATER ONLY
	061606-01-000		LABEL-OVERLAY, VEHICLE CERTIFICATION - ADHESIVE BACKED
	079966-01-000		LABEL-WARNING, STOWED, MOTION
	088757-01-000		LABEL-RETAIL, 8 5/8" X 12 7/8"
	090342-01-000		LABEL-VAPOR RELIEF
	099509-01-000		LABEL-AWNING INSTALLATION
	081417-01-000		LABEL-FUEL,ON FUEL FILL DOOR
	073998-01-000		LABEL-LPG ODOR WARNING
	094675-01-000	—··	LABEL-EXTERIOR LIGHT, SERVICE
	096506-01-000		LABEL-"COMPARTMENT NOT SEALED"
	008195-01-000		LABEL-ELECTRICAL TEST
	006196-01-000		LABEL-GAS TEST
	008197-01-000		LABEL-WATER TEST
	006064-01-000		LABEL-SEAT W/O SEATBELT'NOT INTENDED FOR USE WHILE COACH IN
	000004 01 000		MOTION"
	068383-01-000	EA	LABEL-DIESEL FUEL
	074983-01-000		LABEL-SWITCH, A/C SELECTOR FOR FRONT OR REAR
	091224-02-000		LABEL-TRAILER LIGHTING
	091243-01-000	EA	L/BEL-A/C COVER, "AIR CONDITIONING CIRCUIT, ETC."
	098379-03-000		LABEL-ELECTRICAL BOX, FRONT
	098379-04-000		LABEL-ELECTRICAL BOX, SIDE
	098641-01-000		LABEL-FUEL, UNLEADED - DASH
	104678-01-000	EΑ	LABEL-CB PREP
	111537-01-000	EΑ	LABELS-FUSES

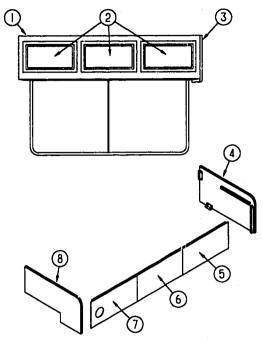
LP GROUP



LP TANK & COMPONENTS

KEY	PART NUMBER	U/M	DESCRIPTION
1	045703-01-000	EΑ	HOSE-LP, 3/8" ID X 24" - 3/8" MPT X 1/2" F SWIVEL - US
1	045703-02-000	EA	HOSE-LP, 3/8" ID X 24" - 3/8" MPT X 1/2" F SWIVEL - CANADIAN
1	045703-03-000	EΑ	HOSE-LP, 3/8" ID X 18" - 3/8" MPT X 1/2" F SWIVEL - EXPORT LP GENERATOR
2	106150-01-000	EA	REGULATOR-TWO STAGE
2	106150-02-000	EΑ	REGULATOR-TWO STAGE - EUROPEAN EXPORT OPTION
3	040421-01-708	EΑ	HANDWHEEL-VAPOR RELIEF VALVE, BRUNNER G-1015-A
4	040421-01-712	EΑ	VALVE-SERVICE W/O VAPOR RELIEF, 29000853
5	088253-03-000	EA	TANK-LP, 100 LB - 16" X 36" LONG
6	040421-01-711	EΑ	VALVE-80% W/FLOAT, PLATE, BOLTS & GASKET - BRUNNER
7	040421-01-701	EΑ	VALVE-SHORT LP FILLER WYELLOW CAP - BRUNNER 75478
8	040421-01-702	EΑ	CAP-LP FILLER VALVE, PLASTIC - YELLOW - BRUNNER G-1014-A
9	040421-01-700	EΑ	GAUGE-LIQUID LEVEL, 20% LP - BRUNNER G-1013
10	040421-01-713	EΑ	PRESSURE RELIEF VALVE
11	040421-01-707	EA	DIAL-LP TANK VOLUME, VISIBLE FACE
12	040440-02-000	EΑ	TRANSMITTER-DIAL, 90 OHM
13	105658-01-000	EA	COMPARTMENT-LP REGULATOR
14	010329-01-000	EA	ADAPTER-BRASS, 1/2" F X 1/2" MPT
14	010323-01-000	EA	ADAPTER-BRASS, 3/8F X 1/2MPT
15	065318-02-000	EA	ELBOW-90 DEGREE, 3/8" MPT TO 3/8" FPT
16	010377-02-000	EΑ	NUT-BRASS, 3/8 FEMALE - FORGED
	024250-01-000	EA	ADAPTER-BRASS, 3/8°F X 1/2" FPT
	036346-01-000	EA	BUSHING-STEEL, 3/4" MPT X 1/2" FPT - EUROPEAN EXPORT OPTION
	008042-01-000	FT	TUBING-VINYL, .65" ID
	074458-01-000	EΑ	ELBOW-3/8" M FL X 3/8" F FL SWIVEL - ANCHOR BRASS A800
	095624-01-000	EA	ELBOW-90 DEGREE, 1/4" FPT X 1/4" FPT - BRASS
	010380-02-000	EΑ	NUT-BRASS, 1/2" FEMALE - FORGED
	103613-01-000	EA	DETECTOR-LP GAS

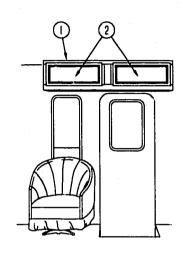
LOUNGE GROUP



DRIVERS SIDE LOUNGE

KEY	PART NUMBER	U/M	DESCRIPTION	
1	M05974-03-E07	EA	CABINET ASM-OVERHEAD, FRONT, LEFT	
2	M06803-03-E07		DOOR ASM, W/DECORATIVE MIRROR INSERT - 400 X 520	
_	108536-03-03A		MIRROR-GLASS SHINDIG - 317 X 437	
			FROM: 00-00-00 THRU: 08-08-93	3
	108536-03-07A	EA	MIRROR-GLASS INTERLUDE - 317 X 437	
			FROM: 08-09-93 THRU: 99-99-99	9
3	103128-01-C27	EΑ	CAP ASM-END, OVERHEAD	
4	M04187-44-E27		PANEL-COUCH CABINET - FABRIC COVERED	
4	M04187-44-E28	EA	PANEL-COUCH CABINET - FABRIC COVERED	
4	M04187-44-E29		PANEL-COUCH CABINET - FABRIC COVERED	
	M04187-47-E27		PANEL-COUCH CABINET - FABRIC COVERED	
5	M04187-47-E28		PANEL-COUCH CABINET - FABRIC COVERED	
5 5 5 6	M04187-47-E29		PANEL-COUCH CABINET - FABRIC COVERED	
6	M04187-46-E27	EA	PANEL-COUCH CABINET - FABRIC COVERED	
6	M04187-46-E28		PANEL-COUCH CABINET - FABRIC COVERED	
6	M04187-46-E29		PANEL-COUCH CABINET - FABRIC COVERED	
7	M04187-45-E27		PANEL-COUCH CABINET - FABRIC COVERED	
7	M04187-45-E28		PANEL-COUCH CABINET - FABRIC COVERED	
7	M04187-45-E29		PANEL-COUCH CABINET - FABRIC COVERED	
8	M04187-43-E27		PANEL-COUCH CABINET - FABRIC COVERED	
8	M04187-43-E28		PANEL-COUCH CABINET - FABRIC COVERED	
8	M04187-43-E29		PANEL-COUCH CABINET - FABRIC COVERED	
•	105947-01-000	EA		
	083125-05-000	EA		
	000 120 00 000		SINISE MISSEL SASAN FIS SEIGE	

LOUNGE GROUP (CONTINUED)



PASSENGER SIDE LOUNGE

KEY 1 2	PART NUMBER M05974-01-E07 M06803-01-E07 104006-01-C05	EA EA	DESCRIPTION CABINET ASM-OVERHEAD, ENTRANCE DOOR-CABINET, W/O HARDWARE - 255 X 640 LID-ENTRANCE STEP COMPARTMENT, W/O CARPET
	104006-01-C05 101222-01-01A		BRACKET-CATCH, LID - BEIGE

SEALANTS & FASTENERS GROUP SEALANTS & ADHESIVE

KEY	PART NUMBER	U/M	DESCRIPTION
	002707-02-000	FT	TAPE-SEALER, 5/16" X 1/2" - INCREMENTS OF 50 FT
	034552-02-000		SILICONE-TUBE, 300 ML - CLEAR
	034552-13-000		SILICONE-TUBE, 300 ML - ASH GRAY
	053766-02-000	EΑ	BEDDING COMPOUND-TUBE, WHITE SCHNEE# 5522
	053766-06-000		BEDDING COMPOUND-TUBE, CLEAR
	053766-08-000		BEDDING COMPOUND-TUBE, GRAY - SCHNEE# 5522
	062917-03-000		ADHESIVE-LOCTITE 242
	063642-01-000	FT	TAPE-ADHESIVE, 10 MM X 1.5" WIDE X 180"
	069640-03-000	FT	SEALER-RIBBON, 3/4" X 1/8" - INCREMENTS OF 60"
	069640-07-000	FT	SEALER-RIBBON, 2" X 3/32" - INCREMENTS OF 30' OR 45'
	069640-09-000		SEALER-RIBBON, 1/32" X 2 1/2" - INCREMENTS OF 80'
	069640-11-000		SEALER-TAPE, 3/16" X 3/8", BLACK - MANUS
	069640-13-000		SEALER-TAPE, 3/32" X 2" BLACK - MANUS
	069640-14-000	FΤ	SEALER-TAPE, 1/16" X 1" GRAY - MANUS
	072889-01-000	EΑ	SEALANT-URETHANE, BLACK - 1/10 - ESSEX 552.2
	072889-09-000	EΑ	SEALANT-URETHANE(TUBE) BLACK MANUS 75AM
			FROM: 01-19-94 THRU: 99-99-99
	076314-02-000	FT	TAPE-CARPET SEAM, HEAT-BOND - 4" WIDE
	076322-01-000	FT	TAPE-FOAM, DOUBLE COATED ADHESIVE BACKED75" X 216'
	076322-02-000	FT	TAPE-FOAM, DOUBLE COATED ADHESIVE BACKED - 1" X 108'
	076322-05-000	FT	TAPE-FOAM, DOUBLE COATED025" X 1.5" X 108'
	087211-01-000	GL	PROMOTER-ADHESIVE
	102352-01-000	EΑ	SEALER-PIJMPABLE, BLACK - COLORIMETRIC MS101
	108716-01-000	EΑ	SILICONE-TUBE, OFF WHITE - SELF LEVELING - CSL 510
	900390-01-000	EΑ	TIP-2 1/2" X 1/8" ORIFICE, ELLSWORTH#TS216
	900390-03-000	EΑ	NOZZLES-SILICONE TUBE, CSL# D10

BOLTS, NUTS & WASHERS

KEY	PART NUMBER		DESCRIPTION
KET	000C12-05-12B		BOLT-HEX. 5/16-18 X 3/4 ZN 5
	000C12-05-12B		BOLT-HEX, 5/16-18 X 1 - ZINC 5
	000C12-05-16B		BOLT-HEX, 3/8-16 X 1LG, ZN 5
	000C12-07-20B		BOLT-HEX, 7/16 - 14 X 1 1/4" - ZN5
	000C12-07-20B		BOLT-HEX, 1/2-13 X 1 1/2 - ZN 5
	000C12-09-20B		BOLT-HEX, 9/16-12 X1 1/4, ZN 5
	000C12-10-24B		BOLT-HEX, 5/8-11 X 1 1/2 ZN - 5
	000C13-07-48B		BOLT-HEX. 7/16 - 20 X 3 - ZN 5
	000C18-05-40A		BOLT-ELEV, 5/16"-18 X 2 1/2" PL
	000C26-04-10B		BOLT-HEX, SER FLG - 1/4-20 X 5/8 ZINC
	000C26-05-12B		BOLT-HEX-SER FLG 5/16-18 X 3/4 ZN
	000C26-06-28B	EA	BOLT-HEX-SER FLG 3/8-16 X 13/4 ZN
	000C27-10-32B	EA	BOLT-CARR 5/8-11 X 2.00
	000D24-10-00B	EA	NUT-HEX, SF/LK - 10-32 ZN
	000D29-09-00B	EA	NUT-HEX SELFLOCK 9/16-12 ZN
	000D34-06-00B	EΑ	NUT-HEX, LK - 3/8 - 16 GRADE C ZN - PREVAILING TORQUE
	000D39-04-00B	EΑ	NUT-HEX, SER FLG LK 1/4 - 20 ZN
	000D39-05-00B		NUT-HEX, SER FLG LK - 5/16 - 18 ZN
	000D39-06-00B		NUT-HEX, SER FLG LK - 3/8-16 ZN
	000D39-08-00B		NUT-HEX, SER FLG LK - 1/2-13 ZN
	000D44-07-00B		NUT-HEX, SER FLG LK - 7/16-20 ZN
	000E11-07-00B		WASHER-LK-7/16 MED SPLIT ZN 05114-01-000
	000E13-14-00B		WASHER-FL, 1/4" WIDE ZN
	000E13-17-00B		WASHER-FLARE, 3/8" AR ZN
	000E13-20-00B		WASHER-FL, 7/16" WIDE - ZN
	000E13-21-00B		WASHER-FL - W/2 NAR ZN
	000E14-10-00B		WASHER-LK - NO 10 EXT TOOTH - ZN
	000G45-05-16B		BOLT-LAG 5/16 - 9 X 1 ZN
	040921-03-000		NUT-SPEED, U TYPE - NO 10
	040921-04-000		NUT-SPEED, U TYPE - NO. 859" LENGTH X .44" WIDTH
	044364-02-000		NUT-SPEED, FLAT - ROUND
	044533-01-000		WASHER-PLASTIC, 1 3/8"OD - FOR BUTTONS
	051387-06-000		BOLT-CARRIAGE, W/O HOLE - 5/16-18 X 9.5 ZN
	063253-07-000	EA	NUT-J, #8A .120130 PNL THK

SEALANTS & FASTENERS GROUP (CONTINUED) BOLTS, NUTS & WASHERS (CONTINUED)

KEY			DESCRIPTION
	077071-01-000		WASHER-FENDER, 3/16° ID X 1° OD
	095094-01-000		NUT-ACORN, 1/4 - 20 ALUMINUM
	102333-01-05A		BOLT-CARRIAGE, 7/16 - 14 SST CAP ASH GRAY BUMPER NOT
	104369-01-000		NUT-HEX,HEAVY, 5/8-11 UNC
	105247-01-000		INSERT NUT 8-32 THD X .394LG - STAFAST PRODUCTS
	106649-01-000		WASHER-SEALING, GALVANIZED - 5/8 ID
	106649-02-000	EA	WASHER-SEALING, GALVANIZED - 9/16 ID
			SCREWS
			SUNEWS
KEY	PART NUMBER	U/M	DESCRIPTION
	000G11-06-06B		SCREW-6-20 X 3/8 PPH ZN
	000G11-06-10J		SCREW, 6-20 X 5/8 PPH - BRASS
	000G11-06-10B		SCREW, 6-20 X 5/8 PPH ZN
	000G11-07-08B		SCREW, 7-19 X 1/2 PPH - ZN
	000G11-08-06B		SCREW, 8-18 X 3/8 PPH ZN
	000G11-08-12S		SCREW, 8-18 X 3/4 PPH - OFF WHITE
	000G11-08-12P		SCREW, 8-18 X .75 PPH - DARK BROWN
	000G11-08-12D		SCREW, 8-18 X 3/4 PPH - BLACK
	000G11-08-12B	EΑ	SCREW, 8-18 X 3/4 PPH ZN
	000G11-08-08B	EΑ	SCREW, 8-18 X 1/2 PPH - ZN
	000G11-10-16B	EA	SCREW, 10-16 X 1 - PPH ZN
	000G11-10-12S	EA	SCREW-10-16 X.75 PPH OFF WHT
	000G11-10-12D		SCREW, 10-16 X 3/4 PPH - BLACK
	000G11-10-40B	EA	SCREW-10 - 16 X 2 1/2 PPH CAD - 34927-01-000
	000G12-06-08T		SCREW, 6-20 X .50 POH - BLACK
	000G12-08-16S		SCREW, 8-18 X 1.00 POH - OFF WHITE
	000G13-06-08B		SCREW, 6-20 X 1/2 PFH ZN
	000G13-06-16J		SCREW, 6-20 X 1.00 PFH - BRASS
	000G13-06-08G	EA	SCREW, 6-20 X 1/2 PFH - ANTIQUE BRASS
	000G13-07-12B		SCREW, 7-19 X 3/4 PFH ZN
	000G18-08-22B		SCREW-MACH, 8-32 X 1 3/8 PPH ZN
	000G19-10-20B		SCREW-MACHINE, 10-32 X 1 1/14 PPH ZINK
	000G19-10-08B		SCREW-MACHINE, 10-32 X 1/2 PPH ZN
	000G32-10-06B		SCREW-10-32 X 3/8" - PPH - ZINC
	000G39-06-16T		SCREW-SF/DR, 6-20 X 1 PPH - BLACK
	000G39-06-10T		SCREW-SF/DR, 6-20 X 5/8 PPH · BLACK
	000G39-08-08B 000G39-08-06B		SCREW-SF/DR, 8-18 X 1/2 PPH ZN
	000G39-08-06B		SCREW-SF/DR, 8-18 X 3/8 PPH ZN SCREW-SF/DR, 8-18 X 3/4 PPH ZN
	000G39-08-08T		SCREW-SF/DR-8-18 X.50 PPH BLACK
	000G39-08-08S		SCREW-SF/DR, 8-18 X 1/2 PPH - OFF WHITE
	000G39-08-08R		SCREW-SF/DR, 8-18 X 1/2 PPH - BEIGE
	000G39-08-32B		SCREW-SF/DR, 8-18 X 2 PPH - ZINC
	000G39-08-16T		SCREW-SF/DR, 8-18 X 1 PPH - BLACK
	000G39-08-16S		SCREW-SF/DR, 8-18 X 1.00 PPH, OFF WHITE
	000G39-08-16B		SCREW-SF/DR, 8-18 X 1 PPH ZN
	000G39-08-12T		SCREW-SF/DR, 8-18 X 3/4 PPH - BLACK
	000G39-10-129		SCREW-SF/DR, 10-16 X 3/4 PPH - FLUOROCARBON SILVER
	000G39-10-12D		SCREW-SF/DR, 10-16 X 3/4 PPH - BLACK
	000G39-10-10B		SCREW-SF/DR 10-16 X.625 ZN
	000G39-10-209		SCREW-SF/DR, 10-16 X1.25 PPH FLUOROCARBON SILVER
			FROM: 08-13-93 THRU: 99-99-99
	000G39-10-20B	EA	SCREW-SF/DR, 10-16 X 1 1/4 PPH ZN
	000G42-04-12B		SCREW-SF/DR 1/4-14 X 3/4 HWH ZN
	000G43-06-24B		SCREW-MACHINE, 6-32" X 1 1/2" ZN
	000G46-08-24T		SCREW-MACHINE, 8-32-1.50 IN PFH - BLACK
	000G50-04-12B		SCREW-MACH, 1/4-20 X 3/4 PPH ZN
	000G53-04-06B		SCREW-MACHINE, 1/4-20 X 3/8 PPH ZN - UNDERCUT HEAD
	000G54-04-20B		SCREW, 1/4-20 X 1 1/4 PTH - TYPE 23 - ZINC PLATED
	•-		

SEALANTS & FASTENERS GROUP (CONTINUED) SCREWS CON'T

KEY	PART NUMBER	ши	DESCRIPTION
	000G58-12-48B	EA	SCREW-WOOD, 12 - 11 X 3 POH - SPECIAL HARDENED
	000G60-08-164		SCREW-SF/DR, 8-18 X 1.00 POH ASH GRAY
	000G60-10-28T		SCREW-SF/DR, 10-16 X 1.75 - BLACK
	000G67-10-36T		SCREW-10-12 X 2.25PPH BLACK STALGARD
			FROM: 12-15-93 THRU: 99-99-99
	000G67-10-24B	EA	SCREW, 10-12 X 1 1/2 PPH - ZN
	000G67-10-20D	EA	SCREW, 10-12 X 1 1/4 PPH - BLACK
	000G67-10-16B	EΑ	SCREW, 10-12 X 1 PPH - ZN
	000G87-10-120	EA	SCREW, 10-12 X .75" PPH - TAN
	000G67-10-12B	EΑ	SCREW, 10-12 X 3/4" PPH - ZN
	000G87-10-10D	EA	SCREW, 10-12 X 5/8 PPH - BLACK - TYPE A
	000G67-10-10B	EA	SCREW, 10-12 X 5/8 PPH ZN - TYPE A
	000G67-10-08R	EA	SCREW, 10-12 X 1/2 PPH - BEIGE - TYPE A
	000G67-10-08B	EA	SCREW, 10-12 X 1/2 PPH ZN
	000G68-06-10G	EA	SCREW, 6-18 X 5/8 POH - ANTIQUE BRASS
	049465-01-000	EA	SCREW, 10-16 W/WASHER PTH - DARK BROWN
	049465-03-000	EA	SCREW, 10-16 X 1 POH W/WASHER - OFF WHITE
	049465-04-000	EΑ	SCREW, 10-16 X 1 PTH W/WASHER - BEIGE
	049465-05-000	EA	SCREW, 10-16 X 1 PTH W/WASHER - GRAY
	075908-01-000	EA	SCREW-MACHINE, 10-32 X .56 PTH - ZINC EXTERNAL TOOTH
	101289-01-01A		SCREW-MACHINE, 8-32 X 4 - POH - BRASS - FOR EXTENDED KNOB
	101289-01-01A	EΑ	SCREW-MACHINE, 8-32 X 4 - POH - BRASS - FOR EXTENDED KNOB

SEALANTS & FASTENERS GROUP (CONTINUED) CLAMPS

KEY	PART NUMBER	U/M	DESCRIPTION	
	007161-01-000	EA	CLAMP-HOSE, SPRING TYPE - 1/2*	
	010495-01-000	EA	CLAMP-CABLE, 9/16"	
	010497-01-000	EA	CLAMP-CLOSED, 5/8" ID	
	010497-03-000	EΑ	CLAMP-CLOSED, 1" ID - CUSHIONED	
	010497-05-000	EA	CLAMP-CLOSED, 1/2" ID	
	010499-01-000	EA	CLAMP-CLOSED, 3/8" ID	
	062401-01-000	EΑ	CLAMP-HOSE, WORMGEAR .25" - 1"	
	062401-02-000	EA	CLAMP-HOSE, WORMGEAR, 1.56" - 2.5"	
	062401-04-000	EA	CLAMP-HOSE, WORMGEAR .69"- 1.25"	
	062401-06-000	EΑ	CLAMP-HOSE, WORMGEAR .22"62"	
	062401-11-000	EA	CLAMP-HOSE, WORMGEAR 3.56"- 4.5"	
			FROM: 10-19-93 THRU: 99-99)-9 9
	075148-02-000	EΑ	CLAMP-GROUNDING, BRONZE SCREWS	
	083609-01-000	EΑ	CLAMP-WIRE, DUAL EQUAL - 5/8" DIAMETER	
	083610-01-000	EA	CLAMP-WIRE, DUAL - UNEQUAL DIAMETERS75" & 1.25"	
			RIVETS, GROMMETS & MISCELLANEOUS	
KEY	PART NUMBER	U/M	DESCRIPTION	
	000H14-06-14R	EA	RIVET-MANDREL BLIND, 3/16"	
	016188-03-000	EΑ	GROMMET-L/P LINE, 3/8" HOLE X 2 1/2" LONG - RUBBER	
	016188-05-000	EA	GROMMET-L/P LINE, 3/8" HOLE X 1 1/4" LONG - RUBBER	
	023942-01-000	EA	GROMMET-RUBBER, 2" OD	
	056134-02-000	EA	HOLDER-RING, 1.8" DIAMETER - METAL	
	077955-01-000		CLIP-J,VINYL COATED, 3/8°	
	080211-03-000	EA	CLIP-MOUNTING, (XMAS TREE) - DECORATIVE PADS	
	080734-02-000		CLIP-WIRE, NYLON	
	094362-02-000		CLIP-CHRISTMAS TREE, FLAT HEAD5" X .95"	
	099637-01-000		GROMMET-RUBBER, .37" X .94" DIAMETER - BLACK	
	008343-01-000	EA	TIE-WIRE, 6°	
	008343-02-000		TIE-WIRE, 14"	
	029094-04-000		VELCRO TAPE-LOOP, 1" WIDE - BLACK	
	029096-03-000		VELCRO TAPE-HOOK, 1" WIDE - BLACK	
	029096-04-000		TAPE-HOOK, VELCRO - 1" WIDE - BLACK	
	085774-01-000	FT	FASTENER-DUAL HOOK, 1" WIDE - ADHESIVE BACK - BLACK	

FT FASTENER-DUAL LOOP, 1" WIDE - ADHESIVE BACK - BLACK

EA SPACER-NYLON, .5" OD X .257" ID

085774-02-000

086285-01-000

WATER & SEWAGE GROUP WATER HEATER W/ELECTRIC IGNITION

Y	PART NUMBER	U/M	DESCRIPTION
	051391-03-000	EΑ	HEATER-WATER, W/ELECTRIC IGNITION - ATWOOD G6A-3E
	051391-01-700	EA	
	051391-01-704	EA	VALVE-RELIEF, 1/2" FITTING - ATWOOD# 91604
	051391-01-705	EA	FASTENER-CAMLOC, ATWOOD# 92609
	051391-01-708	EA	GRILLE-EXHAUST, ATWOOD# 92787
	051391-01-708	EA	BURNER-MAIN, 3E ONLY - ATWOOD# 92615
	051391-01-710	EΑ	ORIFICE-MAIN BURNER, ATWOOD# 92742
	051391-01-715	EΑ	DRAIN PLUG, ATWOOD# 91561
	051391-04-700	EΑ	TANK-INNER (G6A-3E), FRONT MOUNT - ATWOOD# 91608
	051391-04-701	EA	THERMOSTAT 12 VDC-120 PRESET, FRONT MOUNT ONLY - ATWOOD# 91470
	051391-04-706	EΑ	TANK-INNER, G6A-4E & 6E - FRONT MOUNT - ATWOOD# 91641
	097967-01-000	EA	SWITCH-WATER HEATER, REMOTE W/LIGHT - ATWOOD# 91959
	051393-01-702	EA	SWITCH-ENERGY CUT-OFF, ATWOOD# 91951
	051393-01-703	EΑ	THERMOSTAT-REAR MOUNT, ATWOOD# 91952
	051393-01-704	EA	CIRCUIT BOARD-W/BLACK BOX, ATWOOD# 91420
	051393-01-705	EΑ	ORIFICE HOLDER-ATWOOD# 91925
	051393-01-716	EA	SPARK & PROBE ASM, ATWOOD# 91606
	051393-01-718	EA	VALVE-DUAL SOLENOID, ATWOOD# 91605
	051393-01-721	EΑ	ECO & THERMOSTAT ASM-FRONT MOUNT, 140 DEGREE - ATWOOD# 91447
	051393-03-700	EA	TANK-INNER (G6A-3E), REAR MOUNT - ATWOOD# 91409

WATER & SEWAGE GROUP (CONTINUED) WATER HEATER WIMOTOR AID

KEY	PART NUMBER		DESCRIPTION
	051393-01-000	EA	WATER HEATER-WIMOTOR AID, PILOTLESS IGNITION
			ATWOOD GH6-3E, GH6-4E OR GH6-6E
	051391-01-700		HINGE KIT-W/CLIP, ATWOOD # 92568 & 92559
	051391-01-704	EA	VALVE-RELIEF, 1/2" FITTING - ATWOOD# 91604
	051391-01-705	EΑ	FASTENER-CAMLOC, ATWOOD# 92609
	051391-01-706	EA	GRILLE-EXHAUST, ATWOOD# 92787
	051391-01-708	EΑ	BURNER-MAIN, 3E ONLY - ATWOOD# 92615
	051391-01-710	EΑ	ORIFICE-MAIN BURNER, ATWOOD# 92742
	051391-01-714	EA	ELBOW-45 DEGREE, 3/8"F X 3/8"MPT - ATWOOD 91044
	051391-01-715	EΑ	DRAIN PLUG, ATWOOD# 91561
	051391-04-701	EA	THERMOSTAT 12 VDC-120 PRESET, FRONT MOUNT ONLY - ATWOOD# 91470
	051391-04-704		TANK-INNER, FRONT MOUNT - GH6-4E & 6E - ATWOOD 91642
	051393-01-700		TANK-INNER, 3E FRONT MOUNT - ATWOOD# 91023
	097967-01-000		SWITCH-WATER HEATER, REMOTE W/LIGHT - ATWOOD 91959
	051393-01-702		SWITCH-ENERGY CUT-OFF, ATWOOD# 91951
	051393-01-703		THERMOSTAT-REAR MOUNT, ATWOOD# 91952
	051393-01-704		CIRCUIT BOARD-W/BLACK BOX, ATWOOD# 91420
	051393-01-705		ORIFICE HOLDER-ATWOOD# 91925
	051393-01-714		TANK-INNER (GH6-3E), REAR MOUNT - ATWOOD# 91408
	051393-01-716		SPARK & PROBE ASM, ATWOOD# 91606
	051393-01-718		VALVE-DUAL SOLENOID, ATWOOD# 91605
	051393-01-721		ECO & THERMOSTAT ASM-FRONT MOUNT, 140 DEGREE - ATWOOD# 91447
	039808-03-000		ELBOW-1/2" MPT X 1/2" MPT, PLASTIC
	110438-01-000		VALVE-CHECK, BRASS - G784
	110-000		TALTE-OILLON, DIAGO - GTON

EUROPEAN EXPORT WATER HEATER

KEY	PART NUMBER	U/M	DESCRIPTION
	111129-01-000	EΑ	WATER HEATER-ELECTRIC IGNITION GAS/220V ELECTRIC -
			ATWOOD 9472ICH66E
	111129-01-700	EΑ	WALL SWITCH PACKAGE - ATWOOD# 91208
	111129-01-701	EΑ	PRESSURE/DRAIN VALVE 2 BAR - ATWOOD# 91190
	111129-01-702	EΑ	PRESSURE DRAIN VALVE 3.5 BAR - ATWOOD# 91210
	111129-01-703	EΑ	THERMOSTAT (60 DEGREE) ECO (82 DEGREE) KIT - ATWOOD# 91191
	111129-01-704	EΑ	IGNITION BOARD - ATWOOD# 91194
	111129-01-705	EΑ	GAS PRESSURE REGULATOR W/NO.10 - ATWOOD# 91198
	111129-01-706	EΑ	MAIN BURNER ORFICE W/FITTING - ATWOOD# 91017
	111129-01-707	EΑ	MAIN BURNER KIT - ATWOOD# 91204
	111129-01-708	EΑ	SPARK/PROBE IGNITION KIT - ATWOOD# 91196
	111129-01-709	EΑ	FLUE ASSEMBLY - ATWOOD# 91045
	111129-01-710	EΑ	ACCESS DOOR, W/LOCK - ATWOOD# 91203
	111129-01-711	EΑ	CORNER BRACKETS (SET OF 4) - ATWOOD# 91928
	111129-01-712	EΑ	HARDWARE KIT, W/LOCK - ATWOOD# 91193
	111129-01-713	EΑ	TANK INNER ICH6-8E - ATWOOD# 91188
	111129-01-714	EΑ	THERMOSTAT-ELECTRIC, 220V - ATWOOD# 91207
	111129-01-715	EΑ	RELAY,220 V/12 VDC - ATWOOD# 91206
	111129-01-716	EA	HEATING ELEMENT 220V/500WATT - ATWOOD# 91081
	111129-01-717	EΑ	BUSHING-STRAIN RELIEF - ATWOOD# 91372
	112176-01-000	FT	TUBING-VINYL, REINFORCED - 1/2" ID - KEVCO
	112177-01-000	EΑ	ADAPTER-BRASS, 1/2" MPT X 1/2" BARB - KEVCO

WATER & SEWAGE GROUP (CONTINUED) WATER PUMP

KEY	PART NUMBER	U/M	DESCRIPTION
	098607-01-000	EA	PUMP-WATER, W/.5"MPT FITTING - FLOW 2.8 GPM - UL
	098607-01-700	EA	PUMPHEAD-REPLACEMENT, SHURFLO# 94-236-08
	098607-01-701	EA	DRIVE ASM, SHURFLO# 94-234-03
	098607-01-702	EA	DIAPHRAGM-KIT, SHURFLO# 94-233-10
	098607-01-703	EA	VALVE ASM, SHURFLOW 94-232-00
	098607-01-706	EΑ	SWITCH ASM-COMPLETE, SHURFLO# 94-230-00
	098607-01-705	EA	CHECK VALVE-KIT, SHURFLO# 94-237-00
	098607-01-707	EA	MOTOR/BASEPLATE REPLACEMENT, SHURFLO# 94-234-03

WATER HEATER BYPASS

KEY	PART NUMBER	M DESCRIPTION	
	099729-01-000	A BYPASS KIT-WATER HEATER, COMPLETE W/VALVE	& TUBING
	099729-01-700	VALVE ONLY CHECK PLASTIC	
	099729-02-000	A BYPASS KIT-WATER HEATER (CANADIAN)	
	099729-02-700	A VALVE ONLY CHECK BRASS (CANADIAN)	
	103259-01-000	A BRACKET-BYPASS, WATER HEATER	

WATER TANK

EY	PART NUMBER	I/M DESCRIPTION	
	110622-03-000	A TANK ASM-WATER 55 GAL - W/FITTINGS	
	110622-01-000	A TANK-WATER BASE, 55 GAL • W/O FITTINGS	
	110622-02-000	A TANK ASM-WATER 50 GAL - W/FITTINGS	
	110622-01-000	A TANK-WATER BASE, 50 GAL - W/O FITTINGS	
	039861-01-000	A SENDING UNIT-W/SCREW, WASHER, WELL NUT & TERMINAL RING	1G
	010224-01-000	ADAPTER-HOSE TO PIPE, 3/8" MPT X 3/8" BARB - PLASTIC BLACK	(
	042989-03-000	A FITTING-WATER TANK, SPINWELD - 1 1/4"NPT - PLASTIC - WHITE	<u>:</u>
	042989-04-060	A FITTING-WATER TANK, SPINWELD - 3/8" FPT - PLASTIC - WHITE	
	042989-05-000	A FITTING-WATER TANK, SPINWELD - 1/2" FPT - PLASTIC - WHITE	
	044927-01-000	A ADAPTER-HOSE TO PIPE, 1 1/4"MPT X 1 1/4" BARB-BLACK PLASTI	TC
	049032-01-000	A PATCH-SPINWELD, 3/8" - PLASTIC	
	052955-01-000	A TEE-1/2'F X 1/2"F X 1/2"MPT - PLASTIC	
	074462-02-000	T TUBING-VINYL, 3/8" ID - CLEAR - INCREMENTS OF 20"	
	077954-02-000	A FILTER-WATER TANK, SCREEN IN TANK	
	079381-01-000	T TUBING-SMOOTH FLEXIBLE, 1 1/4" ID - INCREMENTS OF 20"	

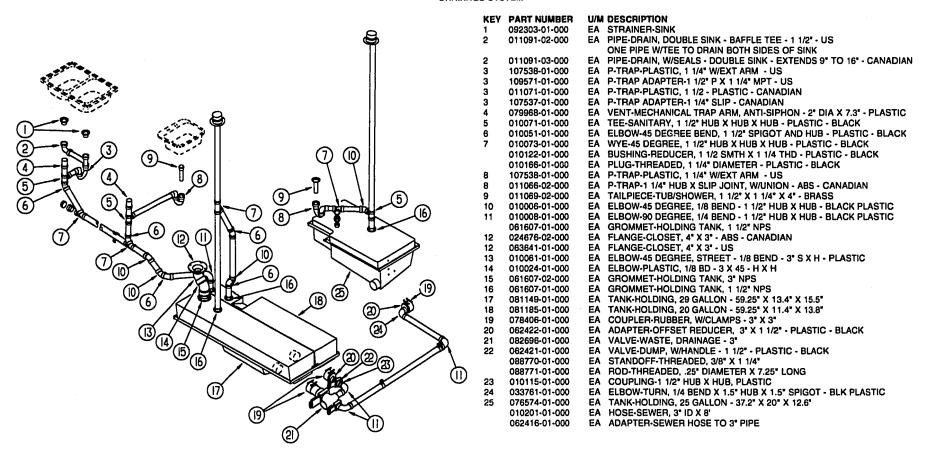
EXTERIOR SHOWER KIT

KEY	PART NUMBER	U/M	DESCRIPTION
	046128-01-000	EΑ	VALVE-DRAIN, PLASTIC - 1/2" FPT
	052959-02-000	EA	CONNECTOR, 1/2" F X 1/2" MPT - PLASTIC - GRAY
	057457-01-000	EA	ELBOW-UNION, 1/2" X 1/2" FLARE
	065120-01-000	EA	ELBOW-SWIVEL, 1/2" FPT X 1/2" FLARE - PLASTIC - GRAY
	052957-02-000	EA	ELBOW-MALE, 1/2" F X 1/2" MPT - PLASTIC - GRAY
	103173-03-705	EA	LABEL
	103173-03-706	EΑ	SHOWER HEAD, HOSE, BRACKET
	103173-03-707	EA	FAUCET-SHOWER W/ADAPT
	103173-03-708	EA	STEM & BONNET (SETS)

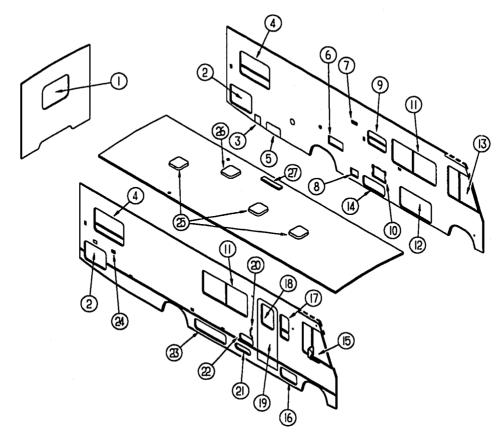
WATER & SEWAGE GROUP (CONTINUED) WATER SYSTEM

KEY	PART NUMBER	U/M	DESCRIPTION
	103259-01-000	EΑ	BRACKET-BYPASS, WATER HEATER
	036522-02-000		CAP-BRASS, 1/2" FLARE
	039800-01-000		TUBING-POLYBUTYL, 1/2" OD - INCREMENTS OF 20' - BLACK
	039800-02-000		TUBING-POLYBUTYL, 5/8" OD - INCREMENTS OF 20' - BLACK
	052952-01-000	EΑ	NUT-PLASTIC, 1/2" F X 1/2" TUBE - GRAY
	052952-02-000	EΑ	NUT-PLASTIC, 5/8' FLARE
	052955-01-000	EΑ	TEE-WATER, 1/2"F X 1/2"F X 1/2"MPT - PLASTIC - GRAY
	052955-03-000		TEE-5/8"F X 5/8"F X 1/2"MPT - PLASTIC
	052957-02-000		ELBOW-MALE, 1/2" F X 1/2" MPT - PLASTIC - GRAY
	052958-01-000	EΑ	TEE, 1/2" F X 1/2" F X 1/2" F - PLASTIC - GRAY
	052959-02-000	EΑ	CONNECTOR, 1/2" F X 1/2" MPT - PLASTIC - GRAY
	052960-01-000	EΑ	DRAIN VALVE-IN LINE, HEADER - 1/2" F X 1/2" F - GRAY PLASTIC
	052960-03-000	EΑ	DRAIN VALVE-IN LINE, HEADER - 5/8"F X 5/8"F - PLASTIC
	055290-01-000	EΑ	ELBOW-5/8°F X 1/2°MPT
	057457-01-000	EΑ	ELBOW-UNION, 1/2" X 1/2" FLARE
	057974-01-000	EΑ	TEE-5/8" F X 1/2" F X 1/2" F, PLASTIC
	065120-01-000	EΑ	ELBOW-SWIVEL, 1/2" FPT X 1/2" FLARE - PLASTIC - GRAY
	074463-01-000		TEE-4 WAY, 1/2" FLARE - PLASTIC - GRAY
	079317-01-000	EΑ	ADAPTER-SWIVEL, 1/2" TUBE X 1/2" FPT - PLASTIC - GRAY
	110915-01-01A	EΑ	FILL-WATER, CITY - CHROME - KEVCO 64713
	098417-01-000		CONNECTOR-5/8"F X 1/2"MPT, PLASTIC - KEVCO
	098420-01-000		CONNECTOR-SWIVEL, 1/2" FPT X 5/8" TUBE - PLASTIC
	101814-01-000		COUPLING-FEMALE, 1/2" X 1/2" FPT
	106258-01-000		CAP-INSERTABLE, 1/2" FLARE
	106258-02-000		CAP-INSERTABLE 5/8 FLARE KEVCO 64399 BONNET
	039861-01-000		SENDING UNIT-W/SCREW, WASHER, WELL NUT & TERMINAL RING
	052959-03-000		CONNECTOR, 1/2" F X 3/8" MPT - PLASTIC - GRAY
	091208-01-000	EΑ	WASHER-RUBBER, .06" X .75" X .5"
	057457-02-000		ELBOW-UNION, 5/8" X 5/8" FL - WATER
	057973-01-000		TEE-PLASTIC, 1/2"F X 1/2"F X 5/8"F - WATER
	010219-01-000		ELBOW-1 1/4" MPT X 1 1/4" BARB, WATER FILL - PLASTIC
	035539-01-000		ELBOW-PLASTIC, 3/8"MPT X 3/8"BARB
	055295-02-000		TEE-1/2"F X 1/2" MPT X 5/8"F
	052956-01-000		TEE-1/2" F X 1/2" MPT X 1/2" F - PLASTIC
	052957-01-000		ELBOW-PLASTIC, 1/2" F X 3/8" MPT
	039808-03-000	EΑ	ELBOW-PLASTIC, 1/2MPT X 1/2MPT KEVCO 17296

WATER & SEWAGE GROUP (CONTINUED) DRAINAGE SYSTEM

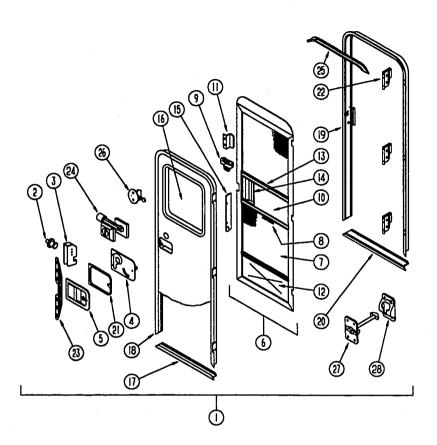


WINDOW, VENT & EXTERIOR DOOR GROUP EXTERIOR WINDOWS, DOORS & VENTS



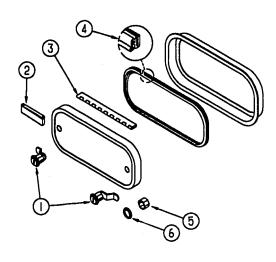
KEY	PART NUMBER	U/M DESCRIPTION	KEY	PART NUMBER	U/M DESCRIPTION
1	078528-03-Y12	EA WINDOW ASM-ESCAPE, 27" X 48" - W/O INSIDE FRAME			
2	111013-38-E27	EA DOOR ASM-STORAGE	14	111018-01-E27	EA DOOR ASM-GENERATOR
3	052423-06-000	EA DOOR-ACCESS, 6.6" X 6.3" - PLASTIC - ASH GRAY	15	103658-06-01A	EA WINDOW ASM-CAB, PASSENGER - H373-ARR
_	052424-05-000	EA JAMB-DOOR, 8" X 7.7" - PLASTIC - ASH GRAY			FROM: 00-00-00 THRU: 01-16-9
4	092235-12-Y12	EA WINDOW-TIPOUT, SINGLE - W/O INSIDE FRAME	15	103658-10-01A	EA WINDOW ASM-CAB, PASSENGER - EXCEL H405-A2B66R
5	111012-02-E27	EA DOOR ASM-STORAGE			FROM: 01-17-94 THRU: 99-99-99
6	084103-07-000	EA DOOR-REFRIGERATOR, VENTED - W/O JAMB - OFF WHITE	16	111013-04-E27	EA DOOR ASM-STORAGE
U	084104-07-000	EA JAMB-DOOR, REFRIGERATOR - ASH GRAY	17	098644-03-02A	EA WINDOW-SLIDER, 28.25" H X 12.25" W H298-PR EXCEL
			18	079733-04-T03	EA WINDOW-ENTRY DOOR, 17" X 25" - W/O INSIDE FRAME
	084104-01-700	EA LOCK-MALE, FASTENER - REFRIGERATOR DOOR	19	M01870-64-E27	EA DOOR-ENTRY, W/SCREEN - W/BLK FRAME
_	084104-01-701	EA LOCK-FEMALE, FASTENER - REFRIGERATOR DOOR	19	M01870-64-E28	EA DOOR-ENTRY, W/SCREEN - W/BLK FRAME
/	084616-05-000	EA SHROUD-RANGE HOOD VENT, ASH GRAY	19	M01870-64-E29	EA DOOR-ENTRY, W/SCREEN - W/BLK FRAME
_	084878-09-000	EA VENT-RANGE HOOD, SHORT - LVS	20	009126-02-000	EA HANDLE-ASSIST, ENTRY DOOR - BLACK
8	088794-05-000	EA DOOR-POWER CORD, W/HATCH - ASH GRAY	21	111009-01-E27	EA DOOR-COMPARTMENT, LP - 16.9" X 5.4" - ALUMINUM - ASH GRAY
9	092235-11-Y12	EA WINDOW-TIPOUT, SINGLE - W/O INSIDE FRAME	22	105118-01-C05	EA DOOR-STORAGE
10	052009-05-000	EA DOOR-WATER HEATER, ASH GRAY - ATWOOD 5576-27	23	111013-13-E27	EA DOOR ASM-STORAGE
11 .	098647-10-02A	EA WINDOW ASM-SLIDER, HORIZONTAL B/OW - H024-PRL	24	081240-13-000	EA DOOR-WATER FILL, LOCKABLE, 4"X 4 5/8"- ASH GRAY
12	111013-09-E27	EA DOOR ASM-STORAGE	24	082684-01-700	EA KEY
13	103658-05-01A	EA WINDOW ASM-CAB DRIVER - EXCEL H373-ARL	0.5		
		FROM: 00-00-00 THRU: 01-16-94	25	110051-01-01A	EA VENT-ROOF, NONPOWERED - 2° ROOF - JENSEN 7724 WHE
 13	103658-09-01A	EA WINDOW ASM-CAB DRIVER - EXCEL H405-A2B66L	26	110051-03-01A	EA VENT-ROOF, POWERED - 2" ROOF - JENSEN 7757 WHE - US
		FROM: 01-17-94 THRU: 99-99-99	27	084073-03-000	EA COVER-ROOF VENT, REFRIGERATOR - OFF WHITE - NORCOLD
		1710W. 01-17-04 111110. 00-00-00		084073-04-000	EA BASE-ROOF VENT, REFRIGERATOR - BLACK - NORCOLD

WINDOW, VENT & EXTERIOR DOOR GROUP (CONTINUED) ENTRANCE DOOR



KEV	PART NUMBER	11/14	DESCRIPTION
1	M01870-64-E27		DOOR-ENTRY W/SCREEN DOOR & JAMB
1	M01870-64-E28		DOOR-ENTRY W/SCREEN DOOR & JAMB
i	M01870-64-E29		DOOR-ENTRY W/SCREEN DOOR & JAMB
ż	039539-01-000		STRIKE-LOCK, ENTRY DOOR - ROUND W/THREADED WASHER
3	039540-01-000		LATCH MECHANISM-HOOK, ENTRY DOOR - INTERIOR
-	039715-01-000		NUT-SERT, 1/4" DIAMETER - 20 THREADS
4	039979-04-000		COVER-INTERIOR LATCH, W/TRIP ARM - RIGHT - BLACK
•	039984-01-000		CAP-ROUND, VINYL28" ID X .62" LONG - BLACK
	041546-03-000		BRACKET-DOOR ANGLE, 5" X 1.9" - BEIGE - METAL
5	045017-11-000		LATCH-ENTRY DOOR, MECHANISM W/LOCK & KEY - BLACK
•	045017-11-701		KEY BLANK
	058025-02-000		CLIP-ROLLER LATCH CATCH, SCREEN DOOR
	063729-01-000		RIVNUT, 1/4 X 20 UNC030125
	063729-04-000		RIVNUT, 10-32 UNF010080
	072893-01-000		NUTSERT-M5 X 0, 8
	075671-04-000		SEAL-SPONGE, LAZY T SHAPE - W/ADHESIVE STRIPE5" WIDE
6	079012-01-U01		DOOR-SCREEN
7	002293-02-000		SCREENING-WINDOW/DOOR, 26" - CHARCOAL
8	002294-01-000		SPLINE-SCREENING, .135" X .138" - BLACK
•	002748-01-000		CORNER KEY-DOOR
9	109403-01-000		CATCH-ASM-SINGLE ROLLER
10	016454-01-000		INSERT-CENTER, LEATHER GRAIN ALUMINUM - UNPAINTED
10	001014-01-013		INSERT-CENTER, 10.25" X 16.31" - UNPAINTED
11	050712-04-000		HANDLE-SCREEN DOOR, ALUMINUM - OFF WHITE
12	078552-03-000		KICK PANEL-SCREEN DOOR, LOWER INSERT - UNPAINTED
-	078595-01-000		TOP PLATE-SCREEN DOOR, CURVED TOP - 4.7" X 25.35"
13	078777-01-000		CHANNEL-SLIDE, SCREEN DOOR CENTER SLIDER COVER
14	079086-02-000		SLIDER-SCREEN DOOR, OFF WHITE
15	079087-02-000		STRIKE-SLIDER, W/LIP FOR ELBOW CATCH - 1.5" X 8.6" - OFF WHITE
16	079733-04-T03		WINDOW-PICTURE, W/O INSIDE FRAME - 17" X 25"
-	087561-01-000	FT	
	067609-32-000	EΑ	FRAME-WINDOW, INSIDE - ENTRY DOOR - OFF WHITE
	002181-06-000		GLASS-PICTURE WINDOW, .115" X 16.25" X 24"
	081914-01-000	EΑ	BUMPER-RUBBER, ROUND43" DIAMETER - BLACK
17	089748-07-000	EΑ	FRAME-BOTTOM, ENTRY DOOR - 24.8" LONG - ASH GRAY
	090340-01-000	FT	SEAL-FOAM, CLOSED CELL - 1/4" X 1/2" X 50"
18	095276-01-04A	EΑ	FRAME-ENTRY DOOR, W/O BOTTOM - AS!! GRAY
19	095277-02-04A	EΑ	JAMB-ENTRY DOOR, W/BOTTOM - 25.9" X 74.5" - ASH GRAY
20	051049-01-000	EΑ	JAMB-BOTTOM, ENTRY DOOR - 25.9" - UNPAINTED
21	096810-01-01A	EΑ	PLATE-LATCH, ENTRY DOOR - PLASTIC - BLACK
22	097724-01-04A	EΑ	HINGE-ENTRY DOOR, UNPAINTED
23	098173-01-04A	EΑ	STIFFENER-ENTRY DOOR, SUPPORTS LATCH/STRIKE AREA - UNPAINTED
	100128-02-000	FT	SEAL-PILE, ADHESIVE BACK - SCREEN DOOR - GRAY
24	101145-01-01A	EΑ	DEADBOLT-ENTRY DOOR, W/2 KEYS W/O BACK SET BOLT OR SCREWS
	095229-01-700		KEY BLANK FOR DEADBOLT
	101147-01-000		BOLT-SECURITY, 4.12° BACKSET
	102524-01-000	EΑ	BUMPER-RUBBER, FLAT - BLACK
25	044582-31-000	EΑ	CAP-DRIP, ENTRY DOOR - JAMB MOUNTED - ALUMINUM - ASH GRAY
	075639-04-000		GARNISH-RADIUS, ENTRY DOOR - OFF WHITE
	077461-03-000		COVER-STRIKE, ENTRY DOOR - 6.5" X 2.5" - PLASTIC - WHITE
26	100412-01-000		CATCH-SCREEN DOOR, THUMB CLIP W/BLACK PLASTIC CAP
27	104099-01-02A		CATCH-DOOR HOLDER, STRIKE - GRAY
28	104099-02-02A		CATCH-DOOR HOLDER, RETAINER - GRAY
	009126-02-000		HANDLE-ASSIST, ENTRY DOOR - BLACK
	102248-01-000		SHIM-DOOR
	093673-01-04A	FT	TRIM-ENTRANCE DOOR, 1.4" WIDE X 8' LONG - ASH GRAY PLASTIC

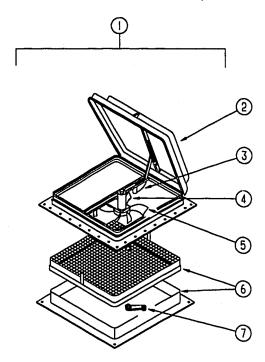
WINDOW, VENT & EXTERIOR DOOR GROUP (CONTINUED)



EXTERIOR DOOR COMPONENTS & HOLDERS

KEY	PART NUMBER	U/M	DESCRIPTION
1	009003-01-000	EA	LOCK-TWIST TYPE, W/CLIP
1	079927-03-000	EΑ	LOCK-TWIST TYPE, DOUBLE CAM - 2.10" OFF SET
2	102768-01-000	EA	HOLDER-COMPARTMENT/ENTRY DOOR, METAL - MILL FINISH
3	081801-05-000		HINGE-2" X 96", ASH GRAY
3	034007-98-000	EA	HINGE-PIANO, 1.5" X 96" - ALUMINUM - ASH GRAY
3	009065-01-000		HINGE-PIANO, 1.5" X 96" - ALUMINUM - UNPAINTED
4	064075-07-000		SEAL-BULB, W/WIRED U CHANNEL3" X .5" CHANNEL - BLACK
5	107997-51-001		SPACER86" X .6". ALUMINUM
6	109834-01-000		WASHER64" X .752" ID, STAINLESS STEEL
-	081914-01-000		BUMPER-RUBBER, ROUND43" DIAMETER - BLACK
	104692-01-000		SEAL-3/4" X 3/4", ADHESIVE BACK

WINDOW, VENT & EXTERIOR DOOR GROUP (CONTINUED)



POWERED ROOF VENT - JENSEN - CANADIAN

KEY	PART NUMBER	U/M	DESCRIPTION
1	110051-05-01A	EA	VENT-ROOF, POWERED - 2° ROOF - CSA - JENSEN C7757 WHE
2	064470-01-700	EA	COVER-ROOF VENT, JENSEN 7291
3	110051-01-702	EA	LIFT ASM-VENT LID W/O CRANK, JENSEN RP-1000B
4	048648-01-000	EA	MOTOR-ROOF VENT, 1/8 SHAFT - 12V
5	048649-01-000	EA	FAN-ROOF VENT, 6 BLADES - 6"
6	110051-01-701	EA	GARNISH W/SCREEN & FRAME-2", JENSEN 29-800-01
7	110051-01-703	EA	CRANK HANDLE-ROOF VENT, JENSEN RP-1031-B

WINDOW, VENT & EXTERIOR DOOR GROUP (CONTINUED) POWERED ROOF VENT

KEY	PART NUMBER	U/M	DESCRIPTION
	110051-03-01A	EA	VENT-ROOF, POWERED - 2" ROOF - JENSEN 7757 WHE
	048648-01-000		MOTOR-ROOF VENT, 1/8 SHAFT - 12V - JENSEN
	048649-01-000	EΑ	FAN-ROOF VENT, 6 BLADES - 6" - JENSEN
	064470-01-700	EA	COVER-ROOF VENT, JENSEN 7291
	110051-01-701	EΑ	GARNISH W/SCREEN & FRAME-2", JENSEN 29-800-01
	110051-01-702	EA	LIFT ASM-VENT LID W/O CRANK, JENSEN RP-1000B
	110051-01-703	EΑ	CRANK, JENSEN RP-1031-B

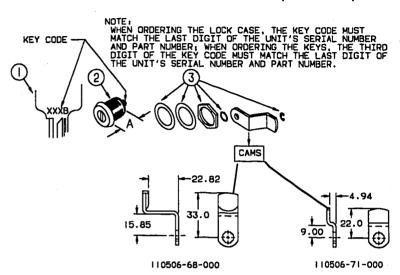
NONPOWERED ROOF VENT

KEY	PART NUMBER 110051-01-01A	U/M DESCRIPTION EA VENT-ROOF, NONPOWERED - 2° ROOF - JENSEN 7724 WHE
	084470-01-700	EA COVER-ROOF VENT, JENSEN 7291
	110051-01-701	EA GARNISH W/SCREEN & FRAME-2", JENSEN 29-800-01
	110051-01-702	EA LIFT ASM-VENT LID W/O CRANK, JENSEN RP-1000B
	110051-01-703	EA CRANK, JENSEN RP-1031-B

VENTS, SHROUDS & ROOF COVERS

KEY	PART NUMBER	U/M E	DESCRIPTION
	083558-05-000	EA \	/ENT-PLUMBING PIPE ROOF W/COVER - ASH GRAY
	084616-05-000	EA S	SHROUD-RANGE HOOD VENT, PLASTIC - ASH GRAY
	084878-09-000	EA \	/ENT-RANGE HOOD, SHORT - LVS
	084073-06-000	EA C	COVER-ROOF VENT, REFRIGERATOR - ASH GRAY - NORCOLD
	084073-04-000	EA E	BASE-ROOF VENT, REFRIGERATOR - BLACK - NORCOLD
	105028-01-000	EA F	FLASHING ASM-VENT, REFRIGERATOR

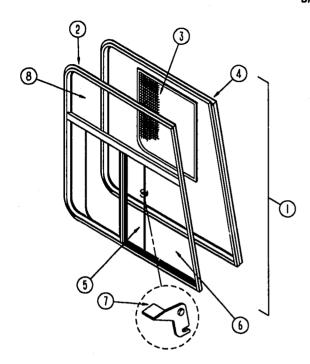
WINDOW, VENT & EXTERIOR DOOR GROUP (CONTINUED)



KEY LOCKS & COMPONENTS

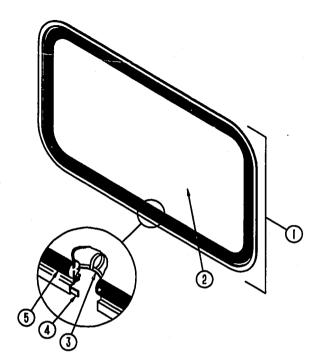
KEY	PART NUMBER	LI/M	DESCRIPTION
1	110506-59-000	EA	
1	110506-59-001	EA	
1	110506-59-002	EA	
1	110506-59-003	EA	KEYS-SET OF TWO - BRIGGS & STRATTON 596723
1	110506-59-004	EA	KEYS-SET OF TWO - BRIGGS & STRATTON 596724
1	110506-59-005	EΑ	KEYS-SET OF TWO - BRIGGS & STRATTON 596725
1	110506-59-006	EA	KEYS-SET OF TWO - BRIGGS & STRATTON 596726
1	110506-59-007	EΑ	KEYS-SET OF TWO - BRIGGS & STRATTON 596727
1	110506-59-008	EΑ	KEYS-SET OF TWO - BRIGGS & STRATTON 596728
1	110508-59-009	EΑ	KEYS-SET OF TWO - BRIGGS & STRATTON 596729
2	110506-52-000	EΑ	CASE-LOCK, A= 17 MM - BRIGGS & STRATTON 702370
2	110506-52-001	EΑ	CASE-LOCK, A= 17 MM - BRIGGS & STRATTON 702371
2	110506-52-002	EΑ	CASE-LOCK, A= 17 MM - BRIGGS & STRATTON 702372
2	110506-52-003	EΑ	CASE-LOCK, A= 17 MM - BRIGGS & STRATTON 702373
2	110506-52-004	EΑ	CASE-LOCK, A= 17 MM - BRIGGS & STRATTON 702374
2	110506-52-005	EΑ	CASE-LOCK, A= 17 MM - BRIGGS & STRATTON 702375
2	110506-52-006	EΑ	CASE-LOCK, A= 17 MM - BRIGGS & STRATTON 702376
2	110506-52-007	EΑ	CASE-LOCK, A= 17 MM - BRIGGS & STRATTON 702377
2	110506-52-008	EΑ	CASE-LOCK, A= 17 MM - BRIGGS & STRATTON 702378
2	110506-52-009	EΑ	CASE-LOCK, A= 17 MM - BRIGGS & STRATTON 702379
2	110506-53-000	EΑ	CASE-LOCK, A= 25 MM - BRIGGS & STRATTON 702380
2	110508-53-001	EΑ	CASE-LOCK, A= 25 MM - BRIGGS & STRATTON 702381
2	110506-53-002	EΑ	CASE-LOCK, A= 25 MM - BRIGGS & STRATTON 702382
2	110506-53-003	EΑ	CASE-LOCK, A= 25 MM - BRIGGS & STRATTON 702383
2	110508-53-004	EΑ	CASE-LOCK, A= 25 MM - BRIGGS & STRATTON 702384
2	110506-53-005	EΑ	CASE-LOCK, A= 25 MM - BRIGGS & STRATTON 702385
2	110506-53-006	EΑ	CASE-LOCK, A= 25 MM - BRIGGS & STRATTON 702386
2	110506-53-007	EΑ	CASE-LOCK, A= 25 MM - BRIGGS & STRATTON 702387
2	110506-53-008	EΑ	CASE-LOCK, A= 25 MM - BRIGGS & STRATTON 702388
2	110506-53-009	EΑ	CASE-LOCK, A= 25 MM - BRIGGS & STRATTON 702389
3	110506-40-700	EΑ	HARDWARE KIT
	110508-59-701	EΑ	KEY BLANK (GOLD)

WINDOW, VENT & EXTERIOR DOOR GROUP (CONTINUED) DRIVER & PASSENGER CAB SIDE WINDOWS



KEY	PART NUMBER	U/M	DESCRIPTION
1	103658-06-01A		WINDOW ASM-CAB, PASSENGER - H373-ARR
			FROM: 00-00-00 THRU: 01-16-94
1	103658-05-01A	EΑ	WINDOW ASM-CAB DRIVER - EXCEL H373-ARL
			FROM: 00-00-00 THRU: 01-16-94
2	103658-06-700	EA	WINDOW-SLIDER, CAB - W/O INSIDE FRAME - PASSENGER - H373-A2R E)
2	103658-05-703	EΑ	WINDOW-SLIDER, CAB - W/O INSIDE FRAME - DRIVER - H373-A2L EXCEL
3	103658-02-700	EΑ	SCREEN ASMWINDOW, PASSENGER - H322-03R EXCEL
3	103658-01-700	EΑ	SCREEN ASMWINDOW, DRIVER - H322-03L EXCEL
4	103658-05-700	EA	FRAME-INSIDE, PASSENGER - H373-67&77 EXCEL
4	103658-05-702	EA	FRAME-INSIDE, DRIVER - H373-d7&77 EXCEL
5	103658-02-701	EA	GLASS-SLIDING, W/SASH & LATCH - PASSENGER - H322-A9R EXCEL
5	103658-01-703	EA	GLASS-SLIDING, W/SASH & LATCH - DRIVER - H322-A9L EXCEL
6	103658-01-702	EA	GLASS-STATIONARY, BOTTOM - 106-017700 EXCEK
7	098644-01-700	EA	LATCH-REPAIR KIT
8	103658-05-701	EΑ	GLASS-STATIONARY, TOP - 106-018480 EXCEL
	098644-01-706	FT	WEATHERSTRIP, EXCEL 171-010668
	098644-01-708	FT	CHANNEL-PIERCED RUN, EXCEL 122-016543
	098644-01-710	FT	TRACK-SCREEN SPACER, 12' LENGTH - EXCEL M401-31
	098644-01-711	FT	WEATHERSTRIP-SCREEN, BLACK - EXCEL 171-016965
	098644-01-713	EA	SPRING-SCREEN FRAME (CLIP), PLASTIC - BLACK - EXCEL 226-016966
	098644-01-716	FT	PLUG-FILLER, EXCEL 132-014470
	098644-01-717	FĪ	SPLINE-SCREEN, EXCEL 132-004716
			·

WINDOW, VENT & EXTERIOR DOOR GROUP (CONTINUED)

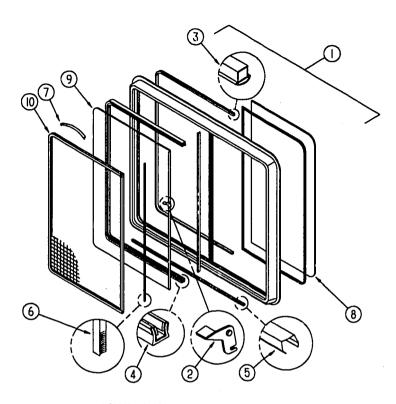


BACKWALL ESCAPE WINDOW

	074816-08-000	EA	FRAME-WINDOW, INSIDE - ESCAPE - OFF WHITE
1	078528-03-Y12		WINDOW-ESCAPE, BACKWALL - W/O INSIDE FRAME
2	076337-08-000		GLASS-WINDOW, 32.8" X 23.5"
3	002285-01-000	FT	FILLER-WEATHER STRIP, RUBBER - BLACK
	077066-01-702	ĘΑ	RED POLY.005 X .500" X 150' ROLL
4	069640-10-000	FT	SEALER-RIBBON, 1/32" X 1 1/2" INCREMENTS OF 90"
5	002282-06-000		WEATHERSTRIP-WINDOW, 125" X 133.25" - VUILCANIZED - BLACK

KEY PART NUMBER U/M DESCRIPTION

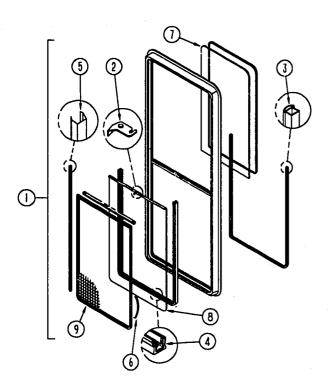
WINDOW, VENT & EXTERIOR DOOR GROUP (CONTINUED)



LOUNGE SINGLE SLIDING WINDOW

KEY	PART NUMBER		DESCRIPTION
	098647-10-02A		The state of the s
	098647-09-704		TRIM-INSIDE (OFF-WHITE) - W024-67 EXCEL-WHITE
1	098647-10-700	EA	WINDOW-SINGLE SLIDER - LEFT (W/O INSIDE FRAME)
2	098644-01-700		LATCH REPAIR KIT
3	098644-01-706	FT	WEATHERSTRIP EXCEL 171-010668
4	098644-01-708	FT	CHANNEL-PIERCED RUN EXCEL 122-016543
5	098644-01-710	FT	TRACK-SCREEN SPACER 12' LENGTH - EXCEL M401-31
6	098644-01-711	FT	WEATHERSTRIP-SCREEN BLACK - EXCEL 171-016965
7	098644-01-713	EΑ	SPRING-SCREEN FRAME (CLIP) PLASTIC - BLACK - EXCEL 226-016966
	098644-01-716		PLUG-FILLER, EXCEL 132-014470
	098644-01-717	FΓ	SPLINE-SCREEN MFG. EXCEL 32-004716
8	098647-09-700	EA	GLASS-STATIONARY - 106-017193 EXCEL
9	098647-09-701		GLASS-SLIDING, W/SASH & LATCH - H024-G9 EXCEL
10	098647-09-705		SCREEN W/SPRING & WEATHERSTRIP - 410-016464 EXCEL
	111555-02-01A		WINDOW ASM-SLIDING, HORIZONTAL, THERMO - R15 SLD 1543X692 LH
			(EUROPEAN)
	111555-01-700	EΑ	GLASS INSULATED (STA) & (SLD) - RSR15032
	111555-01-702	FΪ	TAPE-GLAZING (GLASS) 1/16 X 3/8 - 600
	111555-01-703	FT	GLAZING-RUBBER (SPLINE) - 8156
	111555-01-704	FT	WATERSHED-RUBBER - 8155
	111555-01-705		DRAWIN SLOT COVER (ALL)
	111555-01-706		SASH LOCK - 630201
	111555-02-700		SCREEN ASM L.H.
			COTILLIA NOM LAT.

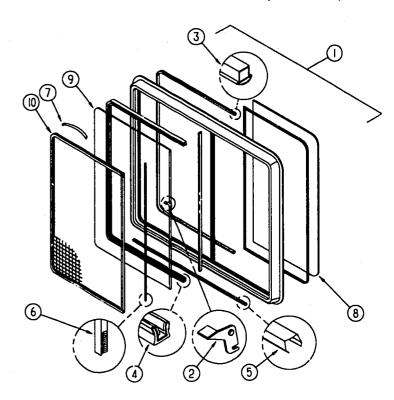
WINDOW, VENT & EXTERIOR DOOR GROUP (CONTINUED)



PASSENGER SIDE SWIVEL CHAIR WINDOW

KEY	PART NUMBER	U/M	DESCRIPTION
	098644-03-705	EΑ	TRIM-INSIDE - EXCEL
	098644-03-703	EΑ	WINDOW ASM. W/O INSIDE TRIM - EXCEL H250-G2R
1	098644-03-02A	EΑ	WINDOW-SLIDER, VERTICAL WINSIDE TRIM - EXCEL
2	098644-01-700	EΑ	LATCH-REPAIR KIT, EXCEL B801-CK
3	098644-01-706	FT	WEATHERSTRIP, EXCEL 171-010668
4	098644-01-708	FT	CHANNEL-PIERCED RUN, EXCEL 122-016543
5	098644-01-710	FT	TRACK-SCREEN SPACER, 12' LENGTH - EXCEL M401-31
	098644-01-711	FT	WEATHERSTRIP-SCREEN, BLACK - EXCEL 171-016965
6	098644-01-713	EA	SPRING-SCREEN FRAME (CLIP), PLASTIC - BLACK
	098644-01-716	FT	PLUG-FILLER, EXCEL 132-014470
	098644-01-717	FT	SPLINE-SCREEN MFG, EXCEL 1J2-004716
7	098644-03-700	EΑ	GLASS-STATIONARY
8	098644-03-701	EΑ	GLASS-SLIDING, W/SASH & LATCH
9	098644-03-702	EA	SCREEN W/SPRING & WEATHERSTRIP

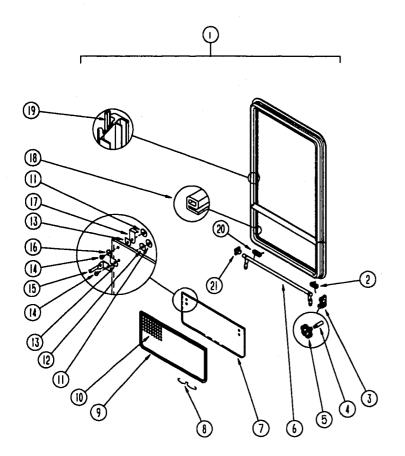
WINDOW, VENT & EXTERIOR DOOR GROUP (CONTINUED)



DINETTE SLIDING WINDOW

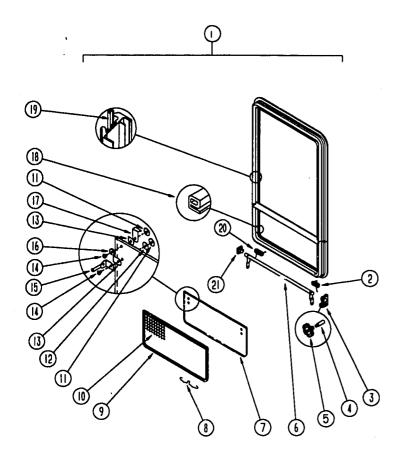
KEY	PART NUMBER	U/M	DESCRIPTION
	098647-09-02A	EA	WINDOW-HORIZONTAL SLIDER, WINSIDE FRAME - OFF WHITE
	098647-03-705	EΑ	FRAME-INSIDE, W024-67 EXCEL - WHITE
1	098647-09-703	EA	WINDOW-HORIZONTAL SLIDER, W/O INSIDE FRAME - RIGHT - OFF WHITE
2	098644-01-700	EA	LATCH REPAIR KIT
3	098644-01-706	FT	WEATHERSTRIP, EXCEL 171-010669
4	098644-01-708	FT	CHANNEL-PIERCED RUN EXCEL 122-016543
5	098644-01-710	FT	TRACK-SCREEN SPACER 12' LENGTH - EXCEL M401-31
6	098644-01-711	FT	WEATHERSTRIP-SCREEN BLACK - EXCEL 171-016965
- 7	098644-01-713	EA	SPRING-SCREEN FRAME (CLIP) PLASTIC - BLACK - EXCEL 226-016966
	098644-01-716	FT	PLUG-FILLER, EXCEL 132-014470
	098644-01-717	FT	SPLINE-SCREEN MFG, EXCEL 32-004716
8	098647-09-700	EΑ	GLASS-STATIONARY - 106-017193 EXCEL
9	098647-09-701	EA	GLASS-SLIDING, W/SASH & LATCH - H024-G9 EXCEL
- 10	098647-09-705	EA	SCREEN W/SPRING & WEATHERSTRIP - 410-016464 EXCEL

WINDOW, VENT & EXTERIOR DOOR GROUP (CONTINUED) GALLEY WINDOW

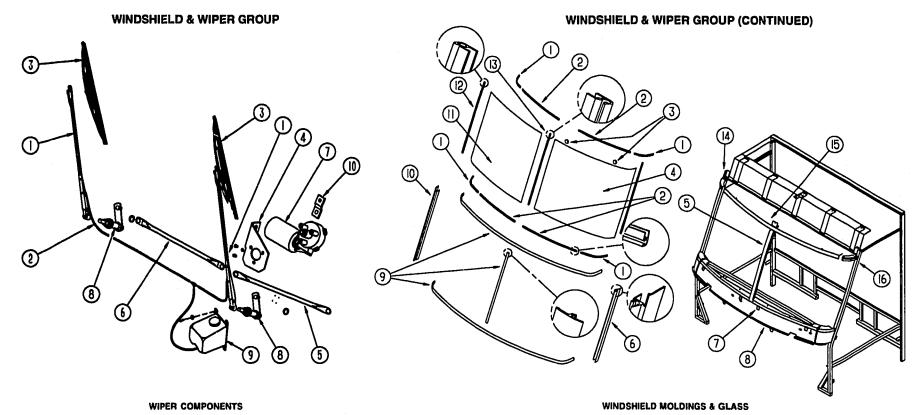


KEY	PART NUMBER	U/M	DESCRIPTION
	090893-17-02A	EA	FRAME-WINDOW, INSIDE - OFF WHITE
1	092235-11-Y12	EΑ	WINDOW-TIPOUT, W/O INSIDE FRAME - 24.8° X 15.5°
	000G39-06-16T	EA	SCREW-SF/DR, 6-20 X 1 PPH - BLACK
2	080918-01-000	EΑ	SPRING-TORQUE TUBE, RIGHT
3	035302-02-000		OPERATOR-TORQUE, TIPOUT WINDOW - LEFT
4	009439-06-000		EXTENSION-WINDOW CONTROL
5	009439-05-000		KNOB-OPERATOR, TIPOUT WINDOW - BLACK
	009439-07-000	EA	SCREW, 8-32 X 1 1/4 POH - BLACK
6	083150-10-000	EA	TUBE ASM TORQUE, WINDOW
7	084068-15-000	ËΑ	GLASS-TIPOUT, 9.2" X 24.5"
8	100168-01-000	EA	CLIP-SPRING, SCREEN
9	100235-02-B07	EA	SCREEN-SINGLE TIPOUT WINDOW
10	080218-03-000	SF	SCREEN-FIBERGLASS, 12" WIDE
	100240-01-000	F₹	SPLINE-SCREEN, T-SHAPED
11	086762-01-000	EA	T NUT 10-32
12	068927-03-000	EA	SEAL-WINDOW, RUBBER - ROUND80" DIA BLACK
13	084473-01-000	EA	SEAL-RUBBER, TIPOUT WINDOW
14	086763-01-000	EA	SCREW-MACH, 10 - 32 X 1/4 PTH
15	097578-01-000	EΑ	LINKAGE-TIPOUT WINDOW
	081649-01-000	EΑ	RING - SNAP, 7/32 SHAFT DIA.
	084453-01-000	EA	WASHER060 X .50 X .135 - PLASTIC
	085315-01-000		RIVET-SHOULDER, TIPOUT WINDOW
16	084453-02-000		WASHER060 X .50 X .250 - PLASTIC
17	089913-01-000		HINGE-TIPOUT WINDOW, BLACK
18	084067-03-000		SEAL-E, SPONGE RUBBER - 10.6 X 8.6MM
19	069640-11-000		SEALER-TAPE, 3/16" X 3/8" BLACK
20	080918-02-000		SPRING-TORQUE TUBE, LEFT
21	081354-01-000		SLEEVE-TORQUE TUBE, TIPOUT WINDOW - 1.3' X 1.2" X .7"
	111555-06-01A	EA	WINDOW ASM-SLIDING, HORIZONTAL, THERMO - R15 SLD 642 X 406 RH
			(EUROPEAN)
	111555-01-702		TAPE-GLAZING (GLASS) 1/16 X 3/8 - 600
	111555-01-703		GLAZING-RUBBER (SPLINE) - 8156
	111555-01-704		WATERSHED-RUBBER - 8155
	111555-01-705		DRAWIN SLOT COVER (ALL)
	111555-01-706		SASH LOCK - 630201
	111555-06-700		GLASS INSULATED (STA) & (SLD) - RSR15034
	111555-06-701	ĿΑ	SCREEN ASM R.H.

WINDOW, VENT & EXTERIOR DOOR GROUP (CONTINUED) DRIVER & PASSENGER SIDE BEDROOM WINDOW



KEY	PART NUMBER	U/M	DESCRIPTION
	090893-18-02A	EΑ	FRAME-WINDOW, INSIDE - OFF WHITE
1	092235-12-Y12	EA	WINDOW-TIPOUT, W/O INSIDE FRAME - 40.3" X 26.8"
	000G39-06-16T	EA	SCREW-SF/DR, 6-20 X 1 PPH - BLACK
2	080918-01-000	EA	SPRING-TORQUE TUBE, RIGHT
3	035302-02-000	EA	OPERATOR-TORQUE, TIPOUT WINDOW - LEFT
4	009439-06-000	EA	EXTENSION-CRANK HANDLE, WINDOW/ROOF VENT9" - BLACK
5	009439-05-000	EΑ	KNOB-OPERATOR, TIPOUT WINDOW - BLACK
	009439-07-000	EA	SCREW, 8-32 X 1 1/4 POH - BLACK
6	083150-12-000	EΑ	TUBE ASM TORQUE, WINDOW
7	084068-17-000	EA	GLASS-TIPOUT, 9.2" X 40"
8	100168-01-000	EΑ	CLIP-SPRING, SCREEN
9	100235-04-B07	EA	SCREEN-SINGLE TIPOUT WINDOW
10	080218-03-000	SF	SCREEN-FIBERGLASS,12* WIDE
	100240-01-000	FT	SPLINE-SCREEN, T-SHAPED
11	086762-01-000	EA	T NUT 10-32
12	068927-03-000	ĒΑ	SEAL-WINDOW, RUBBER - ROUND80° DIA BLACK
13	084473-01-000	EΑ	SEAL-RUBBER, TIPOUT WINDOW
14	088763-01-000	EΑ	SCREW-MACH, 10 - 32 X 1/4 PTH
15	097578-01-000	EΑ	LINKAGE-TIPOUT WINDOW
	081649-01-000	EA	RING - SNAP, 7/32 SHAFT DIA.
	084453-01-000		WASHER060 X .50 X .135 - PLASTIC
	085315-01-000		RIVET-SHOULDER, TIPOUT WINDOW
16	084453-02-000		WASHER060 X .50 X .250 - PLASTIC
17	089913-01-000		HINGE-TIPOUT WINDOW, BLACK
18	084067-03-000	FT	
19	069640-11-000		SEALER-TAPE, 3/16" X 3/8" BLACK
20	080918-02-000		SPRING-TORQUE TUBE, LEFT
21	081354-01-000		SLEEVE-TORQUE TUBE, TIPOUT WINDOW - 1.3" X 1.2" X .7"
	111555-03-01A	EA	WINDOW ASM-SLIDING, HORIZONTAL, THERMO - R15 SLD 1037 X 692 RH (EUROPEAN)
	111555-01-702	FT	
	111555-01-703	FT	
	111555-01-704	FT	
	111555-01-705		DRAWIN SLOT COVER (ALL)
	111555-01-706		SASH LOCK - 630201
	111555-03-700		GLASS INSULATED (STA) & (SLD) - RSR15033
	111555-03-701		SCREEN ASM R.H.



KEY	PART NUMBER	U/M	DESCRIPTION
1	103671-01-000	EΑ	ARM-WIPER, PANTOGRAPH - 24"
	096931-01-700	FT	HOSE-WIPER, TO BLADE
	096931-01-701	EA	NOZZLE-HARDWARE KIT, INCLUDES NOZZEL, NUT, SHORT THREAD
			SCREW, LONG THREAD SCREW, AND PLASTIC CAP
2	045794-01-000	FΤ	HOSE-WASHER, WINDSHIELD - 5/32" ID - BLACK
3	095964-01-000	EΑ	BLADE-WIPER, 24"
	095964-01-700	EΑ	REFILL-WIPER BLADE, 24" - PAIR
4	104549-01-000	EA	BRACKET ASSEMBLY-WIPER MOTOR
4	103726-01-000	EA	BRACKET-WIPER, MOTOR
5	103672-01-000	EA	LINK ASM - CONNECTING - DRIVERS
6	103672-02-000	EΑ	LINK ASM - CONNECTING - PASSENGERS
7	104346-01-000	EA	MOTOR-WIPER, 1993 CHASSIS
7	104346-02-000	EΑ	MOTOR-WIPER, 1994 CHASSIS
8	096505-05-000	EΑ	PIVOT & SHAFT ASM-WIPER, PASSENGER WINDSHIELD
8	096505-06-000	EΑ	PIVOT & SHAFT ASM-WIPER, DRIVER WINDSHIELD
	096526-01-000	EA	SCREW-HEX, 1/4 - 28
9	056000-02-000	EA	WASHER-WINDSHIELD, BOTTLE & PUMP
10	104347-01-000	EΑ	ARM-DRIVE, WIPER MOTOR - 1.54"
	056000-01-700	FÏ	VACUUM HOSE 7/64 - 5/32
	061603-01-000	EΑ	GROMMET-SNAP, 3/16 ID - 3/8 HOLE - PLASTIC - BLACK
	067188-01-000	EΑ	STUD-CRANK, WIPER
	110742-01-000	EΑ	GASKET-WIPER
	110178-01-000	EΑ	HOUSING-WIPER MOTOR - UT6237440-EC25WJ

KEY	PART NUMBER	U/M	DESCRIPTION
1	102935-08-000	EA	CARRIER-REVEAL, 2" - WINDSHIELD
2	110268-07-000	EA	CARRIER-REVEAL, 42.1" - WINDSHIELD
3	081914-01-000	EA	BUMPER-RUBBER, ROUND43" DIAMETER - BLACK
4	088793-04-000	EΑ	GLASS-WINDSHIELD, DRIVER
5	075710-03-000	EΑ	FRAME-WINDSHIELD, CENTER DIVIDER - INNER
6	103107-02-01A	EΑ	TRIM-WINDSHIELD, DRIVER SIDE - BLACK
7	104449-01-000	EA	BRACKET-WINDSHIELD SUPPORT
8	077847-02-000	EA	SUPPORT-WINDSHIELD, LOWER - W/O BRACKETS
9	102936-01-000	FT	MOLDING - REVEAL - WINDSHIELD
10	103107-01-01A	EΑ	TRIM - WINDSHIELD - PASSENGER SIDE - BLACK
11	088793-03-000	EΑ	GLASS-WINDSHIELD, PASSENGER
12	098788-06-000	EA	CHANNEL-49" PCV, DRIVER OR PASSENGER SIDE
13	110268-02-000	EΑ	CARRIER-REVEAL, 38" - WINDSHIELD
14	077922-03-000	EA	HEADER WINDSHIELD END - RIGHT - STEEL
15	077922-05-000	EΑ	HEADER WINDSHIELD - CENTER - STEEL
16	077922-04-000	EA	HEADER WINDSHIELD END - LEFT - STEEL