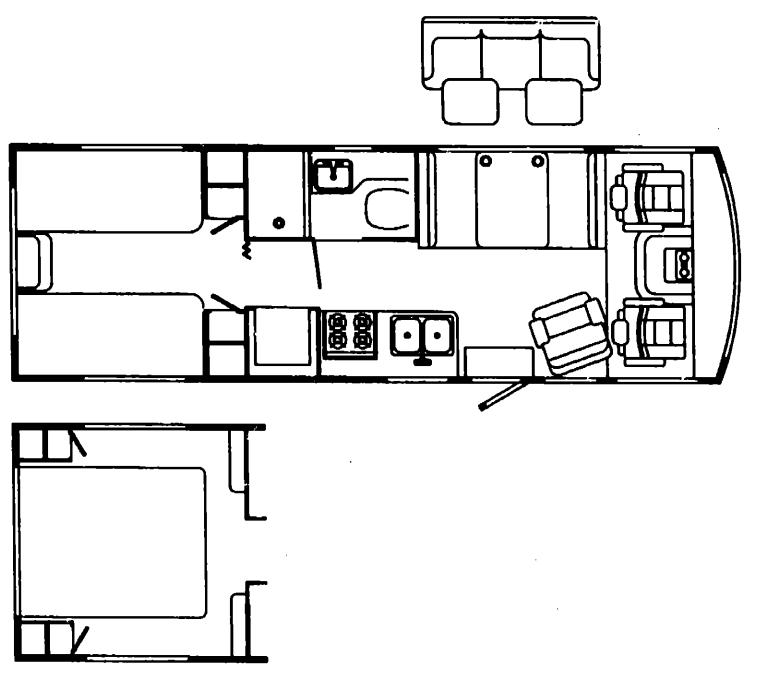


1991 WINNEBAGO TABLE OF CONTENTS

INTRODUCTION
ABBREVIATIONS
ALPHABETICAL INUEX
WCN28RT
WCN32RQ
A-01 - A-02
A-03
A-04 - A-08
A-07 - G-10
G-11 - L-20

1991 WCN28RT



FLOOR PLAN	A-07 - A-08
ACCESSORIES	A-09 - A-24
BATH	B-01 - B-04
BEDROOM	B-05 - B-08
CHASSIS	B-09 - C-08
CC & PAD	C-07 - C-18
DINETTE	C-19 - C-20
	• ••
DRIVERS	C-21 - C-24
ELECTRICAL	D-01 - D-08
EXTERIOR BODY	D-09 - D-18
GALLEY	D-19 - E-02
HEATING & AC	E-03 - E-08
INTERIOR FINISH	E-09 · E-13
LAREL	E-14 - E-22
LP ·	E-23
LOUNGE	E-24 - F-01
SEALANTS & FASTENERS	F-02 - F-04
WATER & SEWAGE	F-05 · F-11
WINDOW, VENTAND	
EXTERIOR DOOR	F-12 - G-10
	7 - IK - G- IU

ACCESSORIES GROUP

DELUXE STEERING WHEEL OPTION LISE

			DELUXE STEERING WHEEL OPTION L38P
KEY	PART HUMBER	UM	DESCRIPTION
	080752-08-000	EA	HUB-ADAPTER, STEERING WHEEL
	060752-06-000	EA	SCREW-CUSTOM STEERING WHEEL
	080752-17-000	EA	WHEEL-STEERING WITH 2 HORN BUTTONS
	0007ER 4E 000	-	FROM: 00-00-00 THRU: 02-24-91
	080752-15-000	FV	WHEEL-STEERING, W/4 SPOKES FROM: 02-25-91 THRU: 04-29-91
	000752-17-000	FA	WHEEL-STEERING WITH 2 HORN BUTTONS
	400104 17 000		FROM: 04-29-01 THRU: 99-99-99
			ELECTRIC ENTRY STEP
KEY	PART NUMBER	UM	DESCRIPTION
	094707-01-01A		STEP-DOUBLE, ENTRANCE - ELECTRIC
	094707-01-700	EA	CONTROL UNIT, KWIKEE 8310
	004303 00 70F		FROM: 00-00-00 THRU: 03-15-91
	094707-02-705	EA	CONTROL UNIT, (ORANGE) - KWIKEE 9513 FROM: 03-16-91 THRU: 99-99-99
	088748-01-701	EA	MOTOR-ALL MODELS, KWIKEE 9035
			FROM: 00-00-00 THRU: 03-15-91
	094707-02-700	EA	MOTOR REPLACEMENT KIT - MODELS 32 & 28 - KWIKEE 9520
			FROM: 03-16-91 THRU: 99-99-99
	094707-02-704	EA	CONNECTOR KIT-MOTOR, KWIKEE 9537
	091201-01-700	EA	FROM: 03-16-91 THRU: 99-99-99 LINKAGE ASSEMBLY, KWIKEE 8289
	3 1201-01-700		FROM: 00-00-00 THRU: 03-15-91
	094/07-02-701	EA	LINKAGE ASM - MODEL 32 - KWIKEE 9523
	·		FROM: 03-16-91 THRU: 99-99-99
	○68746- 01-702	EA	GEAR-ALL MODELS, KWIKEE 9038
	094707-02-702	EA	FROM: 00-00-00 THRU: 03-15-91 GEAR KIT - KWIKEE 9525
			FROM: 03-16-91 THRU: 99-99-99
	094707-02-703	EA	PARTS KIT, (BEARINGS & PINS) - KWIKEE 9530
		_	FROM: 03-16-91 THRU: 99-99-99
	088746-01-703		DRACKET,MOTOR BEAHING, KWIKEE 7040
	088746-01-705 088746-01-70€		LIGHT-UNDER STEP, KWIKEE 9004
	094707-01-701		SWITCH-KILL, KWIKEE 9016 SWITCH-DOOR JAMB, PLASTIC - KWIKEE - 9316
			STAINLESS STEEL WHEEL LINERS OPTION L83K - 19.5"
KEY	PART NUMBER	UAM	DESCRIPTION
	077030-02-000		EXTENSION-VALVE STEM, 1.25"
	091209-01-000		LINER-WHEEL, SET OF 4 - 19.5° - GM - KAPER II
	091209-01-700		SIMULATOR-FRONT WHEEL EA-1
	091209-01-701 091209-01-702		SIMULATOR-REAR WHEEL EA=1 COVER-FRONT AXLE
	091209-01-703		REAR AXLE COVER
	091209-01-704		COVER-LUG NUT
	095012-01-000		EXTENSION-VALVE STEM, DUAL WHEEL
	,		OWNER MANUAL, BINDER & CASSETTE
		.	
KE,	Y PART NUMBER		A DESCRIPTION
	054185-88-000 092318-01-000		MANUAL-OPERATORS, 1991 CHIEFTAIN
	092319-01-000		BINDER-3 RING, MOTOR HOME MANUAL POCKET PAGE-3 RING BINDER, PLASTIC
	096064-03-000		CASSETTE-WINNEBAGO CHIEFTAIN
	072652-01-000		DETECTOR-SMOKE, W/9 VOLT BATTERY
			AUXILIARY DEFROSTER FANS OPTION LISSN- W/SWITCH
	W BARRASHET		•
KE	Y PART NUMBER		A DESCRIPTION
	097372-03-01A		SWITCH-ON-OFF-ON
	076788-01-000 088476-01-000		SOCKET-MINI BAYONET LAMP, DASH SOCKET-CONNECTOR
	000G39-08-24B		SCREW-SF/DR, 8-18 X 1 1/2 PPH ZN
	036420-02-000		FAN-DEFROSTER, 2 SPEED - 6" DIAMETER

ACCESSORIES GROUP (CONTINUED)

EA SFRING-HANDLE, WINEGARD# 5160800

EA ADAPTER-CABLE ROOF PLATE, WINEGARD RPJ-1 EA ADAPTER-COAX WITH SPLITTER WINEGARD MSJ-6 EA ADAPTER-TV, CABLE TO CABLE - WINEGARD F-81M

EXTERIOR ACCESSORY PACKAGE OPTION L286

				DE OF HON LEGE	1991 WINNEBA		
•	PART HUMBER		DESCRIPTION		IVI WINNEDA	IGO	
091270-01-000 093300-01-000			HORE-5/6", ON REEL - WATER - NO BOX-10OL, W/TRAY - 16" X 7" X 7.5		TABLE OF CONTENTS		
			SOUEEGEL		INTRODUCTION ABBREVIATIONS	A-01 - A-02 A-03	
KEY	PART NUMBER	UM	DESCRIPTION		ALPHABETICAL INDEX	A-04 - A-08	
	091952-01-000		CLIP-GRIPPER, 1"		WCN28RT	A-07 - G-10	
	,		•	FROM: 00-00-00 THRU: 05-28-90	WCN32RQ	G-11 - L-20	
	091952-02-000	EA	CLIP-GRIPPER, 3/4"				
	091965-02-000 093527-01-000		SQUEEGEE-EXTENDED HANDLE BRACKET-OQUEEGEE	FROM: 05-27-90 THRU: 99-99-99	•		
		AM	MACABOETTE RADIO OPTION LS7	E - ELECTRONIC TUNE			
KEY	PART NUMBER	UM	DESCRIPTION				
	097460-01-000	EA	RADIO-AM/FM STEREO/CASSETTE REPLACED BY 097480-02-000	•			
	097460-02-000	EA	RADIO-AM/FM STEREO/CASSETTE THIS RADIO REPLACES THE SON				
	097620-03-000	EA	MOUNTING KIT-RADIO, SONY				
	097820-04-000	FA	CLIPS, SCREWS, PLASTIC BRACK BRACKET-FACE, RADIO - SONY - 1		_		
	100014-01-000		TRAY-RADIO, SONY - STEEL RADIOS & RELATED ITEMS	STEEL	,		
	073741-03-000		SPEAKER-RADIO, OVAL - AUDIOV				
	094097-01-000	EA	SPEAKER-RADIO, W/O GRILLE - 5	.25° DIA - AUDIOVOX 110C3030	1991 WCN28RT	INDEX	
	096819-01-000		SPEAKER-2 WATT, 8 OHM - 4"		1301 (101)		
	093214-01-02A 073741-04-000		GRILL-SPEAKER, 4" BROWN GRILLE-SPEAKER, OVAL - 4" X 6"	DIACK	FLOOR PLAN	A-07 - A-08	
	089340-01-000		GRILLE-SPEAKER, 6.5" SQUARE	BUNCK	ACCESSORIES	A-09 - A-24	
				FROM: 00-00-05 THRU: 09-09-90	BATH	B-01 - B-04	
	089340-02-000	EA	GHILLE-SPEAKER, 6.5° SQUARE		BEDROOM	B-06 - B-08	
	074070.01.000	EA	COVER CREAVER OF VOR DELOC	FROM: 09-10-90 THRU: 99-99-99	CHASSIS C C & PAD	B-09 - C-06 C-07 - C-18	
	074979-01-000 074979-01-000		COVER-SPEAKER, 8" X 9" - BEIGE SHIELD-SPEAKER, BACK - MOLDE		DINETTE	C-19 - C-20	
	097459-01-000		RADIO-AM/FM STEREO, CASSETT		DRIVERS	C-21 - C-24	
	099998-01-000		BRACKET-RADIO, AUDIOVOX		ELECTRICAL	D-01 - D-08	
	007 6 21-01-000		MOUNTING KIT-RADIO, AUDIOVO	X WMK-AB01 - CHEVY	EXTERIOR BODY	D-09 - D-18	
					GALLEY	D-19 - E-02	
			ANTENNA RADI	0	HEATING & A/C	E-03 - E-08	
					INTERIOR FINISH LABEL	E-09 - E-13 E-14 - E-22	
KE	Y PART NUMBER	UA	A DESCRIPTION		LP	E-23	
	090944-01-000		ANTENNA-RADIO, 16° RUBBER		LOUNGE	E-24 - F-01	
	084073-01-000		COVER-ROOF VENT, NORCOLD F		SEALANTS & FASTENERS	F-02 - F-04	
	084073-04-000	EA	BASE-ROOF VENT, NORCOLD RE		WATER & SEWAGE WINDOW, VENT AND	F-05 - F-11	
		-	ANTENNA T.V	•	EXTERIOR DOOR	F-12 - G-10	
KE	Y PART NUMBER		M DESCRIPTION				
	07631 9 -01-000		ANTENNA-TV, ROOF MOUNT - 44				
	076319-01-700		HEAD-ANTENNA, AMPLIFIED - WI				
	078319-01-701		GEAR-ELEVATING, PLASTIC - WIL				
	078319-01-702		SHAFT ASM-ELEVATING, WINEGA				
	076319-01-703 076319-01-704		N BEARING-NYLON, 5"OD - WINEG/ N BEARING-NYLON, 1.25"OD - WINI				
	076319-01-705		GROMMET-NYLON, 7/87D - WINE				
	076319-01-706		CRANK-ELEVATING, W/SET SCRI				
	076319-01-707		SFRING-HANDLE, WINEGARDO 5				

076319-01-706 076319-01-707

076319-06-000

076319-11-000 082134-01-000

TV AND YOR SWITCHING SYSTEM OPTION LAZO - US & CANADIAN

		TV AN	O VCR SWITCHING SYSTEM OPTION L42C - US & CANADIAN
ŒY	PART NUMBER	U/M	DESCRIPTION
	068708-02-000	EA	RECEPTACLE-DOUBLE FLECTRIC, IVORY - US
	005774-01-000		FASTENER-DUAL HOOK, 1° WIDE - ADHESIVE BACK - BLACK
	065774-02-000		FASTENER-DUAL LOOP, 1" WIDE - ADHESIVE BACK - BLACK
	006757-01-000		CONTROL CENTER-SWITCH, VCR/TV - CHANNEL MASTER
			REPLACED BY 086757-02-000
			FROM: 00-00-00 THRU: 06-03-90
	088757-02-000	EA	CONTROL CENTER-SWITCH, VCR/TV - XANTECH
			FROM: 06-04-90 THRU: 04-10-91
	088757-03-000	EA	CONTROL CENTER-SWITCHING, MAGNADYNE VCR-6
			FROM; 04-11-91 THRU; 99-99-99
	008777-03-000	EA	PLATE-WALL, ANTENNA/POWER, IVORY
	07/319-03-000		CABLE-COAXIAL, 75 OHM
	076319-12-000		CONNECTOR-COAXIAL, ONE PIECE
	076319-04-000		CONNECTOR W/FERRULE
	093214-01-02A		GRILL-SPEAKER, 4" BROWN
	098446-01-000		VCR-VHS-CABLE READY - REMOTE - MAGNAVOX VR9815
	•		FROM: 00-00-00 THRU: 09-24-90
	098446-02-000	EA	VCR-VHS, CABLE READY - REMOTE - MAGNAVOX VR9912
		-,	FROM: 09-25-90 THRU: 99-99-99
	098447-01-000	EA	TV-13", COLOR W/REMOTE - U.S MAGNAYOX RX4029WA
	098447-01-700		REMOTE
	098447-02-000		TV-13", COLOR W/REMOTE - CANADIAN - MAGNAVOX XK4029CH
	098447-01-700		REMOTE-TV, MAGNAVOX 0822338
	098819-01-000		SPEAKER-2 WATT, 8 OHM - 4" - US
	060030-01-000		WIRE-SPEAKER, TV
	088475-01-000		PIN-CONNECTOR
	088478-01-000		SOCKET-CONNECTOR
	099637-01-000	-	GROMMET
	099717-01-000		TIEDOWN-TV - STRAP ON FEMALE END IS 22.8" LONG
	099717-02-000		TIEDOWN, TV - STRAP ON FEMALE END IS 28.7" LONG
	101150-01-000		SUPPORT-SHELF, TV - PASSENGER SIDE - STEEL
	101150-02-000		SUPPORT-SHELF, TV - DRIVER SIDE - STEEL
	100954-01-000		SHELF-TV, STEEL
			FRONT OVERHEAD TY OPTION L42Y - US & CANADIAN
	,	•	TION I OVERHEAD IT OF ION LAZY - US & CANADIAN
KE	PART NUMBER		DESCRIPTION
	058708-02-000		RECEPTACLE-DOUBLE ELECTRIC, IVORY
	086774-01-000		FASTENER-DUAL HOOK, 1" WIDE - ADHESIVE BACK - BLACK
	085774-02-000		FASTENER-DUAL LOOP, 1" WIDE - ADHESIVE BACK - BLACK
	086756-01-000		SPLITTER-TV, 2 WAY
	101150-01-000		SUPPORT-SHELF, TV - PASSENGER SIDE - STEEL
	101150-02-000		SUPPORT-SHELF, TV - DRIVER SIDE - STEEL
	100954-01-000		SHELF-TV, STEEL
	076319-03-000		CABLE-COAXIAL, 75 OHM
	078319-04-000		CONNECTOR W/FERRULE
	076319-12-000		CONNECTOR-COAXIAL, ONE PIECE
	093214-01-02A		GRILL-SPEAKER, 4" BROWN
	098447-01-000		TV-13", COLOR W/REMOTE - U.S MAGNAVOX RX4029WA
	098447-01-700		REMOTE
	098447-02-000		TV-13", COLOR W/REMOTE - CANADIAN - MAGNAYOX XX4029CH
	096447-01-700		REMOTE-TV, MAGNAVOX 0822338
	098819-01-000		SPEAKER-2 WATT, 8 OHM - 4"
	099030-01-000		WRE-SPEAKER, TV
	088475-01-000		PIN-CONNECTOR
	066476-01-000		SOCKET-CONNECTOR
	099637-01-000		GROMMET
	099717-01-000	EA	TIEDOWN-TV
		_	STRAP ON FEMALE END IS 22.8" LONG
	0 99 717-02-000	EA	TIEDOWN, TV

099717-02-000

EA TIEDOWN, TV

STRAP ON FEMALE END IS 28.7" LONG

ACCESSORIES GROUP (CONTINUED)

TV & VCR & RELATED ITEMS

	•	TO TON E MELAIED II EMB		
KEY PART NUM		DESCRIPTION	1991 WINNEBA	'GO
096819-01-0 093214-01-0	2A EA	SPEAKER-2 WATT, B OHM - 4" GRILL-SPEAKER, 4" BROWN	TABLE OF CONT	ENTS
086756-01-0 086777-01-0		SPLITTER-TV, 2 WAY PLATE-WALL, ANTENNA	INTRODUCTION	A-01 - A-02
	ı	MEAR VIEW TELEVISION OPTION L67Z- CHEVY & FORD	ABBREVIATIONS ALPHABETICAL INDEX WCN28RT	A-03 A-04 - A-06 A-07 - G-10
KEY PART NUM	BEA U/M	DESCRIPTION	WCN352RQ	G-11 - L-20
000G39-10-1	12D EA	SCREW-SF/DR, 10-16 X 3/4 PPH - BLACK	•	
093040-01-0		TELEVISION SYSTEM-REAR VIEW, SONY TO ADD THIS OPTION TO A COACH ORDER 093040-02-000 SYSTEM & 093041-02-000 EXTERNAL CABLE		
093040-01-0	000 EA	FROM: 00-00-00 THRU: 01-08-91 TELEVISION SYSTEM-REAR VIEW, SONY		
		FROM: 00-00-00 THRU: 01-06-91		
/993040-01-7		CAMERA ONLY		
C93040-01-7		MONITOR 67W/BRACKET & WIRE HARNESS		
093040-91-7		CAMERA & HOUSING		
093040-04-0	XXX EA	TELEVISION SYSTEM: REAR VIEW, SONY YM-RVFIAM ALSO ORDER CABLES 093041-02-000 & WIRE 093040-03-000 FIGH: 01-07-91 THRU: 99-99-99		
093041-01-0	000 EA	CABLE-MONITOR/CAMERA, INTERNAL USE		
093041-02-0		CABLE-MONITOR/CAMERA, EXTERNAL USE		
09304()-03-0		WIRE-MONITOR, REAR VIEW TELEVISION - SONY SM-HRN1		
092881-01-0	000 EA	WIRE-IP, REAR MONITOR - CHEVY		
KEY PART NUN		REAR VIEW TELEVISION OPTION L672 - CHEVY & FORD DESCRIPTION	1991 WCN28RT	INDEX
093040-01-0		TELEVISION SYSTEM-REAR VIEW, SONY	FLOOR PLAN	A-07 - A-08
	,	TO ADD THIS OPTION TO A COACH ORDER 093040-02-000 SYSTEM &	ACCESSORIES	A-09 - A-24
	-	093041-02-000 EXTERNAL CABLE	BATH	B-01 - B-04
		FROM: 00-00-00 THRU: 01-06-91	BEDROOM	B-05 - B-08
093040-01-		CAMERA ONLY	CHASSIS	B-09 - C-06
093040-01-		MONITOR 6"W/BRACKET & WIRE HARNESS	C C & PAD	C-07 - C-18
093040-01-		CAMERA & HOUSING	DINETTE	C-19 - C-20
093040-04-	000 EA	TELEVISION SYSTEM-REAR VIEW, SONY YM-RVFIAM	DRIVERS ELECTRICAL	C-21 - C-24
	•	ALSO ORDER CABLES 093041-02-000 & WIRE 093040-03-000	EXTERIOR BODY	D-01 - D-08 D-09 - D-18
093041-01-		FROM: 01-07-91 THRU: 69-99-99 CABLE-MONITOR/CAMERA, INTERNAL USE	GALLEY	D-19 - E-02
093041-02-		CABLE-MONITOR/CAMERA, INTERNAL USE CABLE-MONITOR/CAMERA, EXTERNAL USE	HEATING & A/C	E-03 - E-08
093040-03-		WIRE-MONITOR, REAR VIEW TELEVISION - SONY SM-HRM1	INTERIOR FINISH	E-09 - E-13
093071-01-		TAPE-BONDING, DOUBLE SIDED - 1/64" X 2"	LABEL	E-14 - E-22
00007.01		FROM: 00-00-00 THRU: 02-10-91	l.P	E-23
099288-01-	000 EA	LENS-REAR, MONITOR SHROUD	LOUNGE	E-24 - F-01
		FROM: 00-00-00 THRU: 02-10-91	SEALANTS & FASTENERS	F-02 - F-04
093957-02-	02A EA	SHF(OUD-TV, BLACK	WATER & SEWAGE	F-05 - F-11
		FROM: 00-00-00 THRU: 02-10-91	WINDOW, VENT AND	
102903-01-	O4A EA	SHROUD-CAMERA, OUTER - BLACK	EXTERIOR DOOR	F-12 - G-10
*****	^^^	FROM: 02-11-91 THRU: 99-99-59		
099305-01-	VUU EA	SPRING-COMPRESSION		
092681-01-	.000	FROM: 00-00-00 THRU: 02-10-91	•	
094001-01-		WIRE-INSTRUMENT PANÉL, REAR MONITOR - CHEVY CLAMP-CAMERA		
V2-1-01-	124	OLOMI CONTENA		

FROM: 00-00-00 THRU: 02-10-91

FROM: 00-00-00 THRU: 02-10-91

FROM: 00-00-00 THRU: 02-10-91

FROM: 02-11-91 THRU: 99-99-99

FROM: 00-00-00 THRU: 02-10-91

094002-01-000

099325-01-000

104311-01-000

100319-01-000

EA BRACKET-CAMERA

EA BRACKET-CAMERA, ADJUSTABLE

EA BRACKET-CAMERA, REAR

EA RETAINER-LENS, CAMERA

DRIVER DOOR WITH POWER WINDOW AND MIRROR OF TION L28P KEY PART NUMBER UM DESCRIPTION STATIONARY WINDOW 086259-04-000 EA MIRROR-REMOTE HEAT, WARM & MILIRORS - PRE-WIRED - PASSENGER 086259-04-700 EA GLASS ONLY CONVEX HEATED RH 086259-04-701 EA GLASS ONLY FLAT HEATED RH 006259-05-000 EA MIRROR-REMOTE HEAT, WARM & MIRRORS - PRE-WIRED - DRIVER 000259-05-700 EA GLASS ONLY CONVEX HEATED LH 086259-06-701 EA GLASS ONLY FLAT HEATED LH 092880-01-000 EA WIRE-INSTRUMENT PANEL, REMOTE MIRROR DRIVER DOOR W/POWERED WINDOW AND MIRROR OPTION L28P TIPOUT WINDOW KEY PART NUMBER U/M DESCRIPTION 088259-04-000 EA MIRROR-REMOTE HEAT, W/ARM & MIRRORS - PRE-WIRED - PASSENGER 088259-04-700 EA GLASS ONLY CONVEX HEATED RH 066259 04-701 **GLASS ONLY FLAT HEATED RH** EA 086259-06-000 EA MIRROR-REMOTE HEAT, W/ARM & MIRRORS - PRE-WIRED - DRIVER 088259-05-700 EA GLASS ONLY CONVEX HEATED LH 086259-05-701 EA GLASS ONLY FLAT HEATED LH 092880-01-000 WIRE-INSTRUMENT PANEL, REMOTE MIRROR **EXTERIOR MIRRORS** KEY PART NUMBER U/M DESCRIPTION 086260-01-000 MIRROTI-W/CONVEX, PASSENGER 066260-02-000 MIRROR-W/CONVEX, DRIVER 086260-03-000 ACCESSORY KIT-MIRROR, EXTENSION

092880-01-000 EA WIRE-INSTRUMENT PANEL, REMOTE MIRROR

KEY	PART NUMEIER	U/M	DESCRIPTION .
	097372-03-01A 000G39-08-24B 036420-02-000	EA	SWITCH-ON-OFF-ON SCREW-SF/DA, 8-18 X 1 1/2 PPH ZN FAN-DEFROSTER, 2 SPEED - 6" DIAMETER

EA

EA

EA

086259-04-000

086259-04-700

086259-04-701

008259-05-000

086259-05-700

086259-05-701

FIRE EXTINGUISHER

GLASS-MIRROR, HEATED CONVEX - PASSENGER SIDE

GLASS-MIRROR, HEATED FLAT - PASSENGER SIDE

GLASS-MIRROR, HEATED CONVEX - DRIVER SIDE

AUXILIARY DEFROSTER FANS OPTION L36N - W/BWITCH

GLASS-MIRROR, HEATED FLAT - DRIVER SIDE

MIRROR-REMOTE HEAT, W/ARM & MIRRORS - PRE-WIRED - PASSENGER

MIRROR-REMOTE HEAT, W/ARM & MIRRORS - PRE-WIRED - DRIVER

KEY PART NUMBER	U/M	DESCRIPTION
094499-02-000	EA	EXTINGUISHER-FIRE, DRY - 1A10BC - CANADIAN
0 94499- 01-000	EA	EXTINGUISHER-FIRE, DRY W/MOUNTING BRACKET - 10 BC
0 94499- 01-700	EA	BRACKET-MOUNTING, W/PLASTIC STRAP - FIRE EXTINGUISHER

ACCESSORIES GROUP (CONTINUED)

LP GENERATOR OPTION L33L- EXPORT

KEY PART	NUMBER	UM	DESCRIPTION	1991 WINNEBA	GO
007125	5-03-000	EA	CL/ MP-MUFFLER - 1.5" DIA	TABLE OF CONT	EATTO
007126			CLAMP-MUFFLER, 1,1° DIA	IABLE OF CONT	ENIO
003280	9-01-000	EA	BOX-ELECTRIC, STEEL - 1/2" AND 3/4" KNOCKOUTS - 4" X 4"	•	
008294	4-01-000	EA	COVER-ELECTRICAL BOX, STEEL/BLANK - 4" X 4" - GRAY	INTRODUCTION	A-01 - A-02
100974	4-05-000	EA	GENERATOR-4.0 KW EMERALD PLUS, ONAN BEIGE-FN	ABBREVIATIONS	A-03
063152	2-04-000	EA	PIPE-EXHAUST, 1,3"OD X 4.9" TO BEND X 18.9" TO END		A-04 - A-08
	1-01-000	EA	GENERATOR-VAPOR KIT, LP	WCN26RT	A-07 - G-10
			MUFFLER-GENERATOR	WCN32RQ	G-11 - L-20
			CORD-POWER, 10-3 - 30AMP - 33"		
			WIRE-12/2, ROMEX - W/GROUND		
			CONNECTOR-WIRE NUT, INSULATED - BLUE		
	4-01-000	EA	CONNECTOR-WIRE NUT, INSULATED - GRAY		
			TERMINAL-RING, 12/10 WIRE - #10 STUD FIT		
	1-01-000	EA	TERMINAL-RING, TONGUE - #4 WIRE - 3/6" STUD - COPPER		
		FA	CONNECTOR-CABLE CLAMPING, 3/4"		
			CONNECTOR-PLASTIC, 3/8" AVG		
			CLAMP-CLOSED, 5/8'ID	•	
	4-02-000		RECEPTACLE-POWER CORD, W/PARTIAL PLATE		
			CONDUIT-CONVOLUTED SLIT. 5"ID		
-	2-01-000		CONVERTER-40 AMP, W/CHARGER - TRIAD TU-740-2		
	E-01-000		FROM: 00-00-00 THRU: 07-29-90		
06923	8-01-000	EA	COVER-ELECTRICAL BOX, W/HOLE - 4" X 4" - GRAY	,	
00020			USED WITH 30 OR 50 AMP RECEPTACLE		
08320	9-02-000	FA	CIRCUIT BREAKER-15/15AMP, 120V - BW H-15/15		
-	9-04-000		CIRCUIT BREAKER-30A, 120V - BW L-30		
00020	- V-		FROM: 06-29-90 THRU: 99-99-99		
08320	9-05-000	EA	CIRCUIT BREAKER-20A, 120V - BW J-20		
	9-06-000		CIRCUIT BREAKER-30/15 AMP, 120V - 5W D-30/15		
00020	- VO-000		FROM: 00-00-00 THRU: 05-28-90		
09121	3-01-000	CA	BOX-CIRCUIT BREAKER- W/KNOCKOUTS - 5,3" X 11.8" X 2.5"	1991 WCN28RT I	NDEY
	21-03-000		LABEL-CONTROL CENTER, US	1881 WCMZONI I	NUEX
00072	.1-00-000		FROM: 00-00-00 THRU: 07-08-90		
00003	26-04-10B	FA	BOLT-HEX, SER FLG - 1/4-20 X 5/8 ZINC	FLOOR PLAN	A-07 - A-08
	14-05-00B		NUT-HEX, 5/16-16 - ZN 5	ACCESSORIES	A-09 - A-24
	39-04-00B		NUT-HEX, SER FLG LK 1/4 - 20 ZN	BATH	B-01 - B-04
	39-05-008		NUT-HEX, SER FLG LK - 5/16 - 18 ZN	BEDROOM	B-06 - B-08
	39-08-08B	EA	SCREW-SF/DR, 8-18 X 1/2 PPH ZN	CHASSIS	B-09 - C-06
	25-03-000		CLAMP-MUFFLER - 1.5° DIA	C C & PAD	C-07 - C-18
	31-01-000		HANGER-TAILPIPE	DINETTE	C-19 - C-20
	11-01-000		CONNECTOR-WIRE NUT, INSULATED - RED	DRIVERS	C-21 - C-24
	42-01-000	ÊA		ELECTRICAL	D-01 - D-08
0233	12-01-000		Chomme I hobben, 2 OD	EXTERIOR BODY	D-09 - D-18
				GALLEY	D-19 - E-02
				HEATING & A/C	E-03 - E-08
			•	INTERIOR FINISH	E-09 - E-13
				LABEL	E-14 - E-22
				LP	E-23
				LOUNGE	E-24 - F-01
				SEALANTS & FASTENERS	F-02 - F-04
	•			WATER & SEWAGE	F-05 - F-11

WINDOW, VENT AND EXTERIOR DOOR

F-12 - G-10

KEY

000G39-06-08B 007131-01-000

008311-01-000

4.5 KW KOHLER GENERATOR OPTION L350 - US & CANADIAN

	7,5 (1	TO MANAGEM CENTER OF THE PROPERTY OF A CHAMBIAN
PART NUMBER	U/M	DESCRIPTION
007125-03-000	EA	CLAMP-MUFFLER - 1.5" DIA
007125-04-000	EA	CLAMP-MUFFLER, 1.1° DIA
008289-01-000	EA	BOX-ELECTRIC, STEEL - 1/2" AND 3/4" KNOCKOUTS - 4" X 4"
008289-02-000	EA	BOX-ELECTRICAL, 4" X 4" - 1/2"83/4" KNOCKOUTS - CANADIAN
008294-01-000		
008294-02-000	EA	COVER-ELECTRICAL BOX, BLANK STEEL - 4" X 4" - CANADIAN
083152-10-000		
093590-02-000	EA	MUFFLER-GENERATOR
093740-01-000	EA	GENERATOR-KOHLER, 4500KW - 4,5CKM21
008054-02-000	EA	CORD-POWER, 10-3 - 30AMP - 33'
008052-01-000		CORD-POWER, 10/3 - 30 AMP - 25' - CANADIAN
008026-01-000	FT	WIRE-12/2, ROMEX - W/GROUND
008312-01-000		COMMECTOR-WIRE NUT, INSULATED - BLUE
008314-01-000	EA	CONNECTOR-WIRE NUT, INSULATED - GRAY
008328-01-000	EA	TERMINAL-RING, 12/10 WIRE - #10 STUD FIT
008331-01-000	EA	TERMINAL-RING, TONGUE - #4 WIRE - 3/8" STUD - COPPER
008355-01-000	EA	CONNECTOR-CABLE CLAMPING, 3/4"
008356-01-000		CONNECTOR-PLASTIC, 3/8" AVG
010497-01-000		CLAMP-CLOSED, 5/8°ID
024924-02-000		RECEPTACLE-POWER CORD, W/PARTIAL PLATE
041953-01-000		CONDUIT-CONVOLUTED SLIT, ,5"ID
067762-01-000		CONVERTER-40 AMP, W/CHARGER - TRIAD TU-740-2
		FROM; 00-00-00 THRU; 07-24-90
067762-02-000	EA	CONVERTER-COAMP, W/CHARGER - TRIAD TU-840-2 - CANADIAN
		FROM: 00-00-00 THRU: 07-29-90
089238-01-000	EA	COVER-ELECTRICAL BOX, W/HOLE - 4" X 4" - GRAY
		USED WITH 30 OR 50 AMP RECEPTACLE
063209-02-000	EA	CIRCUIT BREAKER-15/15AMP, 120V - BW H-15/15
083209-03-000		CIRCUIT BREAKER-15/20AMP, 120V - BW - 0-15/20 - CANADIAN
063209-04-000	EA	CIRCUIT BREAKER-30A, 120V - BW L-30
-		FROM: 05-29-90 THRU: 99-99-99
063209-05-000	EA	CIRCUIT BREAKER-20A, 120V - BW J-20
083209-08-000	EA	CIRCUIT BREAKER-30/15 AMP, 120V - BW D-30/15
083210-02-000		CIRCUIT BREAKER-GFI, 15A - 120V - HW U-15 - CANADIAN
•		FROM: 00-00-00 THRU: 05-28-90
091213-01-000	EA	BOX-CIRCUIT BREAKER- W/KNOCKOUTS - 5.3" X 11.8" X 2.5"
093257-01-000	EA	BOX-ELECTRICAL, CIRCUIT BREAKER
095721-03-000	EA	LABEL-CONTROL CENTER, US
- *		FROM: 00-00-00 THRU: 07-08-90
008353-01-000	EA	CONNECTOR-CABLE CLAMPING, 3/61 - CANADIAN
024976-01-000		SWITCH-GENERATOR, W/O CIRCUIT BOARD - CANADIAN
000C26-04-10B		BOLT-HEX, SER FLG - 1/4-20 X 5/8 ZINC
000D14-05-00B	EA	NUT-HEX, 5/16-18 - ZN 5
000D39-04-00B	EA	NUT-HEX, SER FLG LK 1/4 - 20 ZN
000D39-05-00B		NUT-HEX, SER FLG LK - 5/16 - 18 ZN
0000330-00-000		SCREW SEIDD & 18 V 1/2 DOLL TAL

EA SCREW-SF/DR, 8-18 X 1/2 PPH ZN

EA CONNECTOR-WIRE NUT, INSULATED - RED

EA HANGER-TAILPIPE

ACCESSORIES GROUP (CONTINUED)

4.5 KW KOHLER GENERATOR OPTION L350- DIESEL - US & CANADIAN

•	-114 1711 L	ALTERNATION OF HOM FROM DIESEL - NO & CHIMDINIA	?	
KEY PART NUMBER	U/M	DESCRIPTION	1901 WINNEBA	GO
045703-01-000	EA	HOSE-L/P, 3/6" ID X 24" US - 3/6 MPT X 1/2 F SWIVEL	7451 - 05 6045	
045703-02-000	EĄ	HOSE-LP, 3/8"ID X 24" - 3/8"MPT X 1/2"F SWIVEL - CANADA	TABLE OF CONT	EN12
065318-02-000	EĄ	ELBOW-90 DEGREE, 3/8" MPT TO 3/8" FPT		
076301-01-000		REGULATOR-TWO STAGE LPG, MARSHALL BRASS 260-00	INTRODUCTION	A-01 - A-02
081938-01-000		COVER-COMPARTMENT - LP REGULATOR - BLACK	ABBREVIATIONS	A-03
007125-03-000	EA	CLAMP-MUFFLER - 1,8" DIA	ALPHABETICAL INDEX	A-04 - A-06
007125-04-000	ĒĀ	CLAMP-MUFFLER, 1,1" DIA		A-07 - C-10
008294-01-000	ĒĀ	COVER-ELECTRICAL BOX, STEELBLANK - 4" X 4" - GRAY	WCN32RQ	G-11 - L-20
008294-02-000	FA	COVER-ELECTRICAL BOX, BLANK STEEL - 4" X 4" - CANADIAN	TOTOETTO	G-11- L-20
083152-10-000	FA	PIPE-EXHAUST, 1.3"OD X 7.8" TO BEND X 22" TO END		
093590-02-000	FA	MUFFLER-GENERATOR	,	
093740-01-000		GENERATOR-KOHLER, 4500KW - 4,5CKM21		
000054-02-000	EA	CORD-POWER, 10-3 - 30AMP - 33'	•	
008052-01-000	EA	CORD-POWER, 10/3 - 30 AMP - 25' - CANADIAN		
008299-01-000	E4	POY SI SCENE SEEL AND AND MAIL PROCESS OF A SINGE		
008289-02-000		BOX-ELECTRIC, STEEL - 1/2" AND 3/4" KNOCKOUTS - 4" X 4"		
078312-01-000		BOX-ELECTRICAL, 4" X 4" - 1/2"&3/4" KNOCKOUTS - CANADIAN		
		CONNECTOR-WIRE NUT, INSULATED - BLUE		
008314-01-000	EA	CONNECTOR-WIRE NUT, INSULATED - GRAY		
008328-01-000		TERMINAL-RING, 12/10 WIHE - #10 STUD FIT		
008331-01-000	EA	TERMINAL-RING, TONGUE - #4 WIRE - 3/8" STUD - COPPER		
008353-01-000	EA	CONNECTOR-CABLE CLAMPING, 3/8" - CANADIAN	•	
008355-01-600	EV	CONNECTOR-CABLE CLAMPING, 3/4"		
008358-01-000	EA	CONNECTOR-PLASTIC, 3/8" AVG		
010497-01-000	EA	CLAMP-CLOSED, 5/6°10		
024924-02-000	EA	RECEPTACLE-POWER CORD, W/PARTIAL PLATE		
024976-01-000	EA	SWITCH-GENERATOR, W/O CIRCUIT BOARD - CANADIAN		
041953-01-000		CONDUIT-CONVOLUTED SLIT, .5°ID		
087782-01-000	EA	CONVERTER-40 AMP, W/CHARGEH - TRIAD TU-740-2		
		FROM: 00-00-00 THRU: C7-29-90		
087782-02-000	ĒA	CONVERTER-40AMP, W/CHARGER - TRIAD TU-840-2 - CANADIAN	1991 WCN28RT I	NDEY
		FROM: 00-00-00 THRU: 07-29-90	• •	INDEX
069238-01-000	EA	COVER-ELECTRICAL BOX, W/HOLE - 4" X 4" - GRAY		
		USED WITH 30 OR 50 AMP RECEPTABLE	FLOOR PLAN	A-07 - A-06
083209-02-000	EA	CIRCUIT BREAKER-15/15AMP, 120V - BW H-15/15	ACCESSORIES	A-09 - A-24
083209-03-000	EA	CIRCUIT BREAKER-15/20AMP, 120V - BW - 0-15/20	BATH	B-01 - B-04
083209-04-000	EA	CIRCUIT BREAKER-30A, 120V - BW L-30	BEDROOM	B-05 - B-08
		FROM: 05-29-90 THRU: 99-99-99	CHASSIS	B-09 - C-06
063209-05-000	FA	CIRCUIT BREAKER-20A, 120V - BW J-20	C C & PAD	C-07 - C-18
063209-06-000	FA	CIRCUIT BREAKER-30/15 AMP, 120V - BW D-30/15	DINETTE	C-19 - C-20
083210-02-000	FA	CIRCUIT BREAKER-GFI, 15A - 120V - BW U-15 - CANADIAN	DRIVERS	C-21 - C-24
3332 13 02 000		,	ELECTRICAL	D-01 - D-08
091213-01-000	EA	FROM: 00-00-00 THRU: 05-28-90 BOX-CIRCUIT BREAKER- W/KNOCKOUTS - 5.3" X 11.8" X 2.5"	EXTERIOR BODY	D-09 - D-18
093257-01-000			GALLEY	D-19 - E-02
095721-03-000	EA	BOX-ELECTRICAL, CIRCUIT BREAKER - CANADIAN	HEATING & A/C	E-03 - E-08
049/21-03-000		LABEL-CONTROL CENTER, US	INTERIOR FINISH	E-09 - E-13
000000 04 400	E 4	FROM: 00-00-00 THRU: 07-08-90	LABEL	E-14 - E-22
000026-04-108		BOLT-HEX, SER FLG - 1/4-20 X 5/8 ZINC	LP ·	E-23
000D14-06-00E		NUT-HEX, 5/16-18 - ZN 5	LOUNGE	E-24 - F-01
000D39-04-00B		NUT-HEX, SER FLG LK 1/4 - 20 ZN	SEALANTS & FASTENERS	F-02 - F-04
000D39-25-00B		NUT-HEX, SER FLG LK - 5/16 - 18 ZN	WATER & SEWAGE	F-05 - F-11
000G39-08-08B		SCREW-SF/DR, 8-18 X 1/2 PPH ZN	WINDOW, VENT AND	1-00 - L-11
007131-01-000		HANGER-TAILPIPE	EXTERIOR DOOR	F-12 - G-10
008311-01-000	EA	CONNECTOR-WIRE NUT, INSULATED - RED	EXTERIOR DOOR	r-12 - G-10

A-01 - A-02
A-03
A-04 - A-06
A-07 - C-10
G-11 - L-20

ACCESSORIES GROUP (CONTINUED) 3.5KW ONAN GENERATOR OPTION L383 - EXPORT

KEY PART NUMBER	1.1/ 34	DESCRIPTION
007126-03-000	EA	CLAMP-MUFFLER - 1,6° DIA
007125-04-000		CLAMP-MUFFLER, 1,1" DIA
006289-01-000	EA	BOX-ELECTRIC, STEEL - 1/2" AND 3/4" KNOCKOUTS - 4" X 4"
006294-01-000	EA	COVER-ELECTRICAL BOX, STEE! /BLANK - 4" X 4" - GRAY
100974-06-000	EA	GENERATOR-4.0 KW EMERALD PLUS, ONAN BEIGE-FN
083152-04-000	EA	PIPE-EXHAUST, 1.3"OD X 4.9" TO BEND X 16.9" TO END
093590-02-000	EA	MUFFLER-GENERATOR
008054-01-000	EA	CORD-POWER, 10/3 WIRE - 30 AMP - 25'
00 0 028-01-000		WIRE-12/2, ROMEX - W/GROUND
008289-01-000		BOX-ELECTRIC, STEEL - 1/2" AND 3/4" KNOCKOUTS - 4" X 4"
008311-01-000		CONNECTOR-WIRE NUT, INSULATED - RED
008312-01-000		CONNECTOR-WIRE NUT, INSULATED - BLUE
008314-01-000		CONNECTOR-WIRE NUT, INSULATED - GRAY
008328-01-000		TERMINAL-RING, 12/10 WIRE - #10 STUD FIT
008331-01-000		TERMINAL-RING, TONGUE - #4 WIRE - 3/8" STUD - COPPER
008350-01-000		CONNECTOR-CABLE CLAMPING, 3/8"
008355-01-000		CONNECTOR-CABLE CLAMPING, 3/4"
008356-01-000		CONNECTOR-PLASTIC, 3/8" AVG
010497-01-000		CLAMP-CLOSED, 5/8*ID
016604-01-000		BRACE-CABINEY, ANGLED METAL - 2.5"
024924-02-000		RECEPTACLE-POWER CORD, W/PARTIAL PLATE
041963-01-000	FŢ	· · · · · · · · · · · · · · · · · · ·
092615-01-000	EA	
		FROM: 00-00-00 THRU: 05-28-90
067762-02-000	EA	CONVERTER-40AMP, W/CHARGER - TRIAD TU-840-2
		FROM: 05-29-90 THRU: 07-29-90
069238-01-000	EA	COVER-ELECTRICAL BOX, W/HOLE - 4" X 4" - GRAY
		USED WITH 30 OR 50 AMP RECEPTACI 2
073937-03-000		SWITCH-ROTARY SELECTOR - 3 DECK - A/C - TK20-090804-001
073937-01-700		KNOB-ROTARY SWITCH, A/C SELECTOR - 145749
074890-91-000		DOX-EXTENSION, STEEL - OPEN SIDES - 4" X 4" X 1 1/2"
074897-01-000		COVER-ELECTRIC BOX, 1 LARGE & 2 SMALL HOLES - 4" X 4"
008294-01-006		COVER-ELECTRICAL BOX, STEEL/BLANK - 4" X 4" - GRAY
091213-01-000		BOX-CIRCUIT BREAKER- W/KNOCKOUTS - 5,3" X 11.8" X 2.5"
000C26-04-10B	EA	
000D14-05-00B	EA	
000D39-04-0CB	EA	· · · · · · · · · · · · · · · · · · ·
000039-05-008	EA	
000G39-08-08B	EA	SCREW-SF/DR, 8-18 X 1/2 PPH ZN
007131-01-000		HANGER-TAILPIPE

EA SWITCH-GENERATOR, W/O CIRCUIT BOARD

000G39-08-08B 007131-01-000 024976-01-000

ACCESSORIES GROUP (CONTINUED) 4.0KW ONAH GENERATOR OPTION LOSE - U.S. & CANADIAN

KEY	PART NUMBER	UM	DESCRIPTION	1991 WINNEBA	GO
	007125-03-000	EA	CLAMP-MUFFLER - 1,5" DIA		
	007125-04-000	EA	CLAMP-MUFFLER, 1.1" DIA	TABLE OF CONT	ENIR
	008289-01-000		BOX-ELECTRIC, STEEL - 1/2" AND 3/4" KNOCKOUTS - 4" X 4"		
	008289-02-000		BOX-ELECTRICAL, 4" X 4" - 1/2"&3/4" KNOCKOUTS - CANADIAN	INTRODUCTION	A-01 - A-02
	008294-01-000		COVER-ELECTRICAL BOX, STEEL/BLANK - 4" X 4" - GRAY	ABBREVIATIONS	A-03
	008294-02-000	EA	COVER-ELECTRICAL BOX, BLANK STEEL - 4" X 4" - CANADIAN	ALPHABETICAL INDEX	A-04 - A-06
	079654-05-000	EA	PIPE-EXHAUST, ANGLED - W/FLANGE - EMERALD - ONANII 154-2539	WCN28RT	A-07 - G-10
	081384-03-000	EA	MUFFLER-GENERATOR, ONAN	WCN32RQ	G-11 - L-20
	083152-01-000		PIPE-EXHAUST, 1.3°OD X 33,3° TO BEND X 28,7° TO END		
	083152-08-000	EA	PIPE-EXHAUST, 1.3°OD X 4.9° TO BEND X 55.1° TO END		
	100974-01-000		GENERATOR-4.0KW EMERALD PLUS, ONAN BEIGE-FA/26100G		
	094059-01-000		SPACER-GENERATOR, ONAN		
	055278-01-001	FT	TUBING-STEEL, .75" X 1.5" X 288"		
	094857-02-000		TRAY-GENERATOR, 22.5" X 30,4" X 6.9"		
	094657-01-000		TRAY-GENERATOR, 22.5" X 30.4" X 6.9"		
	006054-02-000		CORD-POW/ER, 10-3 - 30AMP - 33		
	008052-01-000		CORD-POWER, 10/3 - 30 AMP - 25' - CANADIAN		
	000026-01-000	FT			
	008312-01-000	EA	CONNECTOR-WIRE NUT, INSULATED - BLUE		
	008314-01-000		CONNECTOR-WIRE NUT, INSULATED - GRAY		
	008328-01-000		TERMINAL-RING, 12/10 WIRE - #10 STUD FIT		
	008331-01-000	EA	TERMINAL-RING, TONGUE - #4 WIRE - 3/8" STUD - COPPER		
	008355-01-000	EA	CONNECTOR-CABLE CLAMPING, 3/4"		
	008356-01-000	EA	CONNECTOR-PLASTIC, 3/8" AVG		
	010497-01-000	EA	CLAMP-CLOSED, 5/810		
	024924-02-000	EA	RECEFTACLE-POWER CORD, W/PARTIAL PLATE		
	041953-01-000		CONDUIT-CONVOLUTED SLIT, .5'ID		
	067762-01-000	EA	CONVERTER-40 AMP, W/CHARGER - TRIAD TU-740-2		
			FROM: 00-00-00 THRU: 07-29-90		
	067762-02-000	EA	CONVERTER-40AMP, W/CHARGER - TRIAU TU-840-2 - CANADIAN	1991 WCN28RT I	INDEX
			FROM: 00-00-00 THRU: 07-29-90		
	069238-01-000	EA	COVER-ELECTRICAL BOX, W/HOLE - 4" X 4" - GRAY	FLOOTI PLAN	A-07 - A-08
			USED WITH 30 OR 50 AMP RECEPTACLE	ACCESSORIES	A-09 - A-24
	083209-02-000		CIRCUIT BREAKER-15/15AMP, 120V - BW H-15/15	BATH	B-01 - B-04
	083209-03-000	EA	CIRCUIT BREAKER-15/20AMP, 120V - BW - 0-15/20 - CANADIAN	BEDROOM	B-05 - B-08
	083209-04-000	EA	CIRCUIT BREAKER-30A, 120V - BW L-30	CHASSIS	B-09 - C-06
			FROM: 05-29-90 THRU; 99-99-99	C C & PAD	C-07 - C-18
	083209-05-000	EA	CIRCUIT BREAKER-20A, 120V - BW J-20	DINETTE	C-19 - C-20
	083209-06-000		CIRCUIT BREAKER-30/15 AMP, 120V - BW D-30/15	DRIVERS	C-21 - C-24
	083210-02-000	EA	CIRCUIT BREAKER-GFI, 15A - 120V - PW U-15 - CANADIAN	ELECTRICAL	D-01 - D-08
			FRCM: 00-00-00 THRU: 05-28-90	EXTERIOR BODY	D-09 - D-16
	091213-01-000		BOX-CIRCUIT BREAKER- W/KNOCKOUTS - 5.3° X 11.8° X 2.5°	GALLEY	D-19 - E-02
	093257-01-000		BOX-ELECTRICAL, CIRCUIT BREAKER - CANADIAN	HEATING & A/C	E-03 - E-08
	095721-03-000	FV	LABEL-CONTROL CENTER, US	INTERIOR FINISH	E-09 - E-13
	0000000000		FROM: 00-00-00 THRU: 07-08-90	LABEL	E-14 - E-22
	000C26-04-10B		BOLT-HEX, SER FLG - 1/4-20 X 5/8 ZINC	LP .	E-23
	000D14-05-00B		NUT-HEX, 5/16-18 - ZN 5	LOUNGE	E-24 - F-01
	000D39-04-00B		NUT-HEX, SER FLG LK 1/4 - 20 ZN	SEALANTS & FASTENERS	
	000D39-05-00B		NUT-HEX, SER FLG LK - 5/16 - 18 ZN	WATER & SEWAGE	F-05 - F-11
	000G39-08-08B		SCREW-SF/DR, 8-18 X 1/2 PPH ZN	WINDOW, VENT AND	,
	007131-01-000 008311-01-000		HANGER-TAILPIPE	EXTERIOR DOOR	F-12 - G-10
			CIRRIE CELEBRAL BULL BRAIL ALLO DER		-
			CONNECTOR-WIRE NUT, INSULATED - RED		
	008353-01-000 024976-01-000	EA	CONNECTOR-CABLE CLAMPING, 3/8" - CANADIAN SWITCH-GENERATOR, W/O CIRCUIT BOARD		

GENERATOR-ONAN, 3.5 KW - EXPORT OPTION L383

KEY PART NUMBER	UM	DESCHAPTION
007125-03-000		CLAMP-MUFFLER - 1.5" DIA
007125-04-000		CLAMP-MUFFLER, 1,1" DIA
008289-01-000		BOX-ELECTRIC, STEEL - 1/2" AND 3/4" KNOCKOUTS - 4" X 4"
008294-01-000		COVER-ELECTRICAL BOX, STEEL/BLANK - 4" X 4" - GRAY
100974-05-000		GENERATOR-4.0 KW EMERALD PLUS, ONAN BEIGE-FN
083152-04-000		PIPE-EXHAUST, 1,3"OD X 4.9" TO BEND X 18,9" TO END
093590-02-000		MUFFLER-GENERATOR
008054-01-000	EA	CORD-POWER, 10/3 WIRE - 30 AMP - 25'
008028-01-000		WIRE-12/2, RUMEX - W/GROUND
008289-01-000	EA	BOX-ELECTRIC, STEEL - 1/2" AND 3/4" KNOCKO", (S - 4" X 4"
008311-01-000	<u>ca</u>	CONNECTOR WIRE NUT, INSULATED - RED
008312-01-000	EA	CONNECTOR-WIRE NUT, INSULATED - BLUE
008314-01-000	EA	CONNECTOR-WIRE NUT, INSULATED - GRAY
008329- 01-000	EA	TERMINAL-MING, 12/10 WIRE - #10 STUD FIT
0 783 31-01-000		TERMINAL-HING, TONGUE - #4 WIRE - 3/8" STUD - COPPER
008353-01-000		CONNECTOR-() ABLE CLAMPING, 3/8"
008355- 01 -00 0		CONNECTOR-CABLE CLAMPING, 3/4"
008358-01-000		CONNECTOR-PLASTIC, 3/8" AVG
01 0497- 01 -00 0		CLAMP-CLOSED, 5/6*ID
01 86 04-01-000		BRACE-CABINET, ANGLED METAL - 2.5"
024924-02-000		RECEPTACLE-POWER CORD, W/PARTIAL PLATE
041953-01-000		CONDUIT-CONVOLUTED SLIT, .5"ID
0926 15-01-000	EA	CONVERTER-40 AMP, W/CHARGER-"B-W 32400P
*****		FROM: 00-00-00 THRU: 05-28-90
067762-02-000	EA	CONVERTER-40AMP, W/CHARGER - TRIAD TU-840-2
*		FROM: 05-29-90 THRU: 07-23-90
0 09 238-01-000	EV	COVER-ELECTRICAL BOX, W/HOLE - 4" X 4" - GRAY
		USED WITH 30 OR 50 AMP RECEPTACLE
073937-03-000		SWITCH-ROTARY SELECTOR - 3 DECK - A/C - TK20-090804-001
073937-01-700		KNOB-ROTARY SWITCH, A/C SELECTOR - 145749
074890-01-000		BOX-EXTENSION, STEEL - OPEN SIDES - 4" X 4" X 1 1/2"
074897-01-000		COVER-ELECTRIC BOX, 1 LARGE & 2 SMALL HOLES - 4" X 4"
008294-01-000		COVER-ELECTRICAL BOX, STEEL/BLANK - 4" X 4" - GRAY
091213-01-000 000C26-04-10B		BOX-CIRCUIT BREAKER- WKNOCKOUTS - 5.3° X 11.8° X 2.5°
000026-04-10B 000D14-05-00B		BOLT-HEX, SER FLG - 1/4-20 X 5/8 ZINC
000D14-05-00B		NUT-HEX, 5/16-18 - ZN 5
000D39-05-00B		NUT-HEX, SER FLG LK 1/4 - 20 ZN NUT-HEX, SER FLG LK - 5/16 - 18 ZN
000G39-08-08B		SCREW-SF/DR, 8-18 X 1/2 PPH ZN
007131-01-000		HANGER-TAILPIPE
024978-01-000		SWITCH-GENERATOR, W/O CIRCUIT BOARD
0E-107017001		SWITCH TOCKETON, THE CINCUIT BUAND

ACCESSORIES GROUP (CONTINUED)

4.0KW ONAN GENERATOR OPTION L39E - U.S. & CANADIAN

KEY	PART NUMBER	U/M	DESCRIPTION	1991 WINNEBA	GO
	007125-03-000		CLAMP-MUFFLER - 1.6" DIA	TABLE OF CONT	FNTR .
	007125-04-000		CLAMP-MUFFLER, 1.1" DIA	TABLE OF CONTR	
	008283-01-000		BOX-ELECTRIC, STEEL - 1/2" AND 3/4" KNOCKOUTS - 4" X 4"	INTRODUCTION	A 04 A 00
	008289-02-000		BOX-ELECTRICAL, 4" X 4" - 1/2"#3/4" KNOCKOUTS - CANADIAN		A-01 - A-02
	008294-01-000		COVER-ELECTRICAL BOX, STEEL/BLANK - 4" X 4" - GRAY	ABBREVIATIONS ALPHABETICAL INDEX	A-04 - A-08
	008294-02-000		COVER-ELECTRICAL BOX, BLANK STEEL - 4" X 4" - CANADIAN		•
	079654-05-000	EA	PIPE-E), HAUST, ANGLED - W/FLANGE - EMERALD - ONAMI 154-2539		∧-07 - G-10
	061364-03-000		MUFFLER-GENERATOR, ONAN	WCN32RQ	G 11 · L·20
	083152-01-000		PIPE-EXHAUST, 1.3"OD X 33.3" TO BEND X 28.7" TO END	•	
	083152-08-000		PIPE-EXHAUST, 1.3"OD X 4.9" TO BEND X 55.1" TO END		
	100974-01-000		GENERATOR-4.0KW EMERALD PLUS, ONAN BE;GE-FA/26100G		
	094059-01-000		SPACER-GENERATOR, ONAN		
	055278-01-001		TUBING-STEEL, .75" X 1.5" X 288"		
	094857-02-000		TRAY-GENERATOR, 22.5" X 30.4" X 6.9"		
	094657-01-000		TRAY-GENERATOR, 22.5" X 30.4" X 6.9"		
	000054-02-000		CORD-POWER, 10-3 - 30/MP - 33"		
	008052-01-000		CORD-POWER, 10/3 - 30 AMP - 25' - CANADIAN		
	008026-01-000		WIRE-12/2, HOMEX - W/GROUND		
	008312-01-000		CONNECTOR-WIRE NUT, INSULATED - BLUE		
	008314-01-000		CONNECTOR-WIRE NUT, INSULATED - GRAY		
	008328-01-000		TERMINAL-RING, 12/10 WIRE - #10 STUD FIT		
	008331-01-000		TERMINAL-RING, TONGUE - #4 WIRE - 3/8" STUD - COPPER		
	008365-01-000		CONNECTOR-CABLE CLAMPING, 3/4"		
	008356-01-000		CONNECTOR-PLASTIC, 3/8" AVG		
	010497-01-000		CLAMP-CLOSED, 5/81D		
	024924-02-000		RECEPTACLE-POWER CORD, W/PARTIAL PLATE	4004 WOMOOT	
	041953-01-000		CONDUIT-CONVOLUTED SLIT, .5"ID	1991 WCN28RT I	NUEX
	067762-01-000	EA	CONVERTER-40 AMP, W/CHARGER - TRIAD TU-740-2	•	
	00 TT00 00 000	~~	FROM: 00-00-00 THRU: 07-29-90	FLOOR PLAN	A-07 - A-08
	067762-02-000	EA	CONVERTER-40AMP, W/CHARGER - TRIAD TU-840-2 - CANADIAN	ACCESSORIES	A-00 - A-24
	009238-01-000	54	FROM: 00-00-00 THRU: 07-29-90	BATH	B-01 - B-04
	009230-01-000	EA	COVER-ELECTRICAL BOX, W/HOLE - 15" X 4" - GRAY	BEDROOM	B-06 - B-08
	000000 00 000	E4	USED WITH 30 OR 50 AMP RECEPTACLE	CHASSIS	B-09 - C-06
	083209-02-060 083209-03-000		CIRCUIT BREAKER-15/15AMP, 120V - BW H-15/15	C C & PAD	C-07 - C-18
	083209-04-000		CIRCU!T BREAKER-15/20AMP, 120V - BW - 0-15/20 - CANADIAN CIRCUIT BREAKER-30A, 120V - BW L-30	DINETTE	C-19 - C-20
		EA		DRIVERS	C-21 - C 24
	083209-05-000	E.	FROM: 05-29-90 THRU: 99-99-99 CIRCUIT BREAKER-20A, 120V - BW J-20	ELECTRICAL	D-01 - D-08
	083209-06-000		CIRCUIT BREAKER-30/15 AMP, 120V - BW D-30/15	EXTERIOR BODY	D-09 - D-18
	083210-02-000			GALLEY	D-19 - E-02
	063210-02-000		CIRCUIT BREAKER-GFI, 15A - 120V - BW U-15 - CANADIAN	HEATING & A/C	E-03 - E-08
	ຄ91213-01-000	EA	FROM: 00-00-00 THRU: 05-28-90 BOX-CIRCUIT BREAKER- W/KNOCKOUTS - 5.3" X 11.6" X 2.5"	INTERIOR FINISH	E-09 - E-13
	093257-01-000			LABEL	E-14 - E-22
	095721-03-000		BOX-ELECTRICAL, CIRCUIT BREAKER - CANADIAN LABEL-CONTROL CENTER, US	LP.	E-23
	090/21-03-000		·	LOUNGE	E-24 - F-01
	000C26-04-10B	CA	FROM: 00-00-00 THRU: 07-08-90 BOLT-HEX, SER FLG - 1/4-20 X 5/8 ZINC	SEALANTS & FASTENERS	
	000D14-U5-00B		NUT-HEX, 5/16-18 - ZN 5	WATER & SEWAGE	F-05 · F-11
	000D14-09-00B		NUT-HEX, SER FLG LK 1/4 - 20 ZN	WINDOW, VENT AND	* 4 * * * * *
	000039-05-608		NUT-HEX, SER FLG LK - 5/16 - 19 ZN	EXTERIOR DOOR	F-12 - G-10
	000G39-08-082		SCREW-SF/DR, 8-18 X 1/2 PPH ZN		
	007131-01-000		HANGER-TAILPIPE		
	008311-01-000		CONNECTOR-WIRE NUT, INSULATED - RED		
	008353-01-000		CONNECTOR-WIRE NOT, INSOLATED - NED		
	02487.\-01-000		SWITCH-GENERATOR, W/O CIRCUIT BOARD		
	SETENCE OF SOC	5	The structure of the st		

ITRODUCTION	A-01 - A-02
BBREVIATIONS	A-03
LPHABETICAL INDEX	A-04 - A-08
/CN2 8 RT	1.07 · G-10
CN32RQ	G 11 · L-20

4.0KW ONAN GENERATOR OPTION L39E- DIESEL - US & CANADIAN

		•
KEY PART NUMBER	UM	DESCRIPTION
04//703-01-000	EA	HOSE-L/P, 3/8" ID X 24" US - 3/8 MPT X 1/2 F SWIVEL
045703-02-000		HOSE-LP, 3/8"ID X 24" - 3/8"MPT X 1/2"F SWIVEL - CANADA
065318-02-000		ELBOW-90 DEGREE, 3/8" MPT TO 3/8" FPT
076'301-01-000		REGULATOR-TWO STAGE LPG, MARSHALL BRASS 260-00
081638-01-000		COVER-COMPARTMENT - LP REGULATOR - BLACK
0071,25-03-000		CLAMP-MUFFLER - 1.5" DIA
007125-04-000		CLAMP-MUFFLER, 1.1° DIA
006267-01-000		BOX-ELECTRIC, STEEL - 1/2" AND 3/4" KNOCKOUTS - 4" X 4"
00829.)-02-000		BOX-ELECTRICAL, 4" X 4" - 1/2"&3/4" KNOCKOUTS - CANADIAN
008294-01-000		COVER-ELECTRICAL BOX, STEEL/BLANK - 4" X 4" - GRAY
008294-02-000	FA	COVER-ELECTRICAL BOX, BLANK STEEL - 4" X 4" - CANADIAN
079654-05-000	FA	PIPE-EXHAUST, ANGLED - W/FLANGE - EMERALD - ONANII 154-2539
081364-03-000		MUFFLER-GENERATOR, ONAN
083157:-01-000		PIPE-EXHAUST, 1.3"OD X 33.3" TO BEND X 28.7" TO END
083152-06-000		PIPE-EXHAUST, 1.3"OD X 4.9" TO BEND X 55.1" TO END
100974-01-000		GENERATOR-4.0KW EMERALD PLUS, CNAN BEIGE-FA/26100G
094959-01-000		SPACER-GENERATOR, ONAN
055278-01-001		TUBING-STEEL75" X 1.5" X 288"
M4667-02-000		TRAY-GENERATOR, 22.5" X 30.4" X 6.9" W/ANGLE & NUTS
094867-01-000		TRAY-GENERATOR, 22.5" X 30.4" X 6.9"
008054-02-000		CORD-POWER, 10-3 - 30AMP - 33'
008062-01-000		CORD-POWER, 10/3 - 30 AMP - 25' - CANADIAN
008028-01-000		WIRE-12/2, ROMEX - W/GROUND
008312-01-000		CONNECTOR-WIRE NUT, INSULATED - BLUE
008314-01-000		COMMECTOR WIRE NUT, INSULATED - BLUE
008328-01-000		CONNECTOR-WIRE NUT, INSULATED - GRAY
908331-01-000		TERMINAL-RING, 12/10 WIRE - :/10 STUD FT!
008355-01-000		TERMINAL-RING, TONGUE - #4 WIRE - 3/8" STUD - COPPER
		CONNECTOR-CABLE CLAMPING, 3/4*
008356-01-000		CONNECTOR-PLASTIC, 3/8" AVG
010497-01-000		CLAMP-CLOSED, 5/8TIL
024924-02-000		RECEPTACLE-POWER CORD, W/PARTIAL PLATE
041953-01-000		CONDUIT-CONVOLUTED SLIT, .5*ID
067762-01-000		CONVERTER-40 AMP, W/CHARGER - TRIAD TU-740-2
007700 00 000	6 4	FROM: 00-00-00 THRU: 07-29-90
087762-02-000	EA	CONVERTER-40AMP, W/CHARGER - TRIAD TU-840-2 - CANADIAN
000000 04 000		FROM: 00-00-00 THRU: 07-29-90
069238-01-000	EA	COVER-ELECTRICAL BOX, W/HOLE - 4" X 4" - GRAY
000000 00 000		USED WITH 30 OR 50 AMP RECEPTACLE
083209-C2-000		CIRCUIT BREAKER-15/15AMP, 120V - BW H-15/15
063209-03-000		CIRCUIT BREAKER-15/20AMP, 120V - BW - 0-15/30
083209-04-000	EA	CIRCUIT BREAKER-30A, 120V - BW L-30
2000000		FROM: 05-21-90 THRU: 99-99-99
083209-05-000		CIRCUIT BREAKER-20A, 120V - BW J-20
083209-08-000	EA	CIRCUIT BREAKER-30/15 AMP, 120V - BW D-30/15
083210-02-000	EA	CIRCUIT BREAKER-GFI, 15A - 120V - BW U-15 - CANADIAN
201010 01 000		FROM: 00-00-00 THRU: 05-26-90
091213-01-000	E	BOX-CIRCUIT BREAKER- W/KNOCKOUTS - 5.3" X 11.8" X 2.5"
093257-01-000		BOX-ELECTRICAL, CIRCUIT BREAKER - CANADIAN
095721-03-000	EA	LABEL-CONTROL CENTER, US
000000 04 400		FROM: 00-00-00 THRU: 07-08-90
000C28-04-10B		BOLT-HEX, SER FLG - 1/4-20 X 5/8 ZINC
000D14-05-00B		NUT-HEX, 5/16-18 - ZN 5
000D39-04-00B		NUT-HEX, SER FLG LK 1/4 - 20 ZN
000D39-05-00B	EA	NUT-HEX, SER FLG LK - 5/1G - 18 ZN
000G39-08-08B		SCREW-SF/DR, 8-18 X 1/2 PPH ZN
007125-03-000		CLAMP-MUFFLER - 1.5" DIA
007131-01-000		HANGER-TAILPIPE
008311-01-000		CONNECTOR-WIRE NUT, INSULATED - RED
908353-01-000		CONNECTOR-CABLE CLAMPING, 3/8" - CANADIAN
42497 6- 01-000	EA	SWITCH-GENERATOR, W/O CIRCUIT BOARD

ACCESSORIES GROUP (CONTINUED)

EA TRAY-GENERATOR, 22.5" X 30,4" X 6.9"

CORD-POWER, 10-3 - 30AMP - 33'

WIRE-12/2, FIOMEX - W/GROUND

CONNECTOR-PLASTIC, 3/8" AVG

CLAMP-CLOSED, 5/8*ID

CONNECTOR-CABLE CLAMPING, 3/4"

CONDUIT-CONVOLUTED SLIT, .5'ID

EA CIRCUIT BREAKER-30A, 120V - BW L-30

EA CIRCUIT BREAKER-20A, 129V - BW J-20

EA CONNECTOR-WIRE NUT, INSULATED - RED

EA CONNECTOR-CABLE CLAMPING, 3/8" - CANADIAN

EA RECEPTACLE-POWER CORD, W/PARTIAL PLATE

EA CONVERTER-40 AMP, W/CHARGER - B-W 32400P

EA CONVERTER-40 AMP, W/CHARGER - TRIAD TU-74(+2)

EA PIPE-EXHAUST, 1.3"OD X 4.9" TO BEND X 48" TO END

EA BOX-CIRCUIT BREAKER- W/KNOCKOUTS - 5.3" X 11.8" X 2.5"

EA LABEL-CONTROL CENTER, US

EA CORD-POWER, 10-3 - 30AMP - 33

FT WIRE-12/2, ROMEX - W/GROUND

EA LABEL-CONTROL CENTER, US

EA HANGER-TAILPIPE

EA CLAMP-CLOSED, 5/81D

EA CORD-POWER, 10/3 - 30 AMP - 25' - CANADIAN

TERMINAL-RING, 12/10 WIRE - #10 STUD FIT

RECEPTACLE-POWER CORD, W/PARTIAL PLATE

EA CONVEHTER-40 AMP, W/CHARGER - TRIAD 1U-740-2

EA COVER-ELECTRICAL BOX, W/HOLE - 4° X 4° - GRAY USED WITH 30 OR 50 AMP RECEPTACLE

CIRCUIT BREAKER-15/15AMP, 120V - BW H-15/15

CIRCUIT BREAKER-30/15 AMP, 120V - BW D-30/16

EA CIRCUIT BREAKER-GFI, 15A - 120V - BW U-15 - CANADIAN

SWITCH-GENERATOR, W/O CIRCUIT BOARD - JAPAN

TERMINAL-RING, TONGUE - #4 WIRE - 3/8" STUD - COPPER

EA CONVERTER-40AMP, W/CHARGER - TRIAD TU-840-2 - CANADIAN

CIRCUIT BREAKER-15/20AMP, 120V - BW - 0-15/20 - CANADIAN

4.0 KW ONAN GENERATOR OPTION KEY PART NUMBER U/M DESCRIPTION 1991 WINNEBAGO EA CLAMP-MUFFLER - 1.5" DIA 007125-03-000 007125-04-000 EA CLAMP-MUFFLER, 1.1" DIA TABLE OF CONTENTS 079854-05-000 PIPE-EXHAUST, ANGLED - W/FLANGE - EMERALD - ONAN# 154-2539 081364-03-000 MUFFLER-GENERATOR, ONAN 083152-01-000 INTRODUCTION A-01 - A-02 PIPE-EXHAUST, 1.3"OD X 33.3" TO BEND X 28.7" TO END **ABBREVIATIONS** 083152-06-000 EA PIPE-EXHAUST, 1.3"OD X 4.9" TO BEND X 55.1" TO END A-03 **ALPHABETICAL INDEX** 100974-01-000 EA GENERATOR-4.0KW EMERALD PLUS, ONA! BEIGE-FA/26100G A-04 - A-08 SPACER-GENERATOR, ONAN WCN28RT 094059-01-000 A-07 - G-10 055278-01-001 WCN32RQ TULING-STEEL, .75" X 1.5" X 200" G-11 - L-20 094657-02-000 EA 1RAY-GENERATOR, 22.5" X 30.4" X 6.9"

FROM: (10-00-00 THRU: 07-29-90

FROM: 00-00-00 THRU: 07-29-90

FROM: 05-29-90 THRU: 99-99-99

FROM: 00-00-00 THRU: 05-28-90

FROM: 00-00-00 THRU: 07-06-90

FROM: 00-50-00 THRU: 05-28-90

FROM: 05-29-90 THRU: 07-29-90

FROM: 00-00-00 THRU: 97-08-90

1991 WCN28RT INDEX

FLOOR PLAN	A-07 - A-00
ACCESSORIES	A-09 - A-24
BATH	B-01 - B-04
BEDROOM	B-05 - B-0
CHASSIS	B-09 - C-0
C C & PAD	C-07 - C-1
DINETTÉ	
	C-19 - C-2
DRIVERS	C-21 - C-2
ELECTRICAL	D-01 - D-0
EXTERIOR BODY	D-09 · D-1
GALLEY	D-19 - E-0:
HEATING & A/C	E-03 - E-0
INTERIOR FINISH	E-09 - E-1
LAREL	E-14 · E-2
LP ·	E-2
LOUNGE	E-24 - F-0
SEALANTS & FASTENERS	
WATER & SEWAGE	F-05 - F-1
WINDOW, VENT AND	/-1
EXTERIOR DOOR	F-12 - G-1
EXTENION DOOR	F-12 - G-1

094657-01-000

008054-02-000

008052-01-000

008026-01-000

008328-01-000

008331-01-000

008355-01-000

008356-01-000

010497-01-000

024924-02-000

041953-01-000

067762-01-000

067762-02-000

069238-01-000

083209-02-000 083209-03-000

083209-04-000

083209-05-000

063209-06-000 063210-02-000

095721-03-000

007131-01-000

008311-01-000 008353-01-000

024976-01-000

008054-02-000

008026-01-000

010497-01-000

024924-02-000

092615-01-000

067762-01-000

091213-01-000

095721-03-000

083152-05-000

EA

FT

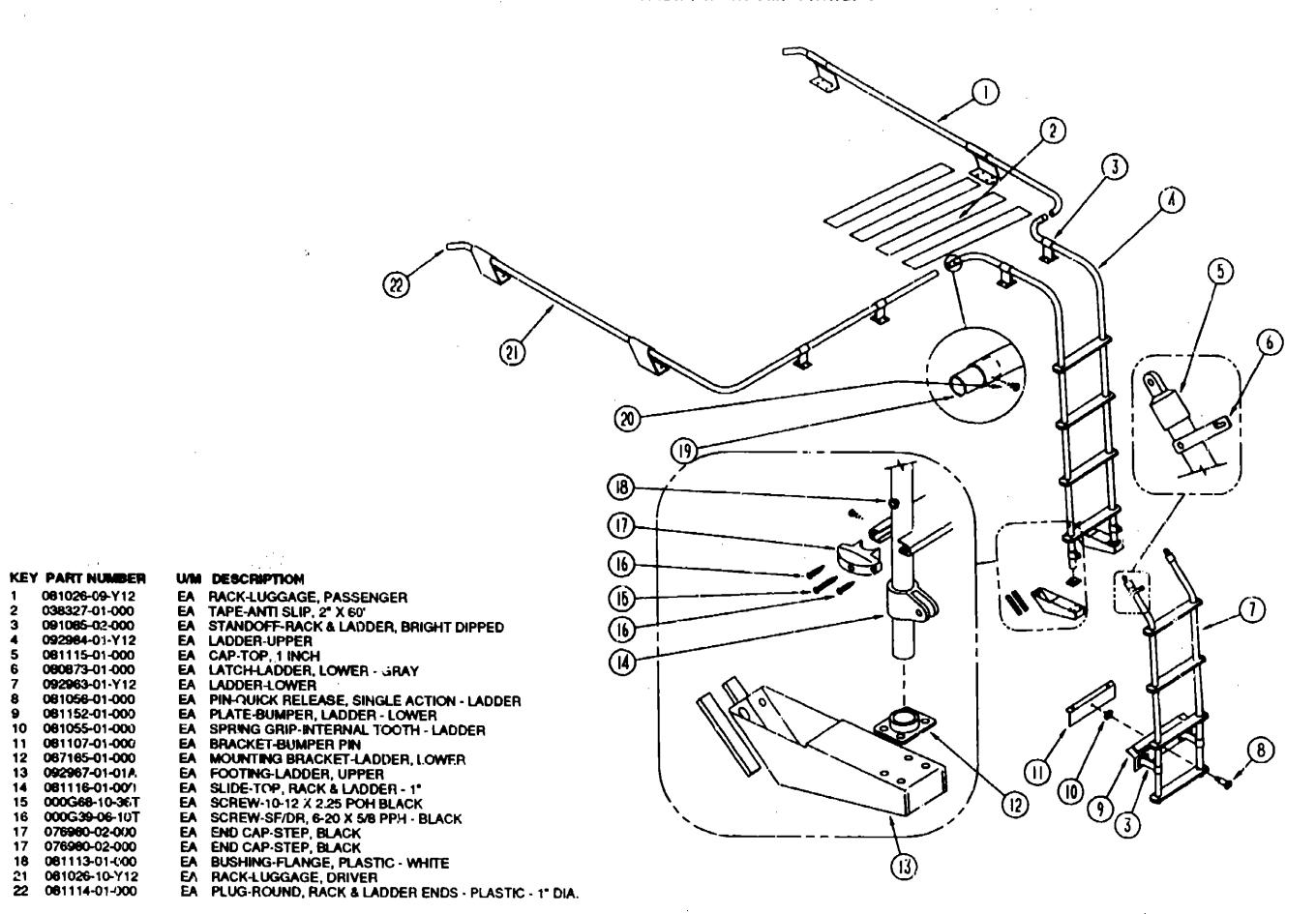
EA

EA

EA

EA

LUGGAGE RACK & LADDER OPTION L35U



1991 WINNEBAGO

TABLE OF CONTENTS

INTRODUCTION	A-01 - A-02
ABBREVIATIONS	A-03
ALPHABETICAL INDEX	A-04 - A-06
WCN28RT	A-07 - G-10
WCN32RO	G-11 - L-20

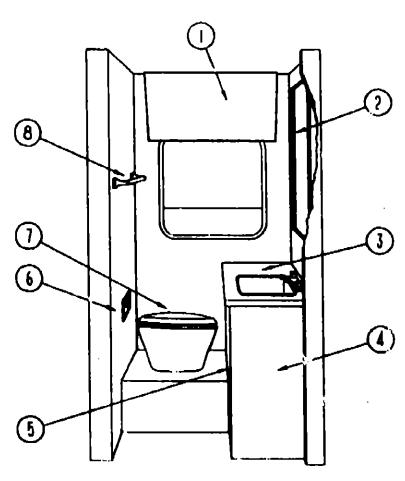
1991 WCN28RT INDEX

A-07 - A-08

FLOOR PLAN

ACCESSORIES	A-09 - A-24
DATH	B-01 - B-04
BEDROOM	B-05 · B-06
CHASSIS	B-09 - C-06
C C & PAD	C-07 - C-18
DINETTE	C-19 - C-20
DRIVERS	C-21 - C-24
ELECTRICAL	D-01 - D-08
EXTERIOR BODY	D-09 - D 18
GALLEY	D-19 - E-02
HEATING & A/C	E-03 - E-08
INTERIOR FINISH	E-09 - E-13
LABEL	E-14 - E-22
LP	E-23
LOUNGE	E-24 - F-01
SEALANTS & FASTENERS	F-02 - F-04
WATER & SEWAGE	F-05 - F-11
WINDOW, VENT AND	F-00 - F-11
EXTERIOR DOOR	E 12 C 10
EXICHION DOM	F-12 - G-10

BATH GROUP



BATH CABINET

Y PART NUMBER	U/M	DESCRIPTION
097520-D1-B07	EA	CABINET-MEDICINE, W/O DOORS OR HARDWARE
	_	FROM: 00-00-00 THRU: 07-08-90
102334-01-B07	EA	CABINET-MEDICINE, W/O DOOR OR HARDWARE
		FROM: 07-09-90 THRU: 99-99-99
P00520-19-B07	ĘΑ	DOOR-CABINET, W/O HARDWARE - 10" X 19"
M97519-01-B07	EA	CABINET-LAVATORY, W/O DOORS OR HARDWARE
		FROM: 00-00-00 THRU: 07-08-90
P02335-01-B07	EA	CABINET-LAVATORY, W/O DOORS OR HARDWARE
		FROM: 07-06-90 THRU: 99-99-9-9
097619-11-B07	EA	COUNTERTOP-LAVATORY
		FROM: 00-00-00 THRU: 07-08-90
102335-11-B07	EA	COUNTERTOP-LAVATORY
		FROM: 07-09-90 THRU: 99-99-99
075240-05-000	EA	FAUCET-LAVATORY, BRASS
U91253-01-000	EA	GASKET-FAUCET, LAVATORY/GALLEY
098927-01-01A	EA	SINK-LAVATORY, RECTANGULAR - PLASTIC - BONE
098927-01-700	EA	SINK-STOPPER
096927- 01-701	EA	TAILPIECE-SINK
P00520-32-B13	EA	DOOR-CAPIN'ST, W/O HARDWARE - 14.4" X 17.9"
P00520-B1-B07	EA	DOOR-CABINET, W/O HARDWARE - 14.4" X 16.1"
		ADDED AFTER THIS DATE
		FROM: 02-04-91 THRU: 99-99-99
065278-01-000		HOLDER-TOILET PAPER, RECESSED - BRASS
09 5546-01- B 07	EA	CABINET-PIPE COVER
075453-02-000	EA	BAR-TOWEL, 18" BRASS
		FROM: 00-00-00 THRU: 06-22-90
075454-02-000	EA	RING-TOWEL, W/MOUNTING HARDWARE - BRASS
		CANADA EXPORT OPTION L265
EY PART NUMBER	LLA	DESCRIPTION
011048-05-000		SHOWER HEAD-W/60" HOSE, W/O VACUUM BREAKER - CANADIAN
024676-02-000		FLANGE-CLOSET, 4" X 3" - ABS - CANADIAN
075240-06-000		FAUCET-LAVATORY, BONE
073240.00.000	I=A	FAUGLI-LATATORY, DUNE

BATH GROUP (CONTINUED) BATH DOOR, TRIMS & TOWEL RACK

KEY	PART NUMBER	U/M	DESCRIPTION
	M87868-01-B07	EA	DOOR-BATH, W/O HARDWARE - 71.7" X 19.1"
			FROM: 00-00-00 THRU: 06-21-90
	M87868-03-B07	EA	DOOR-BATH, W/O HARDWARE - 71.7" X 19.1"
	•		FROM: 06-22-90 THRU: 04-07-91
	M87868-07-B07	EA	DOOR ASM-BATH W/O LOCKSET
			FROM: 04-08-91 THRU: 99-99-99
	081317-12-Y10	EA	JAMB-DOOR, HINGED SIDE - W/O HOLE - 73.3" LONG
			FROM: 00-00-00 THRU: 09-16-90
	061317-13-Y10	EA	JAMB-DOOR, LATCH SIDE - W/HOLE - 73.3" LONG
			FROM: 00-00-00 THRU: 09-16-90
	061316-02-Y10	EA	JAMB-DOOR, TOP
			FROM: 00-00-00 THRU: 09-16-90
	100357-01-000	EA	ROD-TOWEL, BRASS W/ENDS BENT FOR BACK OF BATH DOOR
	1020 09 -13-B07	EA	MOUNT-ROD, HIGHT SIDE - FOR TOWEL RODS - 28" LONG - WOOD
	1 02089-14-80 7	EA	MOUNT-ROD, LEFT SIDE - FOR TOWEL RODS - 26" LONG - WOOD
	074045-01-000	EA	PLUG-OAK, 1/2" DIAMETER

1991 WINNEBAGO TABLE OF CONTENTS

INTRODUCTION	A-01 - A-02
ABBREVIATIONS	A-03
ALPHABETICAL INDEX	A-04 - A-06
WCN28RT	A-07 - G-10
WCN32RQ	G-11 - L-20

1991 V ("N28RT INDEX

BEDROOM B-05 - B-08 CHASSIS B-09 - C-08 C C & PAD C-07 - C-18
= 30 0 00
C C & PAD C-07 - C-18
DINETTE C-19 - C-20
DRIVERS C-21 - C-24
ELECTRICAL D-01 - D-08
EXTERIOR BODY D-09 - D-18
GALLEY D-19 - E-02
HEATING & A/C E-03 - E-08
INTERIOR FINISH E-00 - E-13
LABEL E-14 - E-22
LP E-23
LOUNGE E-24 - F-01
SEALANTS & FASTENERS F-02 - F-04
WATER & SEWAGE F-05 - F-11
WINDOW, VENT AND
EXTERIOR DOOR F-12 - G-10

BATH GROUP (CONTINUED)

BATH GROUP (CONTINUED) TOILET & CLOSET FLANGE

			CHONED CTALL & THESE			TOILET & CLOSET FLANGE
			SHOWER STALL & TRANS	KEY PART NUMBER	UM	DESCRIPTION
				064076-01-000	EA	TOILET-11.25° TALL, IVORY - THETFORD 50
KEY	PART NUMBER	UM	DESCRIPTION	039341-02-704		SEAT & COVER SET-NEWSTYLE, THETFORD 08855
	101248-01-01A	EA	SURROUND-SHOWER, PASS. SIDE - PLASTIC - OFF/WHITE - W/O CORNER CADY	039341-02-703	FA	PLUG-HOLE, IVORY - THETFORD 03895-10
			FROM: 0C-00-00 THRU: 06-29-90	039341-01-700	EA	MECH-ASM-SH SL & SH GL & GH, THETFORD 15283
	101249-01-01A	EA	SURROUND-SHOWER, DRIVER SIDE - PLASTIC - CFF/WHITE - W/CORNER CADY	039341-02-705		
	101248-01-017					MOUNTING PACKAGE-THETFORD 08975
	101049 01 044		FROM: 00-00-00 THRU: 06-29-90	064076-01-701	EV	MECHANISM STARLIGHT IVORY, THETFORD 14622
	1012 48- 01-01A	EA	SURROUND-SHOWER, PASS. SIDE - PLASTIC - OFF/WHITE - W/O CORNER CADY	067487-01-701		WATER SAVER PACKAGE-THETFORD 08993
	-		FROM: 06-30-90 THRU: 99-99-99	067487-01-702	EA	CLAMP-THETFORD 03752
	101249-01-01A	EA	SURROUND-SHOWER, DRIVER SIDE - PLASTIC - OFF/WHITE - W/CORNER CADY	024676-01-000	EA	FLANGE-CLOSET, TOILET - 4" X 3" - RED
			FROM: 06-30-90 THRU: 99-99-99			
	101250-01-01A	EA	CAP-SHOWER, CEILING - PLASTIC - OFF WHITE			PORCELAIN TOILET OPTION LAGE
	096204-02-01A		TRIM-J, .5" WIDTH EXPOSED - 1" X 52.1" LONG - ALUMINUM - OFF WHITE			TOTOLDAN TOTAL OF HON LASE
			FROM: 07-18-90 THRU: 99-99-99	VEV BART MARKE		- ACAGRISTIAN
	096204-03-01A	EA	TRIM-J, .5" WIDTH EXPOSED - 1" X 58.9" - ALUMNUM - OFF WHITE	KEY PART NUMBER		DESCRIPTION
	090204-03-01A			063641-01-000		FLANGE-CLOSET, 4° X 3°
			FROM: 07-25-90 THRU: 99-99-99	010117-01 -00 0	EA	COUPLING-PLASTIC, 3° - HXH
				085330-04-000		TOILET-CHINA, SHORTY W/SPRAY - TRAVELER 510
			SHOWER PAN & SCREW COVERS	085330-04-700	FA	BREAKER-VACUUM, FOR HANDSPRAY - SEALAND# 230325
				085330-01-700	EA	RING & COVER-SEAT, SEALANDII 390340217
KEY	PART NUMBER	UM	DESCRIPTION	085330-04-702	E'A	TENED CITIEN CENTYMBY 340906
	,					LEVER-FLUSH, SEALAND# 340825
	1400000 45 De2		BAN OLOUER :	085330-01-714		SEAL-FLANGE, FLOOR - SEALAND# 300343892
	M02630-15-B07		PAN-SHOWER	085330-01-709		VALVE-WATER, SEALAND# 385314349
	066436-01-000		NUT-SLIP, TAILPIECE - 1.5"	085330-01-702	EA	TUBE-FLUSH, SEALAND# 385315902
	066440-01-000	EA	STRAINER W/RURBER WASHER	085330-04-703	EA	COVER ASM-PEDAL, SEALAND# 310118
	D6984U-06-000	FT	SEALER-RIBBON, 5/16" DIAMETER - INCREMENTS OF 25"	085330-01-703	EA	RING & HALF CLAMPS ASM-BONE, SEALAND# 385310048
	069735-01-000	EA	WASHER-STRAINER TO TAILPIECE PLASTIC, 1.5"	085310-01-704		TEFLON & RUBBER SEALS-SEALAND# 385316140
	011069-02-000		TAILPIECE-TUB/SHOWER, 1 1/2" X 1 1/4" X 4" - BRASS	0853 1. 11-706		SUPPORT-SEAL, PLASTIC - SEALAND# 390346406
	057871-01-000	FA	COVER-SCREW, #8 - PLASTIC - OFF WHITE	08530%-01-708		BALL, SHAFT, & CARTRIDGE, SEALANDS 385318182
	55/5/1-01-000		OOVER-OONEW, ROOF BASING OFF WHITE	085330-01-707		
	•		CHOUSE PARKET BARNET AND A CHANGE INC.		E7	CARTRIDGE-SPRING, SEALAND# 381238096
			SHOWER FAUCET, BACKPLATE & SHOWER HEAD	085330-01-710		PLUG-DRAIN, & CAP - W/SEAL - SEALAND# 386316142
				085330-01-716	EA	FLANGE-FLOOR, 3" MPT - SEALAND# 390346056
KE	Y PART NUMBER	UN	DESCRIPTION	065330-04-705	EA	COVER ASM-PEDESTAL, SEALAND# 310109
	075241-04-000	EA	FAUCET-SHOWER, BRASS	085330-04-704	EA	BASE ASM-BONE, SEALAND# 310124
	075808-01-000		PANEL-FAUCET BACIN, SHOWER - PLASTIC	085330-04-706	EA	BREAKER-VACUUM, WHAND SPRAY - SEALAND# 385319065
	011048-02-000		HEAD-SHOWER, WASD HOSE	085330-01-717		BOLT MOUNTING PACKAGE-SEALAND# 385310064
	0110-15 GE 000		TENDONOWEN, WITH THOSE	085330-01-718		SEAL-BASE & MOUNTING HARDWARE, SEALAND# 385310063
			4/MARS MISTARI CURTANI TRACE A MARGINARIO			COME STATE STATE INTO THE PROPERTY SEALANDS SOCIEDS
			Ellower Curtain Track & Hardware			
	W 3.55 W					
KE	Y PART NUMBER		DESCRIPTION			
	084481-15-000	EA	CURTAIN-GROMMET TOP, SHOWER - 62" X 36" - VINYL - ALMOND			
	048867-01-000	EA	GROMMET-BRASS - 7/16" ID X 1" OD			
	009112-01-000		FLANGE-1" ROD, CLOTH'S - PLASTIC - OFF WHITE			
•	075660-02-300		ROD-CURTAIN, SHOWER - 27" TO 38" - ALJUSTABLE			
	075000-02-500		•			
	100075 00 014	-	FROM: 00-00-00 THRU: 08-01-90			
	102075-02-01A	EA	ROD-CURTAIN, SHOWER - 1" OD X 32.0" - OFF WHITE			
			FROM: 06-02-90 THRU: 99-99-99			
	009136-01-000	EA	HANGER-RING, PIN TYPE - CURTAIN - CHROME			
			FROM: 00-00-00 THRU: 03-03-91			
	009136-02-000	EA	HANGER-RING, PIN TYPE - CURTAIN - BRASS			
		_,	FROM: 03-04-91 THRU: 99-99-99			
			לפ-פפיפל ומירטינט והיהטרט והיהטרט נותרט. לפיפפיפל			

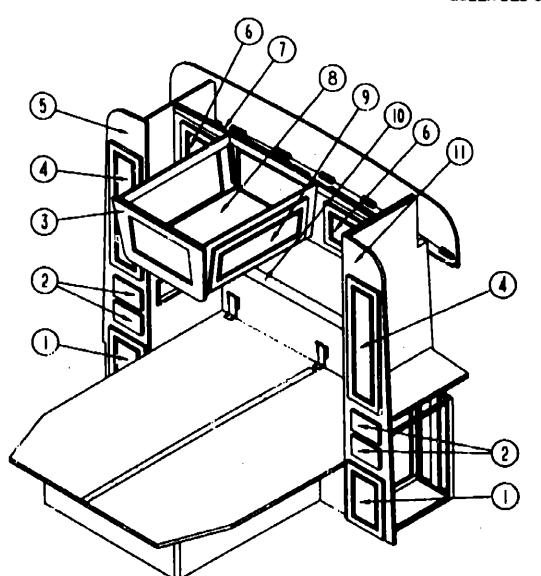
1991 WINNEBAGO TABLE OF CONTENTS

NTRODUCTION	A-01 - A-02
ABBREVIATIONS	A-03
ULPHABETICAL INDEX	A-04 - A-06
MCN28RT	A-07 - G-10
MCN33DA	G-11- 1-20

FLOOR PLAN	A-07 - A-08
ACCESSORIES	A-09 - A-24
BATH	B-01 - B-04
BEDROOM	B-06 - B-08
CHASSIS	B-09 - C-08
C C & PAD	C-07 - C-18
DINETTE	C-19 - C-20
DRIVERS	C-21 - C-24
ELECTRICAL	D-01 - D-08
EXTERIOR BODY	D-09 - D-18
GALLEY	D-19 - E-02
HEATING & A/C	E-03 - E-08
INTERIOR FINISH	E-09 - E-13
LABEL	E-14 - E-22
LP .	
	E-29
LOUNGE	E-24 - F-01
SEALANTS & FASTENERS	F-02 - F-04
WATER & SEWAGE	F-06 - F-11
WINDOW, VENT AND	
EXTERIOR DOOR	F-12 - G-10

BEDROOM GROUP

QUEEN BED CABINTRY AND COMPONENTS



KEY	PART NUMBER	U/M	DESCRIPTION
1	P00520-16-B07	EA	DOOR-CABINET, W/O HARDWASE 11.4" X 16.1" - US
2	P00521-05-B07	EA	DRAWER-CABINET, W/O HARDWARE - 8.5" WIDE X 19.5" DEEP
2	P03397-28-B07	EA	770M: 00-00-00 THRU: 01-08-91 DRAWER-CABINET, W/O HARDWARE - 8.4" WIDE X 18.5" DEEP FROM: 01-07-91 THRU: 99-99-99
3	089599-01-B07	EA	
4	P00520-14-B07	EA	
5	M04163-03-B07	EA	CABINET-SHIRT CLOSET, W/O DOORS OR HARDWARE
•	041953-03-000	FT	
	009112-01-000	EA	
	042438-01-000	EA	
6	P00520-07-B07	EA	· · · · · · · · · · · · · · · · · · · · · · ·
7	M04156-01-B07	EA	
•	092082-02-01A	EA	
8	MO4157-01-B07	EA	CABINET-OVERHEAD, BED ISLAND - W/O DOORS OR HARDWARE
9	P00520-08-B07	EA	
10		EA	
	094791-01-Y12	EA	
11	092865-01-B07	EÀ	
11	092865-02-207	EA	CABINET-SHIRT CLOSET, W/O DOORS OR HARDWARE - CANADIAN

QUEEN BED CABINET

KEY PART HUNDER	UM	DESCRIPTION
M92734-01-B07	EA	CABINET-QUEEN BED, W/O DOORS OR HARDWARE

DRIVER SEDE WHEELWELL CABINET

ΈY	PART NUMBER	UM	DESCRIPTION
	101104-01-B07	EA	CABINET-WHEELWELL, DRIVER SIDE
	101104-11-B07	EA	COUNTERTOP-WHEELWELL CABINET, DRIVER SIDE
			•

PASSENGER SIDE WHEELWELL CABINET

KEY PART NUMBER	UM	DESCRIPTION
101105-01-B07	EA	CABINET-WHEELWELL, PASSENGER SIDE
101105-11- 6 07	EΑ	COUNTERTOP-WHEELWELL CABINET, PASSENGER SIDE

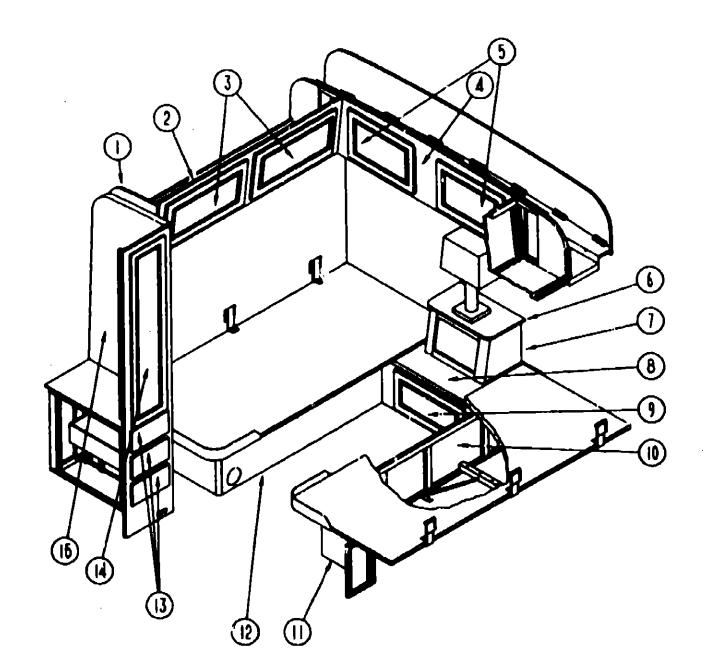
1991 WINNEBAGO TABLE OF CONTENTS

NTRODUCTION VBBREVIATIONS	A-01 - A-02 A-03
LPHABETICAL INDEX	A-04 - A-06
MCN28RT	A-07 - G-10
MCN32RQ	G-11 · L-20

1557 WORLDWIT	MD LA
FLOOR PLAN	A-07 - A-08
ACCESSORIES	A-09 - A-24
BATH	B-01 - B-04
BEDROOM	B-05 - B-08
CHASSIS	B-09 - C-08
C C & PAD	C-07 - C-18
DINETTE	C-19 - C-20
DRIVERS	C-21 - C-24
ELECTRICAL	D-01 - D-08
EXTERIOR BODY	D-09 - D-18
GALLEY	D-19 - E-02
HEATING & A/C	E-03 - E-08
INTERIOR FINISH	E-09 - E-13
LABE!.	E-14 - E-22
LP	E-23
LOUNGE	E-24 - F-01
SEALANTS & FASTENERS	F-02 · F-04
WATER & BEWAGE	F-05 - F-11
WINDOW, VENT AND	
EXTERIOR DOOR	F-12 - G-10

BEDROOM GROUP (CONTINUED)

TWIN BEDS CABINTRY AND COMPONENTS



		٠,,		1991 WINNEBA	GO
	PART NUMBER		DESCRIPTION	TABLE OF CONT	ENTS
	092747-01-B07		END CAP-CABINET, OVERHEAD	TABLE OF CONT	EIII O
	M04153-04-B07		CABINET-OVERHEAD, PASSENGER SIDE - W/O DOORS OR HARDWARE	#FT0.00110T1011	
	M04153-03-B07		CABINET-OVERHEAD, DRIVERS SIDE - W/O DOORS OR HARDWARE	INTRODUCTION	A-01 - A-0
	P00520-22-B07		DOOR-CABINET, W/O HARDWARE - 14.4" X 26.8"	ABBREVIATIONS	A-0
	M04155-02-B07		CABINET-OVERHEAD, W/O DOORS OR HARDWARE	ALPHABETICAL INDEX	A-04 - A-0
i	P00520-04-B07	EA	DOOR-CABINET, W/O HARDWARE - 13.4° X 21.9°	WCN26RT	A-07 - G-1
	092525-02-B07	EA	COUNTERTOP-BACKWALL	WCN32RQ	G-11 - L-2
,	0 96869 -12- B 07	EA	COUNTERTOP-NIGHTSTAND, UPPER		
	096869-14-AB6		DOOR-TAMBOUR, W/O HARDWARE - 11.6" X 15"		
•	096869-01-B07	EA	CABINET-NIGHTSTAND, W/O DOORS OR HARDWARE		
)	096869-11-B07		COUNTERTOP-NIGHT8TAND, LOWER		
)	M82184-29-B07		DRAWER-CABINET, W/O HARDWARE - 11" X 21.9"		
	067206-04-000		SUPPORT-BED, 20' - METAL - BEIGE		
0	P00520-18-B07		DOOR-CABINET, W/O HARDWARE - 12,8° X 17,7"		
	067534-01-000		TIEBACK-CURTAIN, 6' - PLASTIC - CLEAR		
	M93231-02-B07		CABINET-TWIN BED, DRIVER SIDE - W/O DOORS OR HARDWARE		
-	M93231-01-B07	EA	CABINET-TWIN BED, DRIVER SIDE - W/O DOORS OR HARDWARE		
	M92863-01-B07	EA	CABINET-TWIN BED, PASSENGER SIDE - W/O DOORS OR HARDWARE		
	P00521-08-B07	EA	DRAWER-CABINET, W/O HARDWARE - 10.6" WIDE - 10.5" DEEP		
		Ο,	FROM: 00-00-00 THF(\d): \01-08-91		
13	P03397-13-B10	FA	DRAWER-CABINET, W/O HARDWARE - 10.6" WIDE X 18.3" DEEP		
	· ·				
14	P00620-15-B07	CA	FROM: 01-07-91 THRU: 99-99-99 DOOR-CABINET, W/O HARDWARE - 12" X 48"		
-	042 438-01-000	EA	DOWEL-WOOD, CLOTHES ROD - 1° DIAMETER X 4'		
	()\1963-03-000	F	CONDITION OF THE STATE OF THE S		
	009112-01-000		CONDUIT-CONVOLUTED SLIT, 1" ID (CLOTHES ROD COVER) FLANGE-1" ROD, CLOTHES - PLASTIC - OFF WHITE		
	509112-01-000		PLANGE-1 NOD, CLOTHES - PLASTIC - OPF WHITE		
			TV STAND		•
			TV DIAMED	1991 WCN28RT	NOEY
KEY	PART NUMBER	U/M	DESCRIPTION	1991 WCN28RT	INDEX
KEY			DESCRIPTION		
KEY	064357-01-W13	EA	DESCRIPTION STAND-TV, W/MIRROR	FLOOR PLAN	A-07 - A-
KEY	084357-01-W13 084356-03-000	EA EA	DESCRIPTION STAND-TV, W/MIRROR INSERT-TV STAND, METAL - TAN - OFF W/IITE INSERT NO LONGER AVAILABLE	FLOOR PLAN ACCESSORIES	A-07 - A-
KEY	064357-01-W13 064356-03-000 064412-01-000	EA EA EA	DESCRIPTION STAND-TV, W/MIRRCR INSERT-TV STAND, METAL - TAN - OFF W/IITE INSERT NO LONGER AVAILABLE SUPPORT-HINGED	FLOOR PLAN ACCESSORIES BATH	A-07 - A- A-09 - A- B-01 - B-
KEY	084357-01-W13 084358-03-000 084412-01-000 084451-01-000	EA EA EA	DESCRIPTION STAND-TV, W/MIRRCR INSERT-TV STAND, METAL - TAN - OFF W/IITE INSERT NO LONGER AVAILABLE SUPPORT-HINGED CATCH-TV SHELF, BRASS	FLOOR PLAN ACCESSORIES BATH BEDROOM	A-07 - A- A-09 - A- B-01 - B- B-06 - B-
KEY	064357-01-W13 064356-03-000 064412-01-000	EA EA EA	DESCRIPTION STAND-TV, W/MIRRCR INSERT-TV STAND, METAL · TAN · OFF W/IITE INSERT NO LONGER AVAILABLE SUPPORT-HINGED CATCH-TV SHELF, BRASS HINGE-ALUMINUM, W/HOLES · 17.2° · TAN	FLOOR PLAN ACCESSORIES BATH BEDROOM CHASSIS	A-07 - A- A-09 - A- B-01 - B- B-06 - B- B-09 - C-
KEY	084357-01-W13 084358-03-000 084412-01-000 084451-01-000 084625-02-000	EA EA EA	DESCRIPTION STAND-TV, W/MIRROR INSERT-TV STAND, METAL · TAN · OFF W/IITE INSERT NO LONGER AVAILABLE SUPPORT-HINGED CATCH-TV SHELF, BRASS HINGE-ALUMINUM, W/HOLES · 17.2° - TAN OFF V/HITE HING NO LONGER AVAILABLE	FLOOR PLAN ACCESSORIES BATH BEDROOM CHASSIS C C & PAD	A-07 - A- A-09 - A- B-01 - B- B-06 - B- B-09 - C- C-07 - C-
KEY	084357-01-W13 084358-03-000 084412-01-000 084451-01-000	EA EA EA	DESCRIPTION STAND-TV, W/MIRRCR INSERT-TV STAND, METAL · TAN · OFF W/IITE INSERT NO LONGER AVAILABLE SUPPORT-HINGED CATCH-TV SHELF, BRASS HINGE-ALUMINUM, W/HOLES · 17.2° · TAN	FLOOR PLAN ACCESSORIES BATH BEDROOM CHASSIS C C & PAD DINETTE	A-07 - A- A-09 - A- B-01 - B- B-06 - B- B-09 - C- C-07 - C- C-19 - C-
KEY	084357-01-W13 084358-03-000 084412-01-000 084451-01-000 084625-02-000	EA EA EA	DESCRIPTION STAND-TV, W/MIRRCR INSERT-TV STAND, METAL · TAN · OFF W/IITE INSERT NO LONGER AVAILABLE SUPPORT-HINGED CATCH-TV SHELF, BRASS HINGE-ALUMINUM, W/HOLES · 17.2° · TAN OFF V/HITE HING NO LONGER AVAILABLE HINGE-CONTINUOUS, ALUMINUM · 1° X 72° · W/HOLES	FLOOR PLAN ACCESSORIES BATH BEDROOM CHASSIS C C & PAD DINETTE DRIVERS	A-07 - A- A-09 - A- B-01 - B- B-06 - B- B-09 - C- C-07 - C- C-19 - C- C-21 - C-
KEY	084357-01-W13 084358-03-000 084412-01-000 084451-01-000 084625-02-000	EA EA EA	DESCRIPTION STAND-TV, W/MIRRCR INSERT-TV STAND, METAL · TAN · OFF W/IITE INSERT NO LONGER AVAILABLE SUPPORT-HINGED CATCH-TV SHELF, BRASS HINGE-ALUMINUM, W/HOLES · 17.2° · TAN OFF V/HITE HING NO LONGER AVAILABLE HINGE-CONTINUOUS, ALUMINUM · 1° X 72° · W/HOLES STANDARD COMPONENTS	FLOOR PLAN ACCESSORIES BATH BEDROOM CHASSIS C C & PAD DINETTE DRIVERS ELECTRICAL	A-07 - A- A-09 - A- B-01 - B- B-06 - B- B-09 - C- C-07 - C- C-19 - C- C-21 - C- D-01 - D-
KEY	084357-01-W13 084358-03-000 084412-01-000 084451-01-000 084625-02-000	EA EA EA	DESCRIPTION STAND-TV, W/MIRRCR INSERT-TV STAND, METAL · TAN · OFF W/IITE INSERT NO LONGER AVAILABLE SUPPORT-HINGED CATCH-TV SHELF, BRASS HINGE-ALUMINUM, W/HOLES · 17.2° · TAN OFF V/HITE HING NO LONGER AVAILABLE HINGE-CONTINUOUS, ALUMINUM · 1° X 72° · W/HOLES	FLOOR PLAN ACCESSORIES BATH BEDROOM CHASSIS C C & PAD DINETTE DRIVERS ELECTRICAL EXTERIOR BODY	A-07 - A- A-09 - A- B-01 - B- B-06 - B- B-09 - C- C-07 - C- C-19 - C- C-21 - C- D-01 - D-
	084357-01-W13 084358-03-000 084412-01-000 084451-01-000 084625-02-000 084413-01-000	EA EA EA	DESCRIPTION STAND-TV, WIMIRROR INSERT-TV STAND, METAL · TAN · OFF WHITE INSERT NO LONGER AVAILABLE SUPPORT-HINGED CATCH-TV SHELF, BRASS HINGE-ALUMINUM, WIHOLES · 17.2° - TAN OFF VIHITE HING NO LONGER AVAILABLE HINGE-CONTINUOUS, ALUMINUM · 1° X 72° · WIHOLES STANDARD COMPONENTS PRIVACY DOOR, TRACK, HARDWARE & TIEBACK	FLOOR IPLAN ACCESSORIES BATH BEDROOM CHASSIS C C & PAD DINETTE DRIVERS ELECTRICAL EXTERIOR BODY GALLEY	A-07 - A- A-09 - A- B-01 - B- B-06 - B- B-09 - C- C-07 - C- C-19 - C- C-21 - C- D-01 - D- D-09 - D-
	084357-01-W13 084358-03-000 084412-01-000 084451-01-000 084625-02-000 084413-01-000	EA EA EA EA	DESCRIPTION STAND-TV, W/MIRRCR INSERT-TV STAND, METAL · TAN · OFF W/IITE INSERT NO LONGER AVAILABLE SUPPORT-HINGED CATCH-TV SHELF, BRASS HINGE-ALUMINUM, W/HOLES · 17.2° · TAN OFF V/HITE HING NO LONGER AVAILABLE HINGE-CONTINUOUS, ALUMINUM · 1° X 72° · W/HOLES STANDARD COMPONENTS PRIVACY DOOR, TRACK, HARDWARE & TIEBACK DESCRIPTION	FLOOR IPLAN ACCESSORIES BATH BEDROOM CHASSIS C C & PAD DINETTE DRIVERS ELECTRICAL EXTERIOR GODY GALLEY HEATING & A/C	A-07 - A- A-09 - A- B-01 - B- B-06 - B- B-09 - C- C-19 - C- C-19 - C- C-21 - C- D-01 - D- D-09 - D- D-19 - E- E-03 - E-
	084357-01-W13 084358-03-000 084412-01-000 084451-01-000 084625-02-000 084413-01-000 PART NUMBER 042408-08-000	EA EA EA EA UMM EA	DESCRIPTION STAND-TV, W/MIRRCR INSERT-TV STAND, METAL - TAN - OFF W/IITE INSERT NO LONGER AVAILABLE SUPPORT-HINGED CATCH-TV SHELF, BRASS HINGE-ALUMINUM, W/HOLES - 17.2° - TAN OFF V/HITE HING NO LONGER AVAILABLE HINGE-CONTINUOUS, ALUMINUM - 1° X 72° - W/HOLES STANDARD COMPONENTS PRIVACY DOOR, TRACK, HARDWARE & TIEBACK DESCRIPTION DOCR-FOLDING, PRIVACY - 75° X 27.5° - OAK WOOD	FLOOR PLAN ACCESSORIES BATH BEDROOM CHASSIS C C & PAD DINETTE DRIVERS ELECTRICAL EXTERIOR GODY GALLEY HEATING & A/C INTERIOR FINISH	A-07 - A- A-09 - A- B-01 - B- B-06 - B- B-09 - C- C-19 - C- C-21 - C- C-21 - C- D-01 - D- D-09 - D- D-19 - E- E-03 - E- E-09 - E-
	084357-01-W13 084358-03-000 084412-01-000 084451-01-000 084625-02-000 084413-01-000 PART NUMBER 042408-06-000 094858-02-01A	EA EA EA EA UMM EA	DESCRIPTION STAND-TV, W/MIRRCR INSERT-TV STAND, METAL · TAN · OFF W/IITE INSERT NO LONGER AVAILABLE SUPPORT-HINGED CATCH-TV SHELF, BRASS HINGE-ALUMINUM, W/HOLES · 17.2° · TAN OFF V/HITE HING NO LONGER AVAILABLE HINGE-CONTINUOUS, ALUMINUM · 1° X 72° · W/HOLES STANDARD COMPONENTS PRIVACY DOOR, TRACK, HARDWARE & TIEBACK DESCRIPTION	FLOOR IPLAN ACCESSORIES BATH BEDROOM CHASSIS C C & PAD DINETTE DRIVERS ELECTRICAL EXTERIOR GODY GALLEY HEATING & A/C	A-07 - A- A-09 - A- B-01 - B- B-06 - B- B-09 - C- C-19 - C- C-21 - C- C-21 - C- D-01 - D- D-09 - D- D-19 - E- E-03 - E- E-09 - E-
	084357-01-W13 084358-03-000 084412-01-000 084451-01-000 084625-02-000 084413-01-000 PART NUMBER 042408-08-000	EA EA EA UMM EA EA	DESCRIPTION STAND-TV, W/MIRRCR INSERT-TV STAND, METAL - TAN - OFF W/IITE INSERT NO LONGER AVAILABLE SUPPORT-HINGED CATCH-TV SHELF, BRASS HINGE-ALUMINUM, W/HOLES - 17.2° - TAN OFF V/HITE HING NO LONGER AVAILABLE HINGE-CONTINUOUS, ALUMINUM - 1° X 72° - W/HOLES STANDARD COMPONENTS PRIVACY DOOR, TRACK, HARDWARE & TIEBACK DESCRIPTION DOCR-FOLDING, PRIVACY - 75° X 27.5° - OAK WOOD	FLOOR PLAN ACCESSORIES BATH BEDROOM CHASSIS C C & PAD DINETTE DRIVERS ELECTRICAL EXTERIOR GODY GALLEY HEATING & A/C INTERIOR FINISH	A-07 - A- A-09 - A- B-01 - B- B-06 - B- B-09 - C- C-19 - C- C-21 - C- C-21 - C- D-01 - D- D-19 - E- E-09 - E- E-09 - E- E-14 - E-
	084357-01-W13 084358-03-000 084412-01-000 084451-01-000 084625-02-000 084413-01-000 PART NUMBER 042408-06-000 094858-02-01A	EA EA EA UMM EA EA EA	DESCRIPTION STAND-TV, W/MIRRCR INSERT-TV STAND, METAL · TAN · OFF W/IITE INSERT NO LONGER AVAILABLE SUPPORT-HINGED CATCH-TV SHELF, BRASS HINGE-ALUMINUM, W/HOLES · 17.2° · TAN OFF V/HITE HING NO LONGER AVAILABLE HINGE-CONTINUOUS, ALUMINUM · 1° X 72° · W/HOLES STANDARD COMPONENTS PRIVACY DOOR, TRACK, HARDWARE & TIEBACK DESCRIPTION DOCR-FOLDING, PRIVACY · 75° X 27.5° · OAK WOOD TRACK-FOLDING DOOR/CURTAIN, 27.5° · OFF WHITE	FLOOR IPLAN ACCESSORIES BATH BEDROOM CHASSIS C C & PAD DINETTE DRIVERS ELECTRICAL EXTERIOR GODY GALLEY HEATING & AC INTERIOR FINISH LABEL	A-07 - A- A-09 - A- B-01 - B- B-06 - B- B-09 - C- C-07 - C- C-19 - C- C-21 - C- D-01 - D- D-09 - D- D-19 - E- E-03 - E- E-09 - E- E-14 - E-
	084357-01-W13 084358-03-000 084412-01-000 084451-01-000 084625-02-000 084413-01-000 7 PART NUMBER 042408-08-000 094858-02-01A 009700-04-002	EA EA EA EA EA EA EA	DESCRIPTION STAND-TV, W/MIRRCR INSERT-TV STAND, METAL - TAN - OFF W/IITE INSERT NO LONGER AVAILABLE SUPPORT-HINGED CATCH-TV SHELF, BRASS HINGE-ALUMINUM, W/HOLES - 17.2° - TAN OFF V/HITE HING NO LONGER AVAILABLE HINGE-CONTINUOUS, ALUMINUM - 1° X 72° - W/HOLES STANDARD COMPONENTS PRIVACY DOOR, TRACK, HARDWARE & TEBACK DESCRIPTION DOCR-FOLDING, PRIVACY - 75° X 27.5° - OAK WOOD TRACK-FOLDING DOOR/CURTAIN, 27.5° - OFF WHITE ROD-EXTRUDED, 196.5° - OFF \/ WHITE CARDIER-SHOWER CURTAIN	FLOOR PLAN ACCESSORIES BATH BEDROOM CHASSIS C C & PAD DINETTE DRIVERS ELECTRICAL EXTERIOR BODY GALLEY HEATING & A/C INTERIOR FINISH LABEL LP	A-07 - A- A-09 - A- B-01 - B- B-06 - B- B-09 - C- C-07 - C- C-19 - C- C-21 - C- D-01 - D- D-19 - E- E-03 - E- E-09 - E- E-14 - E- E-24 - F-
	084357-01-W13 084358-03-000 084412-01-000 084451-01-000 084625-02-000 084413-01-000 7 PART NUMBER 042408-08-000 094856-02-01A 009700-04-002 009701-01-000	EA EA EA EA EA EA EA	DESCRIPTION STAND-TV, W/MIRRCR INSERT-TV STAND, METAL - TAN - OFF W/IITE INSERT NO LONGER AVAILABLE SUPPORT-HINGED CATCH-TV SHELF, BRASS HINGE-ALUMINUM, W/HOLES - 17.2° - TAN OFF V/HITE HING NO LONGER AVAILABLE HINGE-CONTINUOUS, ALUMINUM - 1° X 72° - W/HOLES STANDARD COMPONENTS PRIVACY DOOR, TRACK, HARDWARE & TEBACK DESCRIPTION DOCR-FOLDING, PRIVACY - 75° X 27.5° - OAK WOOD TRACK-FOLDING DOOR/CURTAIN, 27.5° - OFF WHITE ROD-EXTRUDED, 196.5° - OFF \/ WHITE CARDIER-SHOWER CURTAIN END STOP-CURTAIN CARRIER, SHOWER	FLOOR PLAN ACCESSORIES BATH BEDROOM CHASSIS C C & PAD DINETTE DRIVERS ELECTRICAL EXTERIOR BODY GALLEY HEATING & A/C INTERIOR FINISH LABEL LP LOUNGE SEALANTS & FASTENERS	A-07 - A- A-09 - A- B-01 - B- B-06 - B- B-09 - C- C-07 - C- C-19 - C- C-21 - C- D-01 - D- D-09 - D- D-19 - E- E-09 - E- E-14 - E- E-24 - F- F-02 - F-
	084357-01-W13 084358-03-000 084412-01-000 084451-01-000 084625-02-000 084413-01-000 084413-01-000 094856-02-01A 009700-04-002 009701-01-000 009702-01-000	EA EA EA UM EA EA EA EA	DESCRIPTION STAND-TV, WMIRROR INSERT-TV STAND, METAL · TAN · OFF WAITE INSERT NO LONGER AVAILABLE SUPPORT-HINGED CATCH-TV SHELF, BRASS HINGE-ALUMINUM, WHOLES · 17.2° · TAN OFF VAHITE HING NO LONGER AVAILABLE HINGE-CONTINUOUS, ALUMINUM · 1° X 72° · W/HOLES STANDARD COMPONENTS PRIVACY DOOR, TRACK, HARDWARE & TEBACK DESCRIPTION DOCR-FOLDING, PRIVACY · 75° X 27.5° · OAK WOOD TRACK-FOLDING DOOR/CURTAIN, 27.5° · OFF WHITE ROD-EXTRUDED, 196.6° · OFF WHITE CARPIER-SHOWER CURTAIN END STOP-CURTAIN CARRIER, SHOWER	FLOOR PLAN ACCESSORIES BATH BEDROOM CHASSIS C C & PAD DINETTE DRIVERS ELECTRICAL EXTERIOR GODY GALLEY HEATING & A/C INTERIOR FINISH LABEL LP LOUNGE	A-07 - A- A-09 - A- B-01 - B- B-06 - B- B-09 - C- C-19 - C- C-21 -

CHASSIS GROUP

FORD CHASSIS COMPONENTS & FORD TIRE & WHEEL

	POND CHASSIS CUMPONENTS & POND TIME & WIREL		CANADIAN OPTION		
KEY PART NUMBER	U/M DESCRIPTION	KEY PART NUMBER	UM DESCRIPTION	1991 WINNEBA	.GO
007125-07-000	EA CLAMP-MUFFLER, 2.50° DIAMETER	007131-01-000	EA HANGER-TAILPIPE	TABLE OF COME	CAITO
007125-11-000	EA CLAMP-MUFFLER, 2.75°	079059-02-000	EA HOSE-90 DEGREE, .61"ID X 4" X 6"	TABLE OF CONT	EN12
053322-12-000	EA SHIELD-HEAT, EXHAUST - 32" X 9"	088753-01-000	FT TUBE-ALUMINIZED STEEL, 5/8" - 18 GAUGE		
080081-01-000	EA STRAP-MOUNTING, FUEL LINE - 2" X 32"	100138-01-000	EA MODULE-DAYTIME RUNNING LIGHT		A-01 - A-02
087475-02-000 083393-02-000	EA BRACKET-TIE DOWN, BATTERY - 13.5" X 1.3" EA PANEL-COWL, PASSENGER	100158-01-000 100159-01-000	EA WIRE ASM-DAYTIME RUNNING LIGHTS	ABBREVIATIONS	A-03
094918-03-000	EA CLAMP-EXHAUST, 2.5°	100139-01-000	EA WIRE ASM-DAYTIME RUNNING LIGHTS, W/FUSE EA MODULE-DAYTIME RUNNING LIGHT		A-04 - A-06
051377-01-000	EA STEM-VALVE	100158-01-000	EA WIRE ASM-DAYTIME RUNNING LIGHTS	WCN28RT	A-07 - G-10
083425-02-000	EA TIRE-MICHELIN, LT235 / 85R16 LRE	100130-01-000	EV ANDE VOM-DVI I IME HOMAND FIGURE	WCN32RQ	G-11 - L-20
095853-01-000	EA WHEEL-STEEL, 16"X 6K - E8TZ - 1015 - A - ACCURIDE 28375-12		JETRIDE SUSPENSION W/PARK & LEVEL LCCC - CHEVY		
	FUEL NECK & HOSE	KEY PART NUMBER	U/M DESCRIPTION		
		000C12-05-16B	FA BOLT-HEX, 5/16-18 X 1 - ZINC 5		
KEY PART NUMBER	U/M DESCRIPTION	000E13-17-00B	EA WASHER-FLARE, 3/8" AR ZN		
095604-01-000	EA HOSE-FUEL FILL, FORMED 2" ID	007125-11-000	EA CLAMP-MUFFLER, 2.75°		
044317-01-000	FT HOSE-FUEL, 3/8ID	016379-02-000	EA STRAP-HANGER EXTENSION, 2" X 1" - STEEL		
095606-01-000	EA NECK-FUEL FILL, W/CHECK VALVE - L-SHAPED - 18.2" LONG	071374-03-000	EA FITTING-BULKHEAD, 1/4" X 1/4"MNPT		
088753-01-000	FT TUBE-ALUMINIZED STEEL, 5/8" - 18 GAUGE	090438-03-000	EA SPRING-LEAF, SEMI - JET# 361		
096054-01-000 096087-01-000	EA SUPPORT-EXHAUST PIPE, BENT - 2.6" X .8" - STEEL	090436-05-000	EA VALVE-HEIGHT, PANK/LEVEL - JET# 358-359		,
090087-01-000	EA BRACKET-STRAP, EXHAUST PIPE - W/CENTER BENT LIP - 13" X 5.	090436-06-000 090436-08-000	EA CONTROL-PARK/LEVEL, W/WIRING - JET# 340-384		
	PARK BRAKE CABLE	090436-09-000	EA MOUNT-AIRSPRING, UPPER DRIVER - JET# 375 EA MOUNT-AIRSPRING, UPPER PASSENGER - JET# 376		
KEY PART NUMBER	U/M DESCRIPTION	090438-34-000	EA WRING-EECTRONIC, JET #80712		
096351-01-000	EA CABLE-BRAKE, PARK - FORD CHASSIS	090436-35-000	EA COMPRESSOR-TANK, W/O WIRING - JET# 80703	•	
050001-01-010	DA CADLE-DRANE, PARK - PORD CRASSIS	090436-36-000	EA MOUNT-SPRING, LH - UPPER ELT - CHEVY - JET# 60750		
	RADIATOR OVERFLOW BOTTLE	090436-37-000	EA MOUNT-SPRING, RH - UPPER ELT - CHEVY - JET# 60751		
		090436-10-000	EA MOUNT-SPRING/AXLE, LOWER DRIVER - JET# 373		
KEY PART NUMBER	UM DESCRIPTION	000438-11-000	EA MOUNT-SPRING/AXLE, LOWER PASSENGER - JET# 374		•
096630-01-000	EA BOTTLE-OVERFLOW, RADIATOR - GM 14042454	090438-12-000	EA U-BOLT-FOREWARD, STRAIGHT - 7/8" - JET# 351		
		090436-13-000	EA U-BOLT-REARWARD, BENT - 7/8" - JET# 361-1	1991 WCN28RT I	INDEX
	EXHAUST COMPONENTS	090436-14-000	EA BAR-TRACK, W/PIVOT BOLTS & BRACKET - JET# 366-1	•	
	•	090438-16-000 091250-01-000	EA BRACKET-BRAKE HOSE/AXLE MOUNT, P-30 CHASSIS - JET# 370	FLOOR PLAN	A-07 - A-08
KEY PART NUMBER	UM DESCRIPTION	091250-01-000	EA BUSHING-SWAY BAR, 1.25" CUT - HELLWIGE PB 731 EA BUSHING-SWAY BAR, 1.25" UNCUT - HELLWIGE PB 734	ACCESSORIES	A-09 - A-24
076310-01-000	EA BAFFLF-RADIATOR, .12" X 15" X 62" - RUBBER	091250-03-000	EA BUSHING-SWAY BAR, 1.75" CUT - HELLWIGH PB 732	BATH	B-01 - B-04
095190-01-000	EA HANOER-EXHAUST, 4" X 1.4"	093237-04-000	EA LABEL-CIRCUIT BREAKER, FRONT - AIR BAG COMP	BEDROOM	B-05 - B-08
098795-01-000	EA SHIELD-EXHAUST, 41" X 19.6" - GALVANIZED STEEL			CHASSIS	B-09 - C-08
098795-02-000	EA SHIELD-EXHAUST		JETRIDE SUBPENSION- W/PARK & LEVEL LGCC - FORD	C C & PAD DINETTE	C-07 - C-18
099795-05-000	EA SHIELD-EXHAUST, 52.3" X 18.9" - GALVANIZED STEEL			DRIVERS	C-19 - C-20 C-21 - C-24
098798-01-000	EA SHIELD-EXHAUST, CONVERTOR	KEY PART NUMBER	UM DESCRIPTION	ELECTRICAL	D-01 - D-08
098798-04-000	FROM: 00-00-00 THRU: 11-25-90	090436-07-000	EA COMPRESSOR-W/TANK & WIRING, JET# 345-1	EXTERIOR BODY	D-09 - D-18
000700-04-000	EA SHIELD-EXHAUST, CONVERTER - 28.3" X 19.9" FROM: 02-15-91 THRU: 99-99-99	290498-07-700	EA COMPRESSOR (ONLY)	GALLEY	D-19 - E-02
099344-01-000	EA PIPE-EXHAUST, FRONT - 40.7" LONG - FORD	090436-31-000	EA BAR-TRACK, W/BOLTS & BRACKETS - JET# 40358	HEATING & A/C	E-03 - E-08
000017 01 000	FORD PROVIDED PART PRIOR TO 11-89	090436-16-000	E/ MOUNT-AIRSPRING, UPPER DRIVER - JET# 40375	INTERIOR FINISH	E-09 - E-13
	FROM: 11-13-89 THRU: 04-30-90	090436-19-000	EA MOUNT-AIRSPRING, UPPER PASSENGER - JET# 40376	LABEL	E-14 - E-22
096753-01-000	EA PIPE-EXHAUST, DOUBLE WALL - 24.8"	090438-20-000	EA MOUNT-BPRING/AXLE, LOWER DRIVER - JET# 40373	LP.	E-23
	FROM: 00-00-00 THRU: 04-30-90	090436-21-000	EA MOUNT-SPRING/AXLE, LOWER PASSENGER - JET# 40374	LOUNGE	E-24 - F-01
100572-01-000	EA PIPE-EXHAUST, OFFSET - 15,2" LONG - 2,5"ID - FORD	090436-22-000	EA U-BOLT, 1-14 X 4" X 14" - W/NUTS - JET# 40351	SEALANTS & FASTENERS	F-02 - F-04
	FROM; 06-01-90 THRU; 99-99-99	090436-23-000 090436-25-000	EN SPRING-LEAF, SEMI - FORD - JET# 40361	WATER & SEWAGE	F-06 - F-11
100600-01-000	EA PIPE-EXHAUST, REAR - 42" LONG - FORD	090436-26-000	EA U-BOLT, 1-14 X 4" X 15" - W/NUTS - JET# 40352 EA DAR-STABILIZER, REAR - JET# 40366	WINDOW, VENT AND	E 40 0 40
100001 01 000	FROM; 05-01-90 THRU: 99-99-99	090436-28-000	EA SHIELD-HEAT, FUEL TANK - JET# 40360	EXTERIOR DOOR	F-12 - G-10
100601-01-000	EA PIPE-EXHAUST, FRONT - 40.7" LONG - FORD	090436-29-000	EA BRACKET-BRAKE HOSE/FRAME, JET# 40362		
000007 04 000	FROM: 05-01-90 THRU: 99-99-99	090436-30-000	EA BRACKET-BRAKE HOSE/CALIPER, JET# 40364		
096087-04-000	EA BRACKET-STRAP, EXHAUST PIPE - W/SIDE LIP & NUTS - 13"X5.6"	090436-31-000	EA BAR-TRACK, W/DOLTS & BRACKETS - JET# 40356		
	FORD PROVIDED PART PRIOR TO 11-89 FROM: 11-13-89 THRU: 01-14-90	090436-32-000	EA CONTROL-PARK/LEVEL, ELECTRIC - JET #60778		
096067-02-000	EA BRACKET-STRAP, EXHAUST PIPE - 5,6" X 13" - W/NUTS	090436-34-000	EA WIRING-EECTRONIC, JET #60712		
223007 02 000	FROM: 01-15-90 THRU: 99-99-99	090436-35-000	EA COMPRESSOR-TANK, W/O WIRING - JET# 60703		
095618-01-000	EA SUPPORT-EXHAUST PIPE, 6.3" X 2" - STEEL - BLACK	096753-02-00 0	EA PIPE-EXHAUST, FORD - 8.5" X 14.8" -		
	FROM: 00-00-00 THRU: 11-12-89	100572-01-000	EA PIPE-EXHAUST, OFFSET - 15.2" LONG - 2.5"ID - FORD		
096055-02-000	EA SUPPORT-EXHAUST PIPE, 1" X 15.8"	100593-01-000	EA PIPE-EXHAUST, EXTENSION - FORD		
	FORD PROVIDED PART PRIOR TO 11-89	100600-01-000	EA PIPE-EXHAUST, REAR - 42" LONG - FORD		
	FROM; 11-13-89 THRU: 99-99-99	100801-01-000	EA PIPE-EXHAUST, FRONT - 40.7" LONG - FORD		

CHASSIS GROUP CONTINUED

CANADIAN OPTION

JET RIDE SUSPENSION WITH PARK AND LEVEL OPTION LGC - FORD & CHEVY

UM DESCRIPTION

KEY PART NUMBER

NET PARI NUMBER	O'M DESCRIPTION
090438-32-000	EA CONTROL-PARK/LEVEL, ELECTRIC - JET #60778
101025-01-01A	EA PANEL-DASH, LOWER - WICUTOUTS - CHEVY - 11,9" LONG - BLACK
097372-04-01A	EA SWITCH-MOMENTARY/OFF/MOMENTARY
	STABILIZER SHOCKS OPTION LEAA (FRONT ONLY)
KEY PART NUMBER	U/M DESCRIPTION
079942-01-000	EA SHOCK ABSORBER-STABILIZER, FRONT - 4-WAY
0,000	EA GROOM PEOCHECH OT ASSERDEN, I MONT - 4-WAT
	HYDRAULIC LEVELING JACKS OPTION L64H - CHEVY
KEY PART NUMBER	U/M DESCRIPTION
100632-01-000	EA LEVELING SYSTEM-HYDRAULIC, HWH# AP7371
100533-04-000	EA BRACKETS-FRONT LEVELING JACK, HWH# AP7392
190994- 05-000	EA BRACKETS-REAR LEVELING JACKS, HWH# AP6656
10.3505-02-000	EA BRACKET-PUMP, LEVELING JACK, HWT1 P6282
10 6536-03-000	FA HOSE KIT-LEVELING JACKS, HWH# AP7374
098808 -01 -00 0	A SPACER-PEDESTAL, DRIVER
	HYDRAULIC LEVELING JACKS OPTKY 12.84H - FORD
KEY PART NUMBER	U/M DESCRIPTION
100532-01-000	EA LEVELING SYSTEM-HYDFIAULIC, HWH# AP7371
098808-01-000	EA SPACER-PEDESTAL, DRIVER
100633-02-000	EA BRACKETS-FRONT LEVELING JACK, HWHIII AP7390
100634-08-000	EA BRACKETS-REAR LEVELING JACKS, HWH# AP8957
160635-02-000	EA BRACKET-PUMP, LEVELING JACK, HWH P8282
100536-03-000	EA HOSE KIT-LEVELING JACKS, HWHIII AP7374
	MANUAL LEVELING JACKS OPTION LIGHT
KEY PART NUMBER	U/M DESCRIPTION
099025-01-000	EA STABILIZER-JACK, PASSENGER
099025-02-000	EA STABILIZER-JACK, DRIVER
099116-01-000	EA BRACKET-STABILIZER JACK, W/2 SQUARE TUBES
099641-02-000	EA BRACKET-JACK, REAR
099842-01-000	EA BRACKET-JACK, W/ANGLE BRACE
099642-02-000	EA BRACKET-JACK, FRONT
	• •

CHASSIS GROUP CONTINUED

GLINERATOR OPTION LOSJ - 5,000 WATT - EXPORT

			GENERATOR OF HOR EDGS - SHOW WATT - EXPORT		
KEY	PART NUMBER	U/M	DESCRIPTION	196 INNEBA	.GO
	007125-03-000		CLAMP-MUFFLER - 1.5" DIA	TABLE OF CONT	ENITO
	007125-04-000		CLAMP-MUFFLER, 1.1° DIA	TABLE OF CONT	EN19
	008289-01-000		BOX-ELECTRIC, STEEL > 92" AND 3/4" KNOCKOUTS - 4" X 4"	· .	
	008294-01-000	EA	COVER-ELECTRICAL BOX, STEEL/BLANK - 4" X 4" - GRAY		A-01 - A-02
	079654-05-000		PIPE-EXHAUST, ANGLED - VI/FLANGE - EMERALD - ONAN 154-2539	ABBREVIATIONS	A-03
	100975-04-000		GEHERATOR-SKW, EMERALD, ONAN NHE/FN29237G		A-04 - A-06
	077353-09-000		SHROUD-INSTRUMENT CLUSTER, BACK SHIELD - PLASTIC - BLACK	WCN28RT	A-07 - G-10
			NOT USED AFTER 7-01-90	WCN32RQ	G-11 - L-20
	083152-01-000	EA	FROM: 00-00-00 THRU; 07-01-90 PIPE-EXHAUS', GENERATOR - ONAN - 1,3"OD X 33,3" X 27,7"		
•	083152-03-000				
	083152-08-000		PIPE-EXHAUST, GENERATOR - 1.37"OD X 4.92" X 11.8"		
	093590-04-000		PIPE-EXHAUST, GENERATOR - ONAN - 1.3° OD X 4.8° X 55.1° MUFFLER-GENERATOR		
	008064-01-000		CORD-POWER, 10/3 WIRE - 30 //AP - 25'		
	000G11-08-08B		SCREW, 8-18 X 1/2 PPH ZN		
	000G11-10-16B	EA	SCREW, 10-16 X 1 - PPH ZN		
	000G87-10-12B	EA	SCRIEW, 10-16 X 1 - PPH ZN SCRIEW, 10-12 X 3/4 - PPH ZN		
•	000307-10-125		WIRE-12/2, ROMEX - W/GROUND		
	008311-01-000		CONNECTOR-WIRE NUT, INSULATED - RED		
	008314-01-000		CONNECTOR-WIRE NOT, INSULATED - NED		
	008328-01-000		TERMINAL-RING, 12/10 WIRE - #10 STUD FIT	,	
	008331-01-0()0		TERMINAL-RING, TONGUE - #4 WIRE - 3/8" STUD - COPPER		
	008353-01-000		CONNECTOR-CABLE CLAMPING, 3/8"		
	908355-01-000		CONNECTOR-CABLE CLAMPING, 3/4"		
	008358-01-000		CONNECTOR-PLASTIC, 3/8" AVG		
	024924-02-000		RECEPTACLE-POWER CORD, W/PARTIAL PLATE		
	041953-01-000		CONDUIT-CONVOLUTE SLIT .50ID		
	069238-01-000		COVER-ELECTRICAL BOX, WHOLE - 4" X 4" - GRAY		
	000200-01-000		USED WITH 30 OR 50 AMP RECEPTACLE		
	073937-03-000	FA	SWITCH-ROTARY SELECTOR, 3 DECK - A/C - CA20-USA892	1991 WCN28RT I	NDEY
	073937-01-700	EA		IDDI WONDON	MAPY
	074890-01-000	ĒĀ		C 000 Pl 411	A
	074897-01-000		COVER-ELECTRIC BOX, 1 LARGE & 2 SMALL HOLES - 4" X 4"	FLOOR PLAN	A-07 - A-08
	091213-01-000		BOX-CIRCUIT BREAKER- W/KNOCKOUTS - 5.3" X 11.6" X 2.5"	ACCESSORIES	A-09 - A-24
	092615-01-000		CONVERTER-40 AMP, W/CHARGER - B-W 32400P	BATH	B-01 - B-04
	094809-01-000		LOAD CENTER-240 VOLT, 125 AMP	BEDROOM	B-05 - B-06
	094810-01-000		CIRCUIT BREAKER-DOUBLE 30 AMP, GE THOL2130	CHASSIS	B-09 - C-06
	094811-01-000		CIRCUIT BREAKER-DOUBLE 20 AMP, GE THOL2120	C C & PAD	C-07 - C-18
	000C26-04-10B		BOLT-HEX, SER FLG - 1/4-20 X 5/8 ZINC	DINETTE	C-19 - C-20
	000D14-05-00B		NUT-HEX, 5/16-18 - ZN 5	DRIVERS	C-21 - C-24
	000D39-04-00B		NUT-HEX, SER FLG LK 1/4 - 20 ZN	ELECTRICAL	D-01 - D-06
	000D39-05-00B	EA		EXTERIOR BODY	D-09 - D-18
	007131-01-000		HANGEF-TAILPIPE	GALLEY	D-19 - E-02
	024976-01-000		SWITCH GENERATOR, W/O CIRCUIT BOARD	HEATING & A/C	E-03 - E-06
	041480-01-000		CONNECTOR-STRAIGHT, 1/2" FLEX CONDUIT	INTERIOR FINISH	E-09 - E-13
	088238-01-000	FA	COVER-A/C SELECTOR SWITCH FOR FRONT OR REAR	LABEL	E-14 - E-22
	031035-01-000		GAUGE-HOURMETER	LP LOUMOF	E-23
	077353-09-000		SHROUD INSTRUMENT PANEL CLUSTER, GENERATOR	LOUNGE	E-24 - F-01
	081087-01-000		LIGHT ASM-INDICATOR	SEALANTS & FASTENERS	F-02 - F-04
	097372-04-01A		SWITCH-MOMENTARY-OFF-MOMENTARY	WATER & SEWAGE	F-06 - F-11
				WINDOW, VENT AND	E 10 0 10

EXTERIOR DOOR

F-12 - G-10

CHASSIS GROUP CONTINUED LP GENERATOR OPTION L39L - EXPORT

KEY PART NUMBER UM DESCRIPTION 007125-03-000 EA CLAMP-MUFFLER - 1.5 DIA 007125-04-000 CLAMP-MUFFLEN, 1.1 DIA 008289-01-000 BOX-ELECTRIC, STEEL - 1/2 AND 3/4 KNOCKOUTS - 4 X 4 COVER-ELECTRICAL BOX, STEEL/BLANK - 4 "X 4 "- GRAY 008294-01-000 100974-05-000 GENERATOR-4.0 KW EMERALD PLUS, ONAH BGE-FN 083152-04-000 PIPE-EXHAUST, 1.3 "OD X 4.9 " TO BEND X 18.9 " TO END 093511-01-000 GENERATOR-VAPOR KIT, LP 093590-02-000 MUFFLER-GENERATOR 008054-02-000 CORD-POWER, 10-3 - 30AMP - 33' 008028-01-000 WIRE-12/2, ROMEX - W/GROUND 006312-01-000 CONNECTOR-WIRE NUT, INSULATED - BLUE 008314-01-000 CONNECTOR-WIRE NUT, INSULATED - GRAY 008328-01-000 TERMINAL-RING, 12/10 WIRE - #10 STUD FIT 006331-01-000 TERMINAL-RING, TONGUE - #4 WIRE - 3/8 * STUD - COPPER 008355-01-000 CONNECTOR-CABLE CLAMPING, 3/4 008356-01-000 CONNECTOR-PLASTIC, 3/8 AVG EA 010497-01-000 CLAMP-CLOSED, 5/8 1D 024924-02-000 RECEPTACLE-POWER CORD, W/PARTIAL PLATE CONDUIT-CONVOLUTED SLIT, .5 "ID 0411111101-000 06 178, 411-000 EA CONVERTER-40 AMP, W/CHARGER - TRIAD TU-740-2 FROM: 00-00-00 THRU: 07-29-90 E/. COVER-ELECTRICAL BOX, W/HOLE - 4 "X 4 "- GRAY 069238-01-000 USED WITH 30 OR 50 AMP RECEPTACLE 063209-02-000 **CIRCUIT BREAKER-15/15AMP, 120V - BW H-15/15** 083209-04-000 EA CIRCUIT BREAKER-30A, 120V - BW L-30 FROM: 05-29-90 THRU: 99-99-99 083209-05-000 EA CIRCUIT BREAKER-20A, 120V - BW J-20 083209-08-000 EA CIRCUIT BREAKER-30/15 AMP, 120V - BW D-30/15 FROM: 00-00-00 THRU: 05-28-90 EA BOX-CIRCUIT BREAKER- WIKNOCKOUTS - 5.3 *X 11.8 *X 2.5 * 091213-01-000 095721-03-1:00 EA LABEL-CONTROL CENTER, US FROM: 0G-00-00 THRU: 07-08-90 000C26-04-10B BOLT-HEX, SER FLG - 1/4-20 X 5/8 ZINC 000D14-05-00B NUT-HEX, 5/16-18 - 2N 5 000D39-04-00B NUT-HEX, SER FLG LK 1/4 - 20 ZN 000D39-05-00B EA NUT-HEX, SER FLG LK - 5/16 - 18 ZN 000G39-06-06B SCREW-SF/DR. 8-18 X 1/2 PPH ZN 007125-03-000 CLAMP-MUFFLER - 1.5 DIA 007131-01-000 HANGER-TAILPIPE EA 008311-01-000 CONNECTOR-WIRE NUT, INSULATED - RED EA

GROMMET-RUBBER, 2 * OD

023942-01-000

CHASSIS GROUP CONTINUED

4.5 KW KOHLER GENERATOR OPTION L350 - US & CANADIAN

	455 14	WANTED SENERALON OF HON ESSY - OD & CANADIAN		
KEY PART NUMBER	UM	DESCRIPTION	1991 WINNEBA	GO
007125-03-00 0		CLAMP-MUFFLER - 1.5 * DIA	TABLE OF CONT	ENTE
007125-04-000		CLAMP-MUFFLER, 1.1 "DIA	TABLE OF CONT	EN12
008289-01-000	EA	BOX-ELECTRIC, STEEL - 1/2 AND 3/4 KNOCKOUTS - 4 X 4	•	
0 06289-02-000	EA	BOX-ELECTRICAL, 4 "X 4 " - 1/2 "&3/4 "KNOCKOUTS - CANADIAN	INTRODUCTION	A-01 - A-02
00 629 4-01-000	EA	COVER-ELECTRICAL BOX. STEEL/BLANK - 4 * X 4 * - GRAY	ABBREVIATIONS	A-03
006294-02-000	EA	COVER-ELECTRICAL BOX, BLANK STEEL - 4 " X 4 " - CANADIAN	ALPHABETICAL INDEX	
083152-10-000	EA	COVER-ELECTRICAL BOX, BLANK STEEL - 4 " X 4 " - CANADIAN PIPE-EXHAUST, 1.3 "OD X 7.8 " TO BEND X 22 " TO END	WCN28RT	A-07 - G-10
0 9359 0-02-000	EA	MUFFLER-GENERATOR	WCN329G	G-11 - L-20
093740-01-000	EA	GENERATOR-KOHLER, 4500KW - 4.5CKM21		
008054-02-000	EA	CORD-POWER, 10-3 - 30AMP - 33"		
008052-01-000	EA	CORD-POWER, 10/3 - 30 AMP - 25' - CANADIAN		
008026 -01-000	FT	WIRE-12/2, ROMEX - W/GROUND		
0083 12-01-000	EA	CONNECTOR-WIRE NUT, INSULATED - BLUE		
008314-01-600		CONNECTOR-WIRE NUT, INSULATED - GRAY		
008328-01-000	EA	TERMINAL RING, 12/10 WIRE - #10 STUD FIT		
0083 31-01-000	EA	TERMINAL-RING, TONGUE - 1/4 WIRE - 3/8 "STUD - COPPER		
008355-01-000		CONNECTOR-CABLE CLAMPING, 3/4		
₩ 356- 01 -000	EA	CONNECTOR-PLASTIC, 3/8 * AVG		
010 497-01-000		CLAMP-CLOSED, 5/8 "ID		
024 924-02-000		RECEPTACLE-POWER CORD, W/PARTIAL PLATE		
041 953- 01 -00 0	FT	CONDUIT-CONVOLUTED SLIT, .5 'ID		
067762-01-000	EA	CONVERTER-40 AMP, W/CHARGER - TRIAD TU-740-2		
		FROM: 00-00-00 THRU: 07-29-00	•	
067762-02-000	EA	CONVERTER-40AMP, W/CHARGER - TRIAD TU-840-2 - CANADIAN		
		FROM: 00-00-00 THRU: 07-29-90		
069238-01-000	EA	COVER-ELECTRICAL BOX, W/HOLE - 4 * X 4 * - GRAY		
		USED WITH 30 OR 50 AMP RECEPTABLE		
083209-02-000		CIRCUIT BREAKER-15/15AMP, 120V - BW H-15/15		
063209-03-000	EA	CIRCUIT BREAKER-15/20AMP, 120V - BW - 0-15/20 - CANADIAN		
083209-04-000	EA	CIRCUIT BREAKER-30A, 120V - BW L-30	1991 WCN28RT (INDEX
*****		FROM: 05-29-90 THRU: 99-99-99		
083209-05-000	EA	CIRCUIT BREAKER-20A, 120V - BW J-20	FLOOR PLAN	A-07 - A-06
083209-06-000		CIRCUIT BREAKER-30/15 AMP, 120V - BW D-30/15	ACCESSORIES	A-09 - A-24
083210-02-000	EA	CIRCUIT BREAKER-GFI, 16A - 120V - BW U-15 - CANADIAN	BATH	B-01 - B-04
		FROM: 00-00-00 THRU: 06-28-90	BEDROOM	B-05 - B-06
091213-01-000	EY	BOX-CIRCUIT BREAKER- WKNOCKOUTS - 5.3 "X 11.5 "X 2.5 "	CHABSIS	B-09 - C-06
093257-01-000		BOX-ELECTRICAL, CIRCUIT BREAKER	C C & PAD	C-07 - C-16
096721-03-000	EA	LABEL-CONTROL CENTER, US	DINETTE	C-19 - C-20
202052 04 202		FROM: 00-00-00 THRU: 07-08-90	DRIVERS	C-21 - C-24
008353-01-000		CONNECTOR-CABLE CLAMPING, 3/8 CANADIAN	ELECTRICAL	D-01 - D-06
024976-01-000	EA	SWITCH-GENERATOR, WO CIRCUIT BOARD - CANADIAN	EXTERIOR BODY	D-09 - D-18
000C26-04-10B		BOLT-HEX, SER FLG - 1/4-20 X 5/8 ZINC	GALLEY	D-19 - E-02
000D14-05-00B		NUT-HEX, 5/16-18 - ZN 5	HEATING & A/C	E-03 - E-06
000039-04-00B		NUT-HEX, SER FLG LK 1/4 - 20 ZN	INTERIOR FINISH	E-09 - E-13
000D39-05-00B		NUT-HEX, SER FLG LK - 5/16 - 18 ZN	LABEL	E-14 - E-22
000G39-08-08B		SCREW-SF/DR, 6-18 X 1/2 PPH ZN	LP	E-23
007131-01-000		HANGER-TAILPIPE	LOUNGE	E-24 - F-01
006311-01-000	EA	CONNECTOR-WIRE NUT, INSULATED - RED	SEALANTS & FASTENERS	
			WATER & SEWAGE	F-05 - F-11
			WINDOW, VENT AND	

EXTERIOR DOOR

F-12 - G-10

4.5 KW KOHLER GENERATOR OPTION L350 - DIEBEL - US & CANADIAN

CHASSIS GROUP CONTINUED 3.5KW ONAN GENERATOR OPTION L383 - EXPORT

MAN DAGO ANDON		
KEY PART NUMBER		DESCRIPTION
045703-01-000	EA	HOSE-L/P, 3/8 "ID X 24 "US - 3/8 MPT X 1/2 F SWIVEL
045703-02-000		HOSE-LP, 3/8 "ID X 24 " - 3/8 "MPT X 1/2 "F SWIVEL - CANADA
065318-02-000		ELBOW-90 DEGREE, 3/8 MPT TO 3/8 FPT
078301-01-000		REGULATOR-TWO STAGE LPG, MARSHALL BRASS 260-60
081938-01-000		COVER-COMPARTMENT - LP REGULATOR - BLACK
007125-03-000		CLAMP-MUFFLER - 1.5 * DIA
007125-04-000		CLAMP-MUFFLER, 1.1 * DIA
008294-01-000		COVER-ELECTRICAL BOX, STEEL/BLANK -4 "X 4 "- GRAY
008294-02-000		COVER-ELECTRICAL BOX, BLANK STEEL - 4 "X 4 "- CANADIAN
083152-10-000		PIPE-EXHAUST, 1.3 OD X 7.8 TO BEND X 22 TO END
093590-02-000		MUFFLER-GENERATOR
093740-01-000 008064-02-000		GE#ERATOH-KOHLER, 4500KW - 4.5CKM21 おい名ひ そのWER, 10-3 - 30AMP - 33*
008062-01-000		COPD-POWER, 10/3 - 30 AMP - 25' - CANADIAN
008289-01-000		BOX-ELECTRIC, STEEL - 1/2 "AND 3/4 "KNOCKOUTS - 4 "X 4 "
008289-02-000		QOX-ELECTRICAL, 4 "X4 "- 1/2 "83/4 "KNOCKOUTS - CANADIAN
008312-91-000		CONNECTOR-WIRE NUT, INSULATED - BLUE
008317 01-000		CONNECTOR-WIRE NUT, INSULATED - GRAY
008376-04-000		TERMINAL-RING, 12/10 WIRE - #10 STUD FIT
008331-()1-000		TERMINAL-RING, TONGUE - #4 WIRE - 3/8 STUD - COPPER
008363-01-000		CONNECTOR-CABLE CLAMPING, 3/8 "- CANADIAN
008355-01-000		CONNECTOR-CABLE CLAMPING, 3/4
008356-01-000		CONNECTOR-PLASTIC, 3/8 *AVG
010497-01-000		CLAMP-CLOSED, 5/8 1/D
024924-02-000		RECEPTACLE-POWER CORD, W/PARTIAL PLATE
024976-01-000		SWITCH-GENERATOR, W/O CIRCUIT BOARD - CANADIAN
041953-01-000		CONDUIT-CONVOLUTED SLIT, ,5 "ID
067762-01-000		CONVERTER-40 AMP, W/CHARGER - TRIAD TU-740-2
		FROM: 00-00-00 THRU: 07-29-90
067762-02-000	EA	CONVERTER-40AMP, W/CHARGER - TRIAD TU-840-2 - CANADIAN
		FROM; 00 00-00 THRU: 07-29-90
0 89 238-01-000	. EA	COVER-ELECTRICAL BOX, WHOLE - 4 "X 4 "- GRAY
		USED WITH 30 OR 50 AMP RECEPTACLE
083209- 02-000		CIRCUIT BREAKER-16/15AMP, 120V - BW H-15/15
083209-03-000		CIRCUIT BREAKER-15/20AMP, 120V - BW - 0-15/20
083209-04-000	EA	CIRCUIT BREAKER-30A, 120V - BW L-30
	_	FROM: 05-29-90 THRU: 09-99-99
083209-05-000		CIRCUIT BREAKER-20A, 120V - BW J-20
283209-08-000		CIRCUIT BREAKER-30/15 AMP, 120V - BW D-30/15
083210-02-000	EA	CIRCUIT BREAKER-GFI, 15A - 120V - BW U-15 - CANADIAN
		FROM: 00-00-00 THRU: 05-28-90
091213-01-000		BOX-CIRCUIT BREAKER- W/KNOCKOUTS - 5.3 "X 11.8 "X 2.5 "
093257-01-000		BOX-ELECTRICAL, CIRCUIT BREAKER - CANADIAN
095 721-05-000	FV	LABEL-CONTROL CENTER, US
000000 04 400		FROM: 00-00-00 THRU: 07-08-90
000C26-04-10B		BOLT-HEX, SER FLG - 1/4-20 X 5/8 ZINC
000D14-06-00B		NUT-HEX, 5/16-18 - ZN 5
000D39-04-00B		NUT-HEX, SER FLG LK 1/4 - 20 ZN
000D39-05-00B		NUT-HEX, SER FLG LK - 5/16 - 18 /N
000G39-08-08B		SCREW-SF/DR, 8-18 X 1/2 PPH ZN
007131-01-000		HANGER- (AILPIPE
008311-01-000	EA	CONNECTOR-WIRE NUT, INSULATED - RED

• •-		
KEY PART NUMBER	U/M	DESCRIPTION
007125-03-000	EA	CLAMP-MUFFLER - 1.5" DIA
007125-04-000	EA	CLAMP-MUFFLER, 1,1" DIA
008289-01-000	EA	
008294-01-000	EA	COVER-ELECTRICAL BOX, STEEL/BLANK - 4" X 4" - GRAY
100974-05-000	EA	GENERATOR-4.0 KW EMERALD PLUS, ONAN BGE-FN
083152-04-000	EA	
093590-02-000	EA	MUFFLER-GENERATOR
008054-01-000	EA	CORD-POWER, 10/3 WIRE - 30 AMP - 25'
008026-01-000	FT	WIRE-12/2, ROMEX - W/GROUND
00 8289 -01-000	EA	BOX-ELECTRIC, STEEL - 1/2" AND 3/4 " KNOCKOUTS - 4" X 4"
008311-01-000	EA	CONNECTOR-WIRE NUT, INSULATED - RED
008312-01-000	EA	CONNECTOR-WIRE NUT, INSULATED - BLUE
008314-01-000		CONNECTOR-WIRE NUT, INSULATED - GRAY
008328-01-000	EA	TERMINAL-RING, 12/10 WIRE - #10 STUD FIT
008331-01-000	EA	TERMINAL-RING, TONGUE - #4 WIRE - 3'3" BTUD - COPPER
008353-01-000		CONNECTOR-CABLE CLAMPING, 3/8"
008355-01-000	EA	
006356- 01 -00 0	EA	= = · = · = · · = · · = · · = · · = · · = ·
010497-01-000	EA	CLAMP-CLOSED, 5/81D
01 6604-01-00 0	EA	
024924-02-000	EA	
041963-01-000	Fī	CONDUIT-CONVOLUTED SLIT, .5 1D
092615-01-000	EA	CONVERTER-40 AMP, W/CHARGER - B-W 32400P
		FROM: 00-00-00 THRU; 05-28-90
067762-02-000	EA	CONVERTER-40AMP, W/CHARGER - TRIAD TU-840-2
		I'ROM: 05-29-90 THRU: 07-29-90
069238-01-000	EA	COVER-ELECTRICAL BOX, W/HOLE - 4" X 4" - GRAY
		USED WITH 30 OR 50 AMP RECEPTACLE
073937-03-000		SWITCH-ROTARY SELECTOR - 3 DECK - A/C - TK20-090804-001
073937-01-700		KNOB-ROTARY SWITCH, A/C SELECTOR - 145749
074829-01-000	EA	BOX-EXTENSION, STEEL - OPEN SIDES - 4" X 4" X 1 1/2"
074897-01-000	EA	COVER-ELECTRIC BOX, 1 LARGE & 2 SMALL HOLES - 4 * X 4 *
000204-01-000		COVER-ELECTRICAL BOX, STEEL/BLANK - 4" X 4" - GRAY
091213-01-000	EA	BOX-CIRCUIT BREAKER- W/KNOCKOUTS - 5.3" X 11.8" X 2.5"
000C26-04-10B		BOLT-HEX, SER FLG - 1/4-20 X 5/8 ZINC
000D14-05-00B		NUT-HEX, 5/18-18 - ZN 5
000D39-04-00B		NUT-HEX, BER FLG LK 1/4 - 20 ZN
000039-05-008		NUT-HEX, SER FLG LK - 5/16 - 18 ZN
000G39-08-06B		SCRIEN-SF/DR, 8-18 X 1/2 PPH ZN
007131-01-000	_	HANGER-TAILPIPE
024976-01-000	EA	SWITCH-GENERATOR, W/O CIRCUIT BOARD

1991 WINNEBAGO TABLE OF CONTENTS

TABLE OF CONTENTS							
INTRODUCTION ABBREVIATIONS ALPHABETICAL INDEX WUNZBRT WCN32RQ	A-01 - A-02 A-03 A-04 - A-08 A-07 - G-10 G-11 - L-20						
1991 WCN28FT I	NDEX						
FLOOR PLAN ACCESSORIES RATH BEDROOM CHASSIB C C & PAD DINETTE DRIVERS ELECTRICAL EXTERIOR BODY GALLEY HEATING & A/C INTERIOR FINISH LABEL LP LOUNGE SEALANTS & FASTENERS WATER & SEWAGE WINDOW, VENT AND EXTERIOR DOOR	A-07 - A-08 A-09 - A-24 B-01 - B-04 B-05 - B-08 B-09 - C-08 C-07 - C-18 C-19 - C-20 C-21 - C-24 D-01 - D-08 D-09 - D-18 D-19 - E-02 E-03 - E-08 E-09 - E-13 E-14 - E-22 E-23 E-24 - F-01 F-02 - F-04 F-06 - F-11						

4.0KW ONAN GENERATOR OPTION L39E - U.S. & CANADIAN

CHASSIS GROUP CONTINUED

4.0KW ONAN GENERATOR OPTION L39E - DIESEL - US & CANADIAN

Y	PART NUMBER		DESCRIPTION
	007125-03-000		CLAMP-MUFFLER - 1.5 " DIA
	007125-04-000		CLAMP-MUFFLER, 1.1 DIA
	008289-01-000		BOX-ELECTRIC, STEEL - 1/2 AND 3/4 KNOCKOUTS - 4 X 4
	008289-02-000		BOX-ELECTRICAL, 4 "X 4 "- 1/2 "83/4 "KNOCKOUTS - CANADIAN
	008294-01-000		COVER-ELECTRICAL BOX, STEEL/BLANK - 4 "X 4 " - GRAY
	008294-02-000		COVER-ELECTRICAL BOX, BLANK STEEL - 4 "X 4 "- CANADIAN
	079654-05-000		PIPE-EXHAUST, ANGLED - W/FLANGE - EMERALD - ONAN# 154-2539
	081364-03-000		MUFFLER-GENERATOR, ONAN
	083152-01-000		PIPE-EXHAUST, 1.3 "OD X 33.3 "TO BEND X 28.7 "TO END
	083152-08-000		PIPE-EXHAUST, 1.3 "OD X 4.9 "TO BENG X 55.1 "TO END
	100974-01-000		GENERATOR-4.0KW EMERALD PLUS, ONAN BGE-FA/28100G
	094059-01-000		SPACER-GENERATOR, ONAN
	055278-01-001		TUBING-STEEL, .75 " X 1.5 " X 288 "
	094857-02-000		TRAY-GENERATOR, 22.5 "X 30.4 "X 6.9 "
	094857-01-000		TRAY-GENERATOR, 22.5 "X 30.4 "X 6.9 "
	008054-02-000		CORD-POWER, 10-3 - 30AMP - 33
	008052-01-000		CORD-POWER, 10/3 - 30 AMP - 25' - CANADIAN
	008026-01-000		WIRE-12/2, ROMEX - W/GROUND
	008312-01-000		CONNECTOR-WIRE NUT, INSULATED - BLUE
	006314-01-000		CONNECTOR-WIRE NUT, INSULATED - GRAY
	008328-01-000		TERMINAL-RING, 12/10 WINE - #10 STUD FIT
	008331-01-000		TERMINAL-RING, TO FIGURE - 14 WIRE - 3/8 STUD - COPPER
	008366-01-000		CONNECTOR CABLE CLAMPING, 3/4
	008358-01-000		CONNECTOR-PLASTIC, S/B AVG
	010497-01-000		CLAMP-CLOSED, 5/8 1D
	024924-02-000		RECEPTACLE-POWER CORD, W/PARTIAL PLATE
	041953-01-000		CONDUIT-CONVOLUTED SLIT, 5 7D
	067762-01-000		CONVERTER-40 AMP, W/CHARGER - TRIAD TU-740-2
			FROM: 00-00-00 THRU: 07-29-90
	067762-02-000	EA	CONVERTER-40AMP, W/CHARGER - TRIAD TU-840-2 - CANADIAN
			FROM: 00-00-00 THRU: 07-29-90
	089238-01-000	EA	COVER-ELECTRICAL BOX, W/HOLE - 4 " X 4 " - GRAY
			USED WITH 30 OR 50 AMP RECEPTACLE
	083209-02-000	EA	CIRCUIT BREAKER-15/15AMP, 120V - BW H-15/15
	083209-03-000		CIRCUIT BREAKER-15/20AMP, 120V - BW - 0-15/20 - CANADIAN
	083209-04-009		CIRCUIT BREAKER-30A, 120V - BW L-30
	4		FROM: 05-29-90 THRU: 99-99-99
	0832.09-05-000	EA	CIRCUIT BREAKER-20A, 120V - BW J-20
	083209-08-000		CIRCUIT BREAKER-30/15 AMP, 120V - BW D-30/15
	083210-02-000		CIRCUIT BREAKER-GFI, 15A - 120V - BW U-15 - CANADIAN
			FROM: 00-00-00 THRU: 05-28-90
	091213-01-000	EA	BOX-CIRCUIT BREAKER- W/KNOCKOUTS - 5.3 "X 11.8 " X 2.5 "
	093257-01-000		BOX-ELECTRICAL, CIRCUIT BREAKER - CANADIAN
	095721-03-000		LABEL-CONTROL CENTER, US
			FROM: 00-00-00 THRU: 07-08-90
	000C26-04-10B	EA	BOLT-HEX, SER FLG - 1/4-20 X 5/8 ZINC
	000D14-05-00B		NUT-HEX, 5/16-18 - ZN 5
	000D39-04-00B	EA	NUT-HEX, SER FLG LK 1/4 - 20 ZN
	000D39-05-00B	EA	NUT-HEX, SER FLG LK - 5/16 - 18 ZN
	000G39-08-08B		SCREW-SF/DR, 8-18 X 1/2 PPH ZN
	007131-01-000	ĒΑ	HANGER-TAILPIPE
	008311-01-000	EA	CONNECTOR-WIRE NUT, INSULATED - RED
	008353-01-000		CONNECTOR-CABLE CLAMPING, 3/8 *- CANADIAN
	024976-01-000	EA	SWITCH-GENERATOR, W/O CIRCUIT BOARD

KEY PART NUMBER	U/M	DESCRIPTION
045703-01-000	EA	HOSE-L/P, 3/8 "ID X 24 "US - 3/8 MPT X 1/2 F SWIVEL
045703-02-000		HOSE-LP, 3/8 "1D X 24 " - 3/8 "MPT X 1/2 "F SWIVEL - CANADA
065318-02-000		ELBOW-90 DEGREE, 3/8 * MPT TO 3/8 * FPT
076301-01-000		REGULATOR-TWO STAGE LPG, MARSHALL BRASS 260-00
081938-01-000		COVER-COMPARTMENT - LP REGULATOR - BLACK
007125-03-000		CLAMP-MUFFLER - 1.5 "DIA
007125-04-000		CLAMP-MUFFLER, 1.1 DIA
008289-01-000	EA	BOX-ELECTRIC, STEEL - 1/2 AND 3/4 KNOCKOUTS - 4 X 4
008289-02-000		BOX-ELECTRICAL, 4 "X 4 "- 1/2 "&3/4 "KNOCKOUTS - CANADIAN
008294-01-000		COVER-ELECTRICAL BOX, STEEL/BLANK - 4 "X 4 "- GRAY
008294-02-000		COVER-ELECTRICAL BOX, BLANK STEEL - 4 "X 4 "- CANADIAN
079654-05-000		PIPE-EXHAUST, ANGLED - W/FLANGE - EMERALD - ONANII 154-2539
081364-03-000		MUFFLER-GENERATOR, ONAN
083152-01-000		PIPE-EXHAUST, 1.3 "OD X 33.3 " TO BEND X 28.7 " TO END
083152-08-000		PIPE-EXHAUST, 1.3 "OD X 4.9 "TO BEND X 55.1 "TO END
100974-01-000	EA	GENERATOR-4.0KW EMERALD PLUS, ONAN BGE-FA/26100G
094059-01-000		SPACER-GENERATOR, ONAN
055278-01-001		TUBING-STEEL, .75 "X 1.5 "X 288 "
094657-02-000		TRAY-GENERATOR, 22,5 "X 30,4 "X 6,9 "W/ANGLE & NUTS
094857-01-000		TRAY-GENERATOR, 22.5 "X 30.4 "X 6.9 "
008064-02-000		a a francisco de caracter de c
006052-01-000		CORD-POWER, 10-3 - 30AMP - 331
008028-01-000		CORD-POWER, 10/3 - 30 AMP - 25' - CANADIAN
008312-01-000		WIRE-12/2, ROMEX - W/GROUND
		CONNECTOR-WIRE NUT, INSULATED - BLUE
008314-01-000		CONNECTOR-WIRE NUT, INSULATED - GRAY
008328-01-000		TERMINAL-RING, 12/10 WIRE - #10 STUD FIT
C08331-01-000		TERMINAL-RING, TONGUE - #4 WIRE - 3/8 "STUD - COPPER
008355-01-000		CONNECTOR-CABLE CLAMPING, 3/4
008356-01-000		CONNECTOR-PLASTIC, 3/8 TAVG
010497-01-00')		CLAMP-CLOSED, 5/8 TO
024924-02-000		RECEPTACLE-POWER CORD, W/PARTIAL PLATE
041953-01-000		CONDUIT-CONVOLUTED SLIT, .5 *1D
067762-01-000	FA	CONVERTER-40 AMP, W/CHARGER - TRIAD TU-740-2
		FROM: 00-00-00 THRU: 07-29-90
067762-02-000	EA	CONVERTER-40AMP, W/CHARGER - TRIAD TU-840-2 - CANADIAN
		FROM: 00-00-00 THRU: 07-29-90
069238-01-000	EA	COVER-ELECTRICAL BOX, WHOLE - 4 "X 4 "- GRAY
		USED WITH 30 OR 50 AMP RECEPTACLE
083209-02-000		CIRCUIT BREAKER-15/15AMP, 120V - BW H-16/15
083209- 03 -0 00		CIRCUIT BREAKER-15/20AMP, 120V - BW - 0-15/20
083209-04-000	EA	CIRCUIT BREAKER-30A, 120V - BW L-30
**		FROM: 05-29-90 THRU: 99-99-99
083209-05-000		CIRCUIT BREAKER-20A, 120V - BW J-20
083209-06-00 0		CIRCUIT BREAKER-30/15 AMP, 120V - BW D-30/15
063210-02-000	EA	CIRCUIT BREAKER-GFI, 15A - 120V - BW U-15 - CANADIAN
		FROM: 00-00-00 THRU: 05-28-90
091213-01-000	EA	BOX-CIRCUIT BREAKER- W/KNOCKOUTS - 5.3 *X 11.8 *X 2.5 *
093257-01-000	EA	BOX-ELECTRICAL, CIRCUIT BREAKER - CANADIAN
095721-03-000	EA	LABEL-CONTROL CENTER, US
		FROM: 00-00-00 THRU: 07-08-90
000C26-04-10B	FA	BOLT-HEX, SER FLG - 1/4-20 X 5/8 ZINC
000D14-05-00B		NUT-HEX, 5/16-18 - ZN 5
000D39-04-00B		NUT-HEX, SER FLG LK 1/4 - 20 ZN
000D39-05-06R		NUT-HEX, SER FLG LK - 5/16 - 18 ZN
000G39-08-08B		SCREW-SF/DH, 6-18 X 1/2 PPH ZN
007125-03-000		CLAMP-MUFFLER - 1.5 DIA
007131-01-000		HANGER-TAILPIPE
008311-01-000		CONNECTOR-WIRE NUT, INSULATED - RED
008350-01-000		CONNECTOR-CABLE CLAMPING, 3/8 " - CANADIAN
024976-01-000		SWITCH-GENERATOR, W/O CIRCUIT BOARD
	- `	

1991 WINNEE AGO TABLE OF CONTENTS

WCN32RQ

INTRODUCTION A-01 - A-02 A-03 A-04 - A-06 **ABBREVIATIONS** ALPHABETICAL INDEX WCN28RT

A-07 - G-10

G-11 - L-20

FLOOR PLAN	A-07 - A-08
ACCES9ORIES	A-09 - A-24
BATH	B-01 - B-04
BEDROOM	B-05 - B-08
CHASSIS	B-09 · C-06
C C & PAD	C-07 - C-16
DINETTE	C-19 - C-20
DRIVERS	C-21 - C-24
ELECTRICAL	D-01 - D-01
EXTERIOR BODY	D-00 - D-10
GALLEY	D-19 - E-03
HEATING & A/C	E-03 · E-04
INTERIOR FINISH	E-09 - E-13
LABEL	E-14 - E-2
LP	E-25
	
LOUNGE	E-24 - F-01
SEALANTS & FASTENERS	F-02 - F-04
WATER & SEWAGE	F-06 - F-11
WINDOW, VENT AND	•
EXTERIOR DOOR	F-12 - G-10

4.0 KW ONAN GENERATOR OPTION L39F - JAPAN

KEY PART NUMBER	UM	DESCRIPTION
008054-02-000	EA	CORD-POWER, 10-3 - 30AMP - 33'
008026-01-000	FT	WIRE-12/2, ROMEX - W/GROUND
006269 -01-000	EA	BOX-ELECTRIC, STEEL - 1/2 * AND 3/4 * KNOCKOUTS - 4 * X 4 *
008312-01-000	EA	CONNECTOR-WIRE NUT, INSULATED - BLUE
008314-01-000	EA	CONNECTOR-WIRE NUT, INSULATED - GRAY
008328-01-000		TERMINAL-RING, 12/10 WIRE - #10 STUD FIT
008331-01-000	EA	TERMINAL-RING, TONGUE - #4 WIRE - 3/8 " STUD - COPPER
008355-01-000		CONNECTOR-CABLE CLAMPING, 3/4 "
006366-01-000		CONNECTOR-PLASTIC, 3/8 * AVG
010497-01-000		CI AMP-CLOSED, 5/8 11D
024024-02-000		RECEPTACLE-POWER CORD, W/PARTIAL PLATE
041963-01-000		CCADUIT-CONVOLUTED SLIT, .5 *ID
092615-01-000	EA	CONVERTER-40 AMP, W/CHARGER - B-W 32400P
22		FROM: 00-00-00 THRU: 05-28-90
087782-01-000	EA	CONVERTER-40 AMP, W/CHARGER - TRIAD TU-740-2
000000 01 000		FROM: 05-29-90 THHU: 07-29-90
089238-01-000	EA	COVER-ELECTRICAL BOX, WHOLE - 4" X 4" - GRAY
082220 02 000	6	USED WITH 30 OR 50 AMP RECEPTACLE
083209-02-000 083209-04-000		CIRCUIT BREAKER-15/15AMP, 120V - BW H-15/15 CIRCUIT BREAKER-30A, 120V - BW L-30
003200-04-000		FROM: 05-29-90 THRU: 99-99-99
083209-05-000	E.A.	CIRCUIT BREAKER-20A, 120V - BW J-20
083209-08-000	FA	CIRCUIT BREAKER-30/15 AMP, 120V - BW D-30/15
		FROM: 00-00-00 THRU: 05-28-20
091213-01-000	EA	BOX-CIRCUIT BREAKER- W/KNOCKOUTS - 5,3 "X 11.8 "X 2,5 "
095721-03-000		LABEL-CONTROL CENTER, US
-		FROM: 00-00-00 THRU: 07-01)-90
007125-03-000	EA	CLAMP-MUFFLER - 1.5 DIA
007126-04-000	EA	CLAMP-MUFFLER, 1.1 DIA
008294 -01-000	EA	COVER-ELECTRICAL BOX, STEEL/BLANK - 4 X 4 GRAY
0 79654 -05-000	EA	PIPE-EXHAUST, ANGLED - W/FLANGE - EMERALD - ONAN# 154-27/38
081364-03-000		MUFFLER-GENERATOR, ONAN
083152-06-000		PIPE-EXHAUST, 1.3 "OD X 4.9 " TO BEND X 48 " TO END
094059-01-000	EA	SPACER-GENERATOR, ONAN
066278-01-001	FT	TUBING-STEEL, .75 "X 1.5 "X 288 "
094857-02-000		TRAY-GENERATOR, 22.5 " X 30.4 " X 6.9 "
094867-01-000		TRAY-GENERATOR, 22.5 "X 30.4 "X 6.9 "
000028-04-108		BOLT-HEX, SER FLG - 1/4-20 X 5/8 ZINC
000D14-06-00B		NUT-HEX, 5/16-18 - ZN 5
000D39-04-00B 000D39-06-00B	EA	NUT-HEX, SER FLG LK 1/4 - 20 ZN
000G39-08-08B		NUT-HEX, SER FLG LK - 5/18 - 18 ZN SCREW-SF/DR, 8-18 X 1/2 PPH ZN
007131-01-000		HANGER-TAILPIPE
008311-01-000		CONNECTOR-WIRE NUT, INSULATED - RED
024978-01-000		SWITCH-GENERATOR, W/O CIRCUIT BOARD
254510-01-000	E-7	STITUTE SEITENATUR, THE SIRVEIT BOARD

CHASSIS GROUP CONTINUED

DIESEL EXPORT OPTION LOSM

			DIESEL EXPONT OPTION COM		
KEY	PART NUMBER	UM	DESCRIPTION	1991 WINNEBA	GO
	072878-01-000	EA	INSULATION-SOUND SARRIER PAD, 29.25 * X 40.19 *	TABLE OF CONT	ENTE
	000D39-05-00B		NUT-HEX, SER FLG LK - 5/16 - 18 ZN	TABLE OF CONT	EN19
	007063-01-000			#ITPOSITION!	4.04 4.00
	082401-05-000			INTRODUCTION ABBREVIATIONS	A-01 - A-02
	062401-06-000			ALPHABETICAL INDEX	A-03 A-04 - A-06
	0/5467-01-000 088497-02-000		u	WCN28RT	A-07 - G-10
	079860-01-000			WCN32RQ	G-11 - L-20
	079661-01-000		VALVE-VENT, FUEL TANK - FORD# E7DZ-88593-A	WORDERG	Q-11- E-20
	086254-01-000		RETAINER-SENDER, FUEL		
	086255-01-000		GASKET-SENDER, FUEL		
	086486-02-000		STRAP-FUEL TANK, STEEL		
	(4 92352-03-000		TANK-FUEL, 60 GAL - 39.4 "X 27 "X 15.7 "		
	სეა:?¶-01-000		TERMINAL-RING, 16/14 WIRE - 3/8 "STUD		
	062033-02-000	EA	TERMINAL-PACK-CON, 16/1 ANV		
	082007-01-000		HOUSING-AUTO FUSE, NATURAL		
	093719-01-000		HOSE-OIL FULL, PREFORMED 90 DEGREE BEND		
	095189-01-000 095189-02-000		PIPE-EXHAUST, PASSENGER SIDE - 28.5 "LONG - 11.5 "TO BEND PIPE-EXHAUST, DRIVER SIDE - 28.5 "LONG - 11.5 "TO BEND		
	095523-02-000		BRACKET-EXHAUST, UPPER - STRAIGHT - WINUTS		
			DESEL CRUISE CONTROL		
v#\			- DECORPORT		
KB1	PART NUMBER		DESCRIPTION		
	102362-02-000 102362-01-701	EA	SPEED CONTROL-1991 CHEVY DIESEL, DANA 591.111020P		
	102362-01-707		REGULATOR-ELECTRONIC, DANA 57C-08X13-R MODULE-WIPER CONTROL, DANA 66D-00061		
	102362-01-707		HARNESS-PIVOT SW TO WIPER CONTROL, DANA 59C-02973		
	102362-01-70-		HARNESS-MAIN WIRING, DANA 500-02975		
	102362-01-707		SWITCH & LEVER-CONTROL, DANA 530-08X63-F	1991 WCN28RT	INDEX
	083212-01-705		RELEASE VALVE ONLY, DANA# 59C-02297		,
	094369-01-701		SWITCH & LEVER ASM, DANA# 58D-11118-F	FLOOR PLAN	A-07 - A-08
	094369-01-706		SERVO-DANA# 53D-11116-R	ACCESSORIES	A-09 - A-24
	094389-02-700		CABLE-SERVO, DIESEL - DANA# 50C-2262	BATH	B-01 - B-04
	094369-02-702		EXTENSION-WIRE HARNESS, DANAJ 59C-02279	BEDROOM	B-05 - B-06
	094863-01-704	FY	HOUSING-4 PIN, SPEED CONTROL - TOYOTA - DANA 59C-02291	CHASSIS	B-09 - C-06
			DIESEL ENGINE OPTION LISH - US & EXPORT	C C & PAD	C-07 - C-16
	•		DESEL ENGINE OF ION LISH - US & EXPORT	DINETTE	C-19 - C-20 C-21 - C-24
KE	Y PART NUMBER	110	I DESCRIPTION	DRIVERS ELECTRICAL	D-01 - D-08
N.E.	072878-01-000			EXTERIOR BODY	D-09 - D-18
	079880-01-000		INSULATION-SOUND BARRIER PAD, 29.25 * X 40.19 ** GROMMET-SEAL, VALVE - FUEL - FORD# E1FZ-9B078-B	GALLEY	D-19 - E-02
	079661-01-000		VALVE-VENT, FUEL TANK - FORD# E7DZ-9N563-A	HEATING & A/C	E-03 - E-06
	086254-01-000		RETAINER-SENDER, FUEL	INTERIOR FINISH	E-09 - E-13
	006255-01-000		GASKET-SENDER, FUEL	LABEL	E-14 - E-22
	086486-02-000		STRAP-FUEL TANK, STEEL	LP	E.23
	092352-03-000		TANK-FUEL, 60 GAL - 39.4 "X 27 "X 15.7 "	LOUNGE	E-24 - F-07
	093719-01-000		HOSE-OIL ("IL, PREFORMED 90 DEGREE BEND	SEALANTS & FASTENERS	
	096189-01-000		PIPE-EXHAUST, PASSENGER SIDE - 26.5 "LONG - 11.5 "TO BEND	WATER & SEWAGE	F-05 - F-11
	095189-02-000		PIPE-EXHAUST, DRIVER SIDE - 28,5 "LONG - 11.5 "TO BEND	WINDOW, VENT AND EXTERIOR DOOR	F-12 - G-10
	095222-02-000		BRACKET-EXHAUST, UPPER - W/BEND & NUTS, CHEVY PROVIDED PRIOR TO 12-69	EXTERIOR DOOR	F-12 - G-10
	095223-01-000 095523-02-000		BRACKET-EXHAUST, LOWER - U SHAPED BRACKET-EXHAUST, UPPER - STRAIGHT - WINUTS		
	102362-02-000		SPEED CONTROL-1991 Ch.EVY DIESEL, DANA 59L111020P		
	102362-01-701		REGULATOR-ELECTRONIC, DANA 57C-08X13-R		
	102362-01-702		MODULE-WIPER CONTROL, DANA 66D-00061		
	102362-01-703		HARNESS-PIVOT SW TO WIPER CONTROL, DANA 59C-02973		
	102362-01-704		HARNESS-MAIN WIRING, DANA 50D-02975		
	102362-01-707	EA	SWITCH & LEVER-CONTROL, DANA 53D-08X63-F		
	083212-01-705	EA	RELEASE VALVE ONLY, DANA# 59C-02297		
	094369-01-701		SWITCH & LEVER ASM, DANA# 58D-11118-F		
	094369-01-706		SERVO-DANA# 53D-11116-R		
	094369-02-700		CABLE-SERVO, DIESEL - DANA# 59C-2262		
	094369-02-702		- FXTENSION-WIRE HARNESS, DANA# 59C-02279		
	094863-01-704		NOUSING-4 PIN, SPEED CONTROL - TOYOTA - DANA 59C-02291		

CHASSIS GROUP CONTINUED SPEED CONTROL

			OLED COMINAL
ΕY	PART NIMBER	11/24	DESCRIPTION
	094369-03-000		SPEED CONTROL-SMART STICK, EFI - GAS - DANA# 59L-11129B
	33-1000 00 000	5	USEL ON 1980 CHASSIS WITH IGNITION SWITCH IN DASH - IF
	,		IGNITION SWITCH IS ON STEERING COLUMN USE 102362-01-000
			FROM: 00-00-00 THRU: 04-04-91
	094369-01-702	ĒΑ	REGULATOR ASM-ELECTRONIC, DANA# 57C-08X12-R
	091900-01-702	EA	WIPER CONTROL MODULE-DANA# 66C-00061
	094369-01-706		SERVO-DANA# 53D-11116-R
	083211-01-703		SERVO CAELE ASM ONLY, DANA# 59C-U2538
	083212-01-704	E٩	STOP LAMPACYURE HELEASE SWITCH, DANA# 59C-02543
	069629-01-704	ΞA	SKINAL GENLAGE AM ASM, DANA# 59L-08X221P
	063212-04-701	EA	MAIR! WIRING A ANESS, DANA# 59D-02570
	094369-01-701	EΑ	SWITCH & LETTER ASM, DANA# 58D-11118-F
	094369-01-704	EA	HEADLIGHT VIEWMER MODULE ASM-DANA# 63C-00001
	059778- 01-710	EA	TESTER CRU(活在CONT.WAIARNESS, DANA# 56L-08X33-B
	069629-01-706	EΛ	
	094369-01-705	ΕA	VACUUM RESERVOIR DANA# 59C-02249
	063212-01-705		RELEASE VALVE ONLY, DANA# 59C-02297
	079972-01-707 102362-01-00	EA	EXTENSION HARNESS ASM-SIGNAL GENERATOR, DANA# 690-2378-1
	102302-014410	EA	
			USED ON 1991 CHASSIS WITH IGNITION SWITCH ON STEERING
			COLUMN, IF SWITCH IS ON DASH USE 094389-03-000
	102362-31-700	EA	FROM: 04-05-91 THRU: 99-99-99
	102362-01-701	EA	CABILE-SERVO, CABLE ONLY - DANA 59C-03001 REGULATOR-ELECTRONIC, DANA 57C-08X13-R
	102362-01-702	EA	MODULE-WIPER CONTROL, DANA 66D-00061
	102362-01-703	EA	THE E SEE THE ENTERINEE, MICHAEL COOL
	102362-01-704	EA	HARNESS-MAIN WRING, DANA 59D-02975
	102362-01-705	EA	
	102362-01-706		STUD-THROTTLE, DANA 59A-02979
	102362-01-707	EA	SWITCH & LEVER-CONTROL, DANA 53D-08X63-F
	094369-01-708	EA	SERVO-DANA# 53D-11116-R
	094863-01-704		HOUSING-4 PIN, SPEED CONTROL - TOYOTA - DANA 59C-02291
	094369-01-705	EA	VACUUM RESERVOIR-DANA# 59C-02249
			· · · · · · · · · · · · · · · · · · ·
		LUQ	WRENCH, MUD FLAP, DIRTGUARD, SPARE TIRE & PLATE
.			
T T	PART NUMBER		DESCRIPTION
	080206-01-000	۴	LUG WRENCH, 1.08X1.00
	080203-02-000 017516-01-000		LEVERAGE BAR-LUG WRENCH
	020187-03-000		FLAP-MUD, BLACK
	NOTE	EA	DIRT GUARD-STEEL, FOR MUDFLAP
	007324-04-000	EA	RIM PROVIDED BY CHASSIS SUPPLIER
	051377-01-000		TIRE-BR19.5 LRD, MICHELIN XZA STEM-VALVE
	095969 -02-000		PLATE-SPARE TIRE, 3.9 "X 5.9 "- W/STUD
	000000 02 000	5	LEVIE OLYUE LIUE' 2'a V 2'a . • M/2100
	•		PARKING BRAKE
Œ1	PART NUMBER		DESCRIPTION
	093074-01-000	EΑ	CABLE-PARK BRAKE, FOOT OPERATED
			FROM: 00-00-00 THRU: 04-04-91
	79363 1-01-000	EA	LEVER-PARK BHAKE, FOOT OPERATED
			CHEVY PROVIDED AUTOMATIC PARK BRAKE AFTER 5-13-90
			FROM: 00-00-00 THRU: 64-04-91
	093802-01-000	EA	BRACKET-BRAKE, PARK
			FROM: 00-00-00 THRU: 03-11-90
			BATTERY COMPONENTS
<u>-</u> د	J PASS IN		
LE '	Y PART NUMBER		DESCRIPTION
	090604-03-000	EA	TRAY-BATTERY, AUTO - W/TWO HEX NUTS - CHEVY
	051387-06-000	ΕĀ	BOLT-CARRIAGE, W/O HOLE - 5/16-18 X 9.5 ZN
	015365-01-000	EA	PIN-TIRE CARRIER, CADMIUM PLATED
	088751-01-000	Ε.	FROM: 07-02-90 THRU: 99-99-99
	0007511011000	гі	CABLE-BATTERY, 1/0 AWG, STRANDED, RED

CHASSIS GROUP CONTINUED FUEL SYSTEM

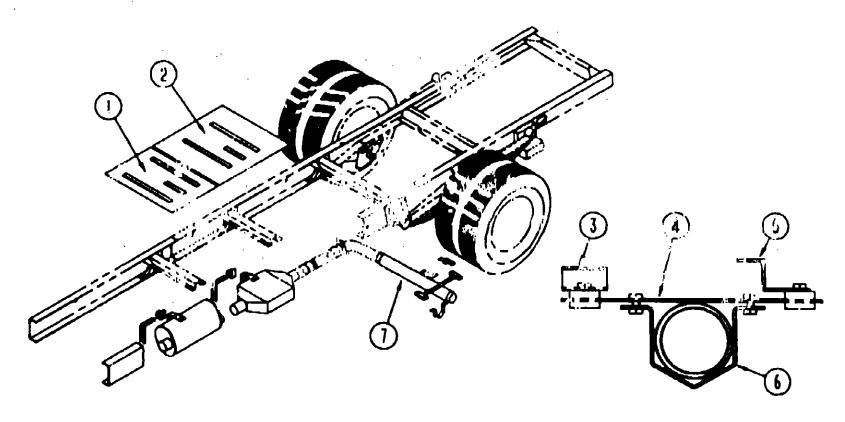
	FUEL SYSTEM		
KEY PART NUMBER	U/M DESCRIPTION	1991 WINNEB	NGC
007063-01-000	FT HOSE-GAS 1/4 *1D X 1/2 *OD		
066732-01-000	FT HOSE-FUEL FILL, .62 * ID	TABLE OF CONT	ren
080081-01-000	EA STRAP-MOUNTING, FUEL LINE - 2 " X 32 "	-	
070000 04 000	FROM: 01-09-91 THRU: 99-99-99	INTRODUCTION	A-0
079660-01-000 072447-04-000	EA GROMMET-SEAL, VALVE - FUEL - FORD# E1FZ-9B076-B	ABBREVIATIONS	
083578-01-000	EA SHROUD-FUEL FILL, UPPER EA BOOT-FUEL FILL	ALPHABETICAL INDEX	A-0
084235-01-000	FA SUPPORT DIANGE CHELEN LOCOT	WCN29RT	A-C
098803 -01-000	EA PIPE-FUEL FILL, 90 DEGREE BEND - 13.2 *- 1 3/4 * OD - STEEL	WCN32RQ	G-1
098806-01-000	EA PIPE-FILL VENT, 90 DEGREE BEND - 13.2 - 13/4 OD - STEEL		
098807-01-000	EA PIPE-FUEL FILL, 90 DEGREE BEND - 6. 13/4 100 5/ES		
	TRE		
PER MART MARTIN			
KEY PART NUMBER	U/M DESCRIPTION (1)		
(107324-04-000 051377-01-000	EA TIRE-8R19.5 LIND, MICHELIN XZA		
M04019-01-000	EA STEM-VALVE		
007063-01-000	EA WHEELWELL-BRIDGE, E-COATED FT HOSE-GAS 1/4*1D X 1/2*00		
040731-01-000	EA NIPPLE-INLET MANIFOLD, GM 3837094		
062401-03-000	EA CLAMP-HOSE WORMGEAR, .22"- 1"		
062401-06-000	EA CLAMP-HOSE, WORMGEAR 2"- 3"		
067797-01-000	FT SPACER-STRAP, W/FOAM ADHESIVE31" X 1.5" - NEOPRENE		
076785-02-000	EA ELBOW-BRASS, 90 DEGREE - 3/4" FPT X 3/4" MPT		
088753-01-000	FT TUBE-ALUMINIZED STEEL, 5/8" - 18 GAUGE		
•	ENTRY STEP BOX		
KEY PART NAMBER	U/M DESCRIPTION	4004 1440440000	
088412-02-000	EA TRIM-STEPBOX, ENTRY DOOR - TAN	1991 WCN28RT	!ND
088412-04-000	EA TRIM-STEPBOX, ENTRY DOOR - BEIGE		•
092893-02-01A M92065-01-000	EA LINER-STEP BOX, ENTRANCE DOOR - 5 "- BLACK	FLOOR PLAN	A-
088254-01-000	EA PANEL-ACCESS, STEP BOX - WHINGE	ACCESSORIES	AH
009063-01-000	EA CATCH-MAGNETIC, 1.8 "X.7" EA HINGE-CONTINUOUS, 1 1/2 " X 72 "	BATH	B-(
0.0000001.000	DA MINGE-CONTINUOUS, 1 1/2 A /2	BEDROOM CHASSIS	B⊣
	STEP WELL ACCESS PANEL	C C & PAD	B-
	ALTER MATERIAL PARTY	DINETIE	C-
KEY PART NUMBER	U/M DESCRIPTION	DRIVERS	Ç.
M92055-01-000	EA PANEL-ACCESS, STEP WELL - WITHINGE	ELECTRICAL	D-
099063-01-000	EA HINGE-CONTINUOUS, 1 1/2 * X 72 *	EXTERIOR BODY	D-
088254-01-000	EA CATCH-MAGNETIC, 1,8 -X.7 =	GALLEY	
	The state of the s	HEATING & A/C	D- E-
		INTERIOR FINISH	E-
	DRIVESHAFT	LABEL	E٠
. 1514 54 55 444 55		LP Lounge	_
KEY PART NUMBER	U/M DESCRIPTION	SEALANTS & FASTENERS	E-
074833-01-000	EA SPACER-BEARING, DRIVESHAFT5 "THICK	WATER & SEWAGE	F.
074833-02-000	EA SPACER-BEARING, DRIVESHAFT - 187 "THICK	WINDOW, VENT AND	, .
075302-12-000	EA DRIVESHAFT-YOKEM.SPLINE	EXTERIOR DOOR	F-
103913-01-000	FROM: 00-00-00 THRU: 04-04-91		•
103813-01-000	EA DRIVESHAFT-YOKE/M SPLINE		
	FROM: 04-05-91 THRU: 99-99-99 FRAME WELDMENT		
099009-01-000	EA SHIELD-HEAT, CONVERTER		
055278-01-001	FROM: 00-00-00 THRU: 06-10-90 FT TUBING-STEEL, .75 "X 1.5 "X 288 "		
M04019-01-000	EA BRIDGE-WHEELWELL, E-COATED		
093048-01-000	EA PLATE-SKID, REAR BUMPER - V SHAPE(

INTRODUCTION	A-01 - A-02
ABBREVIATIONS	A-03
ALPHABETICAL INDEX	A-04 - A-08
WCN29RT	A-07 - G-10
WCN32BO	C-11-1-20

NDEX

LOOK PLAN	A-07 - A-08
CCE88ORIES	A-09 - A-24
ATH	B-01 - B-04
EDROOM	B-05 - B-08
Hassis	B-09 - C-08
C & PAD	C-07 - C-18
NETIE	C-19 - C-20
RIVERS	C-21 - C-24
LECTRICAL	D-01 - D-08
XTERIOR BODY	D-09 - D-18
ALLEY	D-19 - E-02
EATING & A/C	E-03 - E-08
TERIOR FINISH	E-09 - E-13
ABEL	E-14 - E-22
P	
OUNGE	E-23
	E-24 - F-01
EALANTS & FASTENERS	
YATER & SEWAGE	F-05 - F-11
INDOW, VENT AND	
XTERIOR DOOR	F-12 - G-10

EXHAUST COMPONENTS

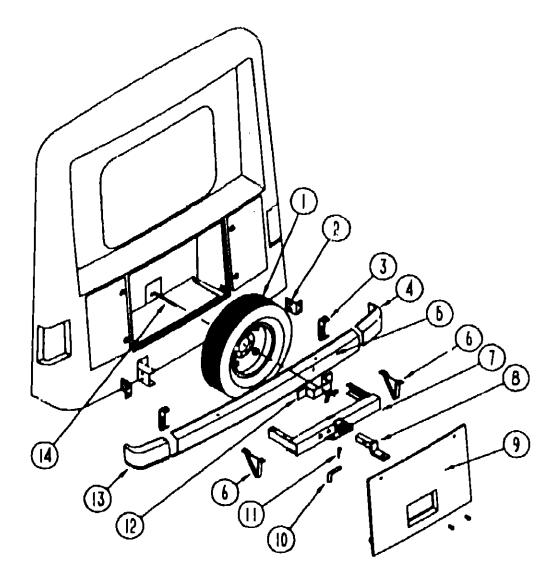


E! FAMI NOMER	OM DEDCIMINA
101544 01 000	EA SHIELD-HEAT, EXHAUST
101544 02 000	EA SHIELD-HEAT, EXHAUST
095523 04 000	EA BRACKET ASM-EXHAUST, UPPER
095523-03-000	EA BRACKET-EXHAUST, UPPER
095?22-02-000	EA BRACKET-EXHAUST, UPPER - W/BEND & NUTS - CHEVY PROVIDED PRIOR TO 12-89 FROM: 12-05-89 THRU: 99-99-99
U95223-02-000	EA BRACKET-EXHAUST, LOWER - STRAIGHT - WINUTS - CHEVY PROVIDED PRIOR TO 12-89 FRCM: 12-05-89 THRU: 99-99-99
098599-01-000	EA PIPE-EXHAUST
095190-01-000	EA HANGER-EXHAUST, 4" X 1.4" - CHEVY PROVIDED PRIOR TO 12-89 FROM: 12-05-89 THRU: 99-99-99
09/918-01-000	EA CLAMP-EXHAUST, 3 *- GUILLOTINE STYLE

1991 WINNEBAGO TABLE OF CONTENTS

	•
INTRODUCTION	A-01 - A-02
ABBREVIATIONS	A-03
ALPHABETICAL INDEX	A-04 - A-08
WCN28RT	A-07 - G-10
WCN02RQ	G-11 - L-(\).

FLOOR PLAN	A-07 - A-00
ACCE88ORIE8	A-09 - A-24
BATH	B-01 - B-04
BEDROOM	B-05 - B-08
C HASSIR	B-09 - C-06
C C & PAD	C-07 - C-18
DINETTE	C-19 - C-20
DRIVERS	C-21 - C-24
EI, ECTRICAL	D-01 - D-08
EXTERIOR BODY	D-09 - D-18
GALLEY	D-19 - E-02
HEATING & A/C	E-03 - E-08
INTERIOR FINISH	E-09 - E-13
LABEL	E-14 - E-22
LP	E-23
LOUNGE	F-24 - F-01
SEALANTS & FASTENERS	F-02 - F-04
WATER & BEWAGE	F-05 - F-11
WINDOW, VENT AND	
EXTERIOR COOR	F-12 - 13-10



REAP BUMPER, END CAP & TRAILER TOWING HOUSINGS

(EY	PART NUMBER	U/M	DESCRIPTION
	097744-02-000	EA	HOUSING-TRAILER PIN, 48"
	097746-01-000		HOUSING CAP-TRAILER PIN
	097745-02-000		HOUSING-RECEPTACLE, TRAILER - 48" WIRE LENGTH
ļ	007324-04-000		TIRE-8R19.5 LRD, MICHELIN XZA
Ì	051377-01-000		STEM-VALVE
1	M04019-01-000	EA	WHEELWELL-BRIDGE, E-COATED
2	076558-01-000	EA	
	076558-02-000	EA	SUPPORT-L ANGLE, BUMPER - DRIVER SIDE - 5" X 4.9"
3	077855-01-000	EA	
	005200-01-000	EA	BOLT-BUMPER, ROUND HEAD-SQUARE NECK- W/SST CAP 7/16-14 X 1 1/4
Ļ	092250-01-01A	EA	CAP-BUMPER END, REAR PASSENGER - PLASTIC - BEIGE
5	077851-08-000	EA	
5	093048-01-000	EA	PLATE-SKID, REAR BUMPER - V SHAPEL
7	077617-04-000	EA	HITCH-W/O DRAWBAR
В	077613-01-000	EA	DRAWBAR ONLY
9	092982-C1-Y10	EA	DOOR-SPARE TIRE, W/LOCKS - 26.8" X 41.3" - BEIGE
10	034512-01-000	EA	PIN-LOCKING, DRAWBAR
11	034513-01-000	EA	PIN-HITCH, 3/16" WIRE
12	077399 01 000	EA	RETAINER-SPARE TIRE
	064081-01-000		NUT-WING - SPARE TIRE
13	092250-02-01A	EA	CAP-BUMPER END, REAR DRIVER - PLASTIC - BEIGE
	097501-01-000	EA	BRACKET-BACKWALL, ANGLED 2.2" X 39" LONG
14	095969-02-000	EA	PLATE ASM-SPARE TIRE WITH RETAINING ROD

CHASSIS GROUP CONTINUED FRONT BUMPER & END CAP

	PART NUMBER		DESCRIPTION	1991 WINNEBA	GO	
	091994-01-02A EA BUMPER-FRONT, BEIGE 091994-01-01A EA BUMPER-FRONT, UNFINISHED		TABLE OF CONTENTS			
	005200-01-000	EA	BUMPER-FRONT, UNFINISHED BOLT-BUMPER, ROUND HEAD-BOUARE NECK- W/SST CAP 7/18-14 X 1 1/4	INDEE OF COM		
	077852-01-000	FA	BRACKET-BUMPER, FRONT - 2 PER COACH - BENT 2" X 8"	INTRODUCTION	A-01 - A-02	
	093514-01-000	EA	SUPPORT-BUMPER, FRONT - LANGLE - 4" X 7"	ABBREVIATIONS	A-03	
	061107-01-000	EA	BRACKET-BUMPER PIN, ANGLE 2.6" X 7.6" - METAL - BLACK	ALPHABETICAL INDEX	A-04 - A-06	
	091840-02-01A		CAP-BUMPER END, FRONT DRIVER - PLASTIC - BEIGE	WCN28RT	A-07 - G-10	
	091640-01-01A		CAP-BUMPER END, FRONT PASSENGER - PLASTIC - BEIGE	WCN32RQ	G-11 - L-20	
			PLASTIC WHEELWELL			
KEY	PART NUMBER		DESCRIPTION			
	095071-01-000	EA	WHEELWELL-PLASTIC			
			COMPARTMENTS AND PROP RODS			
	PART NUMBER		DESCRIPTION			
	092264-05-000	EA	COMPARTMENT, STORAGE/FURNACE - 52,6" X 24,3" - GALVANIZED			
	096361-01-000	EA	COMPARTMENT-STORAGE, 75.3" X 24.3" - GALVANIZED			
	098381-05-000	FY	COMPARTMENT-STORAGE, 37.2" X 24.3" - GALVANIZED			
	093636-06-000 093636-08-000	EA	COMPARTMENT-STORAGE, 41.7" X 19.9" - GALVANIZED			
	M03486-01-000		COMPARTMENT-STORAGE, 43.3" X 19.1" - GALVANIZED COMPARTMENT-STORAGE			
	092644-02-Y12	FA	PROP ROD-COMPARTMENT DOOR, W/SPRING & BRACKET			
	092489-01-000		SPRING-#020-050 COMP			
	092639-01-000		BRACKET-DOOR PROP			
	093061-01-02A		STRIKEH-DOOR, LUGGAGE, BLACK			
	079368-01-000		SEAL-ACCESS DOOR	4004 WOMODET	MARY	
	081113-01-000	EA	BUSHING-FLANGE, PLASTIC - WHITE	1991 WCN28RT	INDEX	
	08932 9 -01-000		CLIP-SPRING, 3/8"		•	
	008386-01-000		GROMMET-SNAP, 3/8"	FLOOR PLAN	A-07 - A-08	
	094376-02-000	EA	ROD-PROP, GENERATOR DOOR	ACCESSORIES	A-09 - A-24	
	094387-02-000		STRIKER-DOOR, GENERATOH	BATH	B-01 - B-04	
	093305-01-01A M03636-04-000		TRIM-EDGE, C-TYPE - WIRE CARRIER35" X .24" - VINYL	BEDROOM CHASSIS	B-05 - B-08	
	093834-04-000	EA	TRAY-COMPARTMENT, W/O HATCH - 63°	C C & PAD	B-09 - C-06 C-07 - C-18	
	099008-01-02A		COMPARTMENT-TANK, HOLDING - 63" X 27.8" - GALVANIZED	DMIETTE	C-19 - C-20	
	091255-02-000		HATCH-COMPARTMENT, SEWER HOSE SEAL-ADHESIVE BACKED FOAM, 1.5° X .18°	DRIVERS	C-10 - C-20 C-21 - C-24	
	094376-01-000		ROD-PROP, HOLDING TANK DOOR	ELECTRICAL	D-01 - D-08	
	00407007000	<u> </u>	HOD-FROT, HOLDING TAIM DOOR	EXTERIOR BODY	D-09 - D-18	
			EXTERIOR ACCESSORY PACKAGE OPTION L28E	GALLEY	D-19 - E-02	
			THE WASHINGT OF HOLD FOR	HEATING & A/C	E-03 - E-08	
KEY	PART NUMBER	U/M	DESCRIPTION	INTERIOR FINISH	E-09 - E-13	
	096765-01-000		RAIL-DRAWER	LABEL	E-14 - E-22	
				LP	E-23	
			MISCELLANEOUS COMPONENTS	LOUNGE SEALANTS & FASTENERS	E-24 - F-01 F-02 - F-04	
KEY	PART NUMBER	UN	DESCRIPTION	WATER & SEWAGE WINDOW, VENT AND	F-05 - F-11	
	010265-01-000	EA	ELBOW-BRASS, 90 DEGREE - 3/8 "F X 1/2 "FPT	EXTERIOR DOOR	F-12 - G-10	
	000E13-17-00B	EA	WASHER-FLARE, 3/8 "AR ZN	EXTERIOR BOOK	7-12 - 0-10	
	024:42-01-000		TEE-BARB, 3/16 *- PLASTIC			
	050007.04.000		FROM: 08-01-90 THRU: 99-99-99			
	050207-01-000	FY	TEE-BARB, 1/4 *- PLASTIC			
	075466-01-000	-	FROM: 06-08-90 THRU: 99-99-99			
	0754667-01-000		UNION-INVERTED FL TUBE, 1/4			
	088497-02-000		NUT-INVERTED FLARE, 1/4			
	084884-01-000		NUT-INVERTED FLARE, 1/4 * PLUG-BRASS, 3/8 *			
	071015-11-000		GROMMET-1.00 "ID,FITS .12 MATERIAL, RUBBER			
	-, 1010-11-000		CHOMMET I.W ID, FITS . 12 MATERIAL, RUDGEK			

CANADA EXPORT OPTION L265

W#W #A ==					
KEY PART NUMBER 100138-01-000	U/M DESCRIPTION EA MODULE DAYTHAE BUNDING LIGHT	KEY PART NUMBER	U/M DESCRIPTION	1991 WINNEBAGO	
100158-01-000	EA MODULE-DAYTIME RUNNING LIGHT	096808-01-000 100632-01-000	EA SPACER-PEDESTAL, DRIVER	TABLE OF CONTENTS	
100159-01-000	EA WIRE ABM-DAYTIME RUNNING LIGHTS EA WIRE ABM-DAYTIME RUNNING LIGHTS, W/FUSE	100532-01-000 100533-04-000	EA LEVELING SYSTEM-HYDRAULIC, HWHW AP7371	IABLE OF CONTENIS	
, ,	FROM: 00-00-00 THRU: 04-04-91	100534-05-000	EA BRACKETS-FRONT LEVELING JACK, HWHIII AP7392 EA BRACKETS-REAR LEVELING JACKS, HWHIII AP8858	INTRODUCTION A-01 -	A.02
0820 37-01-000	EA HOUSING-AUTO FUSE, NATURAL	100535-02-000	EA BRACKET-PUMP, LEVELING JACK, HWH P0282		A-03
100189-06-000	EA WIRE ASM-DAYTIME RUNNING LIGHTS, WIFUSE	100536-06-000	EA HOSE KIT-LEVELING JACKS, HWH# AP 7943	ALFHABETICAL INDEX A-01 -	
000000 00 000	FROM: 04-05-91 THRU: 99-99-09			WCN28FT A-07 -	
062036-02-00 0 L27E	EA TERMINAL-PACK-CON, 18/14 AWG		MANUAL LEVELING JACKS OPTION L64L	WCN32RQ G-11 -	L-20
100136-01-000	CANADIAN NATIONAL STANDARDS OPTION • CHEVY • GAS & DIESEL EA MODULE-DAYTIME RUNNING LIGHT	VEV BARTINGER	ilai percuption	·	
100158-01-000	EA WIRE ASM-DAYTIME RUNNING LIGHTS	KEY PART NUMBER 099025-01-000	U/M DESCRIPTION SA STABILIZED LACK PARGENCED		
100169-01-000	FA WIRE ASM-DAYTIME RUNNING LIGHTS, W/FUSE	099025-01-000 099025-02-000	EA STABILIZER-JACK, PASSENGER EA STABILIZER-JACK, DRIVER		
	FROM: 00-00-00 THRU: 04-04-91	099118-01-000	EA BRACKET-STABILIZER JACK, W/2 SQUARE TUBES		
062037-01-000	EA HOUSING-AUTO FUSE, NATURAL	099641-02-000	EA BRACKET-JACK, REAR		
100159-06-000	EA WIRE ASM-DAYTIME RUNNING LIGHTS, W/FUSE	099842-01-000	EA BRACKET-JACK, W/ANGLE BRACE		
062 036-02-000	FROM: 04-05-91 THRU: 99-99-99 EA TERMINAL-PACK-CON, 16/14 AWG	099642-02-00 0	EA BRACKE'T-JACK, FRONT		
	er remmaner wavedt, jorja Majo		TDAN ER TANNIG HAHANIGA		
	JETRIDE SUSPENSION OPTION LOC- PARK & LEVEL		TRAILER TOWING HOUSINGS		
UPU BARRAUMAN	•••• ••• ••• ••• ••• ••• ••• ••• ••• •	KEY PART NUMBER	U/M DESCRIPTION		ļ
KEY PART NUMBER	U/M DESCRIPTION :	097744-02-000	EA HOUSING-TRAILER PIN, 48 *		
000C12-04-12A 000C12-08-32B	EA BOLT-HEX,1/4·20X.75,PLAIN 5 EA BOLT-HEX-3/8-16X2LG,ZN 5	097746 -01-000	EA HOUSING CAP-TRAILER PIN		!
000C12-06-32B	EA BOLT-HEX-3/8-16X2.G, 2N 5 EA BOLT-HEX, 3/8-16X2.00 GD 8	097745-02-000	EA HOUSING-RECEPTACLE, TRAILER - 48 * WIRE LENGTH		!
000C26-05-20B	EA BOLT-HEX, SER FLG 5/16 - 18 X 1 1/4 ZINC		FAIGURE COMM INTERFER COMMISSION		
000D34-06-00B	EA NUT-HEX, LK - 3/8 - 16 GRADE C ZN - PREVAILING TORQUE		ENGINE COMPARTMENT COMPONENTS		
000E13-17-00B	EA WASHER-FLARE, 3/8 "AR ZN	KEY PART NUMBER	U/M DESCRIPTION		
071374-03-000	EA FITTING-BULKHEAD, 1/4 "X 1/4 "MNPT	093008-01-000	EA PANEL-COWL, DRIVEH - STEEL		
090436-03-000 090436-10-000	EA SPRING-LEAF, SEMI - JET# 361	093393-01-000	EA PANEL-COWL, PASSENGER SIDE - STEEL		_
090436 -11-000	EA MOUNT-SPRING/AXLE, LOWER DRIVER - JET# 373 EA MOUNT-SPRING/AXLE, LOWER PASSENGER - JET# 374	076310-01-000	EA BAFFLE-RADIATOR, .12 "X 15 "X 62 " - RUBBER	1991 WCN28RT INDEX	•
090436-12-000	EA U-BOLT-FOREWORD, STRAIGHT - 7/8 " - JET# 351	085000-01-000	EA SHIELD-A/C, 6.8 "X 3.1 "- STEEL		
090436-13-000	EA U-BOLT-REARWARD, BENT - 7/8 " - JET# 351-1	099100-01-000	EA CAP-BOTTLE, OVERFLOW - GM 14054390	FLOOR PLAN A-07 -	
090436-14-000	EA BAR-TRACK, W/PIVOT BOLTS & BRACKET - JET# 356-1	096630-01-000	FROM: 08-12-90 THRU: 99-99-99	ACCESSORIES A-09 - BATH B-01 -	
090436-16-000	EA BRACKET-BRAKE HOSE/AXLE MOUNT, P-30 CHASSIS - JET# 370	U900-30-U 1-000	EA BOTTLE-OVERFLOW, RADIATOR - GM 14042454	BATH B-01 - BEDROOM B-05 -	
090436-32-000	FROM: 00-00-00 THRU: 07-17-90 EA CONTROL-PARK/LEVEL, ELECTRIC - JET #60778		SUSPENSION SYSTEM		- C-06
050-30-32-000	FROM: 00-00-00 THRU: 09-17-90	,		C C & PAD C-07 -	- C-18
090436-34-000	EA WIRING-ELECTRONIC, JET #60712	KEY PART NUMBER	U/M DESCRIPTION		- C-20
090436-35-000	EA COMPRESSOR-TANK, W/O WIRING - JET# 60703	084086-01-000	EA AIRSPRING-BELLOWS, REAR AXLE - FIRESTONE# MHA224		- C-24
088753-01-000	FT TUBE-ALUMINIZED STEEL, 5/8 " - 18 GAUGE	084098-01-700	EA AIR BAG-ONLY, FIRESTONE# W21-760-0335		• D-08
091250-01-000	EA BUSHING-SWAY BAR, 1.25 *CUT - HELLWIGH PB 731	0 84086 -01-701	EA TUBING-DO'I 1/4 "X 18" - FIRESTONE# 21-0938		- D-18 - E-02
091250-02-000 091250-03-000	EA BUSHING-SWAY BAR, 1.25 "UNCUT - HELLWIG# PB 734 EA BUSHING-SWAY BAR, 1.75 "CUT - HELLWIG# PB 732	084086 -01-703 084086- 01-704	EA INFLATING VALVE-DOT 1/4 "TUBING, FIRESTONE# 21-0931	- 17	- E.02
03,230-00-000	En GOSTING-SWAT BAR, 1.75 CUT - MELLYNIGH PB /32	084086-01-705	EA ELBOW CONNECTOR, FIRESTONE# 21-0935 EA TUBING PROTECTORS, FIRESTONE# 21-0899	INTERIOR FINISH E-09	- E-13
	STAINLESS STEEL WHEEL LINERS OPTION 163K-19.5"	084086-01-706	EA BRACKET-UPPER TO FRAME, FIRESTONE# 21-0150	LABEL E-14 -	• E-22
; ;		0 84086- 01-707	EA BRACKET-LOWER, TOP - FIRESTONE# 21-1162	LOUNCE	E-23
KEY PART NUMBER	U/M DESCRIPTION	084086-01-708	EA AIRLINE SERVICE KIT, FIRESTONE# W21-760-2012		- F-01 - F-04
077030-02-000	EA EXTENSION-VALVE STEM, 1.25	084086-01-709	EA HEAT SHIELD, FIRESTONE# 21-1004		- F-04 - F-11
091209-01-000	EA LINER-WHEEL, SET OF 4 - 19.5 - GM - KAPER II	094096-01-710 084096-01-711	EA BOLT PACKAGE, FIRESTONE 2135823002 EA HEAT SHIELD-224 DOS SYSTEM, FIRESTONE 21-5042	WINDOW, VENT AND	
091209-01-700 091209-01-701	EA SIMULATOR-FRONT WHEEL EA-1	084086-01-712	EA BRACKET-LOWER DRIVERS 224DOS, FIRESTONE 21-5037		- G-10
091209-01-701 091209-01-702	EA SIMULATOR-REAR WHEEL EA=1 EA COVER-FRONT AXLE	064086-01-713	EA AXLE STRAP BRACKET, FIRESTONE 21-1163		!
091209-01-702	EA REAR AXLE COVER	084086- 01-714	EA AXLE STRAP BRACKET, FIRESTONE 21-5038		!
091209-01-704	EA COVER-LUG NUT	084006-03- 000	EA BRACKET-AXLE, P30 CHASSIS - FIRESTONE# W21-760-2044		!
095012-01-000	EA EXTENSION-VALVE STEM, DUAL WHEEL		FROM: (74-05-91 THRU: 99-99-99		ļ
	STABILIZER SHOCKS OPTION L64A(FRONT ONLY)		WHEEL COVERS		
KEY PART NUMBER	U/M DESCRIPTION	KEY PART NUMBER	U/M DESCRIPTION		
079942-01-000	EA SHOCK ABSORBER-STABILIZER, FRONT - 4-WAY SC3001	063181-03-700	EA COVER-WHEEL, 19.5 - 1 ONLY		
2,22,2 0, 000	- Checking of the Line of the Lead of the Land of the	083181-12-000	EA RETAINER-4/SET. 19.5 *- CHEVY - DEL-MET		•
					,

CHASSIS GROUP CONTINUED

HYDRAULIC LEVELING JACKS OPTION LEAH- CHEVY

STORAGE COMPARTMENTS & TRAYS

KEY PART NUMBER	U/M	DESCRIPTION
092252-01-000	EA	COMPARTMENT-SPARE TIRE
077384-01-000	EA	PLATE-PIN, LADDER - 1,8 "X 1,8 " - 4 SM HOLES-1 LRG HOLE
077385-01-000		PIN-PIVOT - FOR 077384-01-000
077 399 -01-000	EΑ	RETAINER-SPARE TIRE, 2 " X 7.9 " - HOLE IN MIDDLE
064061-01-000	EA	NUT-WING, 3/B "X 16 THREAD
096361-06-000	EA	COMPARTMENT-STORAGE, 39.6 "X 24.3 "- GALVANIZED
099122-01-000	EA	COMPARTMENT-STORAGE, 37.4 "X 15.8 " - GALVANIZED
093636-07-000	EA	
095389-01-000	EA	COMPARTMENT-STORAGE/FURNACE, 44.2 "X 19.6 "- GALVANIZED
093636-05-000	EA	COMPARTMENT-STORAGE, 19.1 " X 27.6 " - GALVANIZED
0 92644 -02-Y12	EA	PROP ROD-COMPARTMENT DOOR, W/SPRING & BRACKET
092469-01-000		SPRING-#020-000 COMP
092639-01-000	EA	BRACKET-DOOR PROP
03 9984 -01-000	EA	CAP-ROUND, VINYL - ,28 " ID X .62 " LONG - BLACK
093061-01-02A	EA	STRIKER-DOOR, LUGGAGE, BLACK
07 93 68-01-000	FT	SEAL-ACCESS DOOR
093895 -01-000		TRAY-BATTERY, W/GUIDE & LATCH STRIKE
07 4994 -01-000	EA	GUIDE-TRACK,BATTERY TRAY
051697-01 <i>-</i> 000	EA	
051387-08-000	EA	BOLT-CARRIAGE, W/O HOLE - 5/18-18 X 9,5 ZN
0 66233- 01-000		STUD-ISOLATED, 3/8 "X 7/8 "LONG
093718-01-000	EA	
015365-01-000	EΑ	
M03636-06-000	EA	The state of the s
•		FROM: 00-00-00 THRU: 10-21-90
M03636-08-000	EA	TRAY-COMPARTMENT, W/O HATCH - 63 * WIDE
<u> </u>		FROM: 10-22-90 THRU: 99-99-99
090604-03-000		TRAY-BATTERY, AUTO - W/TWO HEX NUTS
089329-01-000	EA	
008386-01-000	EA	
094376-02-000	EA	ROD-PROP, GENERATOR DOOR
094387-02-000	EA	STRIKER-DOOR, GENERATOR
094798-01-000	EA	
069726-02-000	EA	
093305-01-01A	FT	TRIM-EDGE, C-TYPE - WIRE CARRIER35 " X .24 " - VINYL

CHASSIS GROUP CONTINUED ELECTRIC ENTRY STEP

KEY	PART NUMBER	U/M	DESCRIPTION
	094707-01-01A	EA	STEP-DOUBLE, ENTRANCE - ELECTRIC
	094707-01-700		CONTROL UNIT, KWIKEE 8310
	, , ,	•	FROM; 00-00-00 THRU; 03-15-01
	094707-02-705	EΑ	CONTROL UNIT, (ORANGE) - KWIKEE 9513
			FROM; 03-16-91 THRU; 99-99-99
	068746-01-701	EA	MOTOR-ALL MODELS, KWIKEE 9035
			FROM: 00-00-00 THRU: 03-15-91
	094707-02-700	EA	MOTOR REPLACEMENT KIT - MODELS 32 & 28 - KWIKEE 9520
			FROM: 03-18-91 THRU: 99-99-99
	094 707-02-704	EA	CONNECTOR KIT-MOTOR, KWIKEE 9637
			FROM: 03-16-91 THRU; 99-99-99
	091201-01-700	EA	LINKAGE ASSEMBLY, KWIKEE 8289
			FROM: 00-00-00 THRU: 03-15-91
	0 94 707-02-701	EA	LINKAGE ASM - MODEL 32 - KWIKEE 9623
			FROM: 03-16-91 THRU: 90-99-99
	088748 -01-702	EA	GEAR-ALL MODELS, KWIKEE 9038
			FROM; 00-00-00 THRU: 03-15-91
	094 707-02-702	EA	GEAR KIT - KWIKEE, 9525
			FROM: 03-16-91 THRU: 99-99-99
	0 94 707-02-703	EA	PARTS KIT, (BEARINGS & PINS) - KWIKEE 9530
			FROM: 03-16-91 THRU; 99-99-99
	068746-01-703	EA	
	088746-01-705	EA	
	088746-01-706	EA	
	0 94 707-01-701	EA	SWITCH-DOOR JAMB, PLASTIC - KWIKEE - 9310

1991 WINNEBAGO TABLE OF CONTENTS

INTRODUCTION ABBREVIATIONS	A-01 · A-02 A-03
ALPHABETICAL INDEX	A-04 - A-08
WCN28RT	A-07 - G-10
WCN32RQ	G-11 - L-20

EXTERIOR BODY GALLEY HEATING & A/C INTERIOR FINISH LABEL LP LOUNGE SEALANTS & FASTENERS WATER & SEWAGE D-09 - D-18 D-09 - D-18 E-02 - E-03 - E-08 E-09 - E-13 E-14 - E-22 E-23 E-24 - F-01 F-05 - F-11	FLOOR PLAN ACCESSORIES BATH BEDROOM CHASSIS C C & PAD DINETTE DRIVERS ELECTRICAL	A-07 - A-08 A-09 - A-24 B-01 - B-04 B-05 - B-08 B-09 - C-06 C-07 - C-18 C-19 - C-20 C-21 - C-24 D-01 - D-08
EXTERIOR BODY GALLEY HEATING & A/C INTERIOR FINISH LABEL LP LOUNGE SEALANTS & FASTENERS D-09 - D-18 E-02 - E-02 E-03 - E-08 E-14 - E-22 E-23 E-24 - F-01 F-02 - F-04	_ : : : : : : : : : : : : : : : : : : :	- -
HEATING & A/C E-03 - E-08 INTERIOR FINISH E-09 - E-13 LABEL E-14 - E-22 LP E-23 LOUNGE E-24 - F-01 SEALANTS & FASTENERS F-02 - F-04		
LABEL E-14 - E-22 LP E-23 LOUNGE E-24 - F-01 SEALANTS & FASTENERS F-02 - F-04		- ·- - ·-
LOUNGE E-24 - F-01 SEALANTS & FASTENERS F-02 - F-04		

CURTAIN, CUSHION & PAD GROUP

BACKWALL WINDOW TREATMENT

KEY	PART NUMBER	U/M	DESCRIPTION
1	100281-17-B07		LEC-WINDOW, DRIVER SIDE - 807 - CAMEO BLUE
1	100281-17-B08		LEG-WINDOW, DRIVER SIDE - BOB - AUTUMN LEAVES
1	100281-17-B09		LEG-WINDOW, DRIVER SIDE - 809 - WINTER FOREST
1	100281-17-B22	EA	! EG-WINDOW, DRIVER SIDE - B22 - STORMY BLUE
1	100281-18-B07		LEG-WINDOW, PASS SIDE - BO7 - CAMEO BLUE
1	100281-18-B08	EA	LEG-WINDOW, PASS SIDE - BOB - AUTUMN LEAVES
1	100281-18-B09	EA	LEG-WINDOW, PASS SIDE - BO9 - WINTER FOREST
1	100281-18-B22	EA	LEG-WINDOW, PASS SIDE - B22 - STORMY BLUE
1	096335-13-B08	EA	BLIND-PLEATED, 45.5" X 33" DROP - BOB - AUTUMN LEAVES
1	096335-13-B09	EA	BLIND-PLEATED, 45.5" X 33" DROP - BO9 - WINTER FOREST
1	096335-13-AB6	EΛ	BLIND-PLEATED, 45.5" X 33" DROP -CAMEO BLUE/STORMY BLUE B07/822

DRIVER & PASSENGER SIDE WINDOW TREATMENT

KEY	PART NUMBER	U/M	DESCRIPTION
2	100281-19-B07	EA	LEG-WINDOW, B07 - CAMEO BLUE
			REAR ON PASS SIDE - FRONT ON DRIVER SIDE
2	100281-19-B08	EA	LEG-WINDOW, BOB - AUTUMN LEAVES
			REAR ON PASS SIDE - FRONT ON DRIVER SIDE
2	100281-19-B09	EA	LEG-WINDOW, B09 - WINTER FOREST
_			REAR ON PASS SIDE - FRONT ON DRIVER SIDE
2	100281-19-B22	EA	LEG-MNDOW, B22 - STORMY BLUE
_	100001 00 007		REAR ON PASS SIDE - FRONT ON DRIVER SIDE
2	100281-20-B07	FA	LEG-WINDOW, BO7 - CAMEO BLUE
2	100001 00 D00	5 4	FRONT ON PASS SIDE - REAR ON DRIVER SIDE
2	100261-20-B08	EA	LEG-WINDOW, BOS - AUTUMN LEAVES
2	100281-20-B09	EA	FRONT ON PASS SIDE - REAR ON DRIVER SIDE LEG-WINDOW, BC9 - WINTER FOREST
~	100201-20-003	EA	FRONT ON PASS SIDE - REAR ON DRIVER SIDE
2	100281-20-B22	EA	
-			FRONT ON PASS SIDE - REAR ON DRIVER SIDE
2	096335-43-B10	EA	
2	096335-43-B11	EA	
2	096335-43-B12	EA	
2	096335-43-B07	EA	BLIND-PLEATED, 39.5" X 34" DROP - B22 - STORMY BLUE

CURTAIN, CUSHION & PAD GROUP (CONTINUED)

BATH WINDOW TREATMENT

KEY	PART NUMBER	U/M	DESCRIPTION
3	093475-72-01A	EA	BLIND-MINI, 13.5" X 28,5" DROP - BEIGE 807
3	093475-72-01A	EA	BLIND-MINI, 13.5" X 28.5" DROP - BEIGE BOB
			FROM: 00-00-00 THRU: 01-13-91
3	093475-72-02A	EA	BLIND-MINI, 13,5" X 28,5" DROP - BEIGE 808
_			FROM; 01-14-91 THRU; 99-99-99
3	093475-72-01A	EA	BLIND-MINI, 13.5" X 28,5" DAOP - BEIGE BO9
•	000475 00 004		FROM; 00-00-00 THRU; 01-13-91
3	093475-72-33A	EA	BLIND-MINI, 13.6" X 28,5" DROP - BILVER BO9
	000475 70 044	F* A	FROM: 01-14-91 THRU: 99-92-99
3	093475-72-01A	EA	BLIND-MINI, 13.5" X 28.5" DROP - BEIGE B22
3	093475-72-03A	C.A	FROM: 00-00-00 THRU: 01-13-91
3	U#34/0-12-03A	EA	BLIND MINI, 13.5" X 28.5" DROP - SILVER B22
3	101079-06-B07	E.A	FROM: 01-14-91 THRU; 99-99-99 LEG-WINDOW, 27.5* - FRONT - W/HOLE - B07/B22
•	101018-00-001	LA	CAMEO BLUE/BTORMY BLUE
3	101079-06-B06	FA	LEG-WINDOW, 27.5" - FRONT - W/HOLE - BOB - AUTUMN LEAVES
3	101079-08-B09	EA	LEG-WINDOW, 27,5" - FRONT - WHOLE - BOS - WINTER FOREST
3	101079-07-BU7	EA	LEG-WINDOW, 27.5" - REAR - W/O HOLE - B07/B22
	7-147		CAMEO BLUE/STORMY BLUE
3	101079-07-B08	EA	LEG-WINDOW, 27.5" - REAR - W/O HOLE - BOS - AUTUMN LEAVES
3	101079-07-B09		LEG-WINDOW, 27.5" - REAP - W/O HOLE - BOD - WINTER FOREST
			,

DWETTE WINDOW TREATMENT

KET	PART NUMBER	U/M	DESCRIPTION
4	101079-02-B13	EA	LEG-WINDOW, 31.5" - FRONT - CAMEO BLUE/STORMY BLUE B07/B22
4	101079-02-B14		LEG-WINDOW, 31.5" - FRONT - BOB - AUTUMN LEAVES
4	101079-02-B15		LEG-WINDOW, 31.6" - FRONT - BO9 - WINTER FOREST
4	101079-04-B07		LEG-WINDOW, 31.5" - REAR - CAMEO BLUE/STORMY BLUE B07/B22
4	101079-04-B14		LEG-WINDOW, 31.5" - REAR - BOS - AUTUMN LEAVES
4	101079-04-B15		LEG-WINDOW, 31.5" - REAR - BO9 - WINTER FOREST
4	093475-63-01A		
4	093475-63-01A	EA	BLIND-MINI, 57.5" X 31.5" - BEIGE B08
			FROM: 00-00-00 THRU: 01-13-91
4	093475-63-03A	EA	BLIND-MINI, 57.5" X 31.5" - BEIGE B08
			FROM: 01-14-91 THRU: 99-99-99
4	093475-63-01A	EA	BLIND-MINI, 57.5" X 31.5" - BEIGE B09
			FROM: 00-00-00 THRU: 01-13-91
4	093475-63-04A	EA	BLIND-MINI, 57.5" X 31.5" - SILVER B09
			FROM: 01-14-91 THRU: 99-99-99
4	093475-83-01A	EA	BLIND-MINI, 57.5" X 31.5" - BEIGE B22
			FROM: 00-00-00 THRU: 01-13-91
4	093475-83-04A	EA	BLIND-MINI, 57.5" X 31.5" - SILVER B22
			FROM: 01-14-91 THRU: 99-99-99
	4 4 4 4 4 4 4 4 4 4 4 4 4 4 4 4 4 4 4 4	4 101079-02-B14 4 101079-02-B15 4 101079-04-B07 4 101079-04-B14 4 101079-04-B15 4 093475-63-01A 4 093475-63-01A 4 093475-63-01A 4 093475-63-01A 4 093475-63-01A 4 093475-63-01A	4 101079-02-B13 EA 4 101079-02-B14 EA 4 101079-02-B15 EA 4 101079-04-B07 EA 4 101079-04-B14 EA 4 101079-04-B15 EA 4 093475-63-01A EA 4 093475-63-01A EA 4 093475-63-01A EA 4 093475-63-01A EA 4 093475-63-01A EA

PASSENGER SIDE WINDOW TREATMENT

KEY	PART NUMBER	U/M	DESCRIPTION
5	101079-02-B07	EA	LEG-WINDOW, 31.5" - REAR - BO7 - CAMEO BLUE
5	101079-02-B08		LEG-WINDOW, 31.5" - REAR - BOS - AUTUMN LEAVES
5	101079-02-B09		LEG-WINDOW, 31.5" - REAR - 809 - WINTER FOREST
5	101079-02-B13	EA	LEG-WINDOW, 31.5" - REAR - B22 - STORMY BLUE
5	1010 79-05-B 07	EA	LEG-WINDOW, 31.5" - FRONT - B07 - CAMEO BLUE
5	101079-05-B08		LEG-WINDOW, 31.5" - FRONT - BOS - AUTUMN LEAVES
5	101079-05-B09		LEG-WINDOW, 31.5" - FRONT - B09 - WINTER FOREST
5	101079-05-B13		LEG-WINDOW, 31.5" - FRONT - B22 - STORMY BLUE
5	093475-22-08A		BLIND-MINI, 21" X 32" DROP - B07/B08/B09/B22
			AFTER THIS DATE BO7 WAS DISCONTINUED
			FROM: 00-00-00 THRU: 01-13-91
5	093475-22-03A	EA	BLIND-MINI, 21" X 32" DROP - BOS - AUTUMN LEAVES
			FROM: 01-14-91 THRU: 99-99-99
5	093475-22-10A	EA	BLIND-MINI, 21" X 32" DROP - WINTER FOREST/STORMY BLUE - B09/822
			FROM: 01-14-91 THRU: 99-99-99

1991 WINNEBAGO TABLE OF CONTENTS

INTRODUCTION ABBREVIATIONS	A-01 - A-02 A-03
ALPHABETICAL INDEX	A-04 - A-06
WCN26RT	A-07 - G-10
WCN32RQ	G-11 - L-20

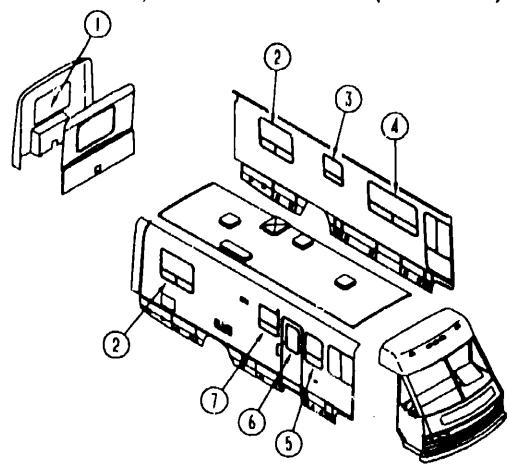
1991 W'CN28RT INDEX

A-07 - A-08

FLOOR PLAN

ACCESSORIES	A-09 - A-24
BATH	B-01 - B-04
BEDROOM	B-05 - B-08
CHASSIS	B-09 - C-06
C C & PAD	C-07 - C-18
DINETTE	C-19 - C-20
DRIVERS	C-21 - C-24
ELECTRICAL	D-01 - D-08
EXTERIOR BODY	D-09 - D-18
GALLEY	D-19 - E-02
HEATING & A/C	E-03 - E-08
INTERIOR FINISH	E-09 - E-13
L ab el	E-14 - E-22
LP	E-23
LOUNGE	E-24 - F-01
SEALANTS & FARTENERS	F-02 - F-04
WATER & SEWAGE	F-05 - F-11
WINDOW, VENT AND	
EXTERIOR DOOR	F-12 - G-10

CURTAIN, CUSHION & PAD GROUP (CONTINUED)



ENDRANCE DOOR WINDOW TREATMENT

XEY	PART NUMBER	U/M	DESCRIPTION
6	084755-57-B07	EA	SHADE-PULL, 27.25"
6	1011 89- 01- B 07	EΑ	VALANCE-WINDOW, 46" - 807 - CAMEO BLUE
_	_		FROM: 00-00-00 THRU: 02-10-91
A	101189-01-B08	EA	VALANCE-WINDOW, 46" - B08 - AUTUMN LEAVES
_			FROM: 00-00-00 THRU: 02-10-91
6	101189-01-B09	EA	VALANCE-WINDOW, 46" - 309 - WINTER FOREST
_			FROM: 00-00-00 THRU: 02-10-91
6	101189-01-B22	EA	VALANCE-WINDOW, 46" - B22 - STORMY BLUE
_	_		FROM: 00-00-00 THRU: 02-10-91
6	104169-02-B07	EA	VALANCE-WINDOW, 45" - B07 - CAMEO BLUE
_			FROM: 02-11-91 THRU: 99-99-99
6	104169-02-B08	EA	VALANCE-WINDOW, 45" - B08 - AUTUMN LEAVES
_	_		FROM: 02-11-91 THRU: 99-99-99
6	104169-02- B 09	EA	VALANCE-WINDOW, 45" - B09 - WINTER FOREST
	_		FROM: 02-11-91 THRU: 99-99-99
6	104169-02- B 22	EA	VALANCE-WINDOW, 45" - B22 - STORMY BLUE
			FROM: 02-11-91 THRU: 99-99-9
			CALLEY MANNOW TOCATMENT

GALLEY WINDOW TREATMENT

KEY	PART NUMBER	U/M	DESCRIPTION
7	093475-37-07A	EA	BLIND-MINI, 28° X 21" DROP - BEIGE BO7
7	093475-37-07A	EA	BLIND-MINI, 28" X 21" DROP - BEIGE BO8
			FROM: 00-09-00 THRU: 01-13-91
7	093475-37-01A	EA	BLIND-MINI, 28" X 21" DROP - BEIGE BO8
			FROM: 01-14-91 THRU: 99-99-99
7	093475-37-07A	EA	BLIND-MINI, 28" X 21" DROP - BEIGE BO9
			FROM: 00-00-00 THRU: 01-13-91
7	093475-37-09A	EA	BLIND-MINI, 28" X 21" DROP - SILVER BO9
			FROM: 01-14-91 THRU: 98 99-99
7	093475-37-07A	EA	BLIND-MINI, 28" X 21" DROP - BEIGE B22
			FROM: 00-00-00 THRU: 01-13-9
7	093475-37-09A	EA	BLIND-MINI, 28" X 21" DROP - SILVER B22
			FROM: 01-14-91 THRU: 99-99-99

CURTAIN, CUSHION & PAD GROUP (CONTINUED)

WINDSHIELD CURTAINS & TIEBACK

KEY PART NUMBER	U/M	DESCRIPTION	TABLE OF CONT	ELETO
097994-03-B07	EA	CURTAIN-HOOK TOP, 34" X 75" - B07 - CAMEO BLUE	TABLE OF CONT	ENIS
		FROM; 00-00-00 THRU; 10-04-60	4174001107101	
097 994 -03- B 10	EA	CURTAIN-HOOK TOP, 34" X 75" - 807 - CAMEO BLUE	INTRODUCTION	A-01 - A-02
		FROM: 10-05-90 THRU: 12-16-90	ABBREVIATIONS	A-03
097994-01-B07	EA	CURTAIN-HOOK TOP, 36" X 76" - B07 - CAMEO BLUE	ALPHABETICAL INDEX WCN26RT	A-04 - A-06 A-07 - G-10
		FROM: 12-17-90 THRU: 99-99-39	WCN32RQ	G-11 - L-20
097 994 -03-B07	EA	CURTAIN-HOOK TOP, 34" X 75" - BOS - AUTUMN LEAVES	VICHIZNO	G-11 - L-20
097994-01-B18	EA	FROM: 00-00-00 THRU: 12-16-90		-
00/00/10/10/10	EA	CURTAIN-HOOK TOP, 36" X 75" - B08 - AUTUMN LEAVES FROM: 12-17-90 THRU: 99-99-99		
097 994 -03-B09	EA	CURTAIN-HOOK TOP, 34° X 75° - B09 - WINTER FOREST		
20,00,00		FROM: 00-00-00 THRU: 12-16-90		
097994-01-840	EA	CURTAIN-HOOK TOP, 36" X 78" - BO9 - WINTER FOREST		
		FROM: 12-17-90 THRU: 99-99-99		·
097 994 -03- <u>B</u> 07	EA	CURTAIN-HOOK TOP, 34" X 75" - B22 - STORMY BLUE		
0732 6 0-42- B 07	EA	TIEBACK-CURTAIN, 6" X 18" - B07 - CAMEO BLUE		
		FROM: 00-00-00 THRU: 10-04-90		
0732 60-42-B 10	EA	TIEBACK-CURTAIN, 6" X 18" - BO7 - CAMEO BLUE		
0 73260-42-B 07	C'A	FROM: 10-05-90 THRU: 99-99-99		
07 3260-42-B09		TIÉBACK-CURTAIN, 6" X 18" - BOB - AUTUMN LEAVES TIEBACK-CURTAIN, 6" X 18" - BOD - WINTER FOREST		
073260-42-B07		TIEBACK-CURTAIN, 6' X 18" - B22 - STORMY BLUE		
0,0200 42 50,		TICEMON SONTAIN, O X TO SEE STOTMIT BLUE		
102754-01- B 09	EA	CUSHION-SEAT, SWIVEL CHAIR - BOO - WINTER FOREST		
P02754-01-B07		COVER-SEAT, SWIVEL CHAIR - CAMEO BLUE/STORMY BLUE - B07/B22		
P02754-01-B08	EA	COVER-SEAT, SWIVEL CHAIR - BOS - AUTUMN LEAVES		,
P02754-01-B09		COVER-SEAT, SWIVEL CHAIR - BO9 - WINTER FOREST		
P01178-25-B07	EA	COVER-ARMREST, SWIVEL CHAIR - RH - CAMEO BLUE/STORMY BLUE -B07/B22	4004 10401400	
P01176-25-B06		COVER-ARMREST, SWIVEL CHAIR - RH - BOS - AUTUMN LEAVES	1991 WCN28RT	INDEX
P01178-25-B09 P01178-26-B07		COVER-ARMREST, SWIVEL CHAIR - RH - BOO - WINTER FOREST	•	
P01178-26-808		COVER-ARMREST, SWIVEL CHAIR - LH - CAMEO BLUE/STORMY BLUE - B07/B22 COVER-ARMREST, SWIVEL CHAIR - LH - B08 - AUTUMN LEAVES	FLOOR PLAN	A-07 - A-08
P01178-26-B09		COVER-ARMREST, SWIVEL CHAIR - LH - BOS - ACTOMIN LEAVES	ACCESSORIES	A-09 - A-24
1011/02000		OUTEN PRINTED I, STITTEE SIMAN - EN - BOS - TANTEN FONES	BATH BEDDOC M	B-01 - B-04
			BEDROCM CHASSIS	B-05 - B-06 B-09 - C-06
		SHOWER CURTAIN	C C & PAD	C-07 - C-18
			DINETTE	C-19 - C-20
KEY PART NUMBER	U/N	A DESCRIPTION	DRIVERS	C-21 - C-24
084481-15-000	EA	CURTAIN-GROMMET TOP, SHOWER - 62" X 36" - VINYL - ALMOND	ELECTRICAL	D-01 - D-08
			EXTERIOR BODY	D-09 - D-18
			GALLEY	D-19 - E-02
			HEATING & A/C	E-03 - E-08
			INTERIOR FINISH	E-09 - E-13
			LABEL	E-14 - E-22
			LP LOUNGE	E-23
			SEALANTS & FASTENERS	E-24 - F-01 F-02 - F-04
			WATER & SEWAGE	F-06 - F-11
			WINDOW, VENT AND	1-50 - 1-11
			EXTERIOR DOOR	F-12 - G-10
				1

1991 WINNEBAGO

F-12 - G-10

CURTAIN, CUSHION & PAD GROUP (CONTINUED) QUEEN BED KEY PART NUMBER UM DESCRIPTION 098176-04-000 EA MATTRESS-QUEEN, 59" X 74" 083986-04-B07 EA BEDSPREAD-QUEEN, 60" - B07 - CAMEO BLUE FROM: 00-00-00 THRU: 02-10-91 EA BEDSPREAD-QUEEN, 60" - BO8 - AUTUMN LEAVES 063966-04-B08 FROM: 00-00-00 THRU: 02-10-91 EA BEDSPREAD-GUEEN, 60" - B09 - WINTER FOREST 083986-04-B09 FROM: 00-00-00 THRU: 02-10-91 063966-04-B22 EA BEDSPREAD-QUEEN, 60" - B22 - STORMY BLUE FROM: 00-00-00 THRU: 02-10-91 104170-02-E07 EA BEDSPREAD-QUEEN, 59" - B07 - CAMEO BLUE FROM: 02-11-91 THRU: 99-99-99 104170-02-B08 EA BEDSPREAD-QUEEN, 59" - BOB - AUTUMN LEAVES FROM: 02-11-91 THRU: 99-99-99 104170-02-B09 EA BEDSPREAD-QUEEN, 59" - B09 - WINTER FOREST FROM: 02-11-91 THRU: 99-99-99 104170-02-B22 EA BEDSPREAD-QUEEN, 59" - B22 - STORMY BLUE FROM: 02-11-91 THRU: 99-99-99 TWIN BED KEY PART NUMBER U/M DESCRIPTION MATTRESS-TWIN, 32" X 74" 098176-01-000 BEDSPREAD-TWIN, 33" - B07 - CAMEO BLUE 085365-07-B07 FROM: 00-00-00 THRU: 02-10-91 085365-07-B08 BEDSPREAD-TWIN, 33" - BO8 - AUTUMN LEAVES FROM: 00-00-00 THRU: 02-10-91 EA BEDSPREAD-TWIN, 33" - 809 - WINTER FOREST 085365-07-B09 FROM: 00-00-00 THRU: 02-10-91 085365-07-B22 EA BEDSPREAD-TWIN, 33" - B22 - STORMY BLUE FROM: 00-00-00 THRU: 02-10-91 065365-13-807 EA BEDSPREAD-TWIN, 33" - BO7 - CAMEO BLUE FROM: 02-11-91 THRU: 93-93-99 085565-13-B08 EA BEDSPREAD-TWIN, 33" - BOB - AUTUMN LEAVES FROM: 02-11-91 THRU: 9(1-29-99 EA BEDSPREAD-TWIN, 33" - B09 - WINTER FOREST 085365-13-B09 FROM: 02-11-91 THRU: 99-99-99

EA BEDSPREAD-TWIN, 33" - B22 - STORMY BLUE

085365-13-B22

CURTAIN, CUSHION & PAD GROUP (CONTINUED)

PILLOW SHAMS TWIN & QUEEN BEDS

KEY PART NUMBER	U/M	DESCRIPTI()N
02161-01- B 07	EA	SHAM-PILLO N, W/FOAM - BO7 - CAMEO BLUE
		FROM: 00-00-00 THRU: 02-10-91
102181-01-B08	EA	SHAM-PILLOVY, W/FOAM - BOB - AUTUMN LEAVES
		FROM: 00-00-00 THRU: 02-10-91
102161-01-B09	EA	SHAM-PILLOY/, W/FOAM - BOO - WINTER FOREST
		FROM: 00-00-00 THRU; 02-10-91
102161-01-B22	EA	SHAM-PILLOW, W/FOAM - B22 - STORMY BLUE
004007 07 040		FROM: 00-00-00 THRU: 02-10-91
081997-07-B10		SHAM-PILI,OW, BO7 - CAMEO BLUE
0819 0 7-07-B11		SHAM-PILLOW, BOB - AUTUMN LEAVES
081997-()7-B12	EA	SHAM-PILLOW, BOB - WINTER FOREST
081997-07-B22	EA	SHAM-PILLOW, B22 - STORMY DLUE
102161-05-B07		SHAM-PILLOW, W/FOAM - BO7 - CAMEO BLUE
		FRCM; 02-11-91 THRU; 99-99-99
102161-05-B06	EA	SHAM-PILLOW, W/FOAM - BOB - AUTUMN LEAVES
		FROM: 02-11-91 THRU: 99-99-99
102161-05-B09	ĒΑ	SHAM-PILLOW, \V/FOAM - BO9 - WINTER FOREST
		FROM: 02-11-91 THRU: 99-99-99
102161-05-B22	FA	SHAM-PILLOW, W/FOAM - B22 - STORMY ALUE
		FROM: 02-11-91 THRU: 99-99-99
10 \176-02-B07	EA	SHAM-PILLOW, B)7 - CAMEO BLUE
104176-02- B0 6	EA	SHAM-PILLOW, BIXE - AUTUMN LEAVES
104176-02-BUA	EA	SHAM-PILLOW, BUB - WINTER FOREST
104176-02-1322	EA	SHAM-PILLOW, B22 - STORMY BLUE

BACKREST CUBHIONS

REI	PART NUMBER	C/ (10)	DESCRIPTION
3	068927-79-B07	EA	CUSHION-BACKREST, 14.5" X 38" - B07 - CAMEO BLUE
3	088927-79-B08	EA	CUSHION-BACKREST, 14.5" X 38" - B08 - AUTUMN LEAVES
3	0 689 27-79- B 09	EA	CUSHION-BACKREST, 14.5" X 38" - B09 - WINTER FOREST
3	0 689 27-79-B40	EA	CUSHION-BACKREST, 14.5" X 38" - B22 - STORMY BLUE
3	M88927-79-807	EA	COVER-BACK, DINETTE - 14.5" X 38" - B07 - CAMEO BLUE
3	M88927-79-B08	EΑ	COVER-BACK, DINESTE - 14.5" X 38" - B08 - AUTUMN LEAVES
3	M88927-79-B09		COVER-BACK, DINETE - 14.5" X 38" - B09 - WINTER FOREST
3	M88927-79-B40	EA	COVER-BACK, DINETTE - 14.5" X 38" - B22 - STORMY BLUE

HAL DECOMPOSA

SEAT CUSHIONS

KEY	PART NUMBER	U/M	DESCRIPTION
4	088927-87-B07	EA	CUSHION-SEAT, DINETTE - 23" X 38" - B07 - CAMEO BLUE
4	068927-87-B08		CUSHION-SEAT, DINE'ITE - 23" X 38" - B08 - AUTUMN LEAVES
4	0€8927-87-B09	EA	CUSHION-SEAT, DINETTE - 23" X 38" - B09 - WINTER FOREST
4	088927-87-B40	EA	CUSHION-SEAT, DINETTE - 23" X 38" - B22 - STORMY BLUE
4	M88927-87-B07	EA	COVER-SEAT, DINETITE - 23" X 38" - BO7 - CAMEO BLUE
4	M88927-87-B08		COVER-SEAT, DINETTE - 23" X 38" - BOB - AUTUMN LEAVES
4	M08927-87-B09	EA	COVER-SEAT, DINETTE - 25" X 38" - B09 - WINTER FOREST
4	M88927-87-B40		COVER-SEAT, DINETTE - 23" X 38" - B22 - STORMY BLUE
4	M89007-05-B09	EA	COVER-SEAT, COUCH - BO9 - WINTER FOREST
	079386-01-000	EA	FRAME-COUCH, CONTINIENTAL

1991 WINNEBAGO TABLE OF CONTENTS

INTRODUCTION	A-01 - A-02
ABBREVIATIONS	A-03
ALPHABETICAL INDEX	A-04 - A-06
- WCN26RT	A-07 - G-10
- WCN32RQ	G-11 - L-20

1991 WCN28RT INDEX

A-07 - A-08

FLOOR PLAN

I LOOM I LAM	~~// · ~~
ACCESSORIES	A-09 - A-24
BATH	B-01 - B-04
BEDROOM	B-05 - B-08
CHASSIS	B-09 - C-06
C C & PAD	C-07 - C-18
DINETTE	C-19 - C-20
DRIVERS	C-21 - C-24
ELECTRICAL	D-01 - D-06
EXTERIOR BODY	D-09 - D-18
GALLEY	D-19 - E-02
HEATING & A/C	E-03 - E-06
INTERIOR FINISH	
	E-09 - E-13
LABEL	E-14 - E-22
LP	E-23
LOUNGE	E-24 - F-01
SEALANTS & FASTENERS	
WATER & SEWAGE	F-05 - F-11
WINDOW, VENT AND	
EXTERIOR DOOR	F-12 - G-10

FROM: 02-11-91 THRU: 99-99-99

CURTAIN, CUSHION & PAD GROUP (CONTINUED)

COUCH OPTION LESSE - US & CANADIAN 9

5	1011 <i>75</i> -02- B 07	EA	CUSHION-BACK, COUCH - W/ARMREST - REAR - 807/822	
	•		CAMEO B\.UE/STORMY BLUE	
5	101175-02-B08	EA	CUSHION-RACK, COUCH - W/ARMREST - REAR - BOB - AUTUMN LEAVE	
5	101175-02-B09	EA	CUSHION-BACK, COUCH - W/ARMREST - REAR - BO9 - WINTER FORE	
	P01175-02-B07	EA	COVER-BACK, COUCH - W/ARMREST - REAR - B07/B22	
			CAMEO BLUE STORMY BLUE	
	P01175-02- B 08	EA	COVER-BACK, COUCH - W/ARMREST - REAR - BOB - AUTUMN LEAVES	
	P01175-02-B09	EA	COVER-BACK, COUCH - W/ARMREST - REAR - BO9 - WINTER FOREST	
6	101175-03-B07	EA	CUSHION-BACK, COUCH - CENTER - B07/B22	
	•	•	CAMEO BLUE/WINTER FOREST	
6	101175-03-B08	EA	CUSHION-BACK, COUCH - CENTER - BOS - AUTUMN LEAVES	
6	101175-03-B09	ĒΑ	CUSHION-BACK, COUCH - CENTER - BO9 - WINTER FOREST	
	P01175-03-B07	EA	COVER-BACK, COUCH - CENTER - B07/B22	
			CAMEO BLUE/STORMY BLUE	
	P01175-03-B06	EΑ	COVER-BACK, COUCH - CENTER - BOS - AUTUMN LEAVES	
	P01175-03-B09	EA	COVER-BACK, COUCH - CENTER - BO9 - WINTER FOREST	
7	1011 75- 01-B07	EA	CUSHION-BACK, COUCH - W/ARMREST - FRONT - B07/B22	
			CAMEO BLUE/STORMY BLUE	
7	101175-01-B08	EA	CUSHION-BACK, COUCH - W/ARMREST - FRONT - AUTUMN LEAVES - BOB	
7	101175-01-B09	EA	CUSHION-BACK, COUCH - W/ARMREST - FRONT - WINTER FOREST - B09	
	P01175-01-B07	EA	COVER-BACK, COUCH - W/ARMREST - FRONT - 807/B22	
	***		CAMEO BLUE/STORMY BLUE	
	P01175-01-B08	EA	COVER-BACK, COUCH - W/ARMREST - FRONT - BOS - AUTUMN LEAVE	
	P01175-01-B09	EA	COVER-BACK, COUCH - W/ARMREST - FRONT - 809 - WINTER FOREST	
	102872-01-000	EA	STRIKE-COUCH, CANADIAN	
	102874-01-000		CATCH-COUCH, CANADIAN	
8	089007-05-B07	EA	SEAT-COUCH, W/O BACK CUSHIONS - CAMEO BLUE/STORMY BLUE - B07/B22	<u>, </u>
8	0 69007- 05- B 06	EA	SEAT-COUCH, W/O BACK CUSHIONS - BOB - AUTUMN LEAVES	
8	0690 07-05-B09	EA	SEAT-COUCH, W/O BACK CUSHIONS - BO9 - WINTER FOREST	
	M89007-05-B07	EA	COVER-SEAT, COUCH - B07/P.22 - CAMEO BLUE/STORMY BLUE	
	M89007-05-B08	EA	COVER-SEAT, COUCH - 5:38 - AUTUMN LEAVES	
	M89007-05-B09	EA	COVER-SEAT, COUCH - B09 - WINTER FOREST	
	079386-01-000	EA		^- -
			· ·	

U/M DESCRIPTION

KEY PART NUMBER

CURTAIN, CUSHION & PAD GROUP (CONTINUED)

PASSENGER SIDE SWIVEL CHAIR

KET	PART NUMBER	U/M	DESCRIPTION	, 00
٥	1011 76 -01-B07	EA	CHAIR-SWIVEL, W/O BASE OR SKIRT - CAMEO BLUE/STORMY BLUE - B07/B22	TABLE
9	101178-01-B06	EA	CHAIR-SWIVEL, W/O BASE OR SKIRT - BOS - AUTUMN LEAVES	. IABL
9	101178-01-B09	EA	CHAIR-SWIVEL, W/O BASE OR SKIRT - BOO - WINTER FOREST	W. (7000)
	P01178-01-B07	EA	COVER-CHAIR, SWIVEL - CAMEO BLUE/STORMY BLUE - B07/B22	INTRODUCTIO
	P01178-01-B06	EA	COVER-CHAIR, SWIVEL - BOB - AUTUMN LEAVES	ABBREVIATIO
	P01178-01-B09	EA	COVER-CHAIR, SWIVEL - BOD - WINTER FOREST	ALPHABETIC/ WCN28RT
			·	WCNZZDO

1991 WINNEBAGO TABLE OF CONTENTS

INTRODUCTION ABBREVIATIONS	A-01 - A-02 A-03
ALPHABETICAL INDEX	A-04 - A-06
WCN26RT	A-07 - G-10
WCN32RQ	G-11 · L-20

1991 WCN28RT INDEX

A-07 - A-08

FLOOR PLAN

ACCESSORIES	A-09 - A-24
BATH	B-01 - B-04
BEDROOM	B-05 - B-06
CHASSIS	B-09 - C-06
C C & PAD	C-07 - C-18
DINETTE	C-19 - C-20
DRIVERS	C-21 - C-24
ELECTRICAL	D-01 - D-08
EXTERIOR BODY	D-09 - D-18
GALLEY	D-19 - E-02
HEATING & A/C	E-03 - E-08
INTERIOR FINISH	E-09 · E-13
LABEL	E-14 - E-22
LP	E-23
LOUNGE	E-24 - F-01
SEALANTS & FASTENERS	F-02 - F-04
WATER & SEWAGE	F-05 · F-11
WINDOW, VENT AND	
EXTERIOR DOOR	F-12 - G-10

CURTAIN, CUSHION & PAD GROUP (CONTINUED)

CURTAIN HARDWARE

CURTAIN HARDWARE				
KEY PART NUMBER	U/M	DESCRIPTION		
097919-04-01A	EA	TRACK-CURTAIN, WRAPAROUND - DRIVER - OFF WHITE		
097919-03-01A		TRACK-CURTAIN, WRAPAROUND - PASSENGER - OFF WHITE		
046867-01-000	EA			
07 588 0-02-000 009112-01-000		ROD-CURTAIN, SHOWER - 27" TO 38" - ADJUSTABLE FLANGE-1" ROD, CLOTHES - PLASTIC - OFF WHITE		
(/55) (/2-0/-005		FROM; 00-00-00 THRU; 08-01-90		
102075-02-01▲	EA	ROD-CURTAIN, SHOWER + 1" OD X 32,9" + OFF WHITE FROM; 08-02-90 THRU; 99-99-99		
009136-01-000	EA	HANGER-RING, PIN TYPE - CURTAIN - CHROME		
009136-02-000	EA	FROM: 00-00-00 THRU: 03-03-91 HANGER-RING, PIN TYPE - CURTAIN - BRASS		
097625-01-000	EA	FROM: 03-04-91 THRU: 99-99-99 HOOK-DRAPERY		
084432-08-000	FÎ	SLAT-ROLLER SHADE, PLASTIC		
087253-01-000	EA			
096843-01-000	EA	SPRING-REWIND, ROLLER SHADE		
089522-02-000	EA	PANEL-TRIM, WINDOW 31.5 MUST ORDER 069916-01-000 TO MOUNT THIS PANEL TO THE WALL		
097565-01-000	EA			
0 94896-0 2-000	EA	· · · · · · · · · · · · · · · · · · ·		
094907-02-000	EA			
094907-03-000	EA	END CAP-BOTTOM, PLEATED BLIND - PLASTIC - GRAY		
097591-01-000 097592-01-000	EA EA	SPRING-EXTENSION, PLEATED BLIND SPOOL-CORD, ELEVATED BLIND HOLDUP - CLEAR PLASTIC		
097593-08-000	FT	CORD-BLIND, FLEATED - BO7/B22 - CAMEO BLUE/STORMY BLUE		
097593-02-000	FT	CORD-BLIND, PLEATED - BOS - AUTUMN LEAVES		
097593-07-000	FÌ	CORD-BLIND, PLEATED - BOD - WINTER FOREST		
084434-01-000	EA	BRACKET-MOUNTING, ROLLER SHADE - 1 3/8"		
083170-01-000	EA	· ·		
083170-02-000	EA	· · · · · · · · · · · · · · · · · · ·		
095591-02-000 075943-01-000	EA	•••••••••••••••••••••••••••••••••••••••		
068716-01-001	EA EA			
069916-01-000	EA	•		
093475-01-700		WAND-BLIND, WIMETAL CLIP - 8" LONG		
093475-01-701	EA	END CAP-BLIND, W/STUD		
102555-01-000		CLEAT-CORD, BLIND		
078155-01-000		STRAP-BACK CUSHION, SNAP		
029155-01-000 029156-01-000		CAP-SNAP, NICKEL		
029130-01-000		SOCKET-SNAP FASTENER, NICKEL SCREW-SNAP SOCKET, 8 PH X 5/8		
057534-01-000		TIEBACK-CURTAIN, 6" - PLASTIC - CLEAR		
059797-02-000		SHELL-BUTTON, PLASTIC - # 30		
069734-01-000		BACK-BUTTON, DURASNAP - # 30		
048394-02-000		VELGRO TAPE-HOOK, ADHESIVE BACK75" WIDE - BEIGE		
088792-02-000		VELCRO TAPE-LOOP, ADHESIVE BACKED - 3/4" - BEIGE		
029094-04-000 029096-03-000		VELCRO TAPE-LOOP, 1" WIDE - BLACK		
086276-01-000		VELCRO TAPE-HOOK, 1" WIDE - BLACK TAPE-DOUBLE SIDED, 1/2"		
		·		
KEY PART NUMBER	UI	PASSENCER SIDE SWIVEL CHAIR M DESCRIPTION		
087330-01-000		BRACKET-STOP, SLIDING TRACK		
089368-04-000		FRAME-CABLE, REMOTE SWIVEL		
101083-02-000		FRAME-CHAIR, SWIVEL - W/RIGHT HAND ARM BRACKET		
101083-03-000		FRAME-CHAIR, SWIVEL - WILEFT HAND ARM BRACKET		
002755-01-002 097683-03-000		A ANGLE-EXTRUDED, 1.12" X 1.12" X 16" A BRACKET-REMOTE,SIDE MOUNT		
101187-01-000		A ROCKER BOX-CHAIR, SWIVEL		
069246-02-000		A ADJUSTER-SEAT/CHAIR, W/O LOCK - FORWARD & BACK		
069246-05-700		SPRING-ADJUSTER, FOR REMOTE		
069246-05-000	EA	A ADJUSTER-SEAT/CHAIR, W/REMOTE		
069246-05-700		SPRING-ADJUSTER, FOR REMOTE		
069246-05-701		CLIP-CABLE, FOR REMOTE		
093481-05-000		TOP PLATE-PEDESTAL, SWIVEL CHAIR - W/REMOTE SWIVEL		
007221-01-000 093482-01-000		A SPACER-SEAT, ADJUSTER - 4 USED PER SWIVEL CHAIR A SHROUD-PEDESTAL, 13" - PLASTIC - BLACK		
093481-01-000		A BASE-PEDESTAL, 13 - PLASTIC - BLACK A BASE-PEDESTAL, SWIVEL CHAIR - W/6" EXTENSION		
002.2707000	_	. E.S. I EDECTIC, OTTIFEE OF MINE THO EXTENSION		

CURTAIN, CUSHION & PAD GROUP (CONTINUED)

FABRICS & TRIMS

		Fabrics & Trims		,
KEY PART NUMBER	U/M	DESCRIPTION	1991 WINNEBA	GO
052859-01-W30	FT	TRIM-EDGE, VINYL - 1,5" WIDE - BEIGE	TABLE OF 30AL	-
0 79680 -01-000	YD	FABRIC-VINYL, 54" WIDE - BEIGE	TABLE OF CONT	EN13
07 6796- 03-000	SF	VINYL-FOALIBACK, BEIGE		
029012-01-000	BF	FOAM-ROLLED, 3/8" THICK - 72" WIDE	INTRODUCTION	A-01 · A-02
0 79680-09-00 0	YD	FABRIC-VINYL, 54" WIDE - OFF WHITE	ABBREVIATIONS	A-03
089351-03-000	YD	VINYL-CEILING, DIAMOND DESIGN - 54" WIDE	ALPHABETICAL INDEX	A-04 - A-06
098008-28-000	YD	FABRIC-UPHOLSTERY, PLAIN - 54" - CAMEO BLUE/STORMY BLUE - B07/B22	WCN28R1	A-07 - G-10
096008-40-000	YD	FABRIC-UPHOLSTERY, PLAIN - 54" - 808 - AUTUMN LEAVES	WCN32RQ	G-11 - L-20
096008-63-000	YD	FABRIC-UPHOLSTERY, PLAIN - 54" - BO9 - WINTER FOREST	•	
096008-68-000	ΥD	FABRIC-UPHOLSTERY, PATTERN - 54" - CAMEO BLUE/STORMY BLUE - B07/B22		
098008-67-000	ΥD	FABRIC-UPHOLSTERY, PATTERN - 54" - BOB - AUTUMN LEAVES		
096008-66-000	AD	FABRIC-UPHOLSTERY, PATTERN - 54" - B09 - WINTER FOREST		
096008-43-000	YD	FABRIC-UPHOLSTERY, DOTTED - 54" - CAMEO BLUE/STORMY BLUE - B07/B22		
098008-64-000		FABRIC-UPHOLSTERY, DOTTED - 54" - BOB - AUTUMN LEAVES		
096008-65-000 072333-78-000	AD.	FABRIC-UPHOLSTERY SQUARES - 54" - B09 - WINTER FOREST		
072333-79-000	70	FABRIC-DRAPERY, DHIFTWOOD FABRIC-CURTAIN, 54" WIDE - B07 - CAMEO BLUE		
0/2333-/9-000	טו	·		
072333-76-000	ΥD	FROM: 10-05-90 THRU: 99-99-99 FABRIC-CURTAIN, 54" WIDE - 809 - WINTER FOREST		
087272-01-000	ΑĎ	FABRIC-LINING, CURTAIN - 48" WIDE - IVORY		
079349-01-AA1		WELTING-FABRIC, B07/R22 - CAMEO BLUE/STORMY BLUE		
079349-01-B03	Ϋ́D	WELTING-FABRIC, BOS - AUTUMN LEAVES		
079349-01-B09		WELTING-FABRIC, BO9 - WINTER FOREST		
081926-01-000		BACKING-QUILTING, MATTRESS COVER - 59" WIDE - WHITE		
068273-59-000	Ϋ́D	FABRIC-BEDSPREAD/CURTAIN, 54" - B07 - CAMEO BLUE		
088273-57-000	YD	FABRIC-BEDSPREAD/CURTAIN, 54" - BOB - AUTUMN LEAVES		
088273-56-000	YD	FABRIC-BEDSPREAD/CURTAIN, 54" - 809 - WINTER FOREST		
068273-47-000	YD	FABRIC-BEDSPREAD/CURTAIN, 54" - B22 - STORMY BLUE		
088273-67-000	YD	FABRIC-CURTAIN, PLAIN - 54" - B07 - CAMEO BLUE		
088273-85-000	YD	FABRIC-CURTAIN, PLAIN - 54" - BOB - AUTUMN LEAVES	1991 WCN28RT	INDEX
088273-66-000		FABRIC-CURTAIN, PLAIN - 54" - 809 - WINTER FOREST		
088273-67-000	YD	FABRIC-CURTAIN, PLAIN - 54" - B22 - STORMY BLUE	FLOOR PLAN	A-07 - A-08
			ACCESSORIES	A-09 - A-24
		WALL PADS	BATH	B-01 - B-04
		•	BEDROOM	B-05 - B-08
KEY PART NUMBER	U/M	DESCRIPTION	CHASSIS	B-09 - C-06
093195-01-AE6	EΑ	PAD-DOOR, B07/B22 - CAMEO BLUE/STORMY BLUE	C C & PAD	C-07 - C-18
093195-01-B08	EA	PAD-DOOR, BOB - AUTUMN LEAVES	DINETTE	C-19 - C-20
093195-01-B09	EA	PAD-DOOR, B09 - WINTER FOREST	DRIVERS	C-21 - C-24
			ELECTRICAL	D-01 - D-08
		VINYL FLOORING OPTION L59Y	EXTERIOR BODY	D-09 - D-18
		REPLACE VINYL FLOORING LOCALLY	GALLEY	D-19 - E-02
			HEATING & A/C	E-03 - E-08
KEY PART NUMBER	LJ/M	DESCRIPTION	INTERIOR FINISH	E-09 - E-13
			LABEL	E-14 - E-22
093486-01-000	ÜΥ	CARPET-COMPARTMENT, 54" WIDE - DARK GRAY	LP	E-23
096060-14-000	SY	CARPET-12' ROLL - B07/B22 - CAMEO BLUE/STORMY BLUE	LOUNGE	E-24 - F-01
208080 1E 200	CV	INCREMENTS OF 4 SY	SEALANTS & FASTENERS	
096060-15-000	51	CARPET-12 ROLL, BOB - AUTUMN LEAVES - INCREMENTS OF 4 SY	WATER & SEWAGE	F-05 - F-11
096060-26-000	ev	FROM: 00-00-00 THRU: 02-10-91	WINDOW, VENT AND	E 40 0 40
090000-20-000	31	CARPET-12' ROLL, BOB - AUTUMN LEAVES - INCREMENTS OF 4 SY	EXTERIOR DOOR	F-12 - G-10
096060-16-000	ev	FROM: 02-11-91 THRU: 99-99-99 CARRET-12 BOLL, BOR, WINTER FOREST, INCREMENTS OF 4 BY		
047034-02-000		CARPET-12 ROLL - BO9 - WINTER FOREST - INCREMENTS OF 4 SY PLASTIC-CARPET, 4 WIDE - CLEAR POLY		
075233-01-000		PLASTIC-CARPET, 4 WIDE - CLEAR POLY PAD-CARPET, 3/8" X 6" ROLL		
4 (JEJJ V 1 V 1 V 1 V 1 V 1 V 1 V 1 V 1 V 1 V	. J.			
		TADE-CARRET SEAM MEAT-DONG		
076314-02-000	FT	TAPE-CARPET SEAM, HEAT-BOND TRIBLE COR 72" X 1" X 10" - WOOD		
	FT EA	TAPÉ-CARPET SEAM, HEAT-BOND TRIM-FLOOR, 72" X 1" X 1/2" - WOOD TRIM-J, CARPET - 1.2" X .5" ANGLE - 10" LONG - PVC - BEIGE		

CURTAIN, CUBHION & PAD GROUP (CONTINUED)

PRIVER & PASSENGER BUCKET SEATS

(807/822 CAMEO BLUE/STORMY BLUE) (808 - AUTUMN LEAVES) (800 - WINTER FOREST)

(201/217 CYME:0 BEODE LOWEL BEDE) (200 - VO LOWE FEVARE) (200 - AMIEM LOMER)				
KEY PART NUMBER	U/M	DESCRIPTION		
101171-01- B 07	EA	SEAT-BUCKET, W/O BASE OR SKIRT - BUT - CAMEO BLUE		
101171 01 5-5		FHOM: 00-00-00 THRU: 02-10-91		
101171-01- B 08	EA	SEAT-BUCKET, W/O BASE OR SKIRT - 1308 - AUTUMN LEAVES		
101171-01-B09	ΕA	FROM: 00-00-00 THRU; 02-10-91 SEAT-BUCKET, W/O BASE OR SKIRT - 809 - WINTER FOREST		
		FRCV1: 00-00-00 THRU: 02-10-91		
101171-01- B 10	EA	SEAT-BUCKET, W/O BASE OR SKIRT - B22 - STORMY BLUE		
101171 04 807		FROM; 00-00-00 THRU; 02-10-91		
101171-0 4-8 07	ĖΑ	SEAT-BUCKET, W/O BASE OR SKIRT - 807/B22 FROM: 02-11-91 THRU; 99-99-99		
101171-04-B08	EA	SEAT-BUCKET, W/O BASE OR SKIRT - BOB - AUTUMN LEAVES		
		FROM: 02-11-91 THRU: 99-9(1-99		
101171-04-B09	EA	SEAT-BUCKET, W/O BASE OR SKIRT - BO9 - WINTER FOREST		
M03445-24-B07	E.A	FROM: 02-11-91 T//RU: 99-99-99 COVER-BACK, B07/B22 - CAMEO BLUE/STORMY BLUE		
M03445-24-B06	EA	COVER-BACK, BOX - AUTUMN LEAVES		
M03445-24-B09				
		COVER-BACK, BO9 - WINTER FOREST		
M03445-25-B07	EA	COVER-SEAT, BO7/B22 - CAMEO BLUE/STORMY BLUE		
M03445-25-B08	FA	FROM: 00-00-00 THRU: 02-10-91 COVER-SEAT, BOB - AUTUMN LEAVES		
	-	FROM: 00-00-00 THRU; 02-10-91		
M03445-25-B09	EA	COVER-SFAT, BO9 - WINTER FOREST		
		FROM: 00-00-00 THRU: 02-10-91		
M03445-36-B07	EA	The second contract of		
M03445-36-B08	EA	FROM: 02-11-91 THRU: 99-99-99		
M03773-36-B08		COVER-SEAT, BOB - AUTUMN LEAVES FROM: 02-11-91 THRU: 99-99-991		
M03445-36-B09	EA	COVER-SEAT, BO9 - WINTER FOREST		
		FROM: 02-11-91 THRU: 99-99-99		
M80906-04-000	EA	FRAME-SEAT, BACK & SPRING		
080731-02-000	EA	HINGE-SLAVE, RECLINER, LEFT HAND		
081362-01-000	EA	BRACKET-ARMREST, RIGHT HAND		
081362-02-000	EA			
101125-01-000	EA			
080243-43-B07	EA	ARMREST-BUCKET SEAT, RIGHT HAND - B07/B22		
080243-43-B08	EA	ARMREST-BUCKET SEAT, RIGHT HAND - BOS - AUTUMN LEAVES		
080243-43-B09	EA	ARMREST-BUCKET SEAT, RIGHT HAND - BO9 - WINTER FOREST		
0 80243-44-B 07	EA	ARMREST-BUCKET SEAT, LEFT HAND - B07/B22		
080243-44-B08	EA	ARMREST-BUCKET SEAT, LEFT HAND - BOB - AUTUMN LEAVES		
080243-44-809	EA	ARMREST-BUCKET SEAT, LEFT HAND - BOS - WINTER FOREST		
M80243-43-B07	EA	COVER-ARMREST, BUCKET SEAT - RH - B07/B22		
M80243-43-B08	EA	COVER-ARMREST, BUCKET SEAT - RH - BOS - AUTUMN LEAVES		
M80243-43-B09	EA	COVER-ARMREST, BUCKET SEAT - RH - BO9 - WINTER FOREST		
M80243-44-807	EA	COVER-ARMREST, BUCKET SEAT - LH - B07/B22		
M30243-44-B08		COVER-ARMREST, BUCKET SEAT - LH - BOS - AUTUMN LEAVES		
M80243-44-B09	EA	COVER-ARMREST, BUCKET SEAT - LH - BO9 - WINTER FOREST		
061361-01-000	EA	ROD-ARMREST, METAL		
069368-05-000		FRAME-CABLE, REMOTE RECLINE		
089369-08-000		FRAME-RECLINER, BUCKET SEAT - W/CABLE SHIELD		
089368-04-000	EA	FRAME-CABLE, REMOTE SWIVEL		
097683-02-000		BRACKET-MOUNT, REMOTE		
22722		FROM: 00-00-00 THRU: 02-10-91		
097683-03-000	EA	BRACKET-REMOTE, SIDE MOUNT		
071126-24-AA1	EA	SKIRT-BUCKET SEAT, B07/B22 - CAMEO BLUE/STORMY BLUE		
071126-24-B03 071126-24-B09		SKIRT-BUCKET SEAT, BOB - AUTUMN LEAVES		
069246-02-000		SKIRT-BUCKET SEAT, BO9 - WINTER FOREST		
069246-05-700	EA	ADJUSTER-BIJCKET SEAT W/O LOCK, FORWARD AND BACK SPRING-ADJUSTER, FOR REMOTE		
069246-05-000	EV	ADJUSTER-SEAT/CHAIR, W/REMOTE		
069246-05-700	FA	SPRING-ADJUSTER, FOR REMOTE		
069246-05-701	FA	CLIP-CABLE, FOR REMOTE		
069565-29-000		BAR-SEAT BELT, BUCKET SEATS - 20"		
093481-04-000	EA	TOP PLATE-PEDESTAL, BUCKET SEAT - W/O SEATBELT BAR		
069585-08-000	ĒA	BASE-BUCKET SEAT, BOLTS TO FLOOR - VERTICAL 8"		
092759-01-000	EA	PEDESTAL-TELESCOPING, PASSENGER		
09 2759-01-700		HEAD-POWER, TELESCOPING PEDESTAL		

CURTAIN, CUSHION & PAD GROUP (CONTINUED)

DRIVERS POWERED SEAT OPTION LESM

		DESCRIPTION
089585-39-000	EA	PLATE-TOP, BUCKET BEAT - POWERED
071126-26-AE6		SKIRT-BUCKET SEAT, B07/B22 - CAMEO BLUE/STORMY SLUE
071126-26-B06	EΑ	SKIRT-BUCKET SEAT, BOB - AUTUMN LEAVES
071126-26-B09	EA	SKIRT-BUCKET SEAT, BO9 - WINTER FOREST
081373-01-000		UNIT-POWER, BUCKET SEAT - 6 WAY
081373-01-700		SWITCH-CONTROL, WIL BRACKET
C69585-37-OOO	EA	PLATE-SUB, VERTICAL - 5"
096806-01-000		SPACER-PEDESTAL, DRIVER

BEAT BELTS & HARDWARE

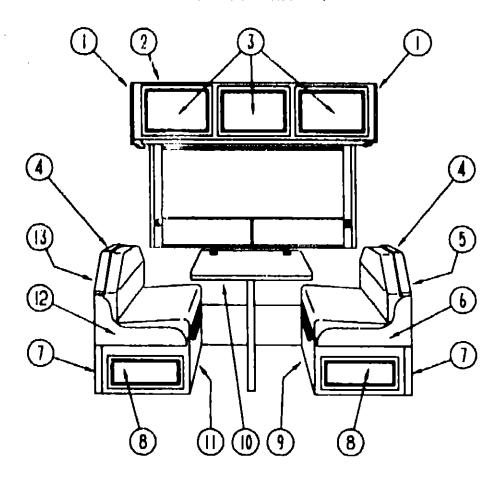
KEY PART NUMBER	U/M DESCRIPTION
007021-01-000	EA BELT-SEAT, 2" X 90" - BLACK

1991 WINNEBAGO TABLE OF CONTENTS

NTRODUCTION IDBREVIATIONS	A-01 - A-02 A-03		
LPHABETICAL INDEX	A-04 - A-06		
VCN28RT	A-07 - G-10		
MCN33BO	0.44 1.20		

FLOOFI PLAN	A-07 - A-08
ACCESSORIES	A-09 - A-24
BATH	B-01 - B-04
BEDROOM	∂-05 - B-08
CHASSIS	B-09 - C-06
C C & PAD	C-07 - C-18
DINETTE	C-19 - C-20
DRIVERS	C-21 - C-24
ELECTRICAL	D-01 - D-08
EXTERIOR BODY	D-09 - D-18
GALLEY	D-19 - E-02
HEATING & A/C	E-03 - E-06
NTERIOR FINISH	E-09 - E-13
LABEL	E-14 - E-22
LP ·	E-23
LOUNGE	E-24 - F-01
SEALANTS & FASTENERS	F-02 - F-04
WATER & SEWAGE	F-05 - F-11
WINDOW, VENT AND	
EXTERIOR DOOR	F-12 - G-10

DINETTE GROUP

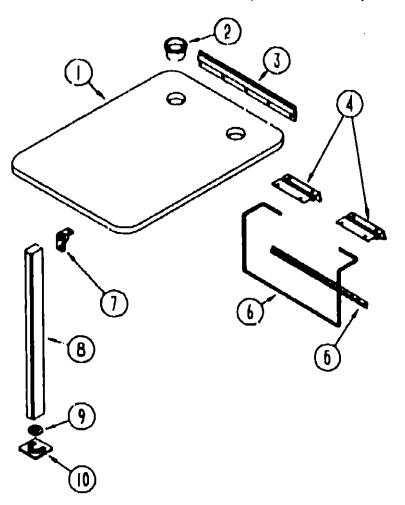


OVERHEAD CABINET WILIGHT, SPEAKER & RECEPTACLE

KEY	PART NUMBER	U/M	DESCRIPTION
1	092747-01- B 07		END CAP-CABINET, OVERHEAD - FRONT OR REAR
2	MO4154-01-B07		CABINET-OVERHEAD, DINETTE - W/O DOORS OR HARDWARE
3	P00520-01-B07	EA	DOOR-CABINET, W/O HARDWARE - 14.4" X 21.9"
4	098454-01-AE8	EA	PAD-BACKREST TOP, DINETTE - CAMEO BLUE/STORMY BLUE - B07/B22
4	098454-01-B08		PAD-BACKREST TOP, DINETTE - BOB - AUTUMN LEAVES
4	096454-01-B09		PAD-BACKREST TOP, DINETTE - BO9 - WINTER FOREST
5	M04069-01-AB6	EA	CABINET-BACKREST, FRONT - W/O DOORS OR HARDWARE
6	098432-01-AE8	EA	PAD-SEAT EDGE, DINETTE - FRONT - CAMEO BLUE/STORMY BLUE - B07/B22
6	098432-01-B08	EA	PAD-SEAT EDGE, DINETTE - FRONT - BOS - AUTUMN LEAVES
6	098432-01-B09		PAD-SEAT EDGE, DINETTE - FRONT - BO9 - WINTER FOREST
7	098433-01-AE8	EA	PAD-SEATBASE EDGE, DINETTE - CAMEO BLUE/STORMY BLUE - B07/B22
7	098433-01-B06	EA	PAD-SEATRASE EDGE, DINETTE - BOS - AUTUMN LEAVES
7	096433-01-B09	EA	PAD-SEATBASE EDGE, DINETTE - BO9 - WINTER FOREST
	P00520-19-B07	EA	DOOR-CABINET, W/O HARDWARE - 10" X 19"
8	MO4070-01-B07	EA	CABINET-SEATBASE, FRONT - W/O DOORS OR HARDWARE
9	M92743-05-B07	EA	TABLE-DINETTE, W/O HARDWARE
10	M04070-03-B07	EA	CABINET-SEATBASE, REAR - W/O DOORS OR HARDWARE
11	098432-02-AE8	EA.	PAD-SEAT EDGE, DINETTE - REAR - CAMEO BLUE/STORMY BLUE - B07/B22
11	098432-02-B08	EA	PAD-SEAT EDGE, DINETTE - REAR - BOB - AUTUMN LEAVES
11	098432-02-B09	EA	PAD-SEAT EDGE, DINETTE - REAR - 809 - WINTER FOREST
12	M04069-03-AE6		CABINET-BACKREST, REAR - W/O DOORS OR HARDWARE
	070578-01-B27	EΛ	
	070578-01-B05	EA	BUTTON-SNAP TOP, #30 - BOB - AUTUMN LEAVES
	070578-01-B09	EA	BUTTON-SNAP TOP, #30 - BOE - WINTER FOREST
			SEAT BELTS & HARDWARF

KEY PART NUMBER U/M DESCRIPTION EA BELT-SEAT, 2° X 90° - BLACK EA WASHER-FL-7/16 WIDE ZN EA NUT-HEX, SER FLG LK - 7/16-20 ZN EA WASHER BRACKET-SEAT BELT, 4° DIAMETER 007021-01-000 000E13-20-00B 000D44-07-00B 057759-01-000

DINETTE GROUP (CONTINUED)



DINETTE TABLE & COMPONENTS

KEY	PART NUMBER	U/M	DESCRIPTION
1	M02115-09-B03	EA	TABLE-DINETTE, W/O EDGE BAND OR HARDWARE
	004354-01-000		BUMPER-CABINET DOOR, RUBBER - BROWN
2	064781-06-000		HOLDER-CUP, TWO STEP - OFF WHITE
3	053200-05-000		BRACKET-TABLE SUPPORT, UPPER WALL MOUNTED - 23.5" - BEIGE
4	088410-01-000	EA	BRACKET-LIFT, TABLE MOUNTED - BEIGE
5	024281-07-000		BRACKET-LIFT ROD, LOWER WALL MOUNTED - 22.12" - BEIGE
6	024275-11-000	EA	ROD-TABLE LIFT, 8" X 18.5" - BEIGE
7	093550-01-000	EA	BRACKET-FOLDING LEG
8	092708-01-Y15	EA	LEG-TABLE
9	092593-01-04A	EA	CATCH-TABLE LEG, BEIGE
10	049493-08-000		FLOOR CATCH - TABLE LEG - TAN

COUCH OPTION L63B - US & CANADIAN PEDESTAL TABLES & HARDWARE

Y PART NUMBER	U/M	DESCRIPTION
009040-04-000	EA	LEG-PEDESTAL TABLE, 27.5" X 2.25" OD - BROWN
041194-01-000		BASE-TABLE, FLUSH - FLOOR MOUNTED
042438-02-000	EA	DOWEL-WOOD, 2" X 2"
009040-03-000	EA	BASE-TABLE, RAISED - TABLE MOUNTED
081298-01-B07		TABLE-PEDESTAL, 17" X 24" TOP - W/O HARDWARE

COUCH OPTION L638 - US & CANADIAN CABINET OVER COUCH

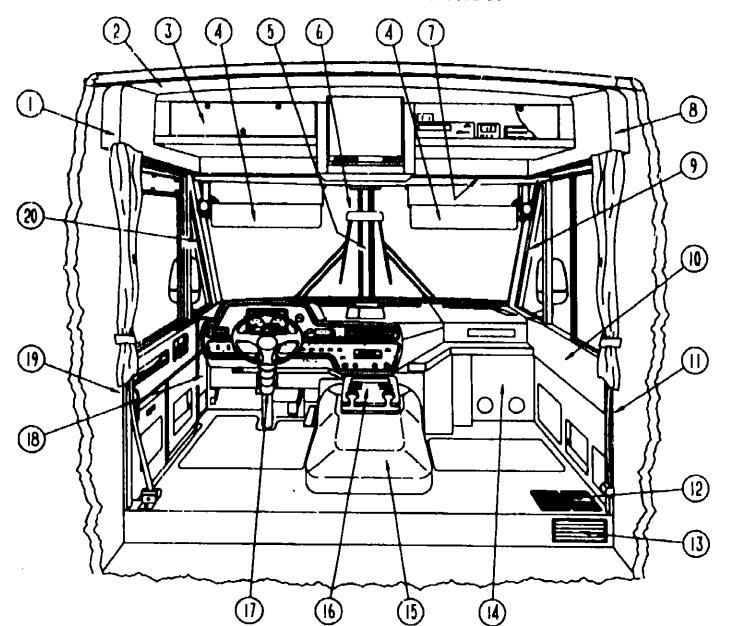
KEY PART NUMBER	I/M DESCRIPTION	
M04154-07-B07	A CABINET-OVERHEAD, DINETTE	- W/O DOORS OR HARDWARE
092747-01-B07	A END CAP-CABINET, OVERHEAD	
P00520-01-B07	A DOOR-CABINET, W/O HARDWA	

1991 WINNEBAGO **TABLE OF CONTENTS**

INTRODUCTION	A-01 - A-02
ABBREVIATIONS ALPHABETICAL INDEX	A-03 A-04 - A-08
WCN28RT	A-07 - G-10
WCN32RQ	G-11 - L-20

FLOOR PLAN	A-07 - A-08
ACCESSORIES	A-09 - A-24
BATH	B-01 - B-04
BEDROOM	B-05 - B-08
Chassis	B-09 - C-06
C C & PAD	C-07 - C-18
DINETTE	C-19 - C-20
DRIVERS	C-21 - C-24
ELECTRICAL	D-01 - D-08
EXTERIOR BODY	D-09 - D-18
GALLEY	D-19 - E-02
HEATING & A/C	E-03 - E-08
INTERIOR FINISH	E-09 - E-13
LABEL	E-14 - E-22
LP	E-23
LOUNGE	E-24 - F-01
SEALANTS & FASTENERS	F-02 - F-04
WATER & SEWAGE	F-05 - F-11
WINDOW, VENT AND	
EXTERIOR DOOR	F-12 - G-10

DRIVERS COMPARTMENT GROUP



DRIVERS COMPARTMENT

KEY	PART NUMBER	U/M	DESCRIPTION
1	092471-04-01A	EA	TRIM-OVERHEAD, DRIVER SIDE - OFF WHITE
	092472-01-01A	EA	TRIM-SIDE, LOWER - DR & PASS - 15.5" LONG - OFF WHITE
	092471-01-01A	EΛ	TRIM-SIDE, UPPER PASSENGER - OFF WHITE - 33 1/4"
	092471-02-01A	EA	TRIM-SIDE, UPPER DRIVER - OFF WHITE - 33 1/4"
	092472-02-01A	EA	TRIM-SIDE, SIDE - LOWER DR & PASS - 15.5" LONG - OFF WHITE
2	100698-01-B07	ΓA	CABINET FACE-OVERHEAD, TV
	100622-01-01A	EA	BRACKET-CABINET, TV - OFF WHITE
	P00957-01-B07		SHELF-OVERHEAD, FRONT PASSENGER - VINYL COVERED
	P00957-02-B07	EA	SHELF-OVERHEAD, FRONT DRIVER - VINYL COVERED
	P0095& -01- B 07	EA	SHELF-OVERHEAD, CENTER - VINYL COVERED
	100707-01-000	EA	SPACER
	P00520-84-B07	EA	DOOR-CABINET, W/O HARDWARE - 14.4" X 16.1"
3	100708-03-000	EA	DOOR-G! ASS, TV CABINET - W/O HARDWARE - 6.3" X 27"
	100710-01-01A	EA	LOCK-TWIST TYPE
	100711-01-01A	EA	HINGE-DOOR, GLASS
	101272-01-000		CATCH-GLASS DOOR
	101766-01-000	EA	PIN-SUPPORT, GLASS DOOR
4	082286-05-B 07	EA	SUNVISOR-DRIVER OR PASSENGER - OFF WHITE
	100423-01-01A	EA	PLATE-MOUNT, SUNVISOR - TRIANGLE SHAPED - PLASTIC
	000G39-10-12D	EA	SCREW-SF/DR, 10-16 X 3/4 PPH - BLACK
	007211-01-000	EA	HINGE-SUNVISOR
	074012-01-000	EA	CLIP-SUNVISOR, SQUARE - PINCH ON
	085709 -01-000	EA	MOUNT-SUNVISOR, CLIP TYPE - BLACK
	102377-01-000	EA	BRACKET-SUNVISOR, 1 PIECE - STEEL7
5	077114-07-000	EA	COVER-CENTER PILLAR, WINDSHIELD - BEIGE
5	077114-03-000	EA	COVER-CENTER PILLAR, WINDSHIELD - BEIGE - UNCUT
6	040714-01-700	EA	MIRROR INSIDE REAR VIEW KIT
7	093884-01-700	EA	HEADLINER-FRONT, PLASTIC - OFF WHITE

DRIVERS COMPARTMENT GROUP (CONTINUED)

KEY	PART NUMBER	LI/MA	DRIVERS COMPARTMENT CON'T DESCRIPTION
8	092471-03-01A		
_	092472-01-01A	ĒĀ	TRIM-OVERHEAD, PASSENGER SIDE - OFF WHITE
Ð	092584-01-01A	FA	TRIM-SIDE, LOWER - DR & PASS - 15.5" LONG - OFF WHITE
	092582-01-01A	EA	COVER-A PILLAR, PASSENGER - BEIGE
11	097240-01-01A	FA	PANEL-KICK, LOWER PASSENGER SIDE - BEIGE
• •	092585-01-0 (A	IFA	COVER-B PILLAR, PASS - 56" X 2,1" - PLASTIC - OFF WHITE COVER-HINGE PILLAR, PASSENGER - BEIGE
12		FA	GRILLE-FLOOR, HEATING - 9,3" X 5,4" - BROWN
13	093614-0%-01A	FA	GRILLE-RETURN AIR, FURNACE - 15.6" X 7.6" - BROWN
14	095757-01-H07	FA	COVER-HEATER, W/2 LOUVERED OUTLETS - 10.2" X 17.5" - B07
14		FA	COVER HEATER, W/2 LOUVERED OUTLETS - 10.2" X 17.5" - 808
	096757-01-B09	FA	COVER-HEATER, W/2 LOUVERED OUTLETS - 10.2" X 17.5" - B09
	097552-01-000	EA	COVER-MOTOR W/O CARPET
	075564-01-000	EA	BRACKET-MOUNTING, MOTOR COVER
	092406-01-000	EA	TRIM-MOTOR COVER, ALUMINUM
	039623-01-000	FT	SEAL-MOTOR GOVER, RUBBER BULB TYPE - BLACK
16	, –	EA	TRAY-BEVERAGE, WOOD
	096911-01-01A	ĒĀ	INSERT-DEVERAGE TRAY
	M04032-01-AB1	ĒΑ	DOWFL-WOOD STAINED
17	078245 UT 000	EA	BOOT-STEERING COLUMN
			FROM: 00-00-00 THRU: 91-04-01
17	103490 01 000	EA	BOOT-COLUMN, 91 CHEVY, BOTTOM
	·		FROM: 91-04-02 THRU: 00-00-00
17	103498 03 000	EA	POOT-COLUMN, 91 CHEVY, TOP
			FROM: 91-04-02 THRU: 00-00-00
18	092583-02-01A	EA	PANEL-KICK, LOWER DRIVER SIDE - BEIGE
19	097239-01-01/.	1	COYER-B PILLAR, DR - 58" X 2.2" - PLASTIC - OFF WHITE
	091990-01-01A	E/	SEAT BELT-SHOULDER HARNESS - DRIVERS/PASSENGERS - BLACK
	091990-01-70 0	EA	BOLT COVER
	091990-02-01A	EA	PRACKET-SEAT BELT, DRIVERS - FLOOR MOUNT
	092585-02-01A	EA	COVER-HINGE PILLAR, DRIVER - BEIGE
e -	093899-02-000	EA	PL/TE-STRIKER BOLT
20		EA	COVER-A PILLAR, DRIVER - BEIGE
	091990-01-01A	EA	SEAT BELT-SHOULDER HARNESS - DITIVERS/PASSENGERS - RI ACK
	091990-01-700	EA	COVER-BOLT, SEATBELT - BLACK
	081201-01-000	EA	MAT-FLOOR, FRONT - DRIVER
	081202-01-000	EA	MAT-FLOOR, FRONT - PASSENGER FORD OPTION - L16K - US
KE	Y PART NUMBER	U/M	DESCRIPTION
	100602-03-01A		PANEL-INSTRUMENT, UPPER W/CUTOUTS - "CHIEFTAIN" - BLACK
			1991 FORD - MOUNTS CLUSTER
	101025-02-01A	EA	PANEL-DASH, LOWER W/CUTOUTS - FORD - 11.9" LONG - BLACK
	101024-03-01A	EA	PANEL-DASH, LOWER W/CUTOUTS - FORD - 30.7" LONG - BLACK
		_,	DRIVER SIDE - MOUNTS RADIO
g 4 5	W BABB 100		CANADIAN OPTION L265 ,L27E - FORD & CHEVY
KE	Y PART NUMBER	U/M	DESCRIPTION

EA CLUSTER-INSTRUMENT, KILOMETER - FORD CHASSIS-10849-23

EA CLUSTER-INSTRUMENT PANEL, KILOMETERS - GAS - GM# 25088535

EA CLUSTER-INSTRUMENT PANEL, KILOMETERS - GAS - GM# 16138135
EA WIRE ASM-DAYTIME RUNNING LIGHTS

FROM: 00-00-00 THRU: 11-04-90

FROM: 00-00-00 THRU: 11-04-90

NOT IN THIS OPTION AFTER 11-04-90

EA WIRE ASM-DAYTIME RUNNING LIGHTS, W/FUSE

1991 WINNEBAGO TABLE OF CONTENTS

INTRODUCTION ABBREVIATIONS	A-01 - A-02 A-03
ALPHABETICAL INDEX	A-04 - A-06
WCN26RT	A-07 - G-10
WCN32RO	G-11 - 1 -20

1991 WCN28RT INDEX

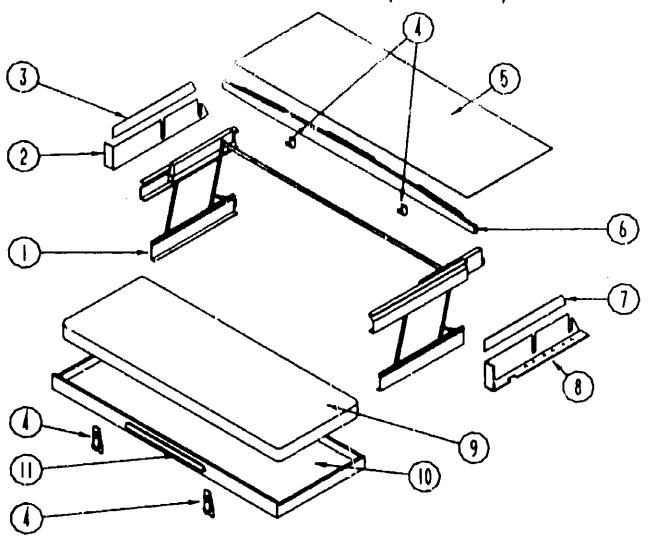
FLOOR PLAN	A-07 - A-08
ACCESSORIES	A-09 - A-24
BATH	13-01 - B-04
BEDROOM	13-05 - B-08
CHASSIS	13-09 - C-06
C C & PAD	C-07 - C-18
DINETTE	C-19 - C-20
DRIVERS	C-21 - C-24
ELECTRICAL	D-01 - D-06
EXTERIOR BODY	D-09 - D-18
GALLEY	D-19 - E-02
HEATING & A/C	E-03 - E-08
INTERIOR FINISH	E-09 - E-13
LABEL	E-14 - E-22
LP	E-23
LOUNGE	E-24 - F-01
SEALANTS & FASTENERS	F-02 - F-04
WATER & SEWAGE	F-05 - F-11
WINDOW, VENT AND	
EXTERIOR DOOR	F-12 - G-10

094794-02-000

094796-01-000

094796-03-000 100158-01-000 100159-01-000

DRIVERS COMPARTMENT GROUP (CONTINUED)



FRONT BUNK-SINGLE (OPT 523)

KEY	PART NUMBER	U/M	DESCRIPTION
1	076760-02-000	EA	BUNK HARDWARE
	076760-02-700	EA	SPRING-GAS-BUNK HARDWARE
2	Ú92471-02-011	EA	TRIM-SIDE, UPPER DRIVER - OFF WHITE - 33 1/4"
3	092472-02-0 i		'RIM-SIDE, SIDE - LOWER DR & PASS - 15.5" LONG - OFF WHITE
4	042541-04-700	EA	LATCH ASM-W/STRIKE, (2 SETS) - BRASS
	092471-04-01A		TRIM-OVERHEAD, DRIVÈR SIDÉ - OFF WHITE
	042541-05-000	EA	STRIKE-BRASS
	049465-04-000	EA	SCREW, 10-16 X 1 PTH W/WASHER - BEIGE
	075943-02-000	EA	BRACE-ANGLE, W/HOLES - 1" X 1.5" X 14"- ALUMINUM - BEIGE
5	074497-14-000	SF	PANELING-CEILING, 4' X 8' - INCREMENTS OF 32 SF
	093884-01-700	EA	HEADLINER-FRONT, PLASTIC - OFF WHITE
6	M93055-01-Y12	EA	BOARD-BUNK, TRIM - CEILING MOUNTED
	016604-05-000	EA	BRACE-L/ANGLED, 2.5" - OFF WHITE
7	092471-01-01A	ĒΑ	TRIM-SIDE, UPPER PASSENGER - OFF WHITE - 33 1/4"
8	092472-01-01A	EA	TRIM-SIDE, LOWER - DR & PASS - 15.5" LONG - OFF WHITE
9	079145-04-000	EA	CUSHION-BUNK, OVERHEAD - 4" X 34" X 78" - B03/B04
	M79145-04-000	EA	COVER-BUNK CUSHION, OVERHEAD - 4" X 34" X 78" - AA8 & AA9
10	061717-04-Y12	EA	BED-BUNK, FRONT
11	094658-01-Y12	EA	HANDLE-BUNK, OAK

DRIVERS COMPARTMENT GROUP (CONTINUED) DASH & COMPONENTS

·		DASM & COMPONENTS				
KEY PART NUMBER	U/M	DESCRIPTION	1991 WINNER	(3O		
076 867-01-00 0	EA	BRACKET-V, LIPPED - 3.5" X 1" - STEEL - W/O SCREW HOLES	TABLE OF CONTENTS			
076 867-02-00 0	EΑ	BRACKET-V, LIPPED - 8.4" X 1" - STEEL - W/SCHEW HOLES	TABLE OF CONT	E;1419		
076972 -01-00 0		BRACKET-V, LIPPED - 2.7" X 1" - STEEL - W/O SCREW HOLES				
077001-01-000	EA	A MARIE MODELL MACHINES IN LINES AND	INTRODUCTION	A-01 · A-02		
024990-01-000	EA	OUTLET-DEFROSTER, WITH SWIVEL - 2" - TAN	ARGREVIATIONS	A-03		
076783-02-000	EA	LOUVER/BEZEL-BLACK, 2 1/2"	ALPHABETICAL INDEX	A-04 - A-08		
0 76788 -02- 000		CYLINDER-CARDBOARD, LAMP	WCN28RT	A-07 - G-10		
0767 88- 03-000		LAMP PLATE	WGN32RQ	G-11 - L-20		
0767 88 -04-000		LAMP PLATE/TURN SIGNAL				
076797-02-000	EA	PANEL-INSTRUMENT, WILOUVER CUTOUT 15.5" X 2.5" BLACK-PASSENGER SIDE				
		FROM: 00-00-00 THRU: 08-03-90				
076797-03-000	EA	PANEL-INSTRUMENT, WILOUVER CUTOUT - 15,5" X 2 5" - BLACK				
		W/O BORDER - PASSENGER GIDE				
		FROM: CG-04-90 THRU; 90-99-99				
079364-01-000		SWITCH-ON/OFF ROCKER, BROWN				
077031-01-000		FILM-BLACK, 1" X 1.75"				
077031-02-000		FILM-AMBER, 1" X 1.75"				
077069-02-000	EA	CABLE-ANTENNA, EXTENSION - 96"				
077075-01-000		GASKET-INSTRUMENT PANEL TO DEFROSTER PLENUM - 6" X 11,3" HOLE SIZE				
077075-02-000		GASKET-INSTRUMENT PANEL TO DEFROSTER PLENUM - 6" X 10.2" HOLE SIZE				
079382-01-000		SCREW-SOCKET, 8-18 X 1" - BLACK				
081007-01-000		LIGHT-INDICATOR, LVS 1436				
081377-01-700		ADHESIVE-CYANOACRYLATE, 10 GIRAM TUBE				
081914-01-000		BUMPER-RUBBER, ROUND43° DIAMETER - BLACK				
085252-02-Y10		TOP-PADDED DASH, PASSENGER SIDE - VINYL - BEIGE				
066272-02-000		SWITCH-ROCKER, 3 POSITION - DPDT				
086273-01-000		RELAY-BATTERY DISCONNECT				
086273-01-700		TERMINAL WIRE ASM				
086285-01-000		SPACER-NYLON, .5" OD X .257" ID	4004 1110110000			
087201-01-000 090979-01-000		LIGHT-DUMP VALVE	1991 WCN28RT	NDEX		
091930-02-000		PLUG-INSTRUMENT PANEL, 11.5 MM				
091930-02-000	EA	DUCT-DEFROSTER, W/O SIDE OUTLET - ARA# 0571020 FROM: 00-00-00 THIFIU: 07-22-90	FLOOR PLAN	A-07 - A-08		
091930-03-000	EΔ	DUCT-DEFROSTER, W/O SIDE OUTLET - AHA 0571109	ACCESSORIES	A-09 - A-21		
031330-03-000	בת	FROM: 07-23-90 11HRU: 99-9(+-)	BATH	B-01 - B-04		
093921-01-000	⊊Λ	PLATE-MOUNTING, PEDESTAL	BEDROOM	B-05 - B-08		
097372-01-01A		SWITCH-ON/OFF, SPST	CHASSIS	B-09 - C-06		
097372-05-01A		SWITCH-ON/OFF/MOMENTARY	C C & PAD	C-07 - C-18		
097372-06-01A		SWITCH-BLANK	DINETTE	C-19 - C-20		
097372-07-01A		SWITCH-ON/MOMENTARY (OFF)	DRIVERS	C-21 - C-24		
097372-08-01A		SWITCH-ON/ON	ELECTRICAL	D-01 - D-08		
100602-D1-D1A		PANEL-INSTRUMENT, UPPER W/CUTOUTS - "CHIEFTAIN" - BLACK	EXTERIOR BODY	D-09 - D-18		
	_ `	FROM: 00-00-00 THRU: 02-10-91	GALLEY	D-19 - E-02		
100602-04-01A	EA	PANEL-INSTRUMENT, UPPER WICUTOUTS - NO LOGO - BLACK	HEATING & A/C	E-03 - E-08		
		FROM: 02-11-91 THRU: 03-17-91	INTERIOR FINISH	E-09 - E-13		
100602-07-01A	EA	APPLIQUE-INSTRUMENT PANEL, "CHIEFTAIN" - BLACK	LABEL	E-14 - E-22		
		FROM: 02-11-91 THRU: 03-17-91	LP LOUNGE	E-23		
100602-05-01A	EA	PANEL-INSTRUMENT, UPPER W/CUTOUTS - NO LOGO - BLACK	SEALANTS & FASTENERS	E-24 - F-01		
		FROM: 03-18-91 THRU: 99-99-99	WATER & SEWAGE	F-02 - F-04 F-05 - F-11		
100602-08-01A	EA	APPLIQUE-INSTRUMENT PANEL, "CHIEFTAIN" - BLACK	WINDOW, VENT AND	L.03 • L-11		
		FROM: 03-16-91 THRU: 99-99-99	EXTERIOR DOOR	F-12 - G-10		
101024-01-01A	ĒΑ	PANEL-DASH, LOWER WICUTOUTS - CHEVY - MOUNTS RADIO - BLACK	EATERIOR DOOM	1 - 12 - G-10		
101025-02-01A	EA	PANEL-DASH, LOWER W/CUTOUTS - 11,9* LONG - BLACK				
101055-01-01A	EA	PANEL-DASH, LOWER (MIVER SIDE - PLASTIC - BEIGE				
		LOCATED JUST ABOVE CITEERING COLUMN				
076788-01-000		SOCKET-MINI BAYONET LAMP, DASH				
088476-01-000		SOCKET-CONNECTOR				
077407-01-000		BRACKET-HOOD RELEASE CABLE				
102087-01-000		CABLE-HOOD RELEASE				
076867-01-000		BRACKET- INSTRUMENT PANEL - 3.5"				
077001-01-000		ANGLE-MOUNTING, ROOF PANEL - V ANGLE - 3" X 2.4" X 1.5"				
024460-04-000		GAUGE-VACUUM		•		
078245-01-000	FA	BOOT-STEERING COLUMN, VINYL - BLACK - CHEVY				
102122-01-B07		TOP-PADDED DASH, DRIVER SIDE - VINYL - BEIGE				
076734-05-000	FA	TRAY-DASH PANEL, PASSENGER SIDE - PLASTIC - BEIGE				
096241-03-000 089294-01-000		SWITCH-BLANK				
003234-01-000	EA	LIGHTER ASM-CIGARETTE	_			
		C-2	A			

ELECTRICAL GROUP

ELECTRICAL CONVERSION OPTION L049 - EXPORT

KEY PART NUMBER	11/04	DESCRIPTION
008054-01-000		CORD-POWER, 10/3 WIRE - 30 AMP - 25'
000G11-08-08B		SCREW, 8-18 X 1/2 PPH ZN
000G11-10-16B		SCREW, 10-16 X 1 - PPH ZN
000G67-10-12B	EA	SCREW, 10-12 X 3/4 - PPH ZN
008026-01-000	FT	WIRE-12/2, ROMEX - W/GROUND
008289 -01-000		BOX-ELECTRIC, STEEL - 1/2" AND 3/4" KNOCKOUTS - 4" X 4"
008311-01-000		CONNECTOR-WIRE NUT, INSULATED - RED
008314-01-000		CONNECTOR-WIRE NUT, INSULATED - GRAY
008328-01-000		TERMINAL-RING, 12/10 WIRE - #10 STUD FIT
008331-01-000		TERMINAL-RING, TONGUE - #4 WIRE - 3/8" STUD - COPPER
008355-01-000	EA	
008356-01-000	EA	
041953-01-000	Fī	
C73937-03-000	EA	· · / · · · - / · · · · · · · ·
073937-01-700	EA	
074890-01-000	EA	BOX-EXTENSION, STEEL - OPEN SIDES - 4" X 4" X 1 1/2"
008294-01-000	EA	
091213-01-000	EA	
092615-01-000	EA	
094809-01-000		LOAD CENTER-240 VOLT, 125 AMP
094810-01-000	EA	
094811-01-000	EA	· · · · · · · · · · · · · · · · · · ·
35.15.11-01-000		DIRECTI BREAKEN DOUBLE 20 AMP, GE 1HGL2120

CANADIAN OPTION L265

EY PART NUMBER U/M DESCRIPTION 009089-02-000 EA LIGHT-PORCH, RECESSED - CANA 008089-01-700 EA LENS-LIGHT, RECESSED - PORCH
--

FORD OPTION L16K - US & CANADIAN

Y PART NUMBER	UM	DESCRIPTION
063749-02-000	EA	HOUSING-HEADLAMP, 2 BULB
098674-01-000		NUT-HEADLAMP, BLACK
098675- 01 -00 0	EA	KNOP-HEADLAMP, W/SHAFT
088476-01-000		SOCKET-CONNECTOR

INTERIOR LIGHTS

PART NUMBER	UM	DESCRIPTION .
087201-01-000		LIGHT-DUMP VALVE
090363-05-000		LIGHT-READING, DOUBLE - BLACK
000103-01-000		BULB-AISLE LIGHT, NUMBER 53 - 12 V - ,12 AMP
081424-01-000	EA	LIGHT-AISLE, 12V - RECTANGULAR - BULB P.N. 008103-01-000
090023-02-01A	EA	SHROUD-CEILING LIGHT, DOUBLE, IVORY
090024-03-01A	EA	LIGHT-DOME, 2 BULB - IVORY - BULB # 008218-01-000
090024-01-700	EA	LENS-DOME LIGHT
098024-01-01A		LIGHT-DOME, 1 BULB - US - IVORY
008218-01-000	EA	BULB-DOME LIGHT, 12V - NUMBER 1141
078424-02-000	EA	LIGHT-FLUORESCENT, 12V DC - 18" - ALMOND
	EA	LENS-LIGHT, FLUORESCENT - 18"
	EA	LIGHT-FLUORESCENT, 12 V - RECESSED - THIN-LITE
		LENS-LIGHT FLUORESCENT 12V
-		
		LIGHT-WARDROBE/CLOSET, W/SWITCH
	ĒA	
		SHADE LAMP, TABLE
		LAMP-TABLE, W/O SHADE - ACRYLIC
067479-01-000	EA	BULB-12V, NUMBER 1076
	087201-01-000 090363-05-000 008103-01-000 081424-01-000 098023-02-01A 098024-03-01A 098024-01-700 098024-01-01A 008218-01-000 078424-02-000 078424-02-701 091937-04-000 091937-03-000 091937-03-000 098023-01-01A 087894-01-700 082686-07-000	087201-01-000 EA 090363-06-000 EA 000103-01-000 EA 081424-01-000 EA 090023-02-01A EA 090024-03-01A EA 090024-01-700 EA 090024-01-01A EA 090024-01-01A EA 09024-02-000 EA 078424-02-000 EA 078424-02-701 EA 091937-04-000 EA 091937-03-000 EA 091937-03-000 EA 096023-01-01A EA 087894-01-700 EA 082668-07-000 EA

ELECTRICAL GROUP (CONTINUED)

EXTERIOR LIGHTS

		EXTERIOR LIGHTS
KEY PART NUMBER	U/M	DESCRIPTION
081250-01-000	EA	LIGHT-FRONT CLEARANCE, AMBER - LENS AND BASE ONLY
		ORDER 079378-01-000 TERMINAL TO ATTACH BULB TO LIGHT
		FROM: 00-00-00 THRU: 09-09-90
081250-01-700	EA	LENS-CLEARANCE LIGHT, AMBER
081437-01-000	EA	BRACKET-CLEARANCE LIGHT, L SHAPED METAL
•		FROM: 00-00-00 THRU: 09-09-90
036196-01-000		BULB-12V - #19427AMP
102520-01-000	EA	LIGHT-CLEARANCE, AMBER
		FROM: 09-10-90 THRU: 99-99-99
102540-01-000	EA	SEAL-SCREW, CLEARANCE LIGHT
		FROM: 09-10-90 THRU: 99-99-99
102541-01-000	EA	GASKET-CLEARANCE LIGHT
		FROM: 09-10-90 THRU: 99-99-99
102582-01-000	EA	BRACKET-LIGHT, CLEARANCE
		FROM: 09-10-90 THRU: 99-99-99
079378-01-000	EA	TERMINAL-WEDGE BASE, 18 AWG
077055 04 000		NEEDED TO ATTACH BULB TO SIDEMARKER AND CLEARANCE LIGHTS
077955-01-000	EA	J CLIP-VINYL COATED, 3/8"
AAAAAA		USED IN WIRING TO CLEARANCE LIGHTS
089289-02-000	EV	LIGHT-SIDE MARKER, AMBER - DRIVER OR PASSENGER
089289-02-700	EA	LENS ONLY AMBER - DRIVER OR PASSENGER
036196-01-000		BULB-12V - #19427AMP
069292-01-000	EV	LIGHT-TURN, AMBER
037935-01-000	EX	BULB-LAMP, NUMBER 1157 - 12 V - 2.1 AMP
070907-01-000	EV	HEADLAMP CAPSULE ASM-RECTANGULAR, GM# 5988097
074048-01-000	EA	INSERT-KNURLED, BRASS - #8-32- FOR HEADLIGHT SCREWS
049359-01-000	EV	SPRING-HEADLAMP RETAINER, GM # 498096
073308-01-000	EA	SCREW-ADJUSTING, HEADLAMP
091636-01-01A		BEZEL-HEADLAMP, PASSENGER - BLACK
091838-02-01A 063749-02-000		BEZEL-HEADLAMP, DRIVER - BLACK
VO3/49-02-000	EA	HOUSING-HEADLAMP, 2 BULB
		DRIVER SIDE LIGHTS
KEY PART MINISTER	11/04	I DESCRIPTION

FROM: 04-08-91 THRU; 99-99-99

KEY PART NUMBER	UM	DESCRIPTION
009089-01-000	EA	LIGHT-POACH-RECESSED
•		FROM: 00-00-00 THRU: 04-08-90
00 6069 -01-700	EA	LENG-LIGHT, RECESSED - PORCH
091981-01-000	EA	GASKET-PORCH LIGHT
		FROM; 00-00-00 THRU; 04-08-90
007917-01-02A	EA	LIG, IT-PORCH, BEIGE
		FROM: 04-09-90 THHU: 99-99-99
097917-01-700	EA	LENS-LIGHT, PORCH
042405-03-000		BASE-CLEARANCE/SIDEMARKER LIGHT - RECTANGULAR
042406-02-000	EA	LENS-CLEARANCE/SIDEMARKER LIGHT - FRONT - W/REFLEX - AMBER
036196-01-000	EA	BULB-12V - #19427AMP
091983-01-000		GASKET-SIDE MARKER LIGHT
079378-01-000		TERMINAL-WEDGE BASE, 18 AWG
		NEEDED TO ATTACH BULB TO SIDEMARKER AND CLEARANCE LIGHTS
		PARSENGER BIDE LIGHTS
KEY PART NUMBER	UM	DESCRIPTION
097917-01-02A		LIGHT-PORCH, BEIGE
097917-01-700	FA	LENS-LIGHT, PORCH
04240;-03-000		BASE-CLEARANCE/SIDEMARKER LIGHT - RECTANGULAR
042406-02-000	EA	LENS-CLEARANCE/SIDEMARKER LIGHT - FRONT - W/REFLEX - AMBER
079378-01-000	EA	TERMINAL-WEDGE BASE, 18 AWG
	_,	NEEDED TO ATTACH BULB TO SIDEMARKER AND CLEARANCE LIGHTS
036198-01-000	FA	BULB-12V - #19427AMP
091983-01-000		GASKET-SIDE MARKER LIGHT
	_,	BACKWALL LIGHTS & COMPONENTS
001250-02-000	FA	LIGHT-CLEARANCE, CAB MARKER - W/RED LENS
		FROM: 00-00-00 THRU: 04-07-91
081250-02-700	FA	LENS ONLY, RED
036196-01-000	EA	BULB-12V - #19427AMP
001437-01-000		BRACKET-CLEARANCE LIGHT, L SHAPED METAL
,,,		FROM: 00-00-60 THRU: 04-07-91
102520-02-000	EA	LIGHT-CLEARANCE, RED
	'	The state of the s

1991 WINNEBAGO

TABLE OF CONTENTS

NTRODUCTION BBREVIATIONS	A-01 - A-02 A-03
LPHABETICAL INDEX	A-04 - A-06
VCN28RT	A-07 - G-10
VCN32RQ	G-11 - L-20

FLOOR PLAN ACCESSORIES BATH BEDROOM CHASSIS C C & PAD DINETTE DRIVERS ELECTRICAL EXTERIOR BODY GALLEY HEATING & AC INTERIOR FINISH LABEL LP LOUNGE SEALANTS & FASTENERS	A-07 · A-08 A-09 · A-24 B-01 · B-04 B-05 · B-08 B-09 · C-06 C-07 · C-18 C-19 · C-24 D-01 · D-08 D-09 · D-18 D-19 · E-02 E-03 · E-08 E-09 · E-13 E-14 · E-22 E-23 E-24 · F-01 F-02 · E-04
— •	

ELECTRICAL GROUP (CONTINUED)

PASSENGER SIDE LIGHTS CONT

Y	PART NUMBER	UM	DESCRIPTION
	102540-01-000	EA	SEAL-SCREW, CLEARANCE LIGHT
			FROM: 04-08-91 THRU: 99-99-99
	102541-01-000	EA	GASKET-CLEARANCE LIGHT
			FROM: 04-08-91 THRU: 99-99-99
	102582-01-000	EA	BRACKET-LIGHT, CLEARANCE
			FROM: 04-08-91 THRU: 99-99-99
	077955-01-000	EA	JCLIP-VINYL COATED, 3/8"
	,		USED IN WIRING TO CLEARANCE LIGHTS
	079378-01-000	FA	TERMINAL-WEDGE BASE, 18 AWG
			NEEDED TO ATTACH BULB TO SIDEMARKER AND CLEARANCE LIGHTS
	069289-01-000	FA	LIGHT-CLEARANCE, SIDE - W/RED LENS
	089289-01-700		LENS-CLEARANCE LIGHT, RED
	036196-01-000		BULB-12V - #19427AMP
	089291-01-000		LIGHT-TURN, W/RED LENS
	037935-01-000		BULB-LAMP, NUMBER 1157 - 12 V - 2.1 AMP
	089290-01-000		LIGHT-BACKUP, W/RED & CLEAR LENS
	037934-01-000		BULB-12V NO1156 2.10AMP
	067789-02-000		SOCKET-LAMP
	076795-01-000		LIGHT-LICENSE PLATE, GM# 912368
	936196-01-000		BULB-12V - #19427AMP
	33013001-000	EA	DULD-124 - #1842/AMF
			FRONT CAP LIGHTS
			· · · · · · · · · · · · · · · · · · ·

			FRONT CAP LIGHT	B			
ŒY.	PART NUMBER	UM	DESCRIPTION		-		
	081250-01-000	EA	LIGHT-FRONT CLEARANCE, AMBER		AND BAS		
	081437-01-000	EA	BRACKET-CLEARANCE LIGHT, L SH	IAPED N	METAL		
	102520-01-000	EA	LIGHT-CLEARANCE, AMBER	FROM:	00-00-00	THRU:	09-09-90
	102540-01-000	EA	SEAL-SCREW, CLEARANCE LIGHT	FROM:	09-10-90	THRU:	99-99-99
	102541-01-000		GASKET-CLEARANCE LIGHT	FROM:	09-10-90	THRU:	99-99-99
				FROM:	09-10-90	THRU:	99-99-99
	102582-01-000	EA	BRACKET-LIGHT, CLEARANCE	FROM:	09-10-90	THAU:	99-99-99
	036196-01-000	EA	BULB-12V - #19427AMP				
	077965-01-000	EA	J CLIP-VINYL COATED, 3/8"				
	079378-01-000	EA	TERMINAL-WEDGE BASE, 18 AWG				
	0877 89 -02-000	EA	SOCKET-LAMP				
	088474-09-000	EA	HOUSING-BOCKET, 3 POSITION				
	088476-01-000	EA	SOCKET-CONNECTOR				
			PRONT END LIGHT	B			
	DART MARK	1100	DE CARLETTAN				

		PRONT END LIGHTS
KEY PART NUMBE	ir um	DESCRIPTION
070907-01-000	EA	HEADLAMP-RECTANGULAR, GM 5968097
049359-01-000	EA	SPRING-RETAINER, HEADLAMP - GM 496096
073308-01-000	EA	BCREW-ADJUSTING, HEADLAMP
074048-01-000	EA	INSERT-KNURLED, BRASS - #8 - 32 (FOR HEADLAMP SCREWS)
091838-01-01A	EA	BEZEL HEADLAMP, PASSENGER - BLACK
091 838 -02-01 A	EA	BEZEL-HEADLAMP, DRIVER - BLACK
089289-02-000		LIGHT-SIDE MARKER, AMBER
089289-02-700	EA	LENS-SIDEMARKER, AMBER
037936 -01 <i>-</i> 000	EA	BULB-12V NUMBER 1157A - 2.10 AMP

ELECTRICAL GROUP (CONTINUED)

REAR CAP LIGHTS

KEY	PART NUMBER	U/M	DESCRIPTION
	081250-02-000	EA	LIGHT-CLEARANCE, CAB MARKER - W/RED LENS
			FROM: 00-00-00 THRU: 04-07-91
	102520-02-000	EA	LIGHT-CLEARANCE, RED
	,		FROM: 04-08-91 THRU: 99-99-99
	036196-01-000	EA	BULB-12V - #19427AMP
	081437-01-000	EA	BRACKET-CLEARANCE LIGHT, L SHAPED METAL
			FROM: 00-00-00 THRU: 04-07-91
	102582-01-000	EA	BRACKET-LIGHT, CLEARANCE
			FROM: 04-08-91 THRU: 93-99-99
	102540-01-000	EΛ	SEAL-SCREW, CLEARANCE LIGHT
			FROM: 04-08-91 THRU: 99-99-99
	102541-01-000	EA	GASKET-CLEARANCE LIGHT
			FROM: 04-C8-91 THRU: 99-99-99
	077955-01-000	EA	J CLIP-VINYL COATED, 3/8" - USED IN WIRING TO LIGHTS
	0 89289 -01 -00 0	EA	TAILLIGHT-WRAP AROUND, DRIVER & PASSENGER - W/RED LENS
			036196-01-000 BULB
	089290-01-000	EA	TAILLIGHT-BACKUP, DRIVER & PASSENGER - W/REC & CLEAR LENS
			037934-01-000 BULB
	089291-01-000	EA	The state of the s
			037936-01-000 BULB

1991 WINNEBAGO **TABLE OF CONTENTS**

INTRODUCTION	A-01 - A-02
ABBREVIATIONS	A-03
ALPHABETICAL INDEX	A-04 - A-06
WCN28RT	A-07 - G-10
WCN32RO	G-11 - L-20

FLOOR PLAN	A-07 - A-08
ACCESSORIES	A-09 - A-24
BATH	B-01 - B-04
BEDROOM	B-05 · B-08
CHASSIS	B-09 - C-06
C C & PAD	C-07 - C-18
DINETTE	C-19 - C-20
DRIVERS	C-21 - C-24
ELECTRICAL	D-01 - D-08
EXTERIOR BODY	D-09 - D-18
GALLEY	D-19 · E-02
HEATING & A/C	E-03 - E-06
INTERIOR FINISH	E-09 - E-13
LABEL	E-14 - E-22
LP	E-23
LOUNGE	E-24 - F-01
SEALANTG & FASTENERS	•
WATER & SEWAGE	,
	F-06 · F-11
WINDOW, VENT AND	E 40 0 46
EXTERIOR DOOR	F-12 - G-10

ELECTRICAL GROUP (CONTINUED)

CANADA EXPORT OPTION L265 TWIN BED CABINET & TABLE LAMP CHANGE

U/M DESCRIPTION

KEY PART NUMBER

- •		~ ~	DECOMP 1011
	065201-06-000	EA	SHADE-LAMP, W/GOLD TRIM - PARCHMENT - US
	065202-14-000	EA	LAMP-WALL, W/O SHADE - BRASS - US
	065202-14-7C0		BRASS FINIAL(NEW STYLE)
	067479-01-000		BULB-12V, NUMBER 1076 - WALL LAMP - US
	082686-10-000		LAMP-TABLE, BRASS - CANADIAN
			SWITCH, PLATES & RECEPTACLES
ΕY	PART NUMBER	LI/M	DESCRIPTION
	098351-02-01A	EA	PLATE-SWITCH, 2 GANG - POLISHED BRASS
	079364-01-000	EA	SWITCH-ONOFF ROCKER, BROWN
	079364-03-000	EA	SWITCH-ON/OFF ROCKER, BLACK
	084076-01-000	EA	RECEPTACLE-GFI, 15A - 125V - NORY
			FROM: 00-00-00 THRU: 06-13-90
	084076-02-000	EA	RECEPTACLE-GFI, 15A - 125V - BROWN
			FROM: 06-14-90 THRU: 99-99-99
	064077-01-000	EA	PLATE-COVER, RECEPTACLE - GFI - IVORY
			FROM: 00-00-00 THRU: 06-13-90
	084077-02-000	EA	PLATE-COVER, RECEPTABLE - GFI - BROWN
			FROM: 06-14-90 THRU: 99-99-99
	102568-01-B10	EA	SPACER-RECEPTACLE, BETWEEN SIDE WALL & PLATE - WOOD
			NOT USED PRIOR TO 08-02-90
			FROM: 08-02-90 THRU; 99-99-99
	058708-02-000	EA	
	098351-03-01A		PLATE-SWITCH, 3 GANG - POLISHED BRASS
	058707-01-000	EA	
	058708-02-000	EA	
	096351-01-01A	EA	PLATE-SWITCH,1 GANG - POLISHED BRASS
	094088-01-01A	EA	SV/ITCH PLATE-SINGLE GANG - BLACK
	095188-01-01A	EA	SPACER-SWITCH, DARK BROWN
	075736-03-000	EĄ	COVER-EXTERIOR RECEPTACLE, BEIGE

ELECTRICAL GROUP (CONTINUED)

STANDARD COMPONENTS

088473-02-000

088478-01-000

007940-01-000

008326-01-000

093654-01-000

093654-02-000

093654-03-000 093655-01-000

D-05

EA PIN-HOUSING, 15 POSITION

EA CIRCUIT BREAKER-15 AMP

EA CIRCUIT BREAKER-25 AMP

EA RECEPTACLE-SLIDE, 18 TO 12 AWG

EA TERMINAL-RING, 16/14 WIRE - 3/6" STUD

CIRCUIT BREAKER-6 AMP, HOUSE CONTROL PANEL

EA CIRCUIT BREAKER-20 AMP, HOUSE CONTROL PANEL

EA SOCKET-CONNECTOR

•	•	STANDARD COMPONENTS		
KEY PART NUMBER	U/M	DESCRIPTION	1991 WINNEBA	GO
098527-01-000		DOOR-CIRCUIT BREAKERS		
098196-01-000		LATCH-1/4 TURN, T-BAR	TABLE OF CONT	ent\$
093674-01-000		PLATE-CIRCUIT BREAKER, HOUSE		
092547-01-000		LABEL-"CIRCUIT BREAKER"	INTRODUCTION	A-01 - A-02
067762-01-000		CONVERTER-40 AMP, W/CHARGER - TRIAD TU-740-2	ABBREVIATIONS	A-03
007942-01-000		TAB-WIRE, 18 TO 14 AWG	ALPHABETICAL INDEX	A-04 - A-06
007949-01-000		TAB-HOUSING, 1 POSITION	WCN29RT	A-07 - G-10
041953-09-000	FT ·	CONDUIT-CONVOLUTED, SLIT .50°ID	WCN32RQ	G-11 - L-20
007940-01-000	EA	RECEPTACLE-SLIDE, 18 TO 12 AWG		
00832 6 -01-000	EA	TERMINAL-RING, 16/14 WIRE - 3/8" STUD		
088474-09-000	EA	HOUSING-SOCKET		
088476-01-000		SOCKET-CONNECTOR		
008037-02-600		CABLE-BATTERY, 1AWG - STRANDED - RED		
008343-02-000		TIE-WIRE, 14"		
008348-01-000	EA	TERMINAL-RING, 3/8" STUD - #2 WIRE		
083610-01-000		CLAMP-WIRE, DUAL - UNEQUAL 5/8" AND 1 1/41"DIAMETERS		
007940-01-000		RECEPTACLE-SLIDE, 16 TO 12 AWG		
007942-01-000		TAB-WIRE, 18 TO 14 AWG		
008001-01-000		WIRE-10AWG, STRAND - WHITE		
047443-01-000	EA	TERMINAL-,250 RECEPTACLE, FIT, INSULATED - 16/14 AWG		
068473-05-000	EV	PIN-HOUSING, 6 POSITION (SINGLE ROM)		
088473-08-000		PIN-HOSING, & PORITION (TWO ROWS OF THREE)		
088473-08-000		PIN-HOUSING, 4 POSITION		
088473-09-000 088474-02-000		PIN-HOUSING, 3 POSITION (SINGLE ROW)		
088474-08-000	EA	SOCKET-HOUSING, 15 POSITION (3 ROWS OF 5)		
088474-08-000	EA	SOCKET-HOUSING, 6 POSITION (2 ROWS OF THREE)		
088476-01-000	EA	SOCKET-HOUSING, 4 POSITION (SINGLE ROW) SOCKET-CONNECTOR		
092549-01-000		PLATE-FUSE BOX		
007093-01-000		FLASHER-SIGNAL STAT	4004 14404400	• • • • • • • • • • • • • • • • • • • •
008188-01-000		SOLENOID-3 POST, BATTERY CHANGE OVER	1991 WCN28RT I	NDEX
008211-01-000	FA	BREAKER-CIRCUIT, 12V - 6AMP		
				4 4 4 4 4 4 4
008343-01-000			FLOOR PLAN	A-07 - A-08
008343-01-000 008343-02-000	EA	TIE-WIRE, 6"	ACCESSORIES	A-07 - A-08 A-09 - A-24
008343-02-000	EA EA	TIE-WIRE, 6" TIE-WRE, 14"	ACCESSORIES BATH	A-09 - A-24 B-01 - B-04
008343-02-000 024459-04-000	EA EA EA	TIE-WIRE, 5" TIE-WIRE, 14" GAUGE-VOLTMETER	ACCESSORIES BATH BEDROOM	A-09 - A-24 B-01 - B-04 B-05 - B-08
008343-02-000	EA EA EA	TIE-WIRE, 5" TIE-WIRE, 14" GAUGE-VOLTMETER TERMINAL-RING #10 STUD FIT, INSULATED BARREL #18/14	ACCESSORIES BATH BEDROOM CHASSIS	A-09 - A-24 B-01 - B-04 B-05 - B-08 B-09 - C-05
008343-02-000 024459-04-000 035416-04-000		TIE-WIRE, 6" TIE-WIRE, 14" GAUGE-VOLTMETER TERMINAL-RING #10 STUD FIT, INSULATED BARREL #16/14 FUSE-5 AMP, AUTOMOTIVE	ACCESSORIES BATH BEDROOM CHASSIS C C & PAD	A-09 - A-24 B-01 - B-04 B-05 - B-08 B-09 - C-06 C-07 - C-18
008343-02-000 024459-04-000 035418-04-000 062901-02-000		TIE-WIRE, 5° TIE-WIRE, 14° GAUGE-VOLTMETER TERMINAL-RING #10 STUD FIT, INSULATED BARREL #16/14 FUSE-5 AMP, AUTOMOTIVE FUSE-15 AMPS, AUTOMOTIVE	ACCESSORIES BATH BEDROOM CHASSIS C C & PAD DINETTE	A-09 - A-24 B-01 - B-04 B-05 - B-08 B-09 - C-05 C-07 - C-18 C-19 - C-20
008343-02-000 024459-04-000 035416-04-000 062901-02-000 062901-05-000 063912-02-000 073326-F2-000		TIE-WIRE, 6" TIE-WRE, 14" GAUGE-VOLTMETER TERMINAL-RING #10 STUD FIT, INSULATED BARREL #16/14 FUSE-5 AMP, AUTOMOTIVE FUSE-15 AMPS, AUTOMOTIVE RELAY-CANISTER, SPDT W/RESIST CABLE-8 GA, BLACK	ACCESSORIES BATH BEDROOM CHASSIS C C & PAD DINETTE DRIVERS	A-09 - A-24 B-01 - B-04 B-05 - B-08 B-09 - C-05 C-07 - C-18 C-19 - C-20 C-21 - C-24
008343-02-000 024459-04-000 035416-04-000 062901-02-000 062901-05-000 063912-02-000 073328-F2-000 008037-01-000		TIE-WIRE, 5° TIE-WIRE, 14° GAUGE-VOLTMETER TERMINAL-RING #10 STUD FIT, INSULATED BARREL #16/14 FUSE-5 AMP, AUTOMOTIVE FUSE-15 AMPS, AUTOMOTIVE RELAY-CANISTER, SPDT W/RESIST	ACCESSORIES BATH BEDROOM CHASSIS C C & PAD DINETTE DRIVERS ELECTRICAL	A-09 - A-24 B-01 - B-04 B-05 - B-08 B-09 - C-05 C-07 - C-18 C-19 - C-20 C-21 - C-24 D-01 - D-08
008343-02-000 024459-04-000 035416-04-000 062901-02-000 062901-05-000 063912-02-000 073328-F2-000 008037-01-000		TIE-WIRE, 6" TIE-WIRE, 14" GAUGE-VOLTMETER TERMINAL-RING #10 STUD FIT, INSULATED BARREL #16/14 FUSE-5 AMP, AUTOMOTIVE FUSE-15 AMPS, AUTOMOTIVE RELAY-CANISTER, SPDT W/RESIST CABLE-8 GA, BLACK CABLE-BATTERY, 1AWG - STRANDED - BLACK TERMINAL-RING, 3/8" STUD - #2 WIRE	ACCESSORIES BATH BEDROOM CHASSIS C C & PAD DINETTE DRIVERS ELECTRICAL EXTERIOR BODY	A-09 - A-24 B-01 - B-04 B-05 - B-05 B-09 - C-05 C-07 - C-18 C-19 - C-20 C-21 - C-24 D-01 - D-08 D-09 - D-18
008343-02-000 024459-04-000 035416-04-000 062901-02-000 062901-05-000 063912-02-000 073326-F2-000 008037-01-000 008348-01-000		TIE-WIRE, 5" TIE-WIRE, 14" GAUGE-VOLTMETER TERMINAL-RING #10 STUD FIT, INSULATED BARREL #16/14 FUSE-5 AMP, AUTOMOTIVE FUSE-15 AMPS, AUTOMOTIVE RELAY-CANISTER, SPDT W/RESIST CABLE-8 GA, BLACK CABLE-BATTERY, 1AWG - STRANDED - BLACK TERMINAL-RING, 3/8" STUD - #2 WIRE CONNECTOR BODY-3 CNCT FEMALE	ACCESSORIES BATH BEDROOM CHASSIS C C & PAD DINETTE DRIVERS ELECTRICAL EXTERIOR BODY GALLEY	A-09 - A-24 B-01 - B-04 B-05 - B-08 B-09 - C-05 C-07 - C-18 C-19 - C-20 C-21 - C-24 D-01 - D-08 D-09 - D-18 D-19 - E-02
008343-02-000 024459-04-000 035418-04-000 062901-02-000 062901-05-000 063912-02-000 073328-F2-000 008037-01-000 008348-01-000 082742-01-000		TIE-WIRE, 5° TIE-WIRE, 14° GAUGE-VOLTMETER TERMINAL-RING #10 STUD FIT, INSULATED BARREL #16/14 FUSE-5 AMP, AUTOMOTIVE FUSE-15 AMPS, AUTOMOTIVE RELAY-CANISTER, SPDT W/RESIST CABLE-8 GA, BLACK CABLE-BATTERY, 1AWG - STRANDED - BLACK TERMINAL-RING, 3/8° STUD - #2 WIRE CONNECTOR BODY-3 CNCT FEMALE SCREW-8-08BX1/2, CRIMPTITE HD	ACCESSORIES BATH BEDROOM CHASSIS C C & PAD DINETTE DRIVERS ELECTRICAL EXTERIOR BODY GALLEY HEATING & A/C	A-09 - A-24 B-01 - B-04 B-05 - B-08 B-09 - C-05 C-07 - C-18 C-19 - C-20 C-21 - C-24 D-01 - D-08 D-09 - D-18 D-19 - E-02 E-03 - E-08
008343-02-000 024459-04-000 035416-04-000 062901-02-000 062901-05-000 063912-02-000 073328-F2-000 008037-01-000 008348-01-000 082742-01-000 086273-01-000		TIE-WIRE, 5° TIE-WIRE, 14° GAUGE-VOLTMETER TERMINAL-RING #10 STUD FIT, INSULATED BARREL #16/14 FUSE-5 AMP, AUTOMOTIVE FUSE-15 AMPS, AUTOMOTIVE RELAY-CANISTER, SPDT W/RESIST CABLE-8 GA, BLACK CABLE-BATTERY, 1AWG - STRANDED - BLACK TERMINAL-RING, 3/8° STUD - #2 WIRE CONNECTOR BODY-3 CNCT FEMALE SCREW-8-06BX1/2, CRIMPTITE HD RELAY-BATTERY DISCONNECT	ACCESSORIES BATH BEDROOM CHASSIS C C & PAD DINETTE DRIVERS ELECTRICAL EXTERIOR BODY GALLEY HEATING & A/C INTERIOR FINISH	A-09 - A-24 B-01 - B-04 B-05 - B-08 B-09 - C-05 C-07 - C-18 C-19 - C-20 C-21 - C-24 D-01 - D-08 D-09 - D-18 D-19 - E-02 E-03 - E-08 E-09 - E-13
008343-02-000 024459-04-000 035416-04-000 062901-02-000 062901-05-000 063912-02-000 073326-F2-000 008037-01-000 008348-01-000 082742-01-000 085318-01-000 086273-01-000		TIE-WIRE, 5° TIE-WIRE, 14° GAUGE-VOLTMETER TERMINAL-RING #10 STUD FIT, INSULATED BARREL #16/14 FUSE-5 AMP, AUTOMOTIVE FUSE-15 AMPS, AUTOMOTIVE RELAY-CANISTER, SPDT W/RESIST CABLE-8 GA, BLACK CABLE-BATTERY, 1AWG - STRANDED - BLACK TERMINAL-RING, 3/8° STUD - #2 WIRE CONNECTOR BODY-3 CNCT FEMALE SCREW-8-068X1/2, CRIMPTITE HD RELAY-BATTERY DISCONNECT TERMINAL WIRE ASM	ACCESSORIES BATH BEDROOM CHASSIS C C & PAD DINETTE DRIVERS ELECTRICAL EXTERIOR BODY GALLEY HEATING & A/C INTERIOR FINISH LABEL	A-09 - A-24 B-01 - B-04 B-05 - B-05 B-09 - C-05 C-07 - C-18 C-19 - C-20 C-21 - C-24 D-01 - D-06 D-09 - D-18 D-19 - E-02 E-03 - E-08 E-09 - E-13 E-14 - E-22
008343-02-000 024459-04-000 035416-04-000 062901-02-000 062901-05-000 063912-02-000 073328-F2-000 008037-01-000 008348-01-000 082742-01-000 086273-01-000 086273-01-700		TIE-WIRE, 5° TIE-WIRE, 14" GAUGE-VOLTMETER TERMINAL-RING #10 STUD FIT, INSULATED BARREL #16/14 FUSE-5 AMP, AUTOMOTIVE FUSE-15 AMPS, AUTOMOTIVE RELAY-CANISTER, SPDT W/RESIST CABLE-8 GA, BLACK CABLE-BATTERY, 1AWG - STRANDED - BLACK TERMINAL-RING, 3/8" STUD - #2 WIRE CONNECTOR BODY-3 CNCT FEMALE SCREW-8-08BX1/2, CRIMPTITE HD RELAY-BATTERY DISCONNECT TERMINAL WIRE ASM WIRE-BATTERY DISCONNECT, RED	ACCESSORIES BATH BEDROOM CHASSIS C C & PAD DINETTE DRIVERS ELECTRICAL EXTERIOR BODY GALLEY HEATING & A/C INTERIOR FINISH LABEL LP	A-09 - A-24 B-01 - B-04 B-05 - B-05 B-09 - C-05 C-07 - C-18 C-19 - C-20 C-21 - C-24 D-01 - D-06 D-09 - D-18 D-19 - E-02 E-03 - E-08 E-09 - E-13 E-14 - E-22 E-23
008343-02-000 024459-04-000 035416-04-000 062901-02-000 062901-05-000 063912-02-000 073328-F2-000 008037-01-000 008348-01-000 082742-01-000 086273-01-000 086273-01-700 086298-01-000		TIE-WIRE, 5° TIE-WIRE, 14" GAUGE-VOLTMETER TERMINAL-RING #10 STUD FIT, INSULATED BARREL #16/14 FUSE-5 AMP, AUTOMOTIVE FUSE-15 AMPS, AUTOMOTIVE RELAY-CANISTER, SPDT W/RESIST CABLE-8 GA, BLACK CABLE-BATTERY, 1AWG - STRANDED - BLACK TERMINAL-RING, 3/8° STUD - #2 WIRE CONNECTOR BODY-3 CNCT FEMALE SCREW-8-08BX1/2, CRIMPTITE HD RELAY-BATTERY DISCONNECT TERMINAL WIRE ASM WIRE-BATTERY DISCONNECT, RED WIRE-BATTERY DISCONNECT, GREEN	ACCESSORIES BATH BEDROOM CHASSIS C C & PAD DINETTE DRIVERS ELECTRICAL EXTERIOR BODY GALLEY HEATING & A/C INTERIOR FINISH LABEL LP LOUNGE	A-09 - A-24 B-01 - B-04 B-05 - B-08 B-09 - C-05 C-07 - C-18 C-19 - C-20 C-21 - C-24 D-01 - D-08 D-09 - D-18 D-19 - E-02 E-03 - E-08 E-09 - E-13 E-14 - E-22 E-23 E-24 - F-01
008343-02-000 024459-04-000 035416-04-000 062901-02-000 062901-05-000 063912-02-000 073328-F2-000 008037-01-000 008348-01-000 082742-01-000 086273-01-000 086273-01-700 086298-01-000 086298-01-000		TIE-WIRE, 5° TIE-WRE, 14" GAUGE-VOLTMETER TERMINAL-RING #10 STUD FIT, INSULATED BARREL #16/14 FUSE-5 AMP, AUTOMOTIVE FUSE-15 AMPS, AUTOMOTIVE RELAY-CANISTER, SPDT W/RESIST CABLE-8 GA, BLACK CABLE-BATTERY, 1AWG - STRANDED - BLACK TERMINAL-RING, 3/8" STUD - #2 WIRE CONNECTOR BODY-3 CNCT FEMALE SCREW-8-08BX1/2, CRIMPTITE HD RELAY-BATTERY DISCONNECT TERMINAL WIRE ASM WIRE-BATTERY DISCONNECT, RED WIRE-BATTERY DISCONNECT, GREEN TERMINAL-RING, 16/14 WIRE - 3/8" STUD	ACCESSORIES BATH BEDROOM CHASSIS C C & PAD DINETTE DRIVERS ELECTRICAL EXTERIOR BODY GALLEY HEATING & A/C INTERIOR FINISH LABEL LP LOUNGE SEALANTS & FASTENERS	A-09 - A-24 B-01 - B-04 B-05 - B-08 B-09 - C-05 C-07 - C-18 C-19 - C-20 C-21 - C-24 D-01 - D-08 D-09 - D-18 D-19 - E-02 E-03 - E-08 E-09 - E-13 E-14 - E-22 E-23 E-24 - F-01 F-02 - F-04
008343-02-000 024459-04-000 035416-04-000 062901-02-000 062901-05-000 063912-02-000 073328-F2-000 008037-01-000 008348-01-000 082742-01-000 086273-01-000 086273-01-700 086298-01-000 086298-02-000 098326-01-000		TIE-WIRE, 6° TIE-WIRE, 14° GAUGE-VOLTMETER TERMINAL-RING #10 STUD FIT, INSULATED BARREL #16/14 FUSE-5 AMP, AUTOMOTIVE FUSE-15 AMPS, AUTOMOTIVE RELAY-CANISTER, SPDT W/RESIST CABLE-8 GA, BLACK CABLE-BATTERY, 1AWG - STRANDED - BLACK TERMINAL-RING, 3/8° STUD - #2 WIRE CONNECTOR BODY-3 CNCT FEMALE SCREW-8-06BX1/2, CRIMPTITE HD RELAY-BATTERY DISCONNECT TERMINAL WIRE ASM WIRE-BATTERY DISCONNECT, RED WIRE-BATTERY DISCONNECT, GREEN TERMINAL-RING, 16/14 WIRE - 3/8° STUD BUSS BAR-2.1° LONG	ACCESSORIES BATH BEDROOM CHASSIS C C & PAD DINETTE DRIVERS ELECTRICAL EXTERIOR BODY GALLEY HEATING & A/C INTERIOR FINISH LABEL LP LOUNGE SEALANTS & FASTENERS WATER & SEWAGE	A-09 - A-24 B-01 - B-04 B-05 - B-08 B-09 - C-05 C-07 - C-18 C-19 - C-20 C-21 - C-24 D-01 - D-08 D-09 - D-18 D-19 - E-02 E-03 - E-08 E-09 - E-13 E-14 - E-22 E-23 E-24 - F-01
008343-02-000 024459-04-000 035416-04-000 062901-02-000 062901-05-000 063912-02-000 073326-F2-000 008037-01-000 008348-01-000 085318-01-000 086273-01-000 086273-01-000 086298-01-000 086298-01-000 096298-01-000		TIE-WIRE, 5" TIE-WIRE, 14" GAUGE-VOLTMETER TERMINAL-RING #10 STUD FIT, INSULATED BARREL #16/14 FUSE-5 AMP, AUTOMOTIVE FUSE-15 AMPS, AUTOMOTIVE RELAY-CANISTER, SPDT W/RESIST CABLE-8 GA, BLACK CABLE-BATTERY, 1AWG - STRANDED - BLACK TERMINAL-RING, 3/8" STUD - #2 WIRE CONNECTOR BODY-3 CNCT FEMALE SCREW-8-08BX1/2, CRIMPTITE HD RELAY-BATTERY DISCONNECT TERMINAL WIRE ASM WIRE-BATTERY DISCONNECT, RED WIRE-BATTERY DISCONNECT, GREEN TERMINAL-RING, 18/14 WIRE - 3/8" STUD BUSS BAR-2.1" LONG BUSS BAR-3.3" LONG	ACCESSORIES BATH BEDROOM CHASSIS C C & PAD DINETTE DRIVERS ELECTRICAL EXTERIOR BODY GALLEY HEATING & A/C INTERIOR FINISH LABEL LP LOUNGE SEALANTS & FASTENERS WATER & SEWAGE WINDOW, VENT AND	A-09 - A-24 B-01 - B-04 B-05 - B-08 B-09 - C-05 C-07 - C-18 C-19 - C-20 C-21 - C-24 D-01 - D-08 D-09 - D-18 D-19 - E-02 E-03 - E-08 E-09 - E-13 E-14 - E-22 E-23 E-24 - F-01 F-05 - F-11
008343-02-000 024459-04-000 035416-04-000 062901-02-000 062901-05-000 063912-02-000 073328-F2-000 008037-01-000 008348-01-000 082742-01-000 085318-01-000 086273-01-700 086273-01-700 086298-01-000 096298-01-000 092786-01-000 092786-01-000		TIE-WIRE, 5" TIE-WIRE, 14" GAUGE-VOLTMETER TERMINAL-RING #10 STUD FIT, INSULATED BARREL #16/14 FUSE-5 AMP, AUTOMOTIVE FUSE-15 AMPS, AUTOMOTIVE RELAY-CANISTER, SPDT W/RESIST CABLE-8 GA, BLACK CABLE-BATTERY, 1AWG - STRANDED - BLACK TERMINAL-RING, 3/8" STUD - #2 WIRE CONNECTOR BODY-3 CNCT FEMALE SCREW-8-08BX1/2, CRIMPTITE HD RELAY-BATTERY DISCONNECT TERMINAL WIRE ASM WIRE-BATTERY DISCONNECT, RED WIRE-BATTERY DISCONNECT, GREEN TERMINAL-RING, 16/14 WIRE - 3/8" STUD BUSS BAR-2.1" LONG BUSS BAR-3.3" LONG TERMINAL-RING, TONGUE - #4 WIRE - 3/8" STUD - COPPER	ACCESSORIES BATH BEDROOM CHASSIS C C & PAD DINETTE DRIVERS ELECTRICAL EXTERIOR BODY GALLEY HEATING & A/C INTERIOR FINISH LABEL LP LOUNGE SEALANTS & FASTENERS WATER & SEWAGE	A-09 - A-24 B-01 - B-04 B-05 - B-08 B-09 - C-05 C-07 - C-18 C-19 - C-20 C-21 - C-24 D-01 - D-08 D-09 - D-18 D-19 - E-02 E-03 - E-08 E-09 - E-13 E-14 - E-22 E-23 E-24 - F-01 F-02 - F-04
008343-02-000 024459-04-000 035416-04-000 062901-02-000 062901-05-000 063912-02-000 073326-F2-000 008037-01-000 008348-01-000 082742-01-000 085318-01-000 086273-01-700 086298-01-000 096298-01-000 092786-01-000 092786-01-000		TIE-WIRE, 5° TIE-WIRE, 14° GAUGE-VOLTMETER TERMINAL-RING #10 STUD FIT, INSULATED BARREL #18/14 FUSE-5 AMP, AUTOMOTIVE FUSE-15 AMPS, AUTOMOTIVE RELAY-CANISTER, SPDT W/RESIST CABLE-8 GA, BLACK CABLE-BATTERY, 1AWG - STRANDED - BLACK TERMINAL-RING, 3/8° STUD - #2 WIRE CONNECTOR BODY-3 CNCT FEMALE SCREW-8-088X1/2, CRIMPTITE HD RELAY-BATTERY DISCONNECT TERMINAL WIRE ASM WIRE-BATTERY DISCONNECT, FED WIRE-BATTERY DISCONNECT, GREEN TERMINAL-RING, 18/14 WIRE - 3/8° STUD BUSS BAR-2.1° LONG BUSS BAR-3.3° LONG TERMINAL-RING, TONGUE - #4 WIRE - 3/8° STUD - COPPER HOUSING-RELAY	ACCESSORIES BATH BEDROOM CHASSIS C C & PAD DINETTE DRIVERS ELECTRICAL EXTERIOR BODY GALLEY HEATING & A/C INTERIOR FINISH LABEL LP LOUNGE SEALANTS & FASTENERS WATER & SEWAGE WINDOW, VENT AND	A-09 - A-24 B-01 - B-04 B-05 - B-08 B-09 - C-05 C-07 - C-18 C-19 - C-20 C-21 - C-24 D-01 - D-08 D-09 - D-18 D-19 - E-02 E-03 - E-08 E-09 - E-13 E-14 - E-22 E-23 E-24 - F-01 F-05 - F-11
008343-02-000 024459-04-000 035416-04-000 062901-02-000 062901-05-000 063912-02-000 073328-F2-000 008037-01-000 008348-01-000 082742-01-000 085318-01-000 086273-01-700 086298-01-000 086298-01-000 092788-02-000 092788-01-000 092788-01-000		TIE-WIRE, 5° TIE-WIRE, 14° GAUGE-VOLTMETER TERMINAL-RING #10 STUD FIT, INSULATED BARREL #18/14 FUSE-5 AMP, AUTOMOTIVE FUSE-15 AMPS, AUTOMOTIVE RELAY-CANISTER, SPDT W/RESIST CABLE-8 GA, BLACK CABLE-BATTERY, 1AWG - STRANDED - BLACK TERMINAL-RING, 3/8° STUD - #2 WIRE CONNECTOR BODY-3 CNCT FEMALE SCREW-8-08BX1/2, CRIMPTITE HD RELAY-BATTERY DISCONNECT TERMINAL WIRE ASM WIRE-BATTERY DISCONNECT, FIED WIRE-BATTERY DISCONNECT, GREEN TERMINAL-RING, 18/14 WIRE - 3/8° STUD BUSS BAR-2.1° LONG BUSS BAR-3.3° LONG TERMINAL-RING, TONGUE - #4 WIRE - 3/8° STUD - COPPER HOUSING-RELAY PIN-HOUSING, 4 ROWS OF 3	ACCESSORIES BATH BEDROOM CHASSIS C C & PAD DINETTE DRIVERS ELECTRICAL EXTERIOR BODY GALLEY HEATING & A/C INTERIOR FINISH LABEL LP LOUNGE SEALANTS & FASTENERS WATER & SEWAGE WINDOW, VENT AND	A-09 - A-24 B-01 - B-04 B-05 - B-08 B-09 - C-05 C-07 - C-18 C-19 - C-20 C-21 - C-24 D-01 - D-08 D-09 - D-18 D-19 - E-02 E-03 - E-08 E-09 - E-13 E-14 - E-22 E-23 E-24 - F-01 F-05 - F-11
008343-02-000 024459-04-000 035416-04-000 062901-02-000 062901-05-000 063912-02-000 073328-F2-000 008037-01-000 008348-01-000 008318-01-000 0085318-01-000 0086273-01-700 0086298-01-000 008326-01-000 008326-01-000 008326-01-000 008326-01-000 00832786-01-000 00832786-01-000 00832786-01-000 00832786-01-000 00832786-01-000		TIE-WIRE, 5" TIE-WIRE, 14" GAUGE-VOLTMETER TERMINAL-RING #10 STUD FIT, INSULATED BARREL #16/14 FUSE-5 AMP, AUTOMOTIVE FUSE-15 AMPS, AUTOMOTIVE RELAY-CANISTER, SPDT W/RESIST CABLE-8 GA, BLACK CABLE-BATTERY, 1AWG - STRANDED - BLACK TERMINAL-RING, 3/8" STUD - #2 WIRE CONNECTOR BODY-3 CNCT FEMALE SCREW-8-088X1/2, CRIMPTITE HD RELAY-BATTERY DISCONNECT TERMINAL WIRE ASM WIRE-BATTERY DISCONNECT, RED WIRE-BATTERY DISCONNECT, GREEN TERMINAL-RING, 16/14 WIRE - 3/8" STUD BUSS BAR-2.1" LONG BUSS BAR-3.3" LONG TERMINAL-RING, TONGUE - #4 WIRE - 3/8" STUD - COPPER HOUSING-RELAY PIN-HOUSING, 4 ROWS OF 3 SOCKET-HOUSING, 4 POSITION (SINGLE ROW)	ACCESSORIES BATH BEDROOM CHASSIS C C & PAD DINETTE DRIVERS ELECTRICAL EXTERIOR BODY GALLEY HEATING & A/C INTERIOR FINISH LABEL LP LOUNGE SEALANTS & FASTENERS WATER & SEWAGE WINDOW, VENT AND	A-09 - A-24 B-01 - B-04 B-05 - B-08 B-09 - C-05 C-07 - C-18 C-19 - C-20 C-21 - C-24 D-01 - D-08 D-09 - D-18 D-19 - E-02 E-03 - E-08 E-09 - E-13 E-14 - E-22 E-23 E-24 - F-01 F-05 - F-11
008343-02-000 024459-04-000 035416-04-000 062901-02-000 062901-05-000 063912-02-000 073328-F2-000 008037-01-000 008348-01-000 008318-01-000 0085318-01-000 0086273-01-700 0086298-02-000 008326-01-000 092786-01-000 092786-01-000 092786-01-000 008331-01-000 0083910-01-000 0083910-01-000 0083474-08-000 0088478-01-000		TIE-WIRE, 5° TIE-WIRE, 14° GAUGE-VOLTMETER TERMINAL-RING #10 STUD FIT, INSULATED BARREL #16/14 FUSE-5 AMP, AUTOMOTIVE FUSE-15 AMPS, AUTOMOTIVE RELAY-CANISTER, SPDT W/RESIST CABLE-8 GA, BLACK CABLE-BATTERY, 1AWG - STRANDED - BLACK TERMINAL-RING, 3/8° STUD - #2 WIRE CONNECTOR BODY-3 CNCT FEMALE SCREW-8-06BX1/2, CRIMPTITE HD RELAY-BATTERY DISCONNECT TERMINAL WIRE ASM WIRE-BATTERY DISCONNECT, RED WIRE-BATTERY DISCONNECT, GREEN TERMINAL-RING, 18/14 WIRE - 3/8° STUD BUSS BAR-2.1° LONG BUSS BAR-2.1° LONG TERMINAL-RING, TONGUE - #4 WIRE - 3/8° STUD - COP-PER HOUSING-RELAY PIN-HOUSING, 4 ROWS OF 3 SOCKET-HOUSING, 4 POSITION (SINGLE ROW) SOCKET-CONNECTOR	ACCESSORIES BATH BEDROOM CHASSIS C C & PAD DINETTE DRIVERS ELECTRICAL EXTERIOR BODY GALLEY HEATING & A/C INTERIOR FINISH LABEL LP LOUNGE SEALANTS & FASTENERS WATER & SEWAGE WINDOW, VENT AND	A-09 - A-24 B-01 - B-04 B-05 - B-08 B-09 - C-05 C-07 - C-18 C-19 - C-20 C-21 - C-24 D-01 - D-08 D-09 - D-18 D-19 - E-02 E-03 - E-08 E-09 - E-13 E-14 - E-22 E-23 E-24 - F-01 F-05 - F-11
008343-02-000 024459-04-000 035416-04-000 062901-02-000 062901-05-000 063912-02-000 073328-F2-000 008037-01-000 008348-01-000 008318-01-000 008273-01-700 008273-01-700 008298-02-000 008326-01-000 008326-01-000 008326-01-000 008326-01-000 008331-01-000 008331-01-000 008331-01-000 0083473-01-000 0088473-01-000 0088473-01-000 0088474-08-000 0088478-01-000		TIE-WIRE, 14" GAUGE-VOLTMETER TERMINAL-RING #10 STUD FIT, INSULATED BARREL #16/14 FUSE-5 AMP, AUTOMOTIVE FUSE-15 AMPS, AUTOMOTIVE RELAY-CANISTER, SPDT W/RESIST CABLE-B GA, BLACK CABLE-BATTERY, 1AWG - STRANDED - BLACK TERMINAL-RING, 3/8" STUD - #2 WIRE CONNECTOR BODY-3 CNCT FEMALE SCREW-B-OSBX1/2, CRIMPTITE HD RELAY-BATTERY DISCONNECT TERMINAL WIRE ASM WIRE-BATTERY DISCONNECT, RED WIRE-BATTERY DISCONNECT, GREEN TERMINAL-RING, 16/14 WIRE - 3/8" STUD BUSS BAR-2.1" LONG BUSS BAR-3.3" LONG TERMINAL-RING, TONGUE - #4 WIRE - 3/8" STUD - COPPER HOUSING-RELAY PIN-HOUSING, 4 ROWS OF 3 SOCKET-HOUSING, 4 POSITION (SINGLE ROW) SOCKET-CONNECTOR HOUSING-2 POSITION, MALE	ACCESSORIES BATH BEDROOM CHASSIS C C & PAD DINETTE DRIVERS ELECTRICAL EXTERIOR BODY GALLEY HEATING & A/C INTERIOR FINISH LABEL LP LOUNGE SEALANTS & FASTENERS WATER & SEWAGE WINDOW, VENT AND	A-09 - A-24 B-01 - B-04 B-05 - B-08 B-09 - C-05 C-07 - C-18 C-19 - C-20 C-21 - C-24 D-01 - D-08 D-09 - D-18 D-19 - E-02 E-03 - E-08 E-09 - E-13 E-14 - E-22 E-23 E-24 - F-01 F-05 - F-11
008343-02-000 024459-04-000 035416-04-000 062901-02-000 062901-05-000 063912-02-000 073328-F2-000 008037-01-000 008348-01-000 082742-01-000 086273-01-000 086273-01-700 086298-01-000 086298-02-000 092786-01-000 092786-01-000 092786-01-000 092786-01-000 092786-01-000 092786-01-000 092786-01-000 092786-01-000 092786-01-000 092786-01-000 092786-01-000 092786-01-000 092786-01-000 088473-01-000 088473-01-000 088473-01-000		TIE-WIRE, 6" TIE-WIRE, 14" GAUGE-VOLTMETER TERMINAL-RING #10 STUD FIT, INSULATED BARREL #16/14 FUSE-6 AMP, AUTOMOTIVE FUSE-15 AMPS, AUTOMOTIVE RELAY-CANISTER, BPDT W/RESIST CABLE-8 GA, BLACK CABLE-8ATTERY, 1AWG - STRANDED - BLACK TERMINAL-RING, 3/8" STUD - #2 WIRE CONNECTOR BODY-3 CNCT FEMALE SCREW-8-08BX1/2, CRIMPTITE HD RELAY-BATTERY DISCONNECT TERMINAL WIRE ASM WIRE-BATTERY DISCONNECT, RED WIRE-BATTERY DISCONNECT, GREEN TERMINAL-RING, 18/14 WIRE - 3/8" STUD BUSS BAR-2.1" LONG TERMINAL-RING, TONGUE - #4 WIRE - 3/8" STUD - COPPER HOUSING-RELAY PIN-HOUSING, 4 ROWS OF 3 SOCKET-HOUSING, 4 POSITION (SINGLE ROW) SOCKET-CONNECTOR HOUSING-2 POSITION, MALE PIN-HOUSING, 9-POSITION	ACCESSORIES BATH BEDROOM CHASSIS C C & PAD DINETTE DRIVERS ELECTRICAL EXTERIOR BODY GALLEY HEATING & A/C INTERIOR FINISH LABEL LP LOUNGE SEALANTS & FASTENERS WATER & SEWAGE WINDOW, VENT AND	A-09 - A-24 B-01 - B-04 B-05 - B-08 B-09 - C-05 C-07 - C-18 C-19 - C-20 C-21 - C-24 D-01 - D-08 D-09 - D-18 D-19 - E-02 E-03 - E-08 E-09 - E-13 E-14 - E-22 E-23 E-24 - F-01 F-05 - F-11
008343-02-000 024459-04-000 035416-04-000 062901-02-000 062901-05-000 063912-02-000 073328-F2-000 008037-01-000 008348-01-000 008318-01-000 008273-01-700 008273-01-700 008298-02-000 008326-01-000 008326-01-000 008326-01-000 008326-01-000 008331-01-000 008331-01-000 008331-01-000 0083473-01-000 0088473-01-000 0088473-01-000 0088474-08-000 0088478-01-000		TIE-WIRE, 14" GAUGE-VOLTMETER TERMINAL-RING #10 STUD FIT, INSULATED BARREL #16/14 FUSE-5 AMP, AUTOMOTIVE FUSE-15 AMPS, AUTOMOTIVE RELAY-CANISTER, SPDT W/RESIST CABLE-B GA, BLACK CABLE-BATTERY, 1AWG - STRANDED - BLACK TERMINAL-RING, 3/8" STUD - #2 WIRE CONNECTOR BODY-3 CNCT FEMALE SCREW-B-OSBX1/2, CRIMPTITE HD RELAY-BATTERY DISCONNECT TERMINAL WIRE ASM WIRE-BATTERY DISCONNECT, RED WIRE-BATTERY DISCONNECT, GREEN TERMINAL-RING, 16/14 WIRE - 3/8" STUD BUSS BAR-2.1" LONG BUSS BAR-3.3" LONG TERMINAL-RING, TONGUE - #4 WIRE - 3/8" STUD - COPPER HOUSING-RELAY PIN-HOUSING, 4 ROWS OF 3 SOCKET-HOUSING, 4 POSITION (SINGLE ROW) SOCKET-CONNECTOR HOUSING-2 POSITION, MALE	ACCESSORIES BATH BEDROOM CHASSIS C C & PAD DINETTE DRIVERS ELECTRICAL EXTERIOR BODY GALLEY HEATING & A/C INTERIOR FINISH LABEL LP LOUNGE SEALANTS & FASTENERS WATER & SEWAGE WINDOW, VENT AND	A-09 - A-24 B-01 - B-04 B-05 - B-08 B-09 - C-05 C-07 - C-18 C-19 - C-20 C-21 - C-24 D-01 - D-08 D-09 - D-18 D-19 - E-02 E-03 - E-08 E-09 - E-13 E-14 - E-22 E-23 E-24 - F-01 F-05 - F-11

ELECTRICAL GROUP (CONTINUED)

STANDARD COMPONENTS CONT

· ·		STANDARD COMPONENTS CON'T
KEY PART NUMBER	1 1/84	DESCRIPTION
093655-02-000		CIRCUIT BREAKER-30 AMP, HOUSE CONTROL PANEL
093655-03-000	EA	
007940-01-000	EA	
007942- 01-000	EA	TAB-WIRE, 18 TO 14 AWG
007949-01-000	EA	TAB-HOUSING, 1 POSITION
035416-04-000	EA	TERMINAL-RING #10 STUD FIT, INSULATED BARREL #16/14
041953-01-000 041953-03-000	FT	
041953-07-000	FT FT	
066781-01-000	EA	· · · · · · · · · · · · · · · · · · ·
062036-02-000	EA	
062037-01-000	EA	
082037-02-000	EA	
062037-03-000	EA	
062037-04-000 062037-05-000	EA	
062037-06-000	ĒĀ	HOUSING-AUTO FUSE, GRAY HOUSING-AUTO FUSE, BROWN
082740-01-000	EA	
096296-01-000	ĒA	WIRE-BATTERY DISCONNECT, RED
086298 -02-000	EA	WIRE-BATTERY DISCONNECT, GREEN
088473-02-000	EA	
088473-10-000 088474-03-100	EA	· · · · · · · · · · · · · · · · · · ·
088478-01-000	EA EA	
088478-02-000	EA	
097811-01-000	EA	· · · · · · · · · · · · · · · · · · ·
000C26-04-10B	EA	BOLT-HEX, SER FLG - 1/4-20 X 5/8 ZINC
000D39-05-00B	EA	· · · · · · · · · · · · · · · · · · ·
008343-02-000	타	
041963-07-000 068028-01-000	FT EA	CONDUIT-CONVOLUTED, SLIT, .25°ID CONNECTOR-ELECTRICAL PIGTAIL, NYLON - CLEAR
008348-01-000	EA	
096233-01-000	EA	The state of the s
000D39-04-00B	EA	
000D39-06-00B	EA	NUT-HEX, SER FLG LK - 5/16 - 18 ZN
008343-01-000	EA	TIE-WIRE, 6"
035416-04-000 008064-02-000	EA EA	TERMINAL-RING #10 STUD FIT, INSULATED BARREL #16/14 CORD-POWER, 10-3 - 30AMP - 33'
008028-01-000	FT	WIRE-12/2, ROMEX - W/GROUND
008289-01-000	EA	BOX-ELECTRIC, STEEL - 1/2" AND 3/4" KNOCKOUTS - 4" X 4"
008311-01-000	EA	CONNECTOR-WIFIE NUT, INSULATED - RED
008314-01-000	EA	CONNECTOR-WIRE NUT, INSULATED - GRAY
008328-01-000	EA	
008331-01-000 008365-01-000	EA EA	The second of the second secon
008356-01-000	EA	· · · · · · · · · · · · · · · · · · ·
074890-01-000	EA	
074 89 7-01-000	EA	COVER-ELECTRIC BOX, 1 LARGE & 2 SMALL HOLES - 4" X 4"
008294-01-000	EA	COVER-ELECTRICAL BOX, STEEL/BLANK - 4" X 4" - GRAY
083209-02-000	EA	
083209-03-000 083209-05-000	EA EA	
083209-06-000	EX	
. 091213-01-000	EA	
035416-04-000	EA	TERMINAL-RING #10 STUD FIT, INSULATED BARREL #16/14
041953-01-000	FT	CONDUIT-CONVOLUTE SLIT, 1/2"ID
088474-06-000	EA	SOCKET-HOUSING, 6 POSITION (2 ROWS OF THREE)
035418-04-000 088474-07-000	EA EA	TERMINAL-RING #10 STUD FIT, INSULATED BARREL #16/14
088475-01-000	EA	HOUSING-SOCKET PIN-CONNECTOR
088475-02-000	EA	PIN-CONNECTOR
008294-01-000	EA	
008311-01-000	EA	CONNECTOR-WIRE NUT, INSULATED - RED
008001-01-000	FT	WIRE-10AWG, STRAND - WHITE
060015-02-000	EA	The state of the s
041953-11-000 088474-01-000	FT EA	
077955-01-000	EA	- · · · · · · · · · · · · · · · · · · ·
,	-1	

ELECTRICAL GROUP (CONTINUED)

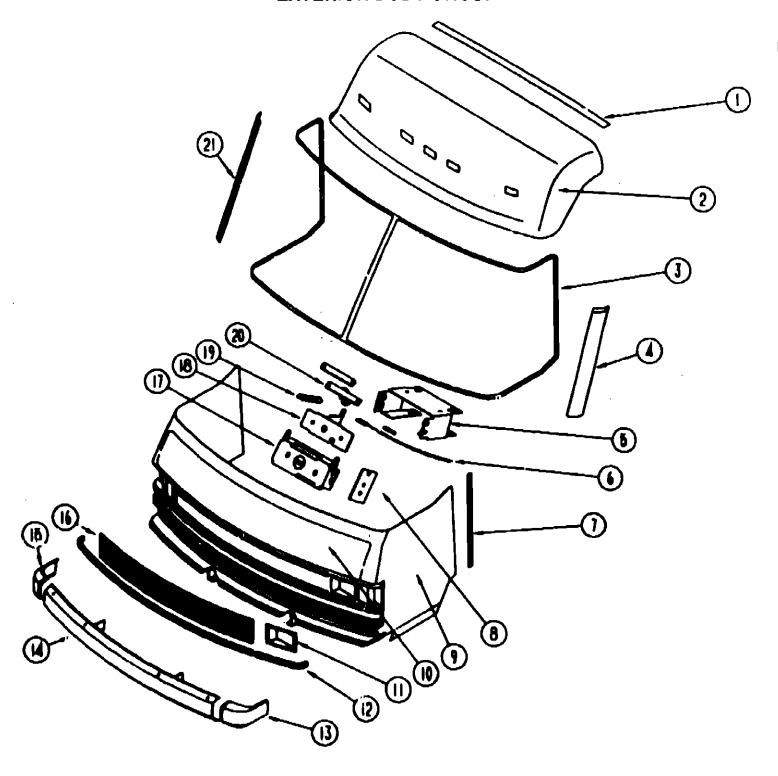
KEY PART NUMBER

STANDARD COMPONENTS CON'T

KEY PART NUMBER		DESCRIPTION	1991 WINNEBA	GO
079378-01-000	EA	TERMINAL-WEDGE BASE, 18 AWG		
067789-02-000		SOCKET-LAMP	TABLE OF CONT	ENTS
058028-01-000	EA	CONNECTOR-ELECTRICAL PIGTAIL, NYLON - CLEAR		
035416-04-000	EA	TERMINAL-RING #10 STUD FIT, INSULATED BARREL #16/14	INTRODUCTION	A-01 - A-02
067789-02-000		SOCKET-LAMP	ABBREVIATIONS	A-03
077955-01-000		J CLIP-VINYL COATED, 3/8"	ALPHABETICAL INDEX	A-04 - A-08
035416-04-000	EA	TERMINAL-RING #10 STUD FIT, INSULATED BARREL #16/14	WCN28RT	A-07 - G-10
064398-01-000	EA	HOUSING-TRAILER, RECEPTACLE	WCN32RQ	G-11 - L-20
079090-01-300	EA	CONNECTOR-MOLDED, 12/2 LEAD	WORDENIG	G-11- 6-20
079378-01-000	EA	TERMINAL-WEDGE BASE, 18 AWG		
097744-02-000	EA	HOUSING-TRAILER PIN, 48"		
097746-01-000		HOUSING CAP-TRAILER PIN		
008026-01-000		WIRE-12/2, ROMEX - W/GROUND		
041953-05-000		CONDUIT-CONVOLUTE SOLID, .62" ID		
047443-01-000	EA	TERMINAL250 RECEP. FIT, INSULATED - 18/14 AWG		
088473-03-000	EA	HOUSING-PIN, 9-POSITION		
088474-03-000	EA	HOUSING-SOCKET, 1-POSITION		
082740-01-000	EA	CONNECTOR-PLASTIC BODY, FOR 2 MALE SPADES		
041963-05-000		CONDUIT-CONVOLUTE SOLID, .62" ID		
074017-02-000	EA	HOUSING-5 POSITION, RIGHT ANGLED		
041963-05-000		CONDUIT-CONVOLUTÉ SOLID, .62" ID		
000474-08-000	EA	SOCKET-HOUSING, 4 POSITION (SINGLE ROW)		
038196-01-000		BULB-12V - #19427AMP	•	
07 7955- 01-000	EA	JCLIP-VINYL COATED, 3/6"		
0677 89 -02-000		SOCKET-LAMP		
078090-01-000	EA	CONNECTOR-MOLDED, 12/2 LEAD		
041953-03-000	FT	CONDUIT-CONVOLUTE SLIT, 1" ID (CLOTHES ROD COVER)		
000D39-04-00B	EA	NUT-HEX, SER FLG LK 1/4 - 20 ZN	,	
677000-01-000	EA	SOCKET ASM-W/6" PIGTAIL LEADS		
090734-02-000		CLIP-WIRE, NYLON	4004 11101 10000	
093144-01-000	EA	CONDUIT-WIRE, GM# 15592046	1991 WCN28RT I	NDEX
055278-01-001	. FT	TUBING-STEEL, .75" X 1.5" X 206"		
000G11-06-06B	EA	SCREW, 8-18 X 1/2 PPH ZN	FLOOR PLAN	A-07 - A-08
008288-01-000	EA	BOX-PLASTIC ELECTRIC, 3" X 3 1/2"	ACCESSORIES	A-09 - A-24
008288-02-000	EA	BOX-ELECTRIC, PLASTIC - 3,94" X 3,13" X 1,81"	BATH	B-01 - D-04
006314-01-000	EA	CONNECTOR-WIRE NUT, INSULATED - GRAY	BEDROOM	B-06 - B-08
008328-01-000	EA	TERMINAL-RING, 12/10 WIRE - #10 STUD FIT	CHA88IS	B-09 - C-08
058028-01-000	EA	CONNECTOR-ELECTRICAL PIGTAIL, NYLON - CLEAR	C C & PAD	C-07 - C-18
058049-01-000	EA	BOX-ELECTRIC SWITCH, 2" X 3" X 2.25"	DINETTE	C-19 - C-20
008343-01-000	EA	TIE-WIRE, 6*	DRIVERS	C-21 - C-24
058028-01-000	EA	CONNECTOR-ELECTRICAL PIGTAIL, NYLON - CLEAR	ELECTRICAL	D-01 - D-08
090971-01-000	EA	8PLICE-CABLE, 110V	EXTERIOR BODY	D-09 - D-18
090971-02-000		SPLICE-CALBE, 110V - TAP	GALLEY	D-19 - E-02
092547-01-000		LABEL-"CIRCUIT BREAKER"	HEATING & A/C	E-03 - E-08
036196-01-000		BULB-12V - #19427AMP	INTERIOR FINISH	E-00 - E-13
031 965- 01-000	EA	TAB-HOUSING, 2 POSITION	LABEL	E-14 - E-22
031988-01-000	EA	PLUG-CONTACT, BRASS	LP	E-23
077000-01-000	EA	SOCKET ASM-W/6" PIGTAIL LEADS	LOUNGE	E-24 - F-01
077920-02-000		WRE ASM-BEVERAGE TRAY	SEALANTS & FASTENERS	F-02 - F-04
077000-01-000	EA		WATER & SEWAGE	F-06 - F-11
063739-01-700	EA		WINDOW, VENT AND	. 55 1-11
077479-01-000	EA		EXTERIOR DOOR	F-12 - G-10
077479-02-000	EA			* - *F - G-10

EXTERIOR BODY GROUP

EXTERIOR BODY GROUP (CONTINUED) FRONT END COMPONENTS & BUMPER



ΕY	PART NUMBER	U/M	DESCRIPTION	
	083805-14-000	EA	TRIM-ROOF TO FRONT CAP	
	M02959-07-AB6	EA	CAP-ROOF, FRONT - W/LIGHTS - BEIGE	
	091986-01-000		MOLDING-REVEAL, WINDSHIELD - SURROUNDS BOTH WINDSHIELDS	-
	091901-02-000		TRIM-A'PILLAR, DR - BETWEEN WINDSHIELD & VENT GLASS - BLK	NT
	073342-01-000		BRACKET ASM-STRIKER, HOOD (MOUNTS TO CROSSMEMBER)	ABI
	092693-01-000		CROSSMEMBER-CENTER, U-CHANNEL STEEL - 2" X 48"	ALF
	077064 01 000		CABLE ASM-HOOD RELEASE	WC
			FROM 00-00-00 THRU 90-07-08	WC
	102087 01 000	EA	CABLE ASM-HOOD RELEASE	
			FROM: 07-09-90 THRU: 99-99-99	
	010497-08-000	EA	CLAMP-CLOSED, .125°	
			FROM: 07-09-90 THRU: 99-99-99	
	096204-01-01A	EA	TRIM-SEAM, FRONT END TO SIDEWALLS	
	077407 01 000		BRACKET-HOOD RELEASE CABLE	
			FROM 000000 THRU 900812	
	102515 01 000	EA	BRACKET-HOOD RELEASE CABLE	
			FROM 900813 THRU 999999	
	M01115-20-Y10	EA	FRONT END-FIBERGLASS, BEIGE - W/O HOOD OR HINGES	
0	M92677-01-Y10		PANEL-HOOD, W/BRACKETS ONLY - BEIGE	
	668833-01-000		BRACKET-PROP ROD	
	062628-01-000	EA	CLIP-PROP ROD	
	094060 01 000	EA	ROD ASM-PROP.HOOD	
	066927-01-000		GROMMET RUBBER - PROP RED	
	076716-02-000	EA	BRACKET ASM- LATCH - INCLUDED WITH HOOD	
	093651-01-Y12		HINGE-HOOD, PASSENGER	
	093851-02-Y12		HINGE-HOOD, DRIVER	
	077252-01-000		PIN-HINGE	
	058798-01-000	EA	BOLT-HOOD ADJUSTING	
	R77007-51-429	EA	BRACKET-HOOD RELEASE	
	076772-01-000	EA	CLIP-SPEED, TUBE TYPE	
	077049-01-000	EA	NUT-ACORN, 10-32 ALUMINUM	
	093295-02-000	EA	BRACKET-LATCH, HOOD	_
	077048-01-000	EA	SHAFT-ADAPTOR, WINDSHIELD PANTOGRAPH ARM	FL
	088235-02-000	EA	BEARING-SNAPIN, 3/16" ID X 3/16"	AC
	095094-01-000		NUT-ACORN, 1/4 - 20 ALUMINUM	BA
1	091838-02-01A		BEZEL-HEADLAMP, DRIVER - BLACK	BE
	091838-01-01A		BEZEL-HEADLAMP, PASSENGER - BLACK	CH
	092414-01-000		TRIM-CHROME, 1.2" WIDE	C (
	091840-02-01A		CAP-BUMPER END, FRONT DRIVER - PLASTIC - BEIGE	DF
14	0919 94- 01-02A		BUMPER-FRONT, BEIGE	EL
	· 091994-01-01A		BUMPER-FRONT, UNFINISHED	E)
	005200-01-000		BOLT-BUMPER, ROUND HEAD-SQUARE NECK- W/88T CAP 7/16-14 X 1 1/4	G.
	077852-01-000		BRACKET-BUMPER, FRONT - 2 PER COACH - BENT 2" X 8"	H
	093514-01-000		SUPPORT-BUMPER, FRONT - L ANGLE - 4" X 7"	IN
	081107-01-000		BRACKET-BUMPER PIN, ANGLE 2.6" X 7.6" - MEYAL - BLACK	Ü
	091840-01-01A		CAP-BUMPER END, FRONT PASSENGER - PLASTIC - BEIGE	LF
	092901-01-Y10		GRILLE-10 BAR, BRIGHT FINISHED	LC
	073336-02-000		BRACKET-MOUNTING, LATCH	SI
	R77007-51-429		LATCH ASM. HOOD RELEASE	W
	R77008-36-499		SPRING-CABLE, HOUD LATCH	W
20	R77007-01-960		STRIKER-LATCH, HOOD	E
	073610-01-000		SPRING-STRIKER, LATCH - HOOD	E/
21	091901-01-000		TRIM-A'PILLER, PASS - BETWEEN WINDSHIELD & VENT GLASS - BL	
	093284 01 000		BRACE-LATCH,HOOD	
	093895 01 000		TRAY ASM-BATTERY	
	102617 01 000	EA		
			FROM 91-04-02 THRU 99-99-99	

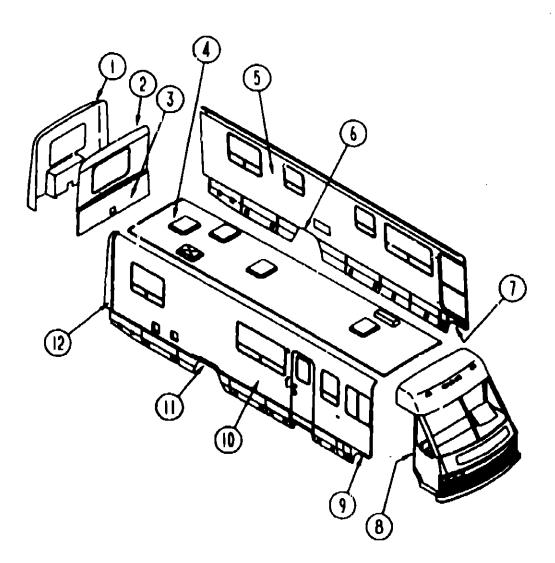
TABLE OF CONTENTS

1991 WINNEBAGO

NTRODUCTION	A-01 - A-02
ABBREVIATIONS	A-03
ALPHABETICAL INDEX	A-04 - A-06
WCN28RT	A-07 - G-10
MCN32RQ	G-11 - L-20

FLOOK PLAN	A-07 - A-08
ACCESSORIES	A-09 - A-24
BATH	B-01 - B-04
BEDROOM	B-05 - B-06
CHASSIS	B-09 - C-06
C C & PAD	C-07 - C-16
DINETTE	C-19 - C-20
DRIVERS	C-21 - C-24
ELECTRICAL	D-01 - D-06
EXTERIOR BODY	D-09 - D-18
GALLEY	D-19 - E-02
HEATING & A/C	E-03 - E-06
INTERIOR FINISH	E-09 - E-13
LABEL	E-14 · E-22
LP ·	E-23
LOUNGE	E-24 - F-01
SEALANTS & FASTENERS	F-02 - F-04
WATER & SEWAGE	F-05 - F-11
WINDOW, VENT AND	• • •
EXTERIOR DOOR	F-12 - G-10
	, ,,

EXTERIOR BODY GROUP (CONTINUED)




EXTERIOR BODY GROUP (CONTINUED)

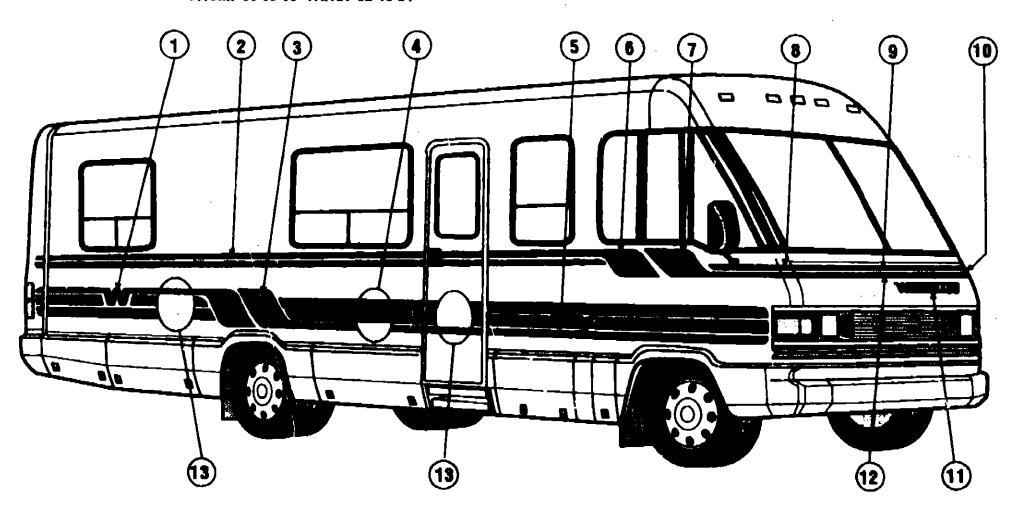
EXTERIOR BODY PANELS AND TRIM

KEY	PART NUMBER	WM	DESCRIPTION	1991 WINNEBA	GO
1	M05005-01-B07		CAP-REAR, FIBERGLASS - W/LIGHTS & 2 DOORS	TABLE OF CONT	ENTS
			IF COACH WAS BUILT BEFORE 04-09-91 YOU	· ABLE OF CONT	
			MUST ORDER 102681-01-000 WIRING HARNESS ALSO.	INTRODUCTION	A-01 - A-02
2	M05007 02 B07	EA	BACKWALL-UPPER, N/O WINDOWS OR CUTOUTS	ABBREVIATIONS	A-03
			(SPECIAL ORDER ITEM - DEALER PAYS FREIGHT & IF CANCELED	ALPHARETICAL INDEX	A-04 - A-06
			AFTER 7 DAYS DEALER CHARGED 25%-IF SHIPPED NOT RETURNABLE)	WCN28RT	A-07 - G-10
			FIBERGLASS/ ALUMINUM & STYROFOAM		
2	092732-01- B 07	EA	BACKWALL-UPPER, W/O WINDOWS OR CUTGUTS (SPECIAL ORDER ITEM)	WCN32RQ	G-11 - L-20
3	M05008 01 B07		BACKWALL ASM-LOWER TWIN BED		
3	M05008 02 B07	EA	BACKWALL ASM-LOWER QUEEN BED		
4	M97517-01-B07	EA	ROOF-W/O VENTS OR CUTOUTS - (SPECIAL ORDER ITEM)	•	
			DEALER PAYS FREIGHT. DEALER CHARGED 25% IF CANCELED		
			AFTER 7 DAYS. NOT RETURNABLE IF SHIPPED.		
	083805-14-000	EA	TRIM-ROOF, FRONT & REAR CAP TO ROOF - 6.4' MILL FINISHED		
5	P01089-01-B07		SIDEWALL-DR, W/O WINDOWS, LIGHTS OR DOORS		
			(SPECIAL ORDER ITEM - DEALER PAYS FREIGHT & IF CANCELED		
	,		AFTER 7 DAYS IS CHARGED 25%-IF SHIPPED NOT RETURNABLE)		•
6	094345-02-01A	EA	TRIM-WHEELWELL, MILL FINISH - 21,3" LONG		
	M04019-01-000		BRIDGE-WHEELWELL, E-COATED		
6	093244-14-B07		PANEL-WHEEL LIP, REAR - DRIVER SIDE - 51.8" WIDE - BEIGE		
7	M04129-02-B07		PANEL-WHEEL LIP, DRIVER SIDE - FRONT - PLASTIC - BEIGE		
8	096204-01-01A		TRIM-J, .5" WIDTH EXPOSED - 1" X 29" LONG - ALUMINUM - BEIGE		
9	M04129-01-B07		PANEL-WHEEL LIP, PASSENGER SIDE - FRONT - PLASTIC - BEIGE		
10			SIDEWALL-PASS, W/O WINDOW, LIGHT, OR DOOR		
			(SPECIAL ORDER ITEM - DEALER PAYS FREIGHT & IF CANCELED		
			AFTER 7 DAYS DEALER CHARGED 25%-IF SHIPPED NOT RETURNABLE)		
11	094345-02-01A	FA	TRIM-WHEELWELL, MILL FINISH - 21.3" LONG		
• •	MO4019-01-000	EA	·		
11	093244-03-B07		PANEL-WHEEL LIP, REAR - PASSENGER SIDE - BEIGE		
12	091985-01-02A	FT		1991 WCN28RT	INDEX
	092041-01-01A		TRIM-REAR CAP TO SIDEWALL, 1.8° X 83° - ALUMINUM - BEIGE		
-	001018-01-024		SKIN-ALUMINUM, 4' X 8' - FLAT - BEIGE	FLOOR PLAN	A-07 - A-08
	100128-01-000		SEAL-PILE, ADHESIVE BACK - GRAY	ACCESSORIES	A-07 - A-06 A-09 - A-24
	090340-01-000		SEAL-FOAM, CLOSED CELL - 1/4" X 1/2" X 50"	BATH	B-01 - B-04
	009066-01-000		HINGE-ALUMINUM, NO HOLES - 1 1/16" X 6" - UNPAINTED	BEDROOM	B-06 - B-08
	076767-02-000		CABLE-1/16" X 16.5" - STAINLESS STEEL	CHASSIS	B-00 - C-05
	092250-01-01A		CAP-BUMPER END, REAR PASSENGER - PLASTIC - BEIGE		
	092250-02-01A	FA	CAP-BUMPER END, REAR DRIVER - PLASTIC - BEIGE	C C & PAD	C-07 - C-18
	092689-01-01A		END CAP-VALANCE, REAR SIDE - BEIGE	DINETTE	C-19 - C-20
	092669-02-01A		END CAP-VALANCE, FRONT SIDE - BEIGE	DRIVERS	C-21 - C-24
	093021-11-307		PANEL-VALANCE, 19.4" X 7.6" - BEIGE	ELECTRICAL EXTERIOR POOR	D-01 - D-06
	094362-02-000		CLIP-CHRISTMAS TREE, FLAT HEAD - 354-220000-0x)-0078	EXTERIOR BODY	D-09 - D-18
	093021-03-B07		PANEL-VALANCE, 19.4° X 6° - BEIGE	GALLEY	D-19 - E-02
	076322-07-000			HEATING & A/C	E-03 - E-06
	092765-01-Y12		TAPE-FOAM, DOUBLE COATED ADHESIVE BACKED5" X 108' PANEL-FILLER, BACKWALL - LEFT - RADIUS CORNER - 11,6" X 28	INTERIOR FINISH	E-09 - E-13
	082701-01-000			LABEL	E-14 - E-22
	092252-01-000		PANEL-8HEATHING, WAFERBOARD - 4' X 8' - INCREMENTS OF 32 8 COMPARTMENT-SPARE TIRE	LP LOUNGE	E 23
	077385-01-000		PIN-PIVOT - FOR 077384-01-000	LOUNGE	E-24 - F-01
	0773 09 -01-000		RETAINER SPARE TIRE, 2" X 7.0" - HOLE IN MIDDLE	SEALANTS & FASTENERS	
	077941-01-000		SEAL-RUBBER, FLAT - W/SLIT	WATER & SEWAGE	F-05 - F-11
	VI (PT) V (VVV	r/	JUNEMUDDEN, FLAT - WIGHT	WINDOW, VENT AND	F48 - 646
				EXTERIOR DOOR	F-12 - G-10

EXTERIOR BODY GROUP (CONTINUED)

DECAUS & PAINT B07,B08,B09 COLOR CODES FROM: 00-00-00 THRU: 02-10-01





14 4

KEY PART NUMBER UM DESCRIPTION 093691-02-01A

093680-20-01A 099629-01-01A

099629-02-01A 093680-19-01A 058719-04-000

099624-01-01A 099626-01-01A

099627-01-01A 099828-01-01A 093661-11-03A 099628-02-01A 099625-01-01A

093681-11-01A

093681-12-01A 05(1313-40-000

NOTE:

DECAL-FLYING W, 6.3" HIGH - REAR SIDEWALL . DARK TEAL DUPONT# K9470
MULTISTRIPE-2 LINES, 3.4" WIDE - BELOW SIDEWALL WINDOWS FROM CAB TO REAR CAP - DARK TEAL DUPONT #K9470; LIGHT TEAL DUPONT #K9471

DECAL-ANGLE DIAMOND, LARGE - PASS, SIDE - BOTH SECTIONS ABOVE REAR WHEELWELL - DARK TEAL DUPONT # K9470

DECAL-ANGLE DIAMOND, LARGE - DRIVER SIDE - BOTH SECTION ABOVE REAR WHEELWEY! - DARK TEAL DUPONT #K9470
MULTISTRIPE-2 LINES, 7.5" WIDE - LOWER ON REAR CAP & - CENTER ON SIDEWALL BETVICEN DAR DOORS & REAR WHEELWELL - LIGHT TEAL DUPONT #K9471
DECAL-LOGO, "CHIEFTAIN" - ON SIDEWALLS - DARK TEAL DUPONT# K9470, BEIGE DUPONT# L0729

DECAL-ANGLE DIAMOND, SMALL - DRIVER SIDE - REAR SECTION BELOW CAB DOOR WINDOW - DARK TEAL DUPONT #K9470 DECAL-ANGLE DIAMOND, SMALL - PASS, SIDE - BOTH SECTION BELOW CAB WINDOWS - DARK TEAL DUPONT #K9470

DECAL-ANGLE DIAMOND, SMALL - PASS. SIDE - BOTH SECTION BELOW CAB WINDOW - DARK TEAL DUPONT #K9470
DECAL-CORNER, PASSENGER SIDE - FRONT - LIGHT TEAL DUPONT #K9471 & DARK TEAL DUPONT #K9470
STRIPE-1 LINE, 1.7" WIDE - ACROSS HOOD PANEL - LIGHT TEAL DUPONT #K9471
DECAL-CORNER, DRIVER SIDE - FRONT - LIGHT TEAL DUPONT #K9471
DECAL-CORNER, DRIVER SIDE - FRONT - LIGHT TEAL DUPONT #K9471

DECAL-LOGO, "WINNEBAGO" - HOOD - DARK TEAL DUPONT #K9470

STRIPE-1 LINE, 1.7" WIDE - ACROSS HOOD PANEL - DARK TEAL DUPONT #K9470

STRIPE-1 LINE, 2.24" WIDE - UPPER STRIPE ON REAR CAP & - LOWER ON SIDEWALL BETWEEN CAB DOORS & REAR WHEELWELL - DARK TEAL DUPONT #K9470

EA DECAL-LOGO, "WINNEBAGO" - 2.8" HIGH - REAR SPARE TIRE DOOR - DARK TEAL DUPONT# K9470

UNIT WITH B22 COLOR CODE ON FOLLOWING PAGE

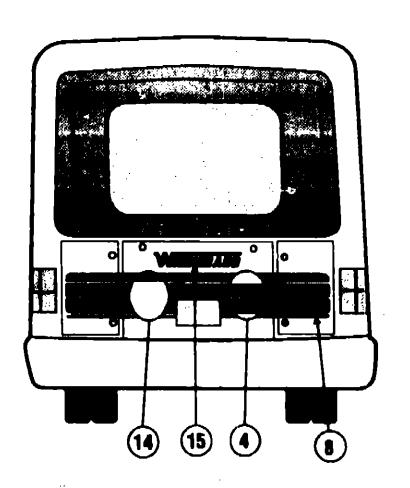
1991 WINNEBAGO TABLE OF CONTENTS

INTRODUCTION	A-01 - A-02
ABBREVIATIONS	A-03
ALPHABETICAL INDEX	A-04 - A-01
WCN28RT	A-07 - G-10
WCN32RQ	G-11 - L-20

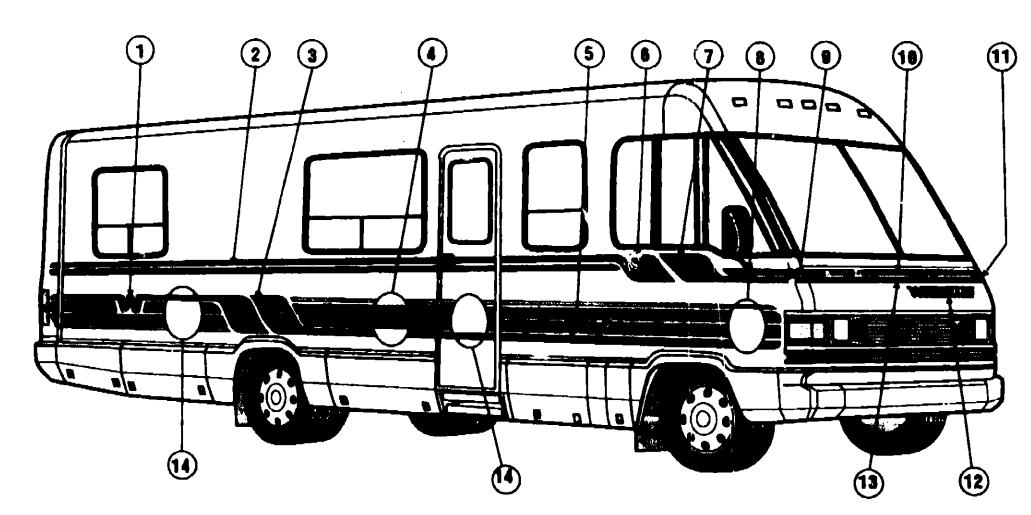
FLOOR PLAN	A-07 - A-04
ACCESSORIES	A-09 - A-24
BATH	B-01 - B-0
BEDROOM	B-05 - B-0
CHA8818	B-09 - C-0
C C & PAD	C-07 - C-1
DINETTE	C-19 - C-2
DRIVERS	C-21 - C-2
ELECTRICAL	D-01 D-0
EXTERIOR BODY	D-09 - D-1
GALLEY	D-19 - E-0
HEATING & A/C	E-03 - E-0
INTERIOR FINISH	E-09 - E-1
LABEL	E-14 - E-2
LP	E-2
LOUNGE	E-24 · F-0
SEALANTO & FASTENERS	
WATER & SEWAGE	
	F-05 - F-1
WINDOW, VENT AND	- 4
EXTERIOR DOOR	F-12 - G-1

EXTERIOR BODY GROUP (CONTINUED) DECALS & PAINT CONT

W/B22 COLOR CODE (STORMY BLUE) REPLACED 807 - (CAMEO BLUE COACHES) FROM: 02-11-91 THRU: 99-09-09



U/M DESCRIPTION



740		~~	eradik ilais
1	093691-02-02A	EA	DECAL-FLYING W, 8,3" HIGH - REAR SIDEWALL - ROYAL BLUE
2	093680-20-03A	FT	MULTISTRIPE-2 LINES, 3.4" WIDE - BELOW SIDEWALL WINDOWS FROM CAB TO REAR CAP - LIGHT BLUE DUPONT # K9473
3	099629-02-02A		DECAL-ANGLE DIAMOND, LARGE - DRIVER SIDE - BOTH SECTIONS ABOVER REAR WHEELWELL - ROYAL BLUE
	099629-01-02A		DECAL-ANGLE DIAMOND, LARGE - PASS, SIDE - BOTH SECTIONS ABOVE REAR WHEELWELL - ROYAL BLUE
14	093681-27-01A	FT	STRIPE-1 LINE, .75" WIDE - LOWER STRIPE ON REAR CAP & UPPER ON SIDEWALL BETWEEN CAB DOOR AND REAR WHEELWELLS - PLUM
4	093680-19-02A		MULTISTRIPE-2 LINES, 7.5° WIDE - LOWER ON REAR CAP & CENTER ON SIDEWALL BETWEEN CAB DOORS & REAR WHEELWELL - LIGHT BLUE DUPONT #K9473
5	068719-06-000	EA	DECAL-LOGO, "CHIEFTAIN" - ON SIDEWALLS - ROYAL BLUE, BEIGE DUPONT# L8729
6	099624-01-02A		DECAL-ANGLE DIAMOND, SMALL - DRIVER SIDE - REAR SECTION BELOW CAB DOOR WINDOW - ROYAL BLUE
7	099626-01-02A	EA	DECAL-DOUBLE DIAMOND, SMALL - PASS, SIDE - BOTH SECTIONS BELOW CAB WINDOWS - ROYAL BLUE
	099627-01-02A		DECAL-ANGLE DIAMOND, SMALL - DRIVER SIDE - FRONT SECTION BELOW CAB WINDOW - ROYAL BLUE
8	099628-01-02A	EA	DECAL-CORNER, PASSENGER SIDE - FRONT - LIGHT BLUE DUPONTII K9473, ROYAL BLUE
9	093681-11-04A		STRIPE-1 LINE, 1.7 WIDE - ACROSS HOOD PANEL - LIGHT BLUE DUPONT# K9473
10	099626-02-02A		DECAL-CORNER, FRONT - DRIVER SIDE - LIGHT BLUE DUPONT# K9473, ROYAL BLUE
11	099625-01-02A	EA	DECAL-LOCIO, "WINNEBAGO" - HOOD - ROYAL BLUE
12	093681-11-Ç5A	FT	STRIPE-1 LINE, 1.7" WIDE - ACROSS HOOD PANEL - ROYAL BLUE
13	093681-12-C2A	FT	STRIPE-1 LINE, 2.25" WIDE - UPPER STRIPE ON REAR CAP & LOWER ON SIDEWALL BETWEEN CAB DOORS & REAR WHEELWELL - ROYAL BLUE
15	050313-45-0-00	EΑ	DECAL-LOGO, WINNEBAGO - 2.8" HIGH - ON REAR CAP

1991 WINNEBAGO **TABLE OF CONTENTS**

INTRODUCTION	401 400
	A-01 - A-02
ABBREVIATIONS	A-03
ALPHABETICAL INDEX	A-04 - A-06
WCN26RT	A-07 - G-10
WCN32RQ	G-11 - L-20

FLOOR PLAN	A-07 - A-08
ACCESSORIES	A-09 - A-24
BATH	B-01 - B-04
BEDROOM	B-06 - B-06
CHASSIS	B-09 - C-06
C C & PAD	C-07 - C-18
DINETTE	C-19 - C-20
DRIVERS	C-21 - C-24
ELECTRICAL	D-01 - D-08
EXTERIOR BODY	D-09 - D-18
GALLEY	D-19 - E-02
HEATING & A/C	E-03 - E-08
INTERIOR FINISH	E-09 · E-13
LABEL	E-14 - E-22
LP	E-23
LOUNGE	E-24 - F-01
SEALANTS & FASTENERS	F-02 - F-04
WATER & SEWAGE	F-05 - F-11
WINDOW, VENT AND	1 99 - 1-11
EXTERIOR DOOR	F-12 - G-10
ENTERNOTI DOOM	1-1E-G-10

EXTERIOR BODY GROUP (CONTINUED)

EXTERIOR MIRRORS

			•
ŒY	PART NUMBER	U/M	DESCRIPTION
	006260-01-000	EA	MIRROR-W/CONVEX, PASSENGER
	066260-02-000		MIRROR-W/CONVEX, DRIVER
	086260-03-000		ACCESSORY KIT-MIRROR, EXTENSION
	083558-01-000		VENT-PLUMBING PIPE ROOF, W/COVER - BEIGE
	083615-01-000	EA	HOLDER-DOOR, PLASTIC - BEIGE
	069726-02-000	EA	BUMPER-88"DIA X .40", BLACK
	075736-03-000	EA	COVER-EXTERIOR RECEPTACLE, BEIGE
		<u>:</u>	EXTERIOR MIRITORS, REMOTE - HEAT
ŒY	PART NUMBER	U/M	DESCRIPTION
	086259-04-000	EA	MIRROR-REMOTE HEAT, WIARM & MIRRORS - PRE-WIRED - PASSENGER
	086259-04-700		GLASS ONLY CONVEX HEATED RH
	086259-04-701	EA	GLASS ONLY FLAT HEATED RH
	0 86259-05- 000	EA	MIRROR-REMOTE HEAT, W/ARM & MIRRORS - PRE-WIRED - DRIVER
	0 6 62 59 -05-700	EA	GLASS ONLY CONVEX HEATED LH
	0 06259- 06-701		GLASS ONLY FLAT HEATED LH
	092880-01-000	EA	WIRE-INSTRUMENT PANEL, REMOTE MIRROR
			ASSIST HANDLE

KEY PART NUMBER	UM DESCRIPTION
009126-02-000	EA HANDLE-ASSIST, ENTRY DOOR
063886-11-000	EA HANDLE-ASSIST, DRIVER DOON AL - BEIGE

WINDOWELD COMPONENTS

EY PART NUMBER	U/M DESCRIPTION :
091215-01-000	EA GLASS-WINDSHIELD, PASSENGER
091215-02-000	EA GLASS-WINDSHIELD, DRIVE'A
098788-01-000	EA CHANNEL-RIGID, WINDSHI'LD - ,38" - PVC
091966-01-000	EA MOLDING-REVIEAL, WINDSHIELD - SURROUNDS BOTH WINDSHIELDS
091901-01-000	EA TRIM-A'PILLAR, PASS BETWEEN WINDSHIELD & VENT GLASS - BLACK
091901-02-000	EA TRIM-A'PILLAR, DR - BETWEEN WINDSHIELD & VENT GLASS - BLACK
002328-02-000	EA BLOCK-WINDSHIELD, .062" X .5" X .98"
091969-01-000	EA FRAME-WINDSHIFLD, LOWER - INNER - PASSENGER
091989- 02-000	EA FRAME-WINDSHIELD, LOWER - INNER - DRIVER
091953-03-000	EA GLASS-CORNER VENT, PASSENGER
091953-04-000	EA GLASS-CORNER VENT, DRIVER
040921-04-000	EA NUT-SPEED, U TYPE · NO. 8 · ,59" LENGTH X .44" WIDTH
040921-06-000	EA NUT-SPEED, U TYPE - NO. 887" LENGTH X .44" WIDTH
040921-06-000	EA NUT-SPEED, U TYPE - NO. 857" LENGTH X .63" WIDTH

EXTERIOR BODY GROUP (CONTINUED)

SKINS AND PANELS AND STYROFOAM

KEY PART NUM	DER UM	DESCRIPTION
MD3044-02-	Y15 EA	PANEL-REPAIR, FIBERGLASS TO STYROFOAM - 4' X 8' - BEIGE
084882-10-0		PANEL-FIBERG! ASS TO PARTICLE BOARD, 83.3" X 23.5' - BEIGE
		FOR SMALL PATCHES YOU MAY WANT TO ORDER M03044-02-Y15 -
,		A 4' X 8' (PANEL GLUE PRESSED TO STYROFOAM) REPAIR SHEET.
077517-51-0	000 EA	FIBERGLASS-SHEET, 29.7" X 27.9" - BEIGE - FLAT
076054-D5-0		SHEET-FIBERGLASS, 4' X 8' - BEIGE - FILON
001018-01-0		SKIN-ALUMINUM, 4' X 8' - FLAT - BEIGE
044487-01-0		ALUMINUM SHEET019" X 96" X 360" - MILL FINISH
001054-01-0		ALUMINUM-SHEET, 4' X 8' - FLAT - OFF WHITE
000068-01-0	000 SF	STYROFOAM-,75" X 24" X 96" - INCREMENTS OF 16 SF
000870-05-0		STYROFOAM-5" X 24" X 97", INCREMENTS OF 16 SF
083574-01-0		STYROFOAM, DOW TYPE SM - 1.5" X 24" X 85.25" - INC OF 14 S
000870-03-0	000 SF	STYROFOAM-1.34" X 48" X 96" - INCREMENTS OF 32 SF
		2007 FORD CHASSIS OPTION LISTC

EA DECAL-LOGO, LPG - NED - (CALIF CODE)

U/M DESCRIPTION

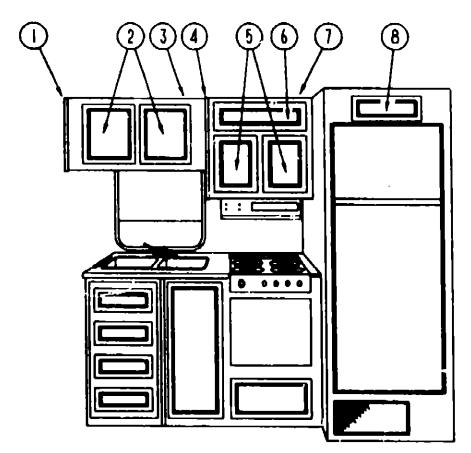
KEY PART NUMBER 074559-01-000

1991 WINNEBAGO TABLE OF CONTENTS

INTRODUCTION	A-01 - A-02
ABBREVIATIONS	A-03
ALPHABETICAL INDEX	A-04 - A-06
WCN28RT	A-07 - G-10
WCN32RQ	G-11 - L-20

FLOOR PLAN	A-U/ - A-08
ACCESSORIES	A-00 - A-24
BATH	B-01 - B-04
BEDROOM	B-05 - B-08
CHASSIS	8-09 - C-06
C C & PAD	C-07 - C-18
DINETTE	C-19 - C-20
DAIVERS	C-21 - C-24
ELECTRICAL	D-01 - D-00
EXTERIOR BODY	D-09 - D-18
GALLEY	D-19 · E-02
HEATING & A/C	E-03 - E-08
INTERIOR FINISH	E-09 - E-13
LABEL	E-14 - E-22
LP	E-23
LOUNGE	E-24 - F-01
SEALANTS & FASTENERS	F-02 - F-04
WATER & BEWAGE	F-06 · F-11
WINDOW, VENT AND	1-00 - 1-11
EXTERIOR DOOR	F-12 - G-10
EXTENIOR DOOM	F-12 · G-10

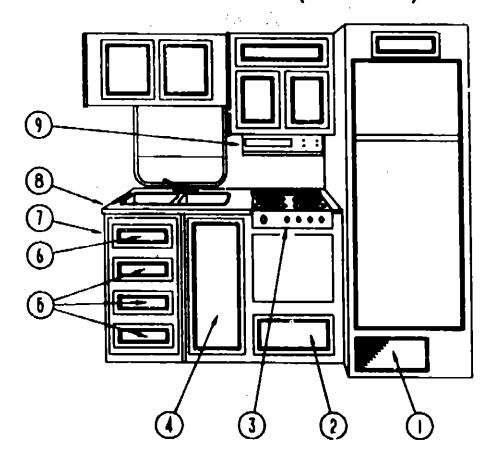
GALLEY GROUP



GALLEY CARNETS & COMPONENTS CONT.

KEY	PART NUMBER	UM	DESCRIPTION
1	092747-01-B07	EA	END CAP-CABINET, OVERHEAD - FRONT
			FROM: 00-00-00 THRU: 07-18-90
1	099092-01-807	EA	END CAP-CABINET, OVERHEAD - FRONT
			FROM: 07-19-90 THRU: 99-99-99
2	P00520-05-B07	EA	DOOR-CABINET, W/O HARDWARE - 14.4" X 16"
3	M04152-01-B07	EA	CABINET-OVERHEAD, W/O DOORS OR HARDWARE
			FROM: 00-00-00 THRU: 07-18-90
3	098923-01-B07	EA	CABINET-OVERHEAD, SINK - W/O DOORS OR HARDWARE
			FROM: 07-19-90 THRU: 99-99-99
4	092090-04-B07	EA	END CAP-CABINET, OVERHEAD - FRONT
5	P00520-02-B07	EA	DOOR-CABINET, W/O HARDWARE - 10.8" X 14.4"
6	P00520-03-B07	EA	DOOR-CABINET, W/O HARDWARE - 6.4" X 16"
7	M04092-11-B07	EA	
7	M04092-12-B07	EA	
8	P00520-03-B07	EA	

GALLEY GROUP (CONTINUED)



GALLEY CABINETS & COMPONENTS CONT.

			GALLEY CABINETS & COMPONENTS CONT.
KEY	PART NAMER	UM	DESCRIPTION
1	M02516-56-Y12	EA	DOOR-FURNACE, WAMESH INSERT
2	065282-04-000		RANGE-4 BURNER, WOVEN - MAGIC CHEF BT18NA - ALMOND
	M82184-28-B07		DRAWER-CABINET, W/O HARDWARE - 17.7 X 19.7
3	P00520-13-B07		DOOR-CABINET, W/O HARDWARE - 9.6" X 21.6"
4	P00620-28-B07		DOOR-CABINET, W/O HARDWARE - 14.4" X 26.8"
4	P00520-13-B07		DOOH-CABINET, W/O HARDWARE-UGEE • 9.6" X21.6"
5	P00521-01-B07	EA	DRAWER ASM-CABINET-OGEE - 13" X 15.2"
			FROM 00-00-00 THRU 91-01-06
5	P03397-09-B10	EA	DRAWER ASM-CABINET, OGEE
			FROM 91-01-07 THRU 99-99-99
6	P00621-02-B07	EA	DRAWER ASM-CABINET-OGEE - 13" X 6.7"
			FROM 00-00-00 THRU 91-01-08
8	P03397-11-B10	EA	DRAWER ASM-CABINET, OGEE
	•		FROM 91-01-07 THRU 99-99-99
7	M04103-01-B07	EA	CABINET-GALLEY, W/O DOORS OR HARDWARE
7	M04103-03-B07		CABINET-GALLEY, W/O DOORS OR HARDWARE - USED W/MICROWAVE
8	099204-12-807		COUNTERTOP-GALLEY
	080812-04-B10	EA	EXTENSION-COUNTERTOP, GALLEY - W/O HARDWARE
9	100258-04-01A	EA	HOOD-RANGE, WIMONITOR PANEL - VENTLINE TCS 4003SAD
	M82184-28-B07	EA	DRAY/ER-CABINET, USED W/MICROWAVE - W/O HARDWARE - 17.7" X 19.7"
	100061-01-01A		TRAY-SILVERWARE, ALMOND - RUBBERMAID
	058334-01-000		WASTEBASKET-9 3/4" X 7" X 10", WHITE - RUBBERMAID
	093605-01-01A	EA	RACK-TOWEL, WIRE - ALMOND
	055516-03-000	EA	BRACKET-REAR TIEDOWN, KANGE WOVEN
	084952-01-000		FAUCET-GALLEY
	093526-01-000		SINK-DOUBLE, STAINLESS STEEL - 19" X 25"
	092303-01-000		STRAINER-SINK
	091208-01-000		WASHER-RUBBER, .06" X .75" X .5"
	091255-02-000		SEAL-ADHESIVE BACKED FOAM, 1.5" X .18"
	093653-01-B07		COVER-SINK, BO7 - CAMEO BLUE
	093153-01-000		BOARD-CUTTING, MAPLE - 10.6" X 14.5"
	093236-01-Y12		HOLDER-KNIFE, COUNTERTOP - OAK
	093282-01-000		BONNET-KNIFE HOLDER, UNDER COUNTER - METAL
	096335-02-B03	ĒÀ	RAIL-GALLEY, .75" X 22.34"

1991 WINNEBAGO TABLE OF CONTENTS

INTRODUCTION ABBREVIATIONS	A-01 - A-02 A-03
ALPHABETICAL INDEX	A-04 - A-06
WCN28RT	A-07 - G-10
MC M33EIA	G 44 I 20

FLOOR PLAN	A-07 - A-08
ACCESSORIES	A-09 - A-24
BATH	B-01 - B-04
BEDROOM	9-06 - B-06
CHASSIS	B-09 - C-06
C C & PAD	C-07 - C-18
DINETTE	C-19 - C-20
DRIVERS	C-21 - C-24
ELECTRICAL	D-01 - D-08
EXTERIOR BODY	D-09 - D-18
GALLEY	D-19 - E-02
HEATING & A/C	E-03 · E-08
INTERIOR FINISH	
	E-09 - E-13
LABEL	E-14 - E-22
LP	E-23
LOUNGE	E-24 - F-01
SEALANTS & FASTENERS	F-02 - F-04
WATER & SEWAGE	F-05 - F-11
WINDOW, VENT AND	
EXTERIOR DOOR	F-12 - Q-10

GALLEY GROUP (CONTINUED)

RANGE

GALLEY GROUP (CONTINUED) RANGE TOP

					PARGE TOP		
KEY PART NUMBER 085280-03-000		DESCRIPTION ALMOND MADE SUFFERMENT	KEY PART NUMBER		DESCRIPTION	1991 WINNEBA	\GO
		COVER-BIFOLD, RANGE - ALMOND - MAGIC CHEF# KL22A-1 FROM: 00-00-00 THRU: 09-02-90	081374-03-000	EA	RANGE-4 BURNER, W/O OVEN - ALMOND - MAGIC CHEF BT85NA-4 FROM: 00-00-00 THRU: 07-29-90	TABLE OF CONT	
102021-02-01A	EA	COVER-RANGE, BIFOLD - 22" - ALMOND - MAGIC CHEF KR22A-1	034782-02-715	EA	CLIP-GRATE, MAGIC CHEF 413-00015		
102020-01-01A	5 4	FROM: 09-03-90 THRU: 99-99-99	08!374-03-704	EA	REGULATOR-PRESSURE, MAGIC CHEF 7510P032-60	INTRODUCTION	A-01 - A-02
102020-01-01A	EA	RANGE-4 BURNER ALMOND - 22" - MAGIC CHEF BT22RA-4T-490 FROM: 00-00-00 THRU: 03-10-91	049045-01-703	EA	VALVE-TOP BURNER, MAGIC CHEF 997-584	ABBREVIATIONS	A-03
102020-01-701	ĒA	FROM: 00-00-00 THRU: 03-10-91 HANDLE,DOOR	081374-03-700	EA	TRIM-CAB, REAR - ALMOND - MAGIC CHEF 3608F018-74	ALPHABETICAL INDEX	A-04 - A-08
102020-01-702		PANEL,MANIFOLD			LEFT, DRIVER SIDE REAR - PASSENGER SIDE FRONT	WCN28RT	A-07 - G-10
102020-01-703		PANEL, DOOR (ALMOND)	081374-03-704	EA	REGULATOR-PRESSURE, MAGIC CHEF 7510P032-60	WCN32RQ	G-11 - L-20
102020-01-700		SHELF-OVEN	081374-03-705	EA	TRIM-BACK, ALMOND - MAGIC CHEF 3606F009-74		
102020-01-705		TRIM(LEFT)	064782-02-712	EA	GRATE-TOP BURNER, SQUARE HOLES - MAGIC CHEF 50-25439		
102020-01-706		TRIM (RIGHT)	081374-03-701 064782-03-744	EX	TRIM-CAB, FRONT - ALMOND - MAGIC CHEF 3608F015-74		
102020-01-708	EA	BURNER ASSEMBLY (OVEN)	064782-02-711 081374-01-000	EA	TOP-MAIN-ALMOND-4BURNER SQ - MAGIC CHEF 50-27764A		
102020-01-709		BUMPER, GRATE	061374-01-000	EA	RANGE-4 BURNER, W'O OVEN - ALMOND - MAGIC CHEF BT85NA-4		
102020-01-710		FILTER, PILOT	081374-01-700	EA	FROM: 07-30-90 THRU: 08-05-90		
102020-01-711		GRATE, TOP	081374-01-701	EA	TRIM-CAB TOP RIGHT, BLACK - MAGIC CHEF 3608F015-70		
102020-01-712	EA	KNOB, BURNER VALVE	081374-01-702	EA	TRIM-CAB TOP LEFT, BLACK - MAGIC CHEF 3608F016-70 PANEL-MANIFOLD WARM, BLACK - MAGIC CHEF 52-20712-5X		
102020-01-713		KNOB,THERMOSTAT	061374-01-703	FA	TRIM-TOP REAR, MAGIC CHEF 52-10354-3		
102020-01-714		PILOT, OVEN	055282-03-708	FA	BUMPER-MAIN TOP, PLASTIC PLUG - MAGIC CHEF 744-176		
102020-01-715		PIPE, MANIFOLD	084782-02-715	EA	CLIP-GRATE, MAGIC CHEF 413-00015		
102020-01-716		REGUALTOR, PRESSURE	081374-02-701	EA	REGULATOR-PRESSURE, MAGIC CHEF 978-27		
102020-01-717		THERMOSTAT	049045-01-703	EA	VALVE-TOP BURNER, MAGIC CHEF 997-584		
102020-01-718	EA	TOP, MAIN (ALMOND)	081374-03-703	EA	TRIM-CAB, TOP - REAR - MAGIC CHEF 52-10093		
102020-01-719	EA	TOP, MAIN (BLACK)	064782-02-712	EA	GRATE-TOP BURNER, SQUARE HOLES - MAGIC CHEF 50-25439		
102020-01-720		VALVE, MERCURY CONTROL	064782-02-711	EA	TOP-MAIN-ALMOND-4BURNER SQ - MAGIC CHEF 50-27784A		
102020-01-721 102020-01-722		VALVE, SHUT-OFF	061374-03-000	EA	RANGE-4 BIJRNER, W/O OVEN - ALMOND - MAGIC CHEF BT85NA-4		
102020-01-723		VALVE, TOP BURNER PILOT, BURNER			FROM: 08-07-90 THRU: 09-02-90		
102020-01-723		BUMPER, MAIN TOP	064782-02-715	EA	CLIP-GRATE, MAGIC CHEF 413-00015		
102020-01-03A		RANGE-22" 4 BURNER ALMOND	081374-03-704	EA	REGULATOR-PRESSURE, MAGIC CHEF 7510P032-80		
102020 011001	5	FROM: 03-11-91 THRU: 99-99-99	049045-01-703	EA	VALVE-TOP BURNER, MAGIC CHEF 997-584	1991 WCN28RT	INDEY
102020-01-701	FA	HANDLE-DOOR, MAGIC CHEF - 7701 P092-80	081374-03-700	EA	TRIM-CAB, REAR - ALMOND - MAGIC CHEF 3608F016-74		-110-60
102020-01-702	EA	PANEL-MANIFOLD, MAGIC CHEF 2616F060-70	001071.00.701		LEFT, DRIVER SIDE REAR - PASSENGER SIDE FRONT	FLOOR PLAN	A-07 - A-08
102020-01-700	EA	SHELF-OVEN, MAGIC CHEF - 7801-P027-80	061374-03-704	EA	REGULATOR-PRESSURE, MAGIC CHEF 7510P032-60	ACCESSORIES	A-09 - A-24
102020-3A-700	EA	PANEL-DOOR, W/WINDOW - EBONY - MAGIC CHEF - 2401-F083-70	081374-03-706		TRIM-BACK, ALMOND - MAGIC CHEF 3808F009-74	BATH	B-01 - B-04
102020-3A-701	EA	GLASS-OUTER, MAGIC CHEF - 7902-P268-60	084782-02-712 081374-03-701	EA	GRATE-TOP BURNER, BOUARE HOLES - MAGIC CHEF 50-25439	BEDROOM	B-06 - B-08
102020-01-705	EA	TRIM-LEFT, MAGIC CHEF 3608F018-70	064782-02-711		TRIM-CAB, FRONT - ALMOND - MAGIC CHEF 3608F015-74	CHASSIS	B-09 - C-06
102020-01-708	EA	TRIM-RIGHT, MAGIC CHEF 3808F017-70	102019-01-01A	EA	TOP-MAIN-ALMOND-4BURNER SQ - MAGIC CHEF 50-27784A	C C & PAD	C-07 - C-18
102020-01-708	EA	BURNER ASSEMBLY-OVEN, MAGIC CHEF 3403W003-45	102019-01-017		RANGE TOP-4 BURNER, ALMOND - MAGIC CHEF BTB5RA-4	DINETTE	C-19 - C-20
102020-01-709	EĄ	BUMPER-GRATE, MAGIC CHEF 8007P018-80	102020-01-709	FA	FROM: 09-03-90 THRU: 99-99-99 BUMPER-GRATE, MAGIC CHEF 8007P018-60	DRIVERS	C-21 - C-24
102020-01-710	EA	FILTER-PILOT, MAGIC CHEF 7507P048-60	102020-01-711	FA	GRATE-TOP, MAGIC CHEF 7518P012-80	ELECTRICAL	D-01 - D-06
102020-01-711		GRATE-TOP, MAGIC CHEF 7518P012-80	062583-04-701	FA	KNOB-TOP BURNER, MAGIC CHEF 7733P039-60	EXTERIOR BODY	D-09 - D-18
102020-01-712	EA	KNOB-BURNER VALVE, MAGIC CHEF 7733P044-80	102020-01-718	EA	TOP-MAIN, ALMOND - MAGIC CHEF 2001 F085-84	GALLEY	D-19 - E-02
102020-01-713	EA	KNOB-THERMOSTAT, MAGIC CHEF 7731 P042-60	102019-01-700	EA	TRIM-RIGHT, ALMOND - MAGIC CHEF 3606F015-74	HEATING & A/C	E-03 - E-08
102020-01-714	EA	PILOT-OVEN, MAGIC CHEF 988-143	102019-01-701	EA	TRIM-LEFT, ALMOND - MAGIC CHEF 3608FD16-74	INTERIOR FINISH	E-09 · E-13
102020-01-715		PIPE-MANIFOLD, MAGIC CHEF 7513P096-60	102019-01-702	EA	TRIM-REAR, ALMOND - MAGIC CHEF 3606F009-74	LABEL	E-14 - E-22
102020-01-716 102020-01-717	EA		102020-01-724	EA	BUMPER-MAIN TOP, MAGIC CHEF 8003P008-80	LP.	E-23
102020-01-718		THERMOSTAT, MAGIC CHEF 7515P024-80	102022-01-702	EA	PIPE-MANIFOLD, MAGIC CHEF 7513P098-80	LOUNGE	E-24 - F-01
102020-01-710	E/\	TOP-MAIN, ALMOND - MAGIC CHEF 2001F085-84	102022-01-703	EA	REGULATOR-PRESSURE, MAGIC CHEF 7510P031-80	SEALANTS & FASTENERS	F-02 - F-04
102020-01-721	EA EA	VALVE-MERCURY CONTROL, MAGIC CHEF 7501P058-80 VALVE-SHUT OFF, MAGIC CHEF 7508F098-80	102020-01-721	EA	VALVE-SHUT OFF, MAGIC CHEF 7508F006-60	WATER & SEWAGE	F-05 - F-11
102020-01-722	FA	VALVE-SHOT OFF, MAGIC CHEF 7502P095-60 VALVE-TOP BURNER, MAGIC CHEF 7502P095-60	102020-01-722	EA	VALVE-TOP BURNER, MAGIC CHEF 7502P098-80	WINDOW, VENT AND	P.40 - 46
102020-01-723	FA	PILOT-BURNER, MAGIC CHEF 7505P147-80	0113744-03-000	EA	N BRACKET-TIEDOWN, STOVE - FRONT	EXTERIOR DOOR	F-12 - G-10
102020-01-724		BUMPER-MAIN TOP, MAGIC CHEF 8003P008-60	003744-04-000	EA	BRACKET-TIEDOWN, STOVE - REAR		
,,,,,,,,,,,,,,,,,,,,,,,,,,,,,,,,,,,,,,,		manni ani mana i vi i millaire attiri arast area					

GALLEY GROUP (CONTINUED) CANADIAN

KEY PART HUMBER	UM	DESCRIPTION
100258-05-01A	EA	HOOD-RANGE, WIMONITOR PANEL - VENTLINE TCS 4003SAC
100258-04-701	EA	
0 9269 6-01-701	EA	KNOB-LEVER, CABLE - PLASTIC - BLACK - VENTLINE CC225
092696-01-702	EA	RESISTER-WIRE, VENTLINE L7314
092696 -01-709	EΑ	BULB-912, VENTLINE VA415
092696 -01-710	EA	SOCKET-LIGHT, VENTLINE CB267-2
0 9698 3-01-708	EA	LENS-LAMP, VENTLINE CC179
1 00258-04- 702	EA	SWITCH-LEVER, W/CABLE - VENTLINE CB547-1
090973- 01-702	EA	BLADE-FAN, LVS VA183-1
0 9698 3-01-707	EA	FILTER-GREASE, 8" X 8" - LVS CC246
100258-04-700	EA	CIRCUIT BOARD, VENTLINE 5037
0 75470- 01-702	EA	SWITCH-ON/OFF, LVS CB484
100258-08-701	EA	SWITCH-FAN, 2 SPEED - VENTLINE 122
0 96963- 01-703	EA	SWITCH-ON/ON - JENSEN 115
096983- 01-702	EA	SWITCH-TWO WAY MOMENTARY, VENTLINE 112
100258-10-01A	EA	
0 909 73-01-700	EA	MOTOR - LVS CA508-1

GALLEY GROUP (CONTINUED) WATER PURIFICATION OPTION L29B

EA THAY-SILVERWARE, ALMOND - RUBBERMAID
EA WASTEBASKET-9 3/4" X 7" X 10", WHITE - RUBBERMAID
EA RACK-TOWEL, WIRE - ALMOND

KEY PART NUMBER	UM	DESCRIPTION
039800-01-000	FT	TUBING-POLYBUTYL, 1/2" OD - INCREMENTS OF 20' - BLACK
		FROM: 00-00-00 THRU: 11-25-90
039 800 -02-000	FT	TUBING-POLYBUTY, 5/8° OD - INCREMENTS OF 20' - BLACK
		FROM: 11-26-90 THRU: 99-99-99
052 9 52-01-000	EA	NUT-PLASTIC, 1/2" F X 1/2" TUBE - PLASTIC - GRAY
		FROM: 00-00-00 THRU: 11-25-90
052952-02-000	EA	NUT-PLASTIC, 5/8" FLARE
		FROM: 11-26-90 THRU: 99-99-99
052957-01-000	EA	ELBOW-PLASTIC, 1/2F X 3/8MPT
		FROM: 00-00-00 THRU: 11-25-90
052959-02-000	FA	CONNECTOR, 1/2" F X 1/2" MPT - PLASTIC - GRAY
055290-01-000	ΕA	
000230 01 000	6 11	
065120-01-000	C.	FROM: 11-26-90 THRU: 99-99-99
		ELBOW-SWIVEL, 1/2" FPT X 1/2" FLARE - PLASTIC - GRAY
0E, 200-01-000	EA	FILTER-WATER PURIFICATION, EVERPURE QC2-AC
087200-02-000	EA	CARTRIDGE-WATER FILTER, EVERPURE 9601-11
		CUTLERY TRAY & WASTE BASKET

UM DESCRIPTION

1991 WINNEBAGO TABLE OF CONTENTS

INTRODUCTION	A-01 - A-02
ABBREVIATIONS	A-03
ALPHABETICAL INDEX	A-04 - A-06
WCN28RT	. A-07 - G-10
WCN32RQ	G-11 - L-20

1991 WCN28RT INDEX

•	
FLOOR PLAN	A-07 - A-08
ACCESSORIES	A-09 - A-24
BATH	B-01 - B-04
BEDRO/M	B-05 - B-06
CHASSIS	B-09 - C-06
CC&PAD	C-07 - C-16
DINETTE	C-19 - C-20
DRIVERS	C-21 - C-24
ELECTRICAL	D-01 - D-08
EXTERIOR BODY	D-09 - D-18
GALLEY	D-19 - E-02
HEATING & A/C	F-03 - E-08
INTERIOR FINISH	E-09 - E-13
LABEL	E-14 - E-22
LP	E-23
LOUNGE	E-24 - F-01
SEALANTS & FASTENERS	F-02 - F-04
WATER & SEWAGE	F-06 - F-11
WINDOW, VENT AND	
EXTERIOR DOOR	F-12 - Q-10

KEY PART NUMBER

100081-01-01A 058334-01-000 093605-01-01A

GALLEY GROUP (CONTINUED) MICROWAVE OVEN OPTION

Y	PART NUMBER	U/M	DESCRIPTION
	091269-05-000	EA	OVEN-MICROWAVE, MAGIC CHEF M15E-9PB
	094745-01-01A		TRIM-MICROWAVE, LOWER - BLACK
	094774-01-01A		TRIM-MICROWAVE, EITHER SIDE - BLACK
			FROM: 00-00-00 THRU: 05-27-90
	094774-03-01A	EA	TRIM-MICROWAVE, EITHER SIDE - BLACK
			FROM: 05-28-90 THRU: 99-99-99
	094750-01-000	EΑ	BRACKET-MICROWAVE, 90 DEGREE
	098916-01-01A	EA	BRACE MICHOWAVE CABINET, REAR
	099916-02-01A	EA	BRACE-MICROWAVE CABINET, FRONT
	093744-03-000		BRACKET-TIEDOWN, STOVE - FRONT
	093744-04-000		BRACKET-TIEDOWN, STOVE - REAR

BROWNING MICROWAVE OPTION L134 - US & CANADIAN

SAME AS MICROWAVE OPTION EXCEPT FOR THE FOLLOWING ITEMS

Y PART NUMBER	UM	DESCRIPTION
0912 09- 03-000	EA	OVEIL-MICROWAVE, W/ BROWNING OVEN - M'CHEF M18-10PB
091209-03- 701	EA	PLATE-CERAMIC, 9.5" - ROUND - MAGIC CHEF 248-0005
0912 89- 03-702	EA	CLIP-OVEN SHELF, WHITE - MAGIC CHEF 201-0044
0912 69- 03-703	EA	CLIP-OVEN SHELF, BLACK - MAGIC CHEF 201-0031

MICROWAVE W/RANGE TOP OPTION L135 - US & CANADIAN

Y PART NUMBER	UM	DESCRIPTION
M04091-02-B07	EA	CABINET-GALLEY, W/O DOORS OR HARDWAR
M04091-02-B07	EA	CABINET-GALLEY, W/O DOORS OR HARDWAR
096926-11-B07		COUNTERTOP-GALLEY
084952-01-000	EA	FAUCET-GALLEY
064952-01-000	EA	FAUCET-GALLEY
091208-01-000	EA	WASHER-RUBBER, .06" X .75" X .5"
091255-02-000		SEAL-ADHESIVE BACKED FOAM, 1.5" X .18"
092303-01-000		STRAINER-SINK
093526-01-000	EA	SINK-DOUBLE, STAINLESS STEEL - 19" X 25"

	092303-01-000	EΛ	STRAINER-SINK
	093526-01-000	EA	SINK-DOUBLE, STAINLESS STEEL - 19" X 25"
			PLANGE HOOD
ŒY	PART NUMBER	UM	DESCRIPTION
	100258-04-01A	EA	HOOD-RANGE, WIMONITOR PANEL - VENTLINE TCS 4003SAD
	100258-04-700		CIRCUIT BOARD - VENTLINE 5037
	100258-04-701		BEZEL-SWITCH LEVER, CABLE TO VENT - VENTLINE CC116
	100258-04-702		SWITCH-LEVER, W/CABLE - VENTLINE C (547-1
	092696-01-701	EA	
	092696-01-702	EA	
	092696-01-709	EA	BULB-912, LVS VA415
	092696-01-710	EA	SOCKET-LIGHT, LVS CB267-2
	096983-01-708		LENS-LAMP, VENTLINE CC179
	100258-04-702		SWITCH-LEVER, W/CABLE - VENTLINE CB547-1
	090973-01-702		BLADE FAN, LVS VA183-1
	096963-01-707	EA	
	100258-04-700	EA	CIRCUIT BOARD, VENTLINE 5037
	0787 99 -01-715	EA	
	100258-08-701	EA	
	098983-01-703	EA	SWITCH-ON/ON - JENSEN 115
	096963-01-702	EA	SWITCH-TWO WAY MOMENTARY, VENTLINE 112
	100258-10-01A		METER-HOUR, VENTLINE 150
	C75470-01-703		SWITCH-ON/MOMENTARY, JENSEN RP1016
	090973-01-700	FA	

GALLEY GROUP (CONTINUED) REFRIGERATOR & COMPONENETS

			·		
KEY	PART NUMBER		DESCRIPTION	1991 WINNEBA	GO
	094039-04-000	EA	REFRIGERATOR-2-WAY, LARGE DOUBLE DOOR - NORCOLD #682	TABLE OF CONT	ENTR
	084880-03-701	EA	COOLING UNIT (HORIZ BURNER) - NORCOLD 61687337	TABLE OF COM	LITIO
	064880-03-700	EV	FLUE(HORIZONTAL) BURNER - NORCOLD 616161	MITROPHICAL	4.04 . 4.00
	084880-01-735	EV	HINGE BRACKET, TOP LH-BTM RH BROWN - NORCOLD 615609	INTRODUCTION ABBREVIATIONS	A-01 - A-02
	084880-01-722		CRISPER COVER - NORCOLD 615641	ALPHABETICAL INDEX	A-03
	086248-01-709		HEATER-AC, (HORIZONTAL) - NORCOLD# 615627	WCN28RT	A-04 - A-06
	075217-01-737 0 94039-04- 701	EA	CONTROL MODULE, NORCOLD# 61525022		A-07 - G-10
•	094039-04-700	EA EA	EYEBROW (SHELL) 2 WAY-NORCOLD 61669622	WCN32RQ	G-11 - L-20
	094039-04-702	EA	· · · · · · · · · · · · · · · · · · ·		
	094039-01-731	•	· · · · · · · · · · · · · · · · · · ·		
	094039-01-721		CRISPER (GRAY) SILVER TRIM - NORCOLD 61571360		
	084880-01-715	EA	CAB ASM.(BLACK FRAME WHITE LINER - NORCOLT) 61663238 VALVE-SHUT OFF, MANUAL - NORCOLD# 61667922		
	084880-01-713	EA			
	084473-01-702		ORIFICE 8EG-2, NORCOLD 814521		
	088248-01-708	FA	BURNER-(HORIZONTAL), NORCOLD# 15881		
	088248-01-708	ĒĀ			
	084880-01-733	EA	DAIRY KEEPER - NORCOLD 615804		
	094039-01-723	ĒĀ	HINGE BRACKET, TOP RH-BOTTOM LH BLACK - NORCOLD 61580830		
	094039-01-707		UPPER DOOR HANDLE ASM.(BROWN) - NORCOLD 61650037		
	094039-01-705	FA	UPPER DOOR LINER (WHITE) BROWN - NORCOLD 61581837-B		
	094039-01-725	EA			
	094039-01-730	EA			
	094039-01-728	EA			
	084880-01-749	EA	HINGE BUSHING - NORCOLD 615607		,
	084880-01-748		CABLE, NORCOLD 815715		
	094039-01-702		GASKET (GRAY) UPPER - NORCOLD 61567830		
	094039-01-713	EA			
	094039-01-706	EA			
	094039-01-715	EA		1991 WCN28RT I	NDEY
	066248-01-707	ΈA	ELECTRODE-SENSOR, (HORIZONTAL), NORCOLD# 815733	1001 11011201111	IIDEX
	094039-01-717	EA	LOWER DOOR HANDLE ASM. (BLACK) - NORCOLD 61649936	EL COOR DY AN	4.07 4.00
	064880-03-705	EA		FLOOR PLAN ACCESSORIES	A-07 - A-08
	084880-03-708	EA	LAMP (BULB) - NORCOLD 616269	BATH	A-09 - A-24 B-01 - B-04
	0 64660 -01-718		VALVE-GAS, NORCOLD 615518	BEDROOM	B-06 - B-08
	0 6488 0-01-736	EA		CHASSIS	B-09 - C-06
	075217-01-738	EA		C C & PAD	C-07 - C-18
	0 8488 0-01-732		LATCH, NORCOLD 615785	DINETTE	C-19 - C-20
	094039-01-732		FRONT COVER(BLACK) BOTTOM TRIM - NORCOLD 61622130	DRIVERS	C-21 - C-24
	094039-01-712	EA		ELECTRICAL	D-01 - D-06
	094039-01-718	EA	MILK BIN (GRAY)W/SILVER TRIM - NORCOLD 61579460	EXTERIOR BODY	D-09 - D-18
	094039-01-740	EA	PLUG-INSTALLATION, BLACK - NORCOLD 81579730	GALLEY	D-19 - E-02
			HOUR DIES AND ACTO MINICE WAS EQ. NOVOCAL DIAGRAMA		
	094039-01-722		HOLE PLUG (BLACK) HINGE HOLES - NORCOLD 61582030	HEATING & A/C	E-031 - E-08
	094039-01-711	EA	JUICE RACK(GRAY)W/SILVER TRIM - NORCOLD 61580540	HEATING & A/C INTERIOR FINISH	E-03 - E-08 E-09 - E-13
	094039-01-711 064472-01-749	EA EA	JUICE RACK(GRAY)W/SILVER TRIM - NORCOLD 61580540 PLUG-1/8", NORCOLD# 614453	HEATING & A/C INTERIOR FINISH LABEL	E-09 - E-13
	094039-01-711 084472-01-749 075217-01-734	EA EA EA	JUICE RACK(GRAY)W/SILVER TRIM - NORCOLD 61580540 PLUG-1/8", NORCOLD# 614453 FUSE-3 AMP, NORCOLD# 615388	INTERIOR FINISH	E-09 - E-13 E-14 - E-22
	094039-01-711 084472-01-749 075217-01-734 094039-01-726	EA EA EA	JUICE RACK(GRAY)W/SILVER TRIM - NORCOLD 61580540 PLUG-1/8", NORCOLD# 614453 FUSE-3 AMP, NORCOLD# 615386 SHELF-FREEZER EVAPORATOR, NORCOLD 615236	INTERIOR FINISH LABEL	E-09 - E-13
	094039-01-711 084472-01-749 075217-01-734 094039-01-726 084880-03-707	8 8 8 8 8	JUICE RACK(GRAY)W/SILVER TRIM - NORCOLD 61580540 PLUG-1/8", NORCOLD# 614453 FUSE-3 AMP, NORCOLD# 615386 SHELF-FREEZER EVAPORATOR, NORCOLD 615236 COVER F/LAMP OR BULB - NORCOLD 616279	INTERIOR FINISH LABEL LP	E-09 - E-13 E-14 - E-22 E-23
	094039-01-711 084472-01-749 075217-01-734 094039-01-726 084880-03-707 094039-01-733	SERVICE	JUICE RACK(GRAY)W/SILVER TRIM - NORCOLD 61580540 PLUG-1/8", NORCOLD# 614453 FUSE-3 AMP, NORCOLD# 615388 SHELF-FREEZER EVAPORATOR, NORCOLD 615236 COVER F/LAMP OR BULB - NORCOLD 616279 WIRE SHELF (MIDDLE) - NORCOLD 61563822	INTERIOR FINISH LABEL LP LOUNGE	E-09 - E-13 E-14 - E-22 E-23 E-24 - F-01
	094039-01-711 084472-01-749 075217-01-734 094039-01-726 084880-03-707 094039-01-733 094039-01-734	84 84 84 84 84 84	JUICE RACK(GRAY)W/SILVER TRIM - NORCOLD 61580540 PLUG-1/8", NORCOLD# 614453 FUSE-3 AMP, NORCOLD# 615388 SHELF-FREEZER EVAPORATOR, NORCOLD 615236 COVER F/LAMP OR BULB - NORCOLD 616279 WIRE SHELF (MIDDLE) - NORCOLD 61563822 WIRE SHELF (TOP) W/RISER - NORCOLD 61563722	INTERIOR FINISH LABEL LP LOUNGE SEALANTS & FASTENERS	E-09 - E-13 E-14 - E-22 E-23 E-24 - F-01 F-02 - F-04
	094039-01-711 084472-01-749 075217-01-734 094039-01-726 084880-03-707 094039-01-733 094039-01-734		JUICE RACK(GRAY)W/SILVER TRIM - NORCOLD 61580540 PLUG-1/8", NORCOLD# 614453 FUSE-3 AMP, NORCOLD# 615388 SHELF-FREEZER EVAPORATOR, NORCOLD 615236 COVER F/LAMP OR BULB - NORCOLD 616279 WIRE SHELF (MIDDLE) - NORCOLD 61563822 WIRE SHELF (TOP) W/RISER - NORCOLD 61563722 HINGE PLATE (BLACK) L.H NORCOLD 61631430	INTERIOR FINISH LABEL LP LOUNGE SEALANTS & FASTENERS WATER & SEWAGE	E-09 - E-13 E-14 - E-22 E-23 E-24 - F-01 F-02 - F-04
	094039-01-711 084472-01-749 075217-01-734 094039-01-726 084880-03-707 094039-01-733 094039-01-734 094039-01-704		JUICE RACK(GRAY)W/SILVER TRIM - NORCOLD 61580540 PLUG-1/8", NORCOLD# 614453 FUSE-3 AMP, NORCOLD# 615388 SHELF-FREEZER EVAPORATOR, NORCOLD 615236 COVER F/LAMP OR BULB - NORCOLD 616279 WIRE SHELF (MIDDLE) - NORCOLD 61563822 WIRE SHELF (TOP) W/RISER - NORCOLD 61563722 HINGE PLATE (BLACK) L.H NORCOLD 61631430 HINGE PLATE (BLACK) RIGHT TOP/ LEFT BOTTOM - NORCOLD 61631330	INTERIOR FINISH LABEL LP LOUINGE SEALANTS & FASTENERS WATER & SEWAGE WINDOW, VENT AND	E-09 - E-13 E-14 - E-22 E-23 E-24 - F-01 F-02 - F-04 F-05 - F-11
	094039-01-711 084472-01-749 075217-01-734 094039-01-726 084880-03-707 094039-01-733 094039-01-734 094039-01-704 094039-01-710		JUICE RACK(GRAY)W/SILVER TRIM - NORCOLD 61580540 PLUG-1/8", NORCOLD# 614453 FUSE-3 AMP, NORCOLD# 615386 SHELF-FREEZER EVAPORATOR, NORCOLD 615236 COVER F/LAMP OR BULB - NORCOLD 616279 WIRE SHELF (MIDDLE) - NORCOLD 61563622 WIRE SHELF (TOP) W/RISER - NORCOLD 61563722 HINGE PLATE (BLACK) L.H NORCOLD 61631430 HINGE PLATE (BLACK) RIGHT TOP/ LEFT BOTTOM - NORCOLD 61631330 TRAY-SHELF, PLASTIC - GRAY - NORCOLD 61680922	INTERIOR FINISH LABEL LP LOUINGE SEALANTS & FASTENERS WATER & SEWAGE WINDOW, VENT AND	E-09 - E-13 E-14 - E-22 E-23 E-24 - F-01 F-02 - F-04 F-05 - F-11
	094039-01-711 084472-01-749 075217-01-734 094039-01-726 084880-03-707 094039-01-733 094039-01-704 094039-01-710 094039-01-710 094039-01-741 054450-01-000		JUICE RACK(GRAY)W/SILVER TRIM - NORCOLD 61580540 PLUG-1/8", NORCOLD# 614453 FUSE-3 AMP, NORCOLD# 615386 SHELF-FREEZER EVAPORATOR, NORCOLD 615236 COVER F/LAMP OR BULB - NORCOLD 616279 WIRE SHELF (MIDDLE) - NORCOLD 61563822 WIRE SHELF (TOP) W/RISER - NORCOLD 61563722 HINGE PLATE (BLACK) L.H NORCOLD 61631430 HINGE PLATE (BLACK) RIGHT TOP/ LEFT BOTTOM - NORCOLD 61631330 TRAY-SHELF, PLASTIC - GRAY - NORCOLD 61680922 LEVEL-REFRIGERATOR	INTERIOR FINISH LABEL LP LOUINGE SEALANTS & FASTENERS WATER & SEWAGE WINDOW, VENT AND	E-09 - E-13 E-14 - E-22 E-23 E-24 - F-01 F-02 - F-04 F-05 - F-11
	094039-01-711 084472-01-749 075217-01-734 094039-01-726 084880-03-707 094039-01-733 094039-01-734 094039-01-704 094039-01-710		JUICE RACK(GRAY)W/SILVER TRIM - NORCOLD 61580540 PLUG-1/8", NORCOLD# 614453 FUSE-3 AMP, NORCOLD# 615386 SHELF-FREEZER EVAPORATOR, NORCOLD 615236 COVER F/LAMP OR BULB - NORCOLD 616279 WIRE SHELF (MIDDLE) - NORCOLD 61563622 WIRE SHELF (TOP) W/RISER - NORCOLD 61563722 HINGE PLATE (BLACK) L.H NORCOLD 61631430 HINGE PLATE (BLACK) RIGHT TOP/ LEFT BOTTOM - NORCOLD 61631330 TRAY-SHELF, PLASTIC - GRAY - NORCOLD 61680922	INTERIOR FINISH LABEL LP LOUINGE SEALANTS & FASTENERS WATER & SEWAGE WINDOW, VENT AND	E-09 - E-13 E-14 - E-22 E-23 E-24 - F-01 F-02 - F-04 F-05 - F-11

REFRIGERATOR CABINET

KEY PART NUMBER	U/M DESCRIPTION
090329-01-000	FT SEAL-REFRIGERATOR CABINET
P00520-03-B07	EA DOOR-CABINET, W/O HARDWARE - 6,4" X 16
M02516-56-Y12	EA DOOR-FURNACE WAMESH INSERT

HEATING & AIR CONDITIONING GROUP REAR HEATER & WATER HEATER W/MOTOR AID L611

EY PART NUMBER	U/M DESCRIPTION
009198-01-000	FT DUCT-HEAT, FLEXIBLE - 4" ID
009200-01-000	EA TAPE-FURNACE, 1 1/2"
023146-01-000	EA CLAMF-SCREW TYPE - 4"
069636-02-000	EA CONNECTORIDUCT, 4" ID
000G67-10-12B	EA SCP.EW, 10-12 Y, 3/4 PPH, - ZN
007108-01-000	FT HOBE-HEATER, 5/8° ID
008042-01-000	FT TIABING-VINYL, .65" ID
056464-05-000	EA PREGISTER-PLASTIC W/O DAMPER - 4" DIAMETER - GOLDEN
062401-01-000	EA CLAMP-HOBE, WORMGEAR ,25"- 1"
079059-01-000	EA HOSE-90 DEGREE, 81"ID X 4" X 36"
079059-02-000	EA HOSE-90 DEGREE, 61"ID X 4" X 6"
083081-01-000	EA HOSE-FORMED, 90 DEGREES

EVANS REAR HEATER

PART NUMBER	UM	DESCRIPTION
D84405-01-000	EA	HEATER ASM-REAR, DUCTED - W/MOTOR AID - EVANS
084405-01-700		HEATER CORE-EVANS# FT200229
084405-01-701	EA	FAN BLADES-EVANS# HV029931
084405-01-702	EA	MOTOR ASM-12 V, EVANS# 200146
068753-01-000		TUBE-ALUMINIZED STEEL, 5/8" - 18 GAUGE
007108-02-000	FT	HOSE-HEATER, 3/4*ID
040731-01-000		NIPPLE-INLET MANIFOLD, GM-3838094
061673-01-000	EA	BRACKET-MOTOR AID TUBES, 4" X 1.5" - STEEL
062401-01-000		CLAMP-HOSE, WORMGEAR .25" - 1"
082401-04-000		CLAMP-HOSE, WORMGEAR .69"- 1,25"
071015-13-000		GROMMET-5/8°ID, FITS .09" MATERIAL, RUBBER
073194-02-000	EA	CLAMP-HOSE, WORMGEAR 1.26"-1.97"
080179-01-000		BRACKET-SUPPORT, HEATER HOSE - IN ENGINE COMPARTMENT
088753-01-000	FT	TUBE-ALUMINIZED STEEL, 5/8" - 18 GAUGE
	084405-01-700 084405-01-701 084405-01-702 088753-01-000 007108-02-000 040731-01-000 081673-01-000 082401-01-000 071015-13-000 073194-02-000 080179-01-000	084405-01-000 EA 084405-01-700 EA 084405-01-701 EA 084405-01-702 EA 088753-01-000 FT 007108-02-000 FT 040731-01-000 EA 081673-01-000 EA 082401-01-000 EA 071015-13-000 EA 073194-02-000 EA 080179-01-000 EA

A/C COMPRESSOR & SYSTEM COMPONENTS

KEY	PART NUMBER	U/M	DESCRIPTION
	072343-08-000	EA	COMPRESSOR/CLUTCH-460 EFI, TOP DISCHARGE - ARAI 0529039
	096814-02-000	EA	MOUNT & DRIVE PACKAGE, A/C COMPRESSOR - 460 EFI
	083610-01-000	EA	CLAMP-WIRE, DUAL - UNEQUAL DIAMETERS75" & 1.25"
	088753-01-0C0	FT	TUSE-ALUMINIZED STEEL, 5/8" - 18 GAUGE
	091930-02-000	EA	DUCT-DEFROSTER, W/O SIDE OUTLET - ARA# 0571020
	062401-01-000		CLAMP-HOSE, WORM GEAR .25" - 1"

HEATING & AIR CONDITIONING GROUP (CONTINUED)

AUTO A/C COMPONENTS ADDED TO CHEVY CHASSIS

KEY PART NUMBER	U/M DESCRIPTION
000G11-08-06B	EA SCREW, 8-18 X 1/2 PPH - ZN
007076-01-700	FT HOSE-FLEXIBLE PVC - 2" ID
00710 6 -01-000	FT HOSE-HEATER, 5/8" ID
007281-01-000	EA HOSE-FLEXIBLE PVC, 2.6"ID X 50'
007281-01-700	FI' HOSE-FLEXIBLE PVC, 2.5" ID
024990-01-000	EA OUTLET-DEFROSTER, WITH SWIVEL - 2" - TAN
082401-04-000	EA CLAMP-HOSE, WORMGEAR .89"- 1.25"
	A/C EVAPORATOR
KEY PART NUMBER	U/M DESCRIPTION
088227-02-000	EA EVAPORATOR-A/C, ARA 0508213
088227-02-701	EA BRACKET-BOWDEN CABLE MOUNTING, ARA 0409417
068227-02-702	EA DOOR ASM., F.A./RECYCLING - ARA 0321330
088227-02-703	EA SUCTION HOSE #10, ARA 0986712
088227-02-705	EA HOSE, LIQUID, ARA 0986713
088227-01-700	EA DOOR ASSEMBLY, ARA 0320518
0 66 227-01-701	EA CRANK-MIX, ROUND DOOR - ARA 0318225
0 88 227-01-703	EA EVAPORATOR, CORE, ARA 0680671
088227-01-704	EA VALVE, EXPANSION BLOCK, ARA 1297022
0 88 227-01-707	EA RESISTOR, FUSED A/C, ARA 0885515
0882 2,7-01-708	EA MOTOR BLOWER, ARA 1120060
088227-01-709	EA WHEEL REQUIRED BALANCING, ARA 0252084
088227- 01-711	EA CRANK,MIXING DOOR, ARA 0320480
0 <u>7</u> 7052-01-700	EA COIL, EVAPORATOR, ARA 0680458
072342-03-709	EA O'RING, #10 - ARA 0059807
072342-03-707	EA O'RING, #6 - ARA 0069605
072341-01-708	EA SERVO-VACUUM CONTROL, ARA 1120040
0 75789- 01-718	EA O'RING-AEROQUIP FITTING, ARA 0543513
096782-02-705	EA PIN,RETAINER, ARA 1701767
072341-01-707	EA THERMOSTAT, ARA 1247312
088227-02-705	EA HOSE,LIQUID, ARA 0966713
	CONTROL & PLENUM
KEY PART NUMBER	U/M DESCRIPTION
091902-03-000	EA CONTROL/PLENUM ASM-ARA# 0508350

FLOOR PLAN

CCESSORIES	A-09 - A-24
ATH	B-01 - B-04
EDROOM	B-05 - B-08
HASSIS	B-09 - C-06
C & PAD	C-07 - C-18
METTE	C-19 - C-20
PRIVERS	C-21 - C-24
LECTRICAL	D-01 - D-06
EXTERIOR BODY	D-09 - D-18
ALLEY	D-19 - E-02
HEATING & A/C	E-03 - E-08
NTERIOR FINISH	E-09 - E-13
ABEL	E-14 - E-22
₽	E-23
OUNGE	E-24 - F-01
SEALANTS & FASTENERS	F-02 - F-04
WATER & SENAGE	F-05 - F-11
WINDOW, VENT AND	
EXTERIOR DOOR	F-12 - G-10

1991 WCN28RT INDEX

1991 WINNEBAGO

TABLE OF CONTENTS

A-01 - A-02

A-04 - A-08 A-07 - G-10

G-11 - L-20

A-07 - A-08

A-03

INTRODUCTION ABBREVIATIONS

WCN2BRT WCN32RO

ALPHABETICAL INDEX

HEATING & AIR CONDITIONING GROUP (CONTINUED) SUBURBAN FURNACE & WALL THERMOSTAT

KEY PART NUMBER UM DESCRIPTION 093365-01-000 EA THERMOSTAT-WALL, FURNACE - SUBURBAN 0160902 092300-03-000 FURNACE-SUBURBAN, 34,000 BTU - NT-348 092300-01-705 **ELECTRODE, SUBURBAN 230956** 069634-01-733 EA RELAY, TIME DELAY 20430 BTU, SUBURBAN 231202 075898-01-700 MOTOR ASM-SUBURBANII 231208 092300-01-720 WHEEL-ROOM AIR, SUBURBAN 350113 092300-02-702 MICROSWITCH ASM, SUBURBAN# X230509 092300-01-726 WHEEL-COMB AIR, SUBURBAN 350110 075696-02-728 GASKET-CROSSOVER TUBE, SUBURBAN 070385 092300-01-724 CASKET-MOTOR MOUNT, SUBURBAN 070364 092300-01-727 **GASKET-COMBUSTION AIR HOUSING, SUBURBAN 070386** 092300-01-711 VENT CAP ASSEMBLY, SUBURBAN X260179 069634-01-729 VALVE-GAS, JOHNSON - SUBURBAN 180832 092300-01-701 CABINET FRONT, SUBURBAN 101172 092300-01-708 SWITCH LIMIT, SUBURBAN 231440 ORIFICE-MAIN BURNER, SUBURBANI 0180222 069634-01-720 092300-01-704 GASKET-ELECTRODE, SUBURBAN 070163 069634-01-706 MODULE BOARD, SUBURBAN# 231427 092300-01-718 **ELBOW 90', SUBURBAN 170374** EA 069634-01-716 VALVE-MANUAL SHUTOFF, SUBURBAN 160740 EA 092300-01-717 WIRE ASSEMBLY (POWER SUPPLY) - SUBURBAN X231428 092300-01-706 DOOR-BURNER ACCESS, SUBURBÁN 030523 089634-01-732 GASKET-BURNER ACCESS DOOR, SUBURBAN 070396 DISC-GLASS, SUBURBAN 310026 075696-02-709 092300-01-715 MANIFOLD ASSEMBLY, SUBURBAN 171034 089834-01-712 EA GASKET-MANIFOLD, SUBURBAN 070408 092300-01-712 EA **BURNER ASM, SUBURBAN X010701** 092300-01-721 EA **BLOWER HOUSING ASSEMBLY, SUBURBAN 390283** BRACKET-MOTOR MOUNT, SUBURBANI 062136 U75696-02-727 EA 092300-03-702 HOUSING, COMBIAIR ASM NT-34BW - SUBURBAN X390417 092300-01-728 EA HOUSING, COMB AIR (OUTSIDE) - SUBURBAN 390424 092300-02-700 EΑ COMBUSTION, CHAMBER ASM, 30834 BW - SUBURBAN X021015 089634-01-720 **ORIFICE-MAIN BURNER, SUBURBAN 180222** EA 092300-03-701 EA MOTOR ASSEMBLY (NT-34BW) CABINET, SUBURBAN X101176 092300-01-700 EA 007076-01-700 HOSE-FLEXIBLE PVC · 2" ID 098342-01-000 WYE-CONNECTOR, 2.5"- FLEXHOSE 092776-01-000 EA ADAPTER-DUCT, 2 C89326-01-000 GRILLE-FLOOR, HEATING - 9.3" X 5.4" - BROWN 092321-01-000 FT INSULATION-FIBERGLASS, W/ALUMINUM FOIL 093614-01-01A GRILLE-RETURN AIR, FURNACE - 15.6" X 7.6" - BROWN REGISTER-HEAT, FLOOR-W/O DAMPER-3.6" X 10.5" X 1.4" - BROW 004600-01-02A

REGISTER-HEAT, FLOOR - W/DAMPER - 3.6" X 10.5" X 1.4" BROW

OUTLET-DEFROSTER, WITH SWIVEL - 2" - TAN

EA OUTLET-LOUVERED, W/SWIVEL - 2" - GRAY

EA COVER-BLANK, ROOF A/C - IVORY

094600-02-02A

024990-01-000

024990-03-000

084077-03-000

EA

EA

HEATING & AIR CONDITIONING GROUP (CONTINUED)

ROOF A/C-13500 BTU, UB 4 CANADIAN L290

EY PART NUMBER	U/M DESCRIPTION
008366-01-000	EA CONNECTOR-PLASTIC, 3/8° AVG
081606-01-708	EA LIMIT SWITCH (OPEN 160,CLOSE 110), COLEMANII 6703-3041
	HOOF A/C
EY PART NUMBER	UM DESCRIPTION
093763-01-03A	EA A/C-ROOF, 13500 BTU - BEIGE - COLEMAN 6759D708/6759-808
093763-03-700	EA SHROUD(BEIGE/CHARCOAL), COLEMANI 8759-4581
093306-01-701	EA DECAL PKG. LEFT&RIGHT, COLEMAN 6796B3591
093763-01-702	EA OVERLOAD, COLEMAN# 6759-3931
093763-01-712	EA FAN BLADE-CONDENSER, COLEMAN# 8733-3221
07 6303-01-712	EA MOTOR, COLEMAN# 6707A3119
093763-01-703	EA IMPELLOR-7" DIA X 2.6" WIDE, COLEMANI 6759-3271
091225-01 -709	EA START RELAY, COLEMAN# 1497-4131
091225-01-710	EA START CAPACITOR, COLEMAN# 1497-0881
073742-02-704	EA RUN CAPACITOR (COMPRESSOR), COLEMAN 14994661
093763-01-704	EA CAPACITOR-FAN, COLEMAN# 1499-3461
042204-01-709	EA THERMOSTAT IN-64,OUT-58, COLEMAN# 8701-3401
042206-01-702	EA THERMOSTAT IN-89, OUT-58, COLEMAN# 6703-3401
093783-01-706	EA HEAT ELEMENT-COLEMAN# 6796-3321
093783-01-708	EA CONDENSER COIL-COLEMAN/ 1452-1251
093763-01-714	EA COMPRESSOR-FECUMSEH, COLEMAN 8746-3599
093763-01-707	EA EVAPORATOR COIL-COLEMAN# 1452-1351
073742-01-701 073742-01-702	EA SELECTOR SWITCH (5 TERMINAL), COLEMAN# 6759-3251
073742-01-702	EA DECAL COOL ONLY, COLEMAN# 6759C3431
081806-01-708	EA DECAL HEAT&COOL, COLEMAN# 6759-3491
091225-01-713	EA LIMIT SWITCH (OPEN 160,CLOSE 110), COLEMAN# 6703-3041 EA KNOB (2 PER PACKAGE), COLEMAN# 6701-3351
076303-01-707	EA FILTER-6" X 14 3/4" X 1/2", 12 PER PKG - COLEMAN 6703A3151
093763-01-710	EA SINGLE PARTS PACKAGE, COLEMAN 8759-5841
091225-01-717	EA DECAL (THERMOSTAT) COOL ONLY, COLEMANS 6799A3441
093763-01-705	EA DECAL-HEAT/COOL THERMOSTAT, COLEMANI 6799A3471
081606-01-712	EA CEILING SHROUD (IVORY), COLEMAN# 6789-5061
093763-01-711	EA GASKET PACKAGE, COLEMAN 67593281
	CEILING ASSEMBLY
KEY PART NUMBER	
	U/M DESCRIPTION
	EA CEILING ASM-A/C COOL ONLY, TSR - COLEMAN 6759D714 EA SPRING-SCREW, ROOF A/C GASKET - COLEMAN 6757-150
093764-01-000 1022 99- 01-000	

1991 WINNEBAGO TABLE OF CONTENTS

INTRODUCTION ABBREVIATIONS	A-01 - A-02 A-03
ALPHABETICAL INDEX	A-04 - A-08
WCN28RT	A-07 - G-10
WCN32RO	G-11 - L-20

LOOH PLAN	A-07 - A-08
ACCESSORIES	A-09 - A-24
MTH ·	B-01 - B-04
BEDROOM	B-05 - B-08
CHASSIS	B-09 - C-06
C & PAD	C-07 - C-18
DINETTE	C-19 - C-20
DRIVERS	C-21 - C-24
ELECTRICAL	D-01 - D-08
EXTERIOR BODY	D-09 - D-18
GALLEY	D-19 - E-02
HEATING & A/C	E-03 - E-08
nterior finish	E-09 - E-13
-ABEL	E-14 - E-22
_P .	E·23
LOUNGE	E-24 - F-01
SEALANTS & FASTENERS	F-02 - F-04
WATER & SEWAGE	F-05 - F-11
WINDOW, VENT AND	
EXTERIOR DOOR	F-12 - G-10

HEATING & AIR CONDITIONING GROUP (CONTINUED)

ROOF A/C-13500 BTU, EUROPEAN L29D

KEY PART NUMBER	U/M	DESCRIPTION
008356-01-000	EA	CONNECTOR-PLASTIC, 3/8" AVG
092440 -01 -00 0		A/C-ROOF, 13500 BTU - 220V - 50HZ - COLEMAN# 6713C750 PIECE PARTS N/A WHEN PROCESSED
092441-01-000	EA	CEILING ASM-A/C, 220V - 50HZ - COLEMAN# 6712ET16
1022 89 -01-000	EA	SPRING-SCREW, ROOF A/C GASKET - COLEMAN 8757-150

ROOF A/C-13500 BTU, TWO UNITS - US & CANADIAN L29F

		770	NOT ACCIDENT BIO, INC ONLIS - US & CANADIAN LIBE
EΥ	PART NUMBER	U/M	DESCRIPTION
	008356-01-000	EA	CONNECTOR-PLASTIC, 3/8" AVG
	074963-01-000	EA	LABEL-A/C SELECTOR
	093763-01-03A		A/C-ROOF, 13500 BTU - BEIGE - COLEMAN 6759D708/6759-808
	093783-03-700	EA	
	093306-01-701	EA	DECAL PKG. LEFTARIGHT, COLEMAN 6796B3591
	093763-01-702	EA	
	093763-01-712	EA	
	076303-01-712	EA	MOTOR, COLEMAN# 6707A3119
	093783-01-703	EA	IMPELLOR-7" DIA X 2.8" WIDE, COLEMAN# 6759-3271
	091225-01-709	EA	START RELAY, COLEMAN# 1497-4131
	091225-01-710	EA	
	073742-02-704	EA	
	093763-01-704	EA	CAPACITOR-FAN, COLEMANN 1499-3461
	042204-01-709	EA	
	042205-01-702	EA	THERMOSTAT IN-89, OUT-58, COLEMAN# 6703-3401
	063783-01-708	EA	HEAT ELEMENT-COLEMANN 6798-3321
	093763-01-708	EA	
	093763-01-714	EA	
	093763-01-707	EA	EVAPORATOR COIL-COLEMAN# 1452-1351
	073742-01-701	EA	
	073742-01-702	EA	DECAL COOL ONLY, COLEMAN# 6759C3431
	073742-01-703	EA	DECAL HEAT&COOL, COLEMAN# 6759-3491
	081606-01-708	EA	LIMIT SWITCH (OPEN 160,CLOSE 110), COLEMAN# 6703-3041
	091225-01-713	EA	KNOB (2 PER PACKAGE), COLEMANII 6701-3351
	076303-01-707	EA	FILTER-6" X 14 3/4" X 1/2", 12 PER PKG - COLEMAN 6703A3151
	093763-01-710	EA	SINGLE PARTS PACKAGE, COLEMANN 6759-5841
	091225-01-717	EA	DECAL (THERMOSTAT) COOL ONLY, COLEMAN# 6799A3441
	093763-01-705	EA	
	081606-01-712	EA	
	093763-01-711	EA	GASKET PACKAGE, COLEMAN 67593281
			•

HEATING & AIR CONDITIONING GROUP (CONTINUED) CEILING ASSEMBLY

KEY PART NUMBER	U/M	DESCRIPTION
093764-01-000	EA	CEILING ASM-A/C COOL ONLY, TSR - COLEMAN 6759D714
073937-03-000	EA	SWITCH-ROTARY SELECTOR, 3 DECK - AC - CA20-USA892
073937-01-700	EA	KNOB-ROTARY SWITCH, A/C SELECTOR - 145749
102289-01-000	EA	SPRING-SCREW, ROOF A/C GASKET - COLEMAN 6757-150
	. 1	ROOF A/C-13500 BTU - TWO UNITS - EUROPEAN L29F
KEY PART NUMBER	U/M	DESCRIPTION
008356-01-000	EA	CONNECTOR-PLASTIC, 3/8" AVG
074983-01-000		LABEL-A/C SELECTOR
092440-01-000		A/C-ROOF, 13500 BTU - 220V - 50HZ - COLEMAN# 6713C750
092441-01-000	EA	CEILING ASM-A/C, 220V - 50HZ - COLEMAN# 6712ET16
		PIECE PARTS NOT AVAILABLE WHEN PROCESSED
092441-01-000	EA	CEILING ASM-A/C, 220V - 50HZ - COLEMAN# 6712ET18
-		PIECE PARTS NOT AVAILABLE WHEN PROCESSED
073937-03-000	EA	
073937-01-700	EA	KNOB-ROTARY SWITCH-A/C SEL
008311-01-000	EA	CONNECTOR-WIRE NUT, INSULATED - P.ED
006326-01-000	EA	TERMINAL-RING, 12/10 WIRE - #10 STUD FIT
000G67-10-12P	EA	SCREW, 10-12 X .75 PPH - DARK BROWN
009439-07-000	EA	SCREW, 8-32 X 1 1/4 POH - BLACK
000G87-10-12B	EA	SCREW, 10-12 X 3/4 PPH,- ZN
1022 89 -01-000	EA	SPRING-SCREW, ROOF A/C GASKET - COLEMAN 8757-150

1991 WINNEBAGO **TABLE OF CONTENTS**

INTRODUCTION ABBREVIATIONS	A-01 - A-02 A-03
ALPHABETICAL INDEX	A-04 - A-08
WCN28RT	A-07 - G-10
WCN32RG	G-11 - L-20

LOOR FLAN	A-07 - A-08
CCESSORIES	A-09 - A-24
MTH .	B-01 - B-04
MEDROOM	B-05 - B-08
HASSIS	B-09 - C-06
C & PAD	C-07 - C-18
MNETTE	C-19 - C-20
PRIVERS	C-21 - C-24
LECTRICAL	D-01 - D-08
EXTERIOR BODY	D-09 - D-18
SALLEY	D-19 - E-02
FEATING & A/C	E-03 - E-08
NTERIOR FINISH	E-09 - E-13
ABEL	E-14 · E-22
₽	E-23
OUNGE	E-24 - F-01
SEALANTS & FASTENERS	F-02 - F-04
WATER & SEWAGE	F-05 - F-11
VINDOW, VENT AND	• • •
EXTERIOR DOOR	F-12 - G-10
	= -:•

INTERIOR FINISH GROUP

ASSIST HANDLE & ENTRY DOOR STRIKE COVER

Y	PART NUMBER	U/M	DESCRIPTION
	05 FF2-02-AA8	EA	HANDLE-ASSIST, INTERIOR - ENTRY DOOR - VINYL - OFF WHITE
	07/-61-01-000	EA	COVER-STRIKE, ENTRY DOOR - 6.5" X 2.56" - PLASTIC - BEIGE
			FROM: 00-00-00 THRU: 07-09-90
	077461-03-000	EA	COVER-STRIKE, ENTRY DOOR - 6.5" X 2.5" - PLASTIC - OFF WHITE
			FROM: 07-10-90 THRU: 99-99-99
	089178-02-000	EA	BRACKET-MOUNTING, ASSIST HANDLE
	000C16-07-16B	EA	BOLT-CARRIAGE, ASSIST HANDLE - 7/16" - 14 X 1" ZN
	000D20-07-00B	EA	NUT-ACORN ASSIST HANDLE - 7/16" X 14 ZN
	046867-01-000	EA	GROMMET-BRASS - 7/16" ID X 1" OD

BATH DOOR HARDWARE

KEY PART NUMBER UM DESCRIPTION

094485-01-01A	EA	HINGE-2" X 2.7", BRASS KNOB-DOOR, POLISHED BRASS SCREW 5-20 X 1 PEH - BRASS
000G57-05-16J	EA	SCREW, 5-20 X 1 PFH - BRASS

PRIVACY DOOR HARDWARE

KEY PART NUMBER UM DESCRIPTION

094856-02-01A EA	TRACK-FOLDING DOOP/CURTAIN, 27.5" - OFF WHITE
009700-04-002 EA	ROD-EXTRUDED, 195.5" - OFF WHITE
009701-01-000 EA	CARRIER-SHOWÉR CURTAIN
009702-01-000 EA	END STOP-CURTAIN CARRIER, SHOWER
029130-01-000 EA	SCREW-SNAP SOCKET, 8 PH X 5/8
057534-01-000 EA	TIEBACK-CURTAIN, 6" - PLASTIC - CLEAR
029155-01-000 EA	CAP-SNAP, NICKEL
029156-01-000 EA	SOCKET-SNAP FASTENER, NICKEL

BATT STREPS

KEY PART NUMBER UM DESCRIPTION

085284-03-000	FT	BATT STRIP-WOODGRAIN PANELING, ADHESIVE BACK - REGAL OAK
085284-03-700		BATT STRIP-ADHESIVE BACKED, 3° WIDE - WOODGRAIN
088263-56-000	EA	BATT STRIP-BATH PANELING, 8' EA
065284-43-000	Fī	BATT STRIP-BATH PANELING, ADHESIVE BACKED
088263-57-000	EA	BATT STRIP-MAIN, DECOR - 8' EA
085284-44-000	FT	BATT STRIP-MAIN, DECOR - ADHESIVE BACK
086229-04-000	EA	BATTEN-CEILING, 1° - IVORY - 8' LONG
086229-01-000	EA	RETAINER-BATTEN, CEILING75° WIDE - 7.6° EA
022992-11-000	FT	MOLDING-REVERSE COVE, T-SHAPED - VINYL - IVORY
		FROM: 00-00-00 THRU: 04-15-90

CANADA EXPORT OPTION L265

KEY PART NUMBER UM DESCRIPTION

094499-02-000 EA EXTINGUISHER-FIRE, DRY - 1A10BC - CANADIAN

FIRE EXTINGUISHER

KEY PART NUMBER UM DESCRIPTION

094499-01-000	EA	EXTINGUISHER-FIRE, DRY W/MOUNTING BRACKET - 10 BC
094499-01-700	EA	BRACKET-MOUNTING, W/PLASTIC STRAP - FIRE EXTINGUISHER

INTERIOR FINISH GROUP (CONTINUED)

CABINET AND WALL MOLDINGS AND TRIMS

KEY	PART NUMBER	UM	DESCRIPTION
	099571-01-01A	EA	TRIM-ROOF COVE, INTERIOR - OFF WHITE - 12'
	102239-01-01A		COVER-SPLICE, COVE TRIM - 1.5" X 3" - PLASTIC - OFF WHITE
	009767-12-000		MOLDING-SIDEWALL TO CEILING/CABINET - WELTING - OFF WHITE
	077840-14-W24	EA	MOLDING-CAP, WALL - WOOD - W/LIP - 1.4" X 80"
	009809-24-000	EA	MOLDING-PLASTIC CORNER, OUTSIDE - 1" - PECAN
	077840-01-W30	EA	MOLDING-WALL CAP, 8' LONG - L-SHAPED WOOD
	042357-17-000	EA	MOLDING-CORNER, RADIUS - 1,5" X 7 EA - PLASTIC - PECAN
	076325-28-000	FΤ	MOLDING-EDGE BAND, 1 5/16" - AB6 - BLUE
	092331-H1-830	EA	MOLDING7" X 3.5" X 72", VINYL WRAPPED
	076325-30-000	FT	MOLDING-EDGE BAND, 1 5/18"
			FROM: 00-00-00 THRU: 05-27-90
	076325-28-000	FT	MOLDING-EDGE BAND, 1 5/16"
			FROM: 05-28-90 THRU: 99-99-99
	083620-01-000	FT	T-MOLDING, END CAP EDGE - 3/4" - BROWN
			FROM: 00-00-00 THRU: 05-18-90
	083620-07-000	FT	T-MOLDING, END CAP EDGE - 3/4" - PECAN
	. •		FROM: 05-19-90 THRU; 99-99-99
	081521-02-007		MOUNT-METAL MOLDING, FOR RADIUS CORNER MOLDING - 12.5'
	M03450-03-000		TRIM-OAK, MIRROR
		ŀΤ	TRIM-PLASTIC U-CHANNEL, 1/16" - LIGHT BROWN
	100059-01-B03	EA	TRIM-FLOOR, 72" X 1" X 1/2" - WOOD
	052859-01-W30	FT	TRIM-EDGE, FABRIC - VINYL - BEIGE
	100182-10 -B 07		TRIM-CHAIR RAIL, WALL - 2.5" X 8' - WOOD
	070504-20-000		U-CHANNEL, .815" - PLASTIC - PECAN
			CAP-CORNER, RADIUS - TOP - PECAN
			PLUG-OAK, 1/2" DIAMETER
			LUMBER-DRILLED, 78.7" - AT BIFOLD DOOR HINGE END
	076699-01-016		LUMBER7" X 1.4" X 70.8", W/7 DEGREE BEVEL ON 1 FACE
	093281-01-Y12	EA	TRIM-OAK, DOOR - 2" X 74.3"

WALL CLOCK

KEY	PART NUMBER	UM	DESCRIPTION
	100793-01-01A	EΑ	CLOCK-WALL, OVAL - 9.5" X 11.1"
	101333-01-000	EA	BACKPLATE-CLOCK, IN WALL SHIELD FOR CLOCK

DINETTE TABLE HARDWARE

EY	PART NUMBER	UM	DESCRIPTION
	904354-01-000	EA	BUMPER-RUBBER - BROWN
	088410-01-000	EA	BRACKET-LIFT, TABLE MOUNTED - BEIGE
	092708-01-Y15		LEG-TABLE
	092593-01-04A	EA	CATCH-TABLE LEG, BEIGE
	093550-01-000	EA	BRACKET-HINGE, MOUNTS TO LEG & TABLE TOP - 1.7" X 2.6"
	024275-11-000		ROD-TABLE LIFT, 8" X 18.5" - BEIGE
	024281-07-000	EA	BRACKET-LIFT ROD, LOWER WALL MOUNTED - 22,12" - BEIGE
	053200-05-000		BRACKET-TABLE SUPPORT, UPPER WALL MOUNTED - 23.5" - BEIGE
	064781-06-000		HOLDER-CUP, TWO STEP - OFF WHITE

1991 WINNEBAGO TABLE OF CONTENTS

INTRODUCTION	A-01 - A-02
ABBREVIATIONS	A-03
ALPHABETICAL INDEX	A-04 - A-06
WCN28RT	A-07 - G-10
WCN33EO	G-11 - L-20

FLOOR PLAN	A-07 - A-01
ACCESSORIES	A-09 - A-24
BATH ·	B-01 - B-0
BEDROOM	B-05 - B-01
CHASSIS	B-09 - C-0
C C & PAD	C-07 - C-1
DINETTE	C-19 - C-2
DRIVERS	C-21 - C-2
ELECTRICAL .	D-01 - D-0
EXTERIOR BODY	D-09 - D-1
GALLEY	D-19 - E-0
HEATING & A/C	E-03 - E-0
INTERIOR FINISH	E-09 - E-1
LABEL	E-14 - E-2
LP	E-2
LOUNGE	E-24 - F-0
SEALANTS & FASTENERS	F-02 - F-0
WATER & SEWAGE	F-06 - F-1
WINDOW, VENT AND	
EXTERIOR DOOR	F-12 - G-1

INTERIOR FINISH GROUP (CONTINUED)

INTERIOR FINISH GROUP (CONTINUED)

064356-03-000 EA INSERT-TV STAND, METAL - TAN

084451-01-000 EA CATCH-TV SHELF, BRASS

EA SUPPORT-HINGED

084625-02-000 EA HINGE-ALUMINUM, W/HOLES - 17.2" - TAN

072852-01-000 EA DETECTOR-SMOKE, W/9 VOLT BATTERY

EA PAD-FELT, 3/8" DIAMETER - BROWN

084413-01-000 EA HINGE-CONTINUOUS, ALUMINUM - 1" X 72" - W/HOLES

MITEMONT MASH GROOF (GORTINGED)			INTERIOR FINISH GROUP (CONTINUED)		
WALL TRIMES			CABINET HARDWARE		
KEY PART NUMBER UM DESCRIPTION	KEY PART NUMBER	a Wa	A DESCRIPTION	1991 WINNEBA	AGO
099571-01-01A EA TRIM-ROOF COVE, INTERIOR - OFF WHITE - 12	057882-04-000	SF	TAMBOUR-DOOR, 4' X 8' SHEET		
102239-01-01A EA COVER-SPLICE, COVE TRIM - 1.5" X 3" - PLASTIC - OFF WHITE	M97191-01-000	EΑ	HANDLE-DOOR, TAMBOUR	TABLE OF CONT	IENIS
FROM: 07-09-90 THRU: 99-99-99 083620-01-000 FT T-MOLDING, ENDICAPIEDGE - 3/4" - BROWN	097141-01-000	EA	TRACK-SPIRAL, TAMBOUR DOOR - DRIVER SIDE - 24" LONG		
FROM: 00-00-00 THRU: 05-18-90	09/141-02-000	EA	TRACK-SPIRAL, TAMBOUR DOOR, PA3SEINGER SIDE - 24° LONG	INTRODUCTION	A-01 - A-
0R3820-07-000 FT T-MOLDING, END CAP EDGE - 3/4" - PECAN	054856-01-000	EA	RAIL-CORNER, BED - METAL - BEIGE	ABBREVIATIONS	A-
FROM: 05-19-90 THRU; 99-99-99	072369-19-000	EA	MESH-EXPANDED, 15,5" X 6,5" - BRONZE	ALPHABETICAL INDEX WCN28RT	A-04 · A-
077840-01-W30 EA MOLDING-WALL CAP, 1.4" X 8' LONG - L-SHAPED WOOD	000000 02 000	EA	CLIP-ADJUSTABLE SHELF		A-07 · G-
100182-10-B07 EA TRIM-CHAIR RAIL, WALL - 2,5" X 8" - WOOD	023320-01-000	EA	PILASTER-ADJUSTABLE SHELF, 12" LONG PAD-FELT, 3/8" DIAMETER - BROWN	WCN32RQ	G-11 - L-
	059777-02-000	FA	HINGE-CABINET DOOR, BURNISHED BRASS		
FABRICS AND TRIMS	098645-01-000	FA	PULL-CABINET, BRASS	•	
	016604-01-000	EA	BRACE-CABINET, ANGLED METAL - 2.5"		
KEY PART NUMBER UM DESCRIPTION	083204-02-000	EA	BUTTON-MIRROR RETAINING		
052859-01-W30 FT TRIM-EDGE, VINYL - 1.5" WIDE - BEIGE	016604-03-000	EA	BRACE-CABINET ANGLE, 2.5" - BEIGE		
079880-01-KX0 YD FABRIC-VINYL, 54" WIDE - BEIGE	042356-01-000	EA	PLUG-BUTTON-MAHOGANY 3/8 DIA		
089351-03-000 YD VINYL-CEILING, DIAMOND DESIGN - 54" WIDE	074045-01-000	EA	PLUG-OAK, 1/2" DIAMETER		
096006-28-000 YD FABRIC-UPHOLSTERY, PLAIN - 54" - CAMEO BLUE/STORMY BLUE - 807/822	093586-03-000	EA	CATCH-SPRING, ROLLER		
096008-40-000 YD FABRIC-UPHOLSTERY, PLAIN - 54" - BOS - AUTUMN LEAVES	093586-04-000	EA	STRIKE-SPRING STEEL		
098008-63-000 YD FABRIC-UPHOLSTERY, PLAIN - 54" - 809 - WINTER FOREST	065740-01-000	EA	BRACE-CABINET CORNER, PLASTIC		
U98008-88-000 YD FABRIC-UPHOLSTERY, PATTERN - 54" - CAMEO PLUE/STORMY PLUE - R07/822	074493-02-000	EX	SUPPORT-OVERHEAD DOOR, SPRUNG		
UMMOUN-67-000 YD FABRIC-UPHOLSTERY, PAYTERN - 54" - BOB - AUTUMAN LEAVES	081295-01-001	EX	SUPPORT-BASE, DINETTE - 1.5" X 28" - WOOD		
096008-66-000 YD FABRIC-UPHOLSTERY, PATTERN - 54" - 809 - WINTER FOREST	095774-01-000	F 1	FASTENER-DUAL HOOK, 1" WIDE - ADHESIVE BACK - BLACK		
098008-43-000 YD FABRIC-UPHOLSTERY, DOTTED - 54" - CAMEO BLUE/S TORMY BLUE - B07/B22	085774-02-000 075843-02-000	F)	FASTENER-DUAL LOOP, 1° WIDE - ADHESIVE BACK - BLACK		
096008-64-000 YD FABRIC-UPHOLSTERY, DOTTED - 54" - 808 - AUTUMN LEAVES 096008-65-000 YD FABRIC-UPHOLSTERY, SQUARES - 54" - 809 - WINTER FOREST			BRACE ANGLE, WHOLES - 1" X 1.5" X 14"- ALUMINUM - BEIGE		
096008-65-000 YD FABRIC-UPHOLSTERY, SQUARES - 54" - B09 - WINTER FOREST 072333-78-000 YD FABRIC-DRAPERY, DRIFTWOOD	029094-04-000	20	BRACE-90 DEGREE ANGLE, 192" - EXTRUDED ALUMINUM VELCRO TAPE-LOOP, 1" WIDE - BLACK		
072333-79-000 YD FABRIC-CURTAIN, 54" WIDE - BO7 - CAMEO BLUE	029096-03-000		VELCRO TAPE-LOOP, 1 WIDE - BLACK VELCRO TAPE-HOOK, 1" WIDE - BLACK		
			CATCH-SCREEN DOOR ROLLER		
FROM: 10-05-90 THRU: 99-99-99 072333-76-000 YD FABRIC-CURTAIN, 54" WIDE - BO9 - WINTER FOREST	079921-01-000	EA	ROLLER-NYLON, W/STEEL SHAFT - BARBED		
087272-01-000 YD FABRIC-LINING, CURTAIN - 48" WIDE - IVORY	090738-01-000	EA	PULL-RECESSED, 1.25" X 4" - OAK	1991 WCN28RT	INDEY
079349-01-AA1 YD WELTING-FABRIC, B07/B22 - CAMEO BLUE/STORMY BLUE	096764-02-000	EA	SLIPNOT-ANTISLIP, 1' WIDE (100' ROLLS)	ISSI WCMZONI	INUEX
079349-01-803 YD WELTING-FABRIC, BOB - AUTUMN LEAVES			FROM: 02-65-90 THRU: 02-23-90	EL COR PLAN	
079349-01-B()9 YD WELTING-FABRIC, BO9 - WINTER FOREST	091261-01-000	FT	BACKING-NON SKID, 1' WIDE (100' ROLL)	FLOOR PLAN	A-07 - A-
081928-01-000 YD BACKING-QUILTING, MATTRESS COVER - 59" WIDE - WHITE			FROM: 02-24-90 THEIL! 00-00-00	ACCESSORIES BATH	A-09 - A-
088273-58-000 YD FABRIC-BEDSPREAD/CURTAIN, 54* - BD7 - CAMEO BLUF	064356-03-000		INSERT-TV STAND TAN	BEDROOM	B-01 - B- B-05 - B-
088273-57-000 YD FABRIC-BEDSPREAD/CURTAIN, 54" - B08 - AUTUMN LEAVES	084412-01-000		SUPPORT-HINGED	CHASSIS	B-09 - C
088273-56-000 YD FABRIC-BEDSPREAD/CURTAIN, 54" - P.09 - WINTER FOREST	084451-01-000	EA	CATCH-TV SHELF, BRASS	C C & PAD	C-07 - C
088273-47-000 YD FABRIC-BEDSPREAD/CURTAIN, 54" - B22 - STORMY BLUE	064625-02-000	FY	HINGE-ALUMINUM, W/HOLES - 17.2" - TAN	DINETTE	C-19 - C-
088273-87-000 YD FABRIC-CURTAIN, PLAIN - 54" - 807 - CAMEO BLUE	304413-01-000	EV	HINGE-CONTINUOUS, ALUMINUM - 1" X 72" - W/HOLES	DRIVERS	C-21 - C
088273-65-000 YD FABRIC-CURTAIN, PLAIN - 54" - 808 - AUTUMN LEAVES	090276-01-000	EA	BRACE-PROP ROD, GAS	ELECTRICAL	D-01 - D-
088273-66-000 YD FABRIC-CURTAIN, PLAIN - 54" - BO9 - WINTER FOREST	080024-01-000	EA	SUPPORT-SPRING, TO FLOOR SUPPORT-SPRING, TO BED	EXTERIOR BODY	D-09 - D
088273-67-000 YD FABRIC-CURTAIN, PLAIN - 54" - B22 - STORMY BLUE	088199-02-V12	EA	HINGE-BED, TOP LIFT - METAL - BEIGE	GALLEY	D-19 - E-
EL COR COVERNOR & COMPONENTS	077252-01-000		PIN-HINGE	HEATING & A/C	E-03 - E-
FLOOR COVERINGS & COMPONENTS	086235-02-000		BEARING-SNAPIN, 3/16" ID X 3/16"	INTERIOR FINISH	E-09 - E-
KEY PART NUMBER UM DESCRIPTION			STUD-BALL, GAS SPRING - 10MM - 5/16" - 18	LABEL	E-14 - E-
	057460-03-000	EA	CLIP-SAFETY, WIREFORM TYPE - GAS SPRING	LP .	E-
093486-01-00() SY CARPET-COMPARTMENT, 54" WIDE - DARK GRAY	057460-04-000	EA	SPRING-GAS	LOUNGE	E-24 - F-
096060-14-00() SY CARPET-12' ROLL - 807/822 - CAMEO BILUE/STORMY BLUE INCREMENTS OF 4 SY			SUPPORT-BED, 20" - METAL - BEIGE	SEALANTS & FASTENERS	
096060-15-00() SY CARPET-12 ROLL, BOS - AUTUMN LEAVES - INCREMENTS OF 4 SY	•		TV STAND HARDWARE	WATER & SEWAGE	F-05 - F-
I TOTAL IN THE TOTAL POLICE HOLL, DUD A MUTUMIN LEAVES - INCHEMENTS OF 4 SY	084356.02.000	EA	MICEDT.TV CTAND METAL TAN	WINDOW, VENT AND	

084412-01-000

023320-01-000

SRT INDEX

A-01 - A-02

A-04 · A-08 A-07 - G-10 G-11 - L-20

A-03

FLOOR PLAN	A-07 - A-08
ACCESSORIES	A-09 - A-24
BATH ·	B-01 - B-04
BEDROOM	B-05 - B-08
CHASSIS	B-09 - C-06
C C & PAD	C-07 - C-18
DINETTE	C-19 - C-20
DRIVERS	C-21 - C-24
ELECTRICAL	D-01 - D-08
EXTERIOR BODY	D-09 - D-18
GALLEY	D-19 - E-02
HEATING & A/C	E-03 - E-08
nterior finish	E-09 - E-13
LABEL	E-14 - E-22
LP ,	E-23
LOUNGE	E-24 - F-01
SEALANTS & FASTENERS	F-02 - F-04
WATER & SEWAGE	F-05 - F-11
WINDOW, VENT AND	
EXTERIOR DOOR	F-12 - G-10

075233-01-000 SY PAD-CARPET, 3/8" X 6" ROLL

076314-02-000 FT TAPE-CARPET SEAM, HEAT-BOND

100659-01-B03 EA TRIM-FLOOR, 72" X 1" X 1/2" - WOOD

047034-02-000 SF PLASTIC-CARPET, 4WIDE - CLEAR POLY

065746-01-000 FT TRIM-J, CARPET - 1.2" X .5" ANGLE - 10" LONG - PVC - BEIGE

096060-15-000 SY CARPET-12' ROLL, BOB - AUTUMN LEAVES - INCREMENTS OF 4 SY

096060-26-000 SY CARPET-12' ROLL, BOB - AUTUMN LEAVES - INCREMENTS OF 4 SY

096060-16-000 SY CARPET-12 ROLL - BO9 - WINTER FOREST - INCREMENTS OF 4 SY

FLOOR MATS

FROM: 00-00-00 THFiU: 02-10-91

FROM: 02-11-91 THRU: 99-99-99

KEY PART NUMBER UM DESCRIPTION

081075-01-000 EA MAT-FLOOR, ENTRANCE 081201-01-000 EA MAT-FLOOR, FRONT - DRIVER 081202-01-000 EA MAT-FLOOR, FRONT - PASSENGER

INTERIOR FINISH GROUP (CONTINUED)

MIRROR

PART NUMBER LAM DESCRIPTION 083446-03-Y15 EA MIRROR-WOOD FRAMED 056331-06-000 EA MIRROR-GLASS, SAFETY - 24" X 30" 056331-18-000 EA MIRROR-GLASS, SAFETY - 17" X 44.5" 056331-10-000 EA MIRROR-GLASS, SAFETY - 14" X 17" 009089-01-000 EA CLIP-MIRROR

PANELING AND LAMINATES

Y	PART NUMBER	UM	DESCRIPTION
	074497-10-000	SF	PANELING-WOODGRAIN, 4' X 8' - INCREMENTS OF 32 SF
	088272-72-000	SF	PANELING-SHOWER, 4' X 7' - OFF WHITE - INC. OF 28 SF
	088272-77-000		PANELING-BATH, 4' X 7' - INCREMENTS OF 28 SF
	088272-78-000		PANELING-MAIN, DECOR - 4' X 7' - INC OF 28 SF
	074498-36-000	SF	LAMINATE-PLASTIC, 5' X 8' - INCREMENTS OF 40 SF
	093743-01-02A		PLASTIC-ABS, 11.5" WIDE - OFF WHITE
	000885-34-000	SF	PARTICLE BOARD-VINYL COVERED, 1 SIDE - WOODGRAIN
	-		3/8" X 49" X 97" - INCREMENTS OF 32 SF
	000885-36-000	SF	PARTICLE BOARD-VINYL COVERED, 2 SIDED75" X 5' X 8' - WOODGRAIN
	009297-01-000		PLYWOOD-LUAN, OVERLAY GRADE 10" X 4" X 8"-INC. OF 32 SF
	089297-01-000		PLYWOOD-LUAN, OVERLAY GRADE - 4' X 8' - INC OF 32 SF

			DRAWERS, TOOL BOX & WA	TER HO	SE		
EY	PART NUMBER	UM	DESCRIPTION				
	077404-02-000	EA	DRAWER-PLASTIC, 20" X 12.7" - BEIGE				
	094067-01-01A		DIVIDER-DRAWER, PLASTIC - LIGHT OF	AK			
	096765-01-000	-	RAIL-DRAWER				
	037688-01-000		RAIL-V GUIDE, DRAWER				
		_		FROM:	00-00-00	THRU	01-06-91
	037688 04-000	EA	BRACKET-RAIL MOUNTING, FRONT	111000.	55 55 55	111110.	01-00-51
				FRCM:	00-00-00	THRU	01-06-91
	037688-05-000	EA	BRACKET-RAIL MOUNTING, REAR	i i i Cwi.	55 55 55		01-00-51
				FROM:	00-00-00	THRUE	01-06-91
	102827-02-000	EA	BRACKET-ROLLER, DRAWER - REAR		33 33 33		0.000.
		_ •		FROM:	01-07-91	THRU:	99-99-99
	102827-03-000	EA	ROLLER-DRAWER, NYLON - PAIR				55 55 55
				FROM:	01-07-91	THRU:	99-99-99
	102827-04-000	EA	BRACKET-MOUNTING, DRAWER - REA	R			
				-	01-07-91	THAU:	99-99-99
	102827-05-000	EA	TRACK-DRAWER, 22.6" LONG				
	1			FROM:	01-07-91	THRU:	99-99-99
	C84466-02-000	EA	SLIDE-DRAWER, REAR				
	084466-03-000		SLIDE-DRAWER, FRONT				
	084468-04-000		SLIDE-CABINET, REAR				
	084466-05-000		SLIDE-CABINET, FRONT				
	037688-03-000		GLIDE-CENTER, DRAWER				
	077404-02-000		DRAWER-PLASTIC, 20" X 12.7" - BEIGE				
	094067-01-01A		DIVIDER-DRAWER, PLASTIC - LIGHT O				

096765-01-000 EA RAIL-DRAWER, 3.1" HIGH X 2.1" WIDE X 20.5 LONG - PLASTIC

LABEL & TAG GROUP

CALIFORNIA CHASSIS (OPT 37P)

DRIVER POWER SEAT OPTION LASM

EA LABEL-CIRCUIT BREAKER, FRONT - POWER SEAT

U/M DESCRIPTION

		CALIFORNIA CHASSIS (OPT 37P)		
MON 34551451555		-	1991 WINNEBA	GO
KEY PART NUMBER		DESCRIPTION	TABLE OF CONT	ENTO
082043-01-000	EΑ	LABEL-FUEL, UNLEADED	TABLE OF CONT	ENIS
074660 04 000		FROM: 09-11-89 THRU: 01-14-90		
074559-01-000 091243-01-000	EA	DECAL-LOGO, LPG - RED - (CALIF CODE)	INTRODUCTION	A-01 - A-02
093236-06-000	EA	LABEL-A/C COVER, CEILING	ABBREVIATIONS	A-03
006195-01-000		LABEL-CIRCUIT BREAKER, MAIN	ALPHABETICAL INDEX	A-04 - A-06
006196-01-000		LABEL-ELECTRICAL TEST	WCN28RT	A-07 - G-10
008197-01-000		LABEL-QAS TEST	WCN32RQ	G-11 - L-20
050225-01-000	EA	LABEL-WATER TEST		
081808-01-000	EA EA	LABEL-WARNING, STOVE VENT - US		
056259-01-000	EA	LABEL-OVERLAY, VEHICLE CERTIFICATION - ADHESIVE BACKED		
098641-01-000	ÉA	LABEL-SAFETY CHECK LIST SUNVISOR		
030041-01-000		LABEL-FUEL, UNLEADED - DASH		•
		CANADIAN EXPORT		
KEY PART NUMBER	U/M	DESCRIPTION		
006040-02-000	EA	TAG-GAS REFUEL WARNING, CANADIAN		
008019-01-000	EA	TAG-RVI APPROVED, PLASTIC		
006040-01-000	EA	TAG-GAS REFUELING WARNING		
006082-01-000	EA	TAG-ELECTRIC 110V CONNECTION		
091243-01-000	EA	LABEL-A/C COVER - CANADIAN EXPORT		
091224-02-000	EA	LABEL-TRAILER LIGHTING		
090342-01-000	EA	LABEL-VAPOR RELIEF		
067207-02-000	EA	LABEL-FUEL CAP REMOVAL		
087207-05-000	EA	LABEL-FUEL CAP REMOVAL		
077510-01 -000	EA	LABEL-GENERATOR PREP		
075221-03-000	EA	LABEL-TRAILER HITCH		
075220-01-000	EA	LABEL-WARNING, EXTERIOR LOAD	•	
062043-01-000	EA	LABEL-FUEL, UNLEADED	1991 WCN28RT	NDFX
061417-01-000	EA	LABEL-FUEL	1001 (101120)111	
054531-01-000	EA	LABEL-LP GAS ONLY	FLOOR PLAN	4 07 4 00
006188-01-000	EA	LABEL-WASTE WATER	ACCESSORIES	A-07 - A-08
006187-01-000	EA	LABEL-SEWAGE	BATH	A-09 - A-24
093236-05-000	EA	LABEL-CIRCUIT BREAKER, MAIN	BEDROOM	B-01 · B-04 B-05 · B-08
006195-01-000	EA	LABEL-ELECTRICAL TEST	CHASSIS	8-09 - C-06
006196-01-000	EA	LABEL-GAS TEST	C C & PAD	
006197-01-000	EA	LABEL-WATER TEST	DINETTE	C-07 - C-18 C-19 - C-20
050225-01-000	EA	LABEL-WARNING, STOVE VENT - US	DRIVERS	C-21 · C-24
056259-01-000	EA	LABEL-SAFETY CHECK LIST	ELECTRICAL	D-01 - D-08
D61606-Q1-000	EA	LABEL-OVERLAY, VEHICLE CERTIFICATION - ADHESIVE BACK	EXTERIOR BODY	D-09 - D-18
0081 99- 01-000	EA	LABEL-EXIT, "ESCAPE WINDOW"	GALLEY	D-19 - E-02
047731-01-000	EA	LABEL-EMERGENCY EXIT	HEATING & A/C	E-03 - E-08
			INTERIOR FINISH	E-09 - E-13
		CALIFORNIA CHASSIS OPTION L37P	LABEL	E-14 - E-22
			LP.	E-23
KEY PART NUMBER		DESCRIPTION	LOUNGE	E-24 · F-01
062043-01-000		LABEL-FUEL, UNLEADED		F-02 - F-04
074559-01-000	Ē٩	DECAL-LOGO, LPG - RED - (CALIF CODE)	WATER & SEWAGE	F-05 - F-11
099889-01-000		LABEL-WARNING, CANCER/TOXICITY	WINDOW, VENT AND	1 33 1 11
006040-02-000	EA	TAG-GAS REFUEL WARNING, CANADIAN	EXTERIOR DOOR	F-12 - G-10
	٠	AIR RIDE SUSPENSION OPTION LEGS		
KEY PART NUMBER	U/M	DESCRIPTION		
093237-04-000	EA	LABEL-CIRCUIT BREAKER, FRONT - AIR BAG COMP		
	- 1			

KEY PART NUMBER

093237-02-000

LABEL & TAG GROUP (CONTINUED)

LABEL & TAG GROUP (CONTINUED)

ΕY	PART NUMBER	U/M	DESCRIPTION (1997)
	093236-01-000	EA	LABEL-CIRCUIT BREAKER, MAIN
	093237-01-000		LABEL-CIRCUIT BREAKER, FRONT - BATTERY CONDITION/RADIO
	093237-03-000		LABEL-CIRCUIT BREAKER, FRONT - POWER SEAT (LIFT)
	093237-06-000		LABEL-CIRCUIT BREAKER, FRONT - REAR PANEL
	093237-07-000	EA	LABEL-CIRCUIT BREAKER, FRONT - REAR PNL/CONV
	093237-09-000		LABEL-CIRCUIT BREAKER, FRONT - INVERTER
	098506-01-000		LABEL-"COMPARTMENT NOT SEALED"
	050225-01-000	EA	LABEL-WARNING, STOVE VENT - US
	087236-01-000	EA	LABEL-CABLE, INPUT
	087236-02-000	EA	LABEL-TV,OUTLET
	000031-01-000	EA	LABEL-POTABLE WATER ONLY
	061606-01-000	EA	LABEL-OVERLAY, VEHICLE CERTIFICATION - ADHESIVE BACKED
	079986-01-000	EA	LABEL-WARNING, STOWED, MOTION
	088757-01-000	ËA	LABEL-RETAIL, 8 5/8" X 12 7/8"
	090342-01-000	EA	LABEL-VAPOR RELIEF
	099509 -(21-000	EA	LABEL-AWNING INSTALLATION
	081417-01-000	EA	LABEL-FUEL,ON FUEL FILL DOOR
	073998-(11-000	EA	LABEL-LPG ODOR WARNING
	094675-01-000	EA	LABEL-EXTERIOR LIGHT, SERVICE
	096506-01-000	EA	LABEL-"COMPARTMENT NOT SEALED"
	050225-01-000	EA	LABEL-WARNING, STOVE VENT - US
	006195-01-000	EA	LABEL-ELECTRICAL TEST
	006196-01-000		LABEL-GAS TEST
	006197-01-000		LABEL-WATER TEST
	061606-01-000		LABEL-OVERLAY, VEHICLE CERTIFICATION - ADHESIVE BACKED
	096506-01-000		LABEL-"COMPARTMENT NOT SEALED"
	006064-01-000		LABEL-SEAT W/O SEATBELT NOT INTENDED FOR USE WHILE COACH IN MOTION
	008064-01-000	_	LABEL-SEAT W/O SEATBELT
	088757-01-000	EA	LABEL-RETAIL, 8 5/8" X 12 7/8"
			FROM: 00-00-00 THRU: 09-14-90

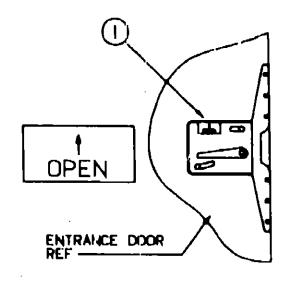


TABLE OF CONTENTS

1991 WINNEBAGO

INTRODUCTION
A-01 - A-02
ABBREVIATIONS
ALPHABETICAL INDEX
WCN28RT
A-07 - G-10
WCN32RQ
G-11 - L-20

KEY PART NUMBER

040944-01-000

KEY PART NUMBER

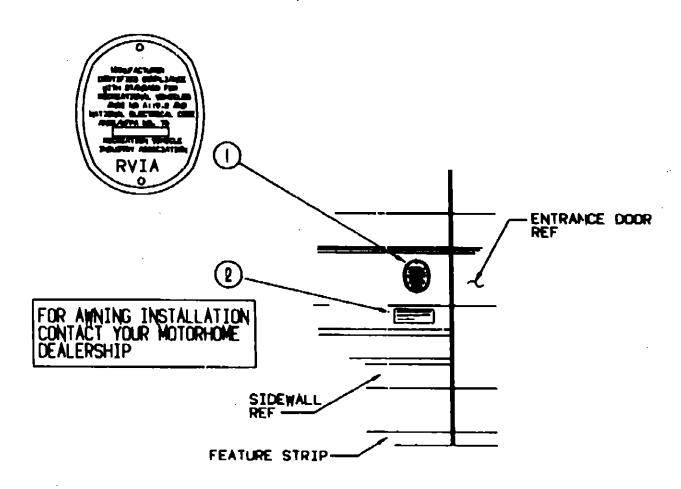
1 006019-01-000

U/M DESCRIPTION

U/M DESCRIPTION

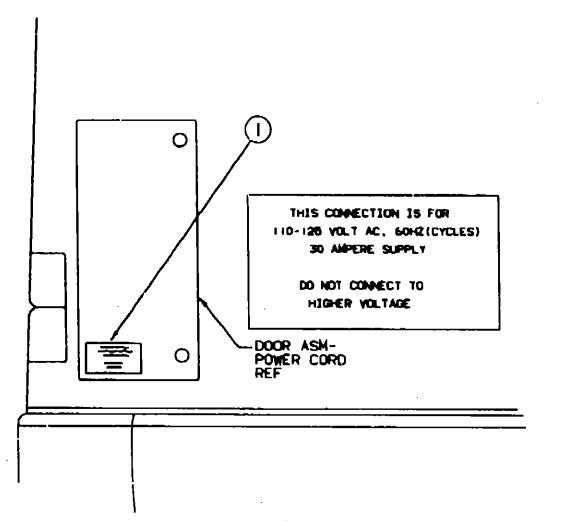
EA TAG-RVI APPROVED, PLASTIC

EA LABEL-ENTRANCE DOOR, OPEN



1991 WCN28RT INDEX

FLOOR PLAN	A-07 - A-06
ACCESSORIES	A-09 - A-24
BATH	B-01 - B-04
BEDROOM	R-05 - B-06
CHASSIS	B-09 - C-0
C C & PAD	C-07 - C-16
DINETTE	C-19 - C-2
DRIVERS	C-21 - C-2
ELECTRICAL	D-01 - D-0
EXTERIOR BODY	D-09 - D-18
GALLEY	•
HEATING & A/C	D-19 - E-0
	E-03 - E-0
INTERIOR FINISH	E-00 - E-1
LABEL	E-14 - E-2
LP	E-2
LOUNGE	E-24 - F-0
SEALANTS & FASTENERS	
WATER & SEWAGE	F-05 - F-1
WINDOW, VENT AND	
EXTERIOR DOOR	F-12 - G-1

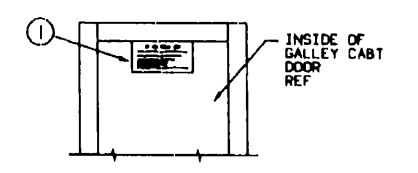


KEY PART NUMBER U/M DESCRIPTION

i 006062-01-000 EA TAG-ELECTRIC

EA TAG-ELECTRIC, 110V CONNECTION

LABEL & TAG GROUP (CONTINUED) LABELS & TAGS



IF YOU SMELL GAS

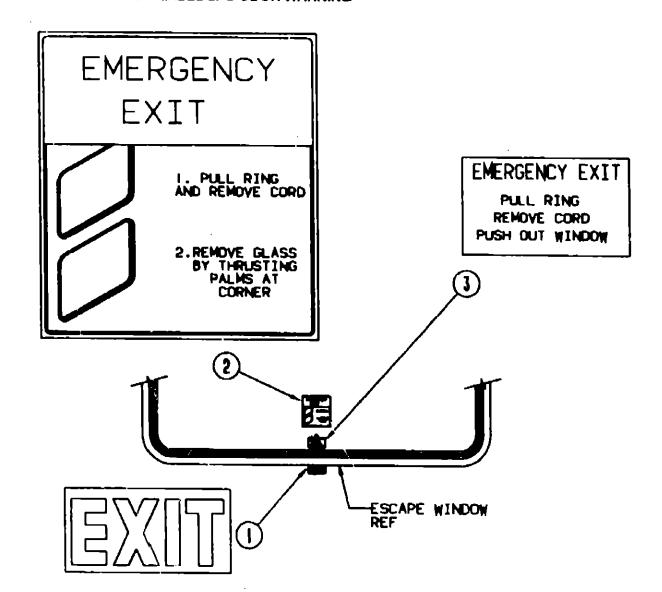
- I. ENTINEEDS MY OPEN FLAME, PILOT LIGHTS MO ALL BOILING
- 2. BUT OF THE GAS BUTLY AT THE THOU YALVE! OR GAS
- 3. OFDI COORS MO OTHER YOR ILATERS OFFICERS.
- 4. DO NOT TOUCH ELECTRICAL SHITCHES.
- B. LLAYE THE MEA WATEL COOR CLEANS.
- 4. HINE THE MA SYSTEM CHECKED AND LEARNIE SOLICE CORRECTED SEPTIME USING MAKEN.

KEY PART NUMBER

U/M DESCRIPTION

1 073998-01-000

EA LABEL-LPG ODOR WARNING



KEY PART NUMBER

047731-01-000 3 006199 01 000

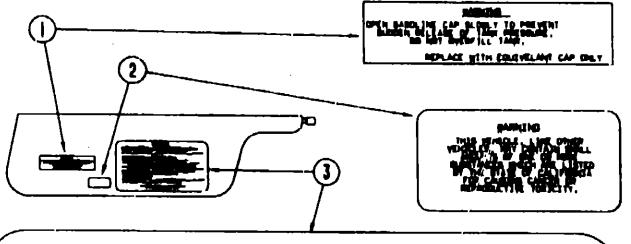
030200 01 000

U/M DESCRIPTION

EA LABEL-WARNING-EXIT

EA LABEL-EMERGENCY EXIT - ESCAPE WINDOW

EA LABEL-EXIT-ESCAPE WINDOW



THIS MOTOR HOLE HAS BEEN BESIDED, MANUFACTURED MAD TESTED BITH CONCERN FOR THE PROTECTION OF IT'S DECLARATE, OF RECOMMEND TON PERFORM THE FOLLOWING SHAPECTIONS FOR SAFETY MAD THE SAFETY OF YOUR PROMOTERS REFORE STARTING YOUR VEHICLE.

- I. LP BAS SYSTEM-TURN OFF AT TANK FOR TRANSLING, TEST FOR LEASE LIFER MIRTHE AT GESTENATION, SEFORE LIGHTING PILETS.
- 2. DEELS- HEPELT FOR DANKE NO DEEL LIS WAS FOR THOMESS.
- HAPPET FOR HEAR MO DAMEE NO DECK FOR NELDANDED AIR PRESSURE.
- 4. LIGHTING- TEST FOR PROPER OFERSTICK OF ALL INTERIOR MAD EXTERIOR LIGHTS INCLUDING DAMA LIGHTS, HEADLIGHTS, TAIL LIGHTS, SHARE LIGHTS, CLEARAGE LIGHTS AND RUN SIGNALS.
- TR- INSPECT RELEASE NECHNIGH ON DIETHEDCY EXIT NENGON, TEST SOTH LACKS ON NAJIN ENTRANCE COOR FOR EASE OF GRENTION MO ENTRACT PASSENGERS HOW TO USE SOTH NEARS OF EXIT.
- 4. WAT MILTS-CLIERT PARENTERS TO RESIDENTED WATE MID MODIFIE WELL OF MAT MILTS.
- 7. APR. 14629-TURN OFF MAP LATEN OR LOCK DOWN DERE PROVIDED.
- A. LOUIS PARTY Se
- 9. MILLIT MARKET LINES. DISCOMPLY ALL SLECTIFIC, SEIGH AND SATER LINES AND SECURE PROFILE.
- IO.ENTRACE DOOR STEP-PLACE THE RETRACTED POSTINGS FOR TRAVELING.

READ YOUR HOTER HOME AND CHARGE GARRYS MOUNT FOR PLATHER PREZAVIDOS

KEY PART NUMBER

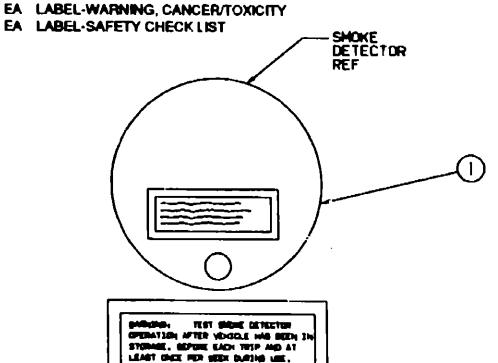
U/M DESCRIPTION

087207-05-000 099689-01-000

EA LABEL-FUEL CAP REMOVAL

056259-01-000

EA LABEL-SAFETY CHECK LIST



KEY PART NUMBER

077956-01-000

U/M DESCRIPTION

EA LABEL-WARNING, SMOKE DETECTOR

1991 WINNEBAGO TABLE OF CONTENTS

INTRODUCTION A-01 - A-02 **ABBREVIATIONS** A-03 ALPHABETICAL INDEX A-04 - A-06 WCN28RT A-07 - G-10 WCN32RQ G-11 - L-20

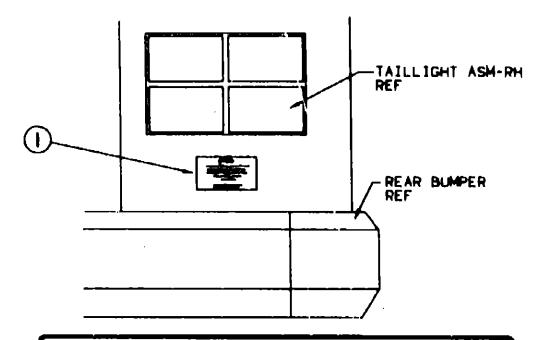
1991 WCN28RT INDEX

A-07 - A-08

FLOOR PLAN

ACCESSORIES	A-09 - A-24
BATH	B-01 - B-04
BEDROOM	B-05 - B-06
CHASSIS	B-09 - C-06
C C & PAD	C-07 - C-18
DINETTE	C-19 - C-20
DRIVERS	C-21 - C-24
ELECTRICAL	D-01 - D-06
EXTERIOR BODY	D-09 - D-16
GALLEY	D-19 - E-02
HEATING & A/C	E-03 - E-06
INTERIOR FINISH	E-09 - E-13
LABEL	E-14 - E-2
LP	E-23
LOUNGE	E-24 - F-01
SEALANTS & FASTENERS	
WATER & SEWAGE	F-05 - F-11
WINDOW, VENT AND	
EXTERIOR DOOR	F-12 - G-10
Etterion boot	1-12-0-11

LABEL & TAG GROUP CONTINUED



WARNING

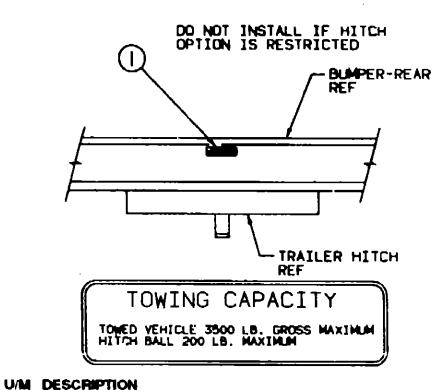
DO NOT EXCEED THE VEHICLE WEIGHT RATINGS OR LOADING RECOMMENDATIONS (E.G., GROSS VEHICLE, GROSS AXLE, GROSS COMBINED) OF THE CHASSIS MANUFACTURER OR WINNEBAGO IND.

> REFER TO YOUR OWNERS MANUAL. BEFORE LOADING OR TOWING.

KEY PART NUMBER 075220-01-000

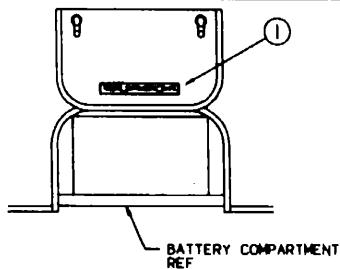
U/M DESCRIPTION

EA LABEL-WARNING, EXTERIOR LOAD



LABEL & TAG GROUP CONTINUED

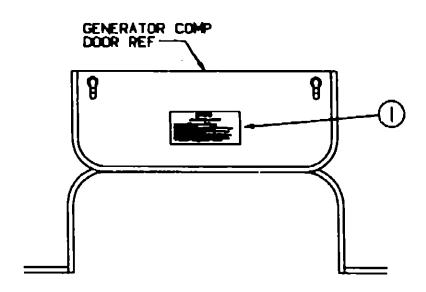
WAFFIND DISCONNECT BATTERIES BEFORE CONNECTING EXTERNAL CHARGING EQUIPMENT.



KEY PART NUMBER 085748-01-000

U/M DESCRIPTION

EA LABEL-CAUTION, BATTERY CHARGING



WARNING

WEN ADDING A CENERATOR SET.

HEBH VOLTARE-LARE ENTERSE CALTURA DIEN MERKEND BY
ELECTRICAL COMPONINGS.
HAVE ALL ELECTRICAL ENGLALATION REPUBLIED BY A SHALUFIED LICENSED
ELECTRICIAN-FOLLES ALL STATE AND LEEAL CREED.
GLY INSTALL SEGURITOR SET APPROPRIED FOR R.Y. APPLICATION, HAVE
DISTALLED BY GARLETIED MEDICALION,
TO ANOSD HEAT BURLE-UP AND TO SUMMARIE MY ADERLATE ALS SUPPLY TO
THE SEMURATOR CANDUSETOR, FOLLOW INSTALLATION INSTRUCTIONS,
SEMURATOR EMBLIS-DE MARIES AND TRICE AND MAST MOT HEMISHATE
LAGER THE VEHICLE-DISDAMME EMALET AND PROM VEHICLE.

KEY PART NUMBER

077510-01-000

UM DESCRIPTION

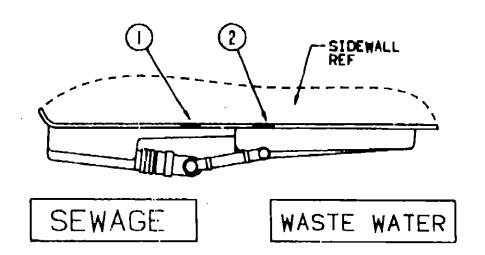
EA LABEL-GENERATOR PREP

1991 WINNEBAGO TABLE OF CONTENTS

INTRODUCTION A-01 - A-02 **ABBREVIATIONS** A-03 ALPHABETICAL INDEX A-04 - A-08 WCN28RT A-07 - G-10 WCN32RQ G-11 - L-20

FLOOR PLAN	A-07 - A-04
ACCESSORIES	A-09 - A-24
BATH	B-01 - B-04
BEDROOM	B-05 - B-01
CHASSIS	B-09 - C-0
C C & PAD	C-07 - C-1
DINETTE	C-19 - C-2
DRIVERS	C-21 - C-2
ELECTRICAL	D-01 - D-0
EXTERIOR BODY	D-09 - D-18
GALLEY	D-19 - E-0
HEATING & A/C	E-03 - E-0
INTERIOR FINISH	E-09 - E-1
LABEL	E-14 - E-2
LP	E-2
LOUNGE	E-24 - F-0
SEALANTS & FASTENERS	F-02 - F-0
WATER & SEWAGE	F-05 - F-1
WINDOW, VENT AND	
EXTERIOR DOOR	F-12 - G-1

LABEL & TAG GROUP (CONTINUED)



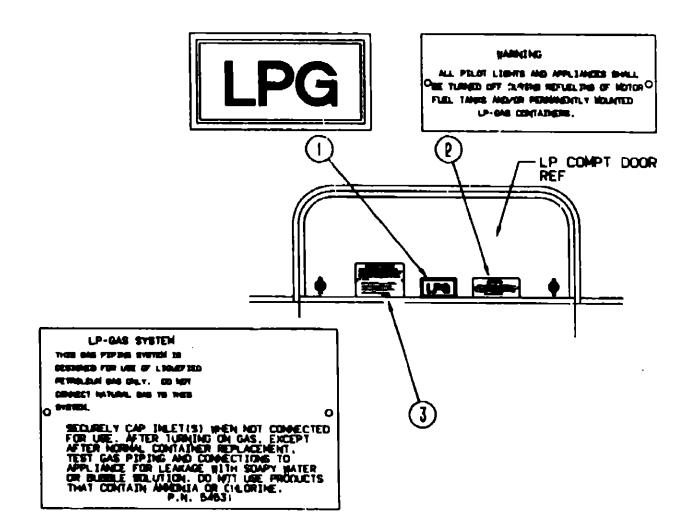
KEY PART NUMBER

U/M DESCRIPTION

006187-01-000 EA LABEL-SEWAGE

006188-01-000

EA LABEL-WASTE WATER



KEY PART NUMBER UM DESCRIPTION EA DECAL-LOGO, LPG - RED - (CALIF CODE)

1	074559-01-000
2	006040-01-000

006040-02-000 054531-01-000

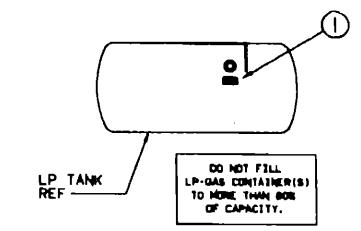
3 023769-01-000

EA LABEL-LP GAS ONLY EA LABEL-WARNING, LPG - CANADIAN

EA TAG-GAS REFUELING WARNING

EA TAG-GAS REFUEL WARNING, CANADIAN

LABEL & TAG GROUP CONTINUED

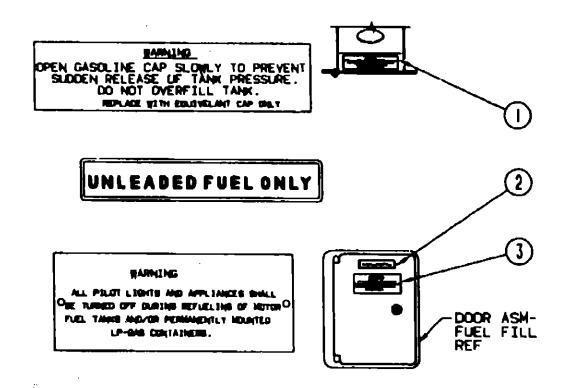


KEY PART NUMBER

U/M DESCRIPTION

079965-01-000

EA LABEL-LPG BO CAPACITY



KEY PART NUMBER **UVM DESCRIPTION**

1	087207-05-000
2	062042-01-000

LABEL-FUEL CAP REMOVAL

3 006040-01-000

LABEL-FUEL, UNLEADED EA EA TAG-GAS REFUELING WARNING

006040-02-000

EA TAG-GAS REFUEL WARNING, CANADIAN

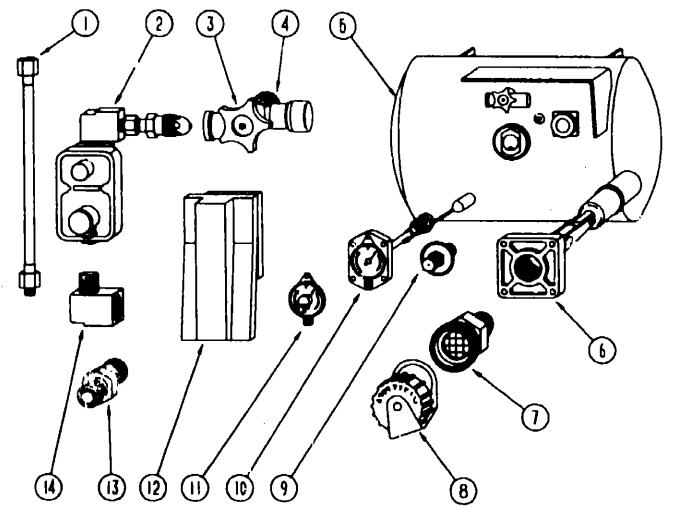
1991 WINNEBAGO TABLE OF CONTENTS

INTRODUCTION A-01 - A-02 **ABBREVIATIONS** A-03 ALPHABETICAL INDEX A-04 - A-05 WCN28RT A-07 - G-10 WCN32RQ G-11 - L-20

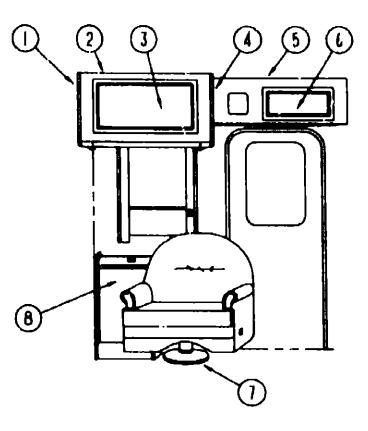
EL COOR DE ANI	4.07 4.00
FLOOR PLAN	A-07 - A-08
ACCESSORIES	A-09 - A-24
BATH	R-01 - B-04
BEDROOM	B-05 - B-08
CHASSIS	B-09 - C-08
C C & PAD	C-07 - C-18
DINETTE	C-19 - C-20
DRIVERS	C-21 - C-24
ELECTRICAL	D-01 - D-08
EXTERIOR BODY	D-09 - D-16
GALLEY	D-19 - E-02
HEATING & A/C	E-03 · E-08
INTERIOR FINISH	E-09 - E-13
LABEL	E-14 - E-22
LP	E-23
LOUNGE	E-24 - F-01
SEALANTS & FASTENERS	F-02 - F-04
WATER & SEWAGE	F-05 - F-11
WINDOW, VENT AND	
EXTERIOR DOOR	F-12 - G-10
. =	

LP GROUP

LOUNGE GROUP



	,		LP TANK & COMPONENTS	
KEY	PART NUMBER	UM	DESCRIPTION	
1	045703-01-000	EA	HOSE-L/P, 3/8" ID X 24" US - 3/8 MPT X 1/2 F SWIVEL	
1	045703-02-000		HOSE-LP, 3/8"ID X 24" - 3/8"MPT X 1/2"F SWIVEL - CANADA	
2	078301-01-000		REGULATOR-LPG, TWO STAGE	
3	040421-01-708	EA	HANDWHEEL-VAPOR RELIEF VALVE, BRUNNER G-1015-A	
4	040421-01-703	EA	VALVE-SERVICE W/HANDWHEEL W/VAPOR RELIEF (REGOS106CO) BRUNNER G-	1015
5	091970-01-000	EA	TANK-LP, 80 LBS - 20" X 24"	
	040421-01-711	EA	VALVE-80% W/FLOAT, PLATE, BOLTS & GASKET - BRUNNER	
7	040421-01-701		VALVE-SHORT LP FILLER W/YELLOW CAP - BRUNNER 75478	
В	040421-01-702	EA	CAP-LP FILLER VALVE, PLASTIC - YELLOW - BRUNNER G-1014-A	
9	040421-01-700		GAUGE-LIQUID LEVEL, 20% LP - BRUNNER G-1013	
	040421-01-707	ΞA	GAUGE-FLOAT W/VISIBLE DIAL - BRUNNER MA-9 6244-4	
11	040440-01-000	EA	TRANSMITTER-DIAL, 90 OHM	
12	081938-01-000	EA	COVER-COMPARTMENT - LP REGULATOR - BLACK	
13	010329-01-000	EA	ADAPTER-BRASS-1/2" F X 1/2" MPT	
14	065318-02-000	EA	ELBOW-90 DEGREE, 3/8" MPT TO 3/8" FPT	
	010285-01-000	EA	CROSS, 3/8"F X 3/8"F X 3/8"F X 1/2"FPT - BRASS	
	010377-01-000	EA	NUT- 3/8°F - BRASS	
			FROM: 00-00-00 THRU: 04-29-90	
	010377-02-000	EA	NUT-BRASS, 3/8 FEMALE - FORGED	
			FROM: 04-30-90 THRU: 99-99-99	
	010 380- 02 -000	EA	NUT-BRASS, 1/2° FEMALE - FORGED	
			FROM: 04-20-90 THRU: 99-99-99	
	016188-03-000		GROMMET-GAS LINE, FLOOR - 3/8" HOLE X 2 1/8" DIAMETER RUBBER	
	081642-01-000	EA	TEE, 1/2"MPT X 1/2"FL X 3/8"FL - BRASS	
	010497-05-000		CLAMP-CLOSED, .50° ID	
	075148-02-000		CLAMP-GROUNDING, BRONZE SCREWS	
	006360-D1 -003	EA	GROMMET-RUBBER, 5/8" HOLE X 1 1/2" DIAMETER - BLACK	
	010326-01-000	EA	ADAPTER-FLARE, W/CONE GASKET 3/8" FEMALE FL X 1/2" MALE F	
	065741-01-000		GAUGE-DIAPHRAGM PRESSURE - MARSHALLTOWN MFG	
	065742-01-000		TEE, .38F X .36F X .25FPT - BRASS	
	071391-02-000		NIPPLE-HEX25 PIPE	
	008042-01-000		TUBING-VINYL, .65" ID	
	054531-01-000	EA	LABEL-LP GAS ONLY	E-93



OVERHEAD CABINET & COMPONENTS

KEY	PART NUMBER	UM	DESCRIPTION
1	092747-01-B07	EA	END CAP-CABINET, OVERHEAD - FRONT
3	M04150-01-B07		CABINET-OVERHEAD, SWIVEL CHAIR - W/O DOORS OR HARDWARE
3	P00520-01-B07		DOOR-CABINET, W/O HARDWARE - 14.4" X 21.9"
4	092747-01-B07		END CAP-CABINET, OVERHEAD - FRONT
5	M04151-01-B07		CABINET-OVERHEAD, ENTRY DOOR - W/O DOORS OR HARDWARE
6	P00520-08-B07		DOOR-CABINET, W/O HARDWARE - 8.26" X 19.5"
7	093482-01-000		SHROUD-PEDESTAL, 13' - PLASTIC - BLACK
	093481-01-000		BASE-PEDESTAL, SWIVEL CHAIR - W/6" EXTENSION
8	M96873 02 AB6		TABLE ASM-PULLOUT
	096873 11 805	EA	PANEL ASM-PULLOUT TOP
	079921 01 000		ROLLER-NYLON, W/SHAFT
	009018 01 000		CATCH-ASM-SINGLE ROLLER
	060736 01 000		PULL-RECESSED,OAK 1 1/4X4

SEAT BELT

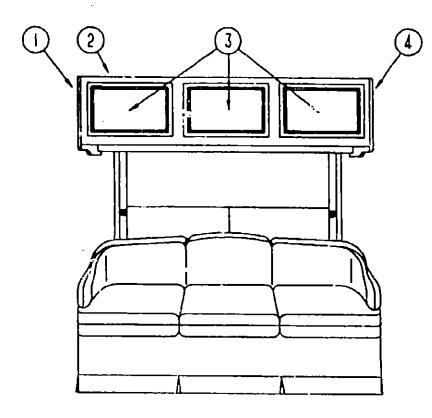
KEY PART NUMBER	U/M DESCRIPTION
007021-01-000	EA BELT-SEAT, 2" X 90" - BLACK

1991 WINNEBAGO TABLE OF CONTENTS

IN'TRODUCTION ABBREVIATIONS	A-01 - A-02 A-03	
ALPHABETICAL, INDEX	A-04 - A-06	
WCN26RT	A-07 - G-10	
WC:N32RO	G-11 - L-20	

FLOOR PLAN	A-07 - A-08
ACCESSORIES	A-09 - A-24
BATH	B-01 - B-04
BEDROOM	B-06 - B-08
CHASSIS	B-09 - C-08
C C & PAD	C-07 - C-18
DINETTE	C-19 - C-20
DRIVERS	C-21 - C-24
ELECTRICAL	D-01 - D-08
EXTERIOR BODY	D-09 - D-18
GALLEY	D-19 - E-02
HEATING & A/C	E-03 - E-08
INTERIOR FINISH	E-09 - E-13
LABEL	E-14 - E-22
LP	E-23
LOUNGE	E-24 - F-01
SEALANTS & FASTENERS	F-02 - F-04
WATER & SEWAGE	F-05 - F-11
WINDOW, VENT AND	
EXTERIOR DOOR	F-12 - G-10

LOUNGE GROUP (CONTINUED)



DRIVER SIDE CABINETS

KEY	PART NUMBER	U/M	DESCRIPTION
1	092 747 -01-B07	EA	END CAP-CABINET, OVERHEAD FRONT OR REAR
2	M04154-07-B07	EA	CABINET-OVERHEAD, DINETTE - : V/O DOORS OR HARDWARE
3	P00520-01-B07	E٨	DOOR-CABINET, W/O HARDWARE - 14.4" X 21.9"
4	092747-01-B07	EΑ	END CAP-CABINET, OVERHEAD - FRONT OR REAR
	079386-01-000		FRAME-COUCH, CONTINENT/AL
	009040-04-000		LEG-PEDESTAL TABLE, 27.5" X 2.25" OD - BROWN
	041194-01-000	ΞA	BASE-TABLE, FLUSH - FLOOR MOUNTED
	042438-02-000		DOWEL-WOOD, 2" X 2"
	00 5040-03-000		BASE-TABLE, RAISED - TABLE MOUNTED
	081298-01-B07		TABLE-PEDESTAL, 17" X 24" TOP - W/O HARDWARE

SEAT BELT

EY PART NUMBER	U/M DESCRIPTION
056271-02-000	EA BELT-SEAT, 2" X 72" - BLACK

SEALANTS & FASTENERS GROUP

KEY	PART NUMBER		SEALANTS AND FASTENERS DESCRIPTION			
	004020-01-000	QT	ADHESIVE-ABS CEMENT, QUART		1991 WINNEBA	GO
	081377-01-700	EA	ADHESIVE-CYANOACRYLATE, 10 GRAM TUBE		TABLE OF CONT	
	004006-04-700	EΑ	ADHESIVE-PIERCE, 1 GAL - J9270-X-1		TABLE OF CONT	EN12
	087211-01-000	GL	ADHESIVE-PROMOTER			
	004005-02-000	EA	ADHESIVE-SWIFTS, 1 GAL - W1333		INTRODUCTION	A-01 - A-02
	099039-01-000	EA	ADHESIVE-WEATHERSTRIP, 8 OZ.		ABBREVIATIONS	A-03
	053766-02-000	EA	BED'DING COMPOUND-TUBE, WHITE		ALPHABETICAL INDEX	A-04 - A-06
	005200-01-000	EA	BOLT-BUMPER, ROUND HEAD-SQUARE NECK- W/SST CAP 7/16- 14 X 1 1/4		WCN28RT	A-07 - G-10
	102333-01-01A	EA	BOLT-CARRIAGE, 7/16 - 14 - STAINLESS STEEL CAP- BEIGE		WCN32RQ	G-11 - L-20
	051387-06-000	EA	BOLT-CARRIAGE, W/O HOLE - 5/16-18 X 9.5 ZN			
	000C12-03-24B	E.	BOLT-HEX, 1/2-13 X 1 1/2 - ZN 5			
	000C12-05-16B	EA	BOLT-HEX, 5/16-18 X 1 - ZINC 5			
	000C12-10-24B	EA	BOLT-HEX, 5/8-11 X 1 1/2 ZN - 5			
	000C12-07-20B 000C13-07-48B	EA	BOLT-HEX, 7/16 - 14 X 1 1/4" - ZN5			
		EA	BOLT-HEX, 7/16 - 20 X 3 - ZN 5			
•	000C26-04-10B		BOLT-HEX, SER FLG - 1/4-20 X 5/8 ZINC			
	000C26-05-20B	EA CA	BOLT-HEX,SER FLG 5/16-18 X 1 1/4" - ZINC			
	000C12-05-24B 016604-01-000		BOLT-HEX-5/16-18X11/2 ZN 5			
	C10495-01-000	EA	BRACE-CABINET, ANGLED METAL - 2.5"			
	010495-01-000 010497-06-000		CLAMP-CABLE, 9/16"			
	010497-03-000		CLAMP-CLOSED, 11/16" ID			
	010499-01-000		CLAMP-CLOSED, 1" ID - CUSHIONED			
	910497-01-000	EA	CLAMP-CLOSED, 3/8" ID			
	010497-08-000		CLAMP-CLOSED, 5/8*IC			
	075148-02-000		CLAMP-CLOSED, 125"			
	062401-02-000		CLAMP-GROUNDING, BRONZE SCREWS			
	062401-10-000		CLAMP-HOSE, WORMGEAR, 1.56" - 2.5"			
	073194-02-000	EA	CLAMP-HOSE, WORMGEAR 1.06"- 2"			
	062401-07-000		CLAMP-HOSE, WORMGEAR 32-50 MM			
	062401-06-000	EA	CLAMP-HOSE, WORMGEAR 5"- 7"			
	062401-01-000	EV	CLAMP-HOSE, WORMGEAR .22"62" CLAMP-HOSE, WORMGEAR .25"- 1"		1991 WCN28RT I	NDEX
	062401-04-000		CLAMP-HOSE, WORMGEAR .69"- 1,25"			
	062401-03-000	EV	CLAMP-HOSE WORMGEAR, .22*- 1"		FLOOR PLAN	A-07 - A-08
	083609-01-000	ΕΛ	CLAMP-WIRE, DUAL - EQUAL 5/8° DIAMETER		ACCESSORIES	A-09 - A-24
	094362-02-000	ΕΛ	CLIP-CHRISTMAS TREE, FLAT HEAD		BATH	B-01 - B-04
	077953-01-000	FA	GROMMET-EDGE LINER, FITS 1"		BEDROOM	B-05 - B-08
	023942-01-000	FA	GROMMET-RUBBER, 2° OD		CHASSIS	B-09 - C-06
	071015-21-000	FA	GROMMET50"ID, FITS .19" MATERIAL, RUBBER- SPLIT		C C & PAD	C-07 - C-18
	009066-01-000	EA	HINGE-ALUMINUM, NO HOLES - 11/16" X 72" - UNPAINTED		DINETTE	C-19 - C-20
	056134-02-000		HOLDER-RING, 1.5" ID PIPE SIZE - STEEL		DRIVERS	C-21 - C-24
	092321-01-000	FT			ELECTRICAL	D-01 - D-08
	077955-01-000		J CLIP-VINYL COATED, 3/8" USED IN WIRING TO CLEARANCE LIGHTS		EXTERIOR BODY	D-09 - D-18
	072893-01-000	EA	NUTSERT-M5 X 0, 8		GALLEY	D-19 - E-02
	077049-01-000		NUT-ACORN, 10-32 ALUMINUM		HEATING & A/C	E-03 - E-08
	095094-01-000		NUT-ACORN, 1/4 - 20 ALUMINUM		INTERIOR FINISH	E-09 - E-13
	000D14-05-00B		NUT-HEX, 5/16-18 - ZN 5		LABEL	E-14 - E-22
	000D34-04-00B	EΑ	NUT-HEX, LK 1/4 - 20 ZN		LP	E-23
	000D39-04-00B	ĘΑ	NUT-HEX, SER FLG LK 1/4 - 20 ZN		LOUNGE	E-24 - F-01
	000D39-08-00B		NUT-HEX, SER FLG LK - 1/2-13 ZN		SEALANTS & FASTENERS	F-02 - F-04
	000D39-06-00B		NUT-HEX, SER FLG LK - 3/8-16 ZN		WATER & SEWAGE	F-05 - F-11
	000D39-05-06B	EΑ	NUT-HEX, SER FLG LK - 5/16 - 18 ZN		WINDOW, VENT AND	_
	000D44-07-00E		NUT-HEX, SEH FLG LK - 7/16-20 ZN		EXTERIOR DOOR	F-12 - G-10
	000D24-10-00B		NUT-HEX, SF/LK - 10-32 ZN			
	000D34-06-00B	EA	NUT-HEX LK-3/8-16 GRADE C ZN			
	075467-01-000		NUT-INVERTED FLARE, 1/4"			
	08849 7-02-00 0		NUT-INVERTED FLARE, 1/4"			
	063253-07-000	EA	NUT-J, #8A .120130 PNL THK			
	044364-02-000	EA	NUT-SPEED, FLAT - ROUND			
	040921-06-000		NUT-SPEED, U TYPE - NO. 8			
	040921-04-000		NUT-SPEED, U TYPE - NO. 8			
	040921-05-000	EΛ	NUT-SPEED, U TYPE - NO.8			
	044354-01-000		NUT-SPEED,FLAT			
	064081-01-000	EA	NUT-WING, 3/8" X 16 THREAD			
	084884-01-000		PLUG-BRASS, 3/8°			
	000H16-04-06FI		RIVET-POP. AL 1/8 X .313375			
	069592-02-000		RIVET-T (POP) 1/4X.093156			
	063729-04-000		RIVNUT, 10-32 UNF010080			
ก	063729-01-000	EΑ	RIVNUT, 1/4 X 20 UNC030125			
•				F-02		

SEALANTS & FASTENERS GROUP (CONTINUED) SEALANTS AND FASTENERS

	· · · · · · · · · · · · · · · · · · ·
KEY PART NUMBER	U/M DESCRIPTION
000G67-10-24B	EA SCREW, 10-12 X 1 1/2 PPH - ZN
000G67-10-16P 000G67-10-16B	EA SCREW, 10-12 X 1 PPH - DARK BROWN EA SCREW, 10-12 X 1 PPH - ZN
000G67-10-08B	EA SCREW, 10-12 X 1 PPH - 2N
000G67-10-06B	EA SCREW, 10-12 X 1/2 PPH - BEIGE - TYPE A
000G67-10-12B	EA SCREW, 10-12 X 3/4 - PPH ZN
000G67-10-10B	EA SCREW, 10-12 X 5/8 PPH ZN - TYPE A
000G67-10-10R	EA SCREW, 10-12 X 5/8 PPH - TYPE A - BEIGE
000G67-10-12P	EA SCREW, 10-12 X .75 PPH - DARK BROWN
049465-01-000 049465-04-000	EA SCREW, 10-16 W/WASHER PTH - DARK BROWN
000G11-10-16B	EA SCREW, 10-16 X 1 PTH W/WASHER - BEIGE EA SCREW, 10-16 X 1 - PPH ZN
000G11-10-12R	EA SCREW, 10-16 X 3/4 PPH - BEIGE
000G11-10-12D	EA SCREW, 10-16 X 3/4 PPH - BLACK
000G68-06-10G	EA SCREW, 6-18 X 5/8 POH - ANTIQUE BRASS
076790-01-000	EA SCHEW, 6-20 X 1 1/4 PPH - BLACK
000G13-06-16R	EA SCREW, 6-20 X 1 PFH - BEIGE
000G13-06-08B 000G13-06-10G	EA SCREW, 6-20 X 1/2 PFH ZN EA SCREW, 6-20 X 5/8 PFH - ANTIQUE BRASS
000G11-06-10B	EA SCREW, 6-20 X 5/8 PPH ZN
000G11-06-10J	EA SCREW, 6-20 X 5/8 PPH - BRASS
000G11-07-06B	EA SCREW, 7-19 X 1/2 PPH - ZN
000G13-07-12B	FA SCREW, 7-19 X 3/4 PFH ZN
000G13-08-16B	FA SCREW, 8-18 X 1 PFH - ZN
000G11-08-08T	EA SCREW, 8-18 X 1/2 PPH
000G11-08-06B 000G11-08-12B	EA SCREW, 8-18 X 1/2 PPH ZN EA SCREW, 8-18 X 3/4 PPH ZN
000G11-08-12B	EA SCREW, 8-18 X 3/4 PPH - BEIGE
000G11-08-12D	EA SCREW, 8-18 X 3/4 PPH - BLACK
000G11-08-16R	EA SCREW, 8-18X1.00 PPH - BEIGE
000G67-10-32B	EA SCREW, NO. 10 - 12 X 2 PPH ZN
000G55-08-12W	EA SCREW, SF/DR-8-18X.75 PWH
000G67-10-12R 000G67-10-120	EA SCREW-10-12X.75 PPH BEIGE EA SCREW-10-12X.75 PFT, TAN
049465-03-000	EA SCREW-10-12X.75 PF. TAN EA SCREW-10-16X\ POH. W/WASHER
000G11-10-12S	EA SCREW-10-16X 75 PFH OFF WHITE
000G54-04-20B	EA SCREW-1/4-20X11/4 PTH TYP 23
000G57-05-16J	EA SCREW-5-20X1 (FH BRASS
000G12-06-08T	EA SCREW-6-20 X .50 POH - BLACK
000G13-06-16J 000G11-08-12P	EA SCREW-6-20X1.00 PFH BRASS EA SCREW-8- 18X.75.DARK BROWN
085318-01-000	EA SCREW-6-06BX1/2,CRIMPTITE HD
000G67-08-32B	EA SCREW-8-15X2 PPH ZN
000G12-08-16S	EA SCREW-8-18 X 1" POH - OFF WHITE
000G11-08-16S	EA SCREW-8-18X1.00 PPH OFF WHITE
009439-07-000	EA SCREW-8-32X1 1/4 POH,BLACK
087721-01-000	EA SCREW-FLAT HEAD, TAPPING - 1/4 X 1 1/4 LG ZN
086763-01-000 000G19-10-08B	EA SCREW-MACH, 10 - 32 X 1/4 PTH EA SCREW-MACH, 10-32 X 1/2 PPH ZN
000G19-10-10B	EA SCREW-MACH, 10-32 X 5/8 - PPH - ZINC
000G50-04-12B	EA SCREW-MACH, 1/4-20 X 3/4 PPH ZN
081908-01-000	EA SCREW-MACH 6-32X.62 W/NYLOCK
089371-01-000	EA SCREW-MACH 8-32X3 5/16.ZN
000G19-10-20B	EA SCREW-MACHINE, 10-32 X 1 1/14 PPH ZINK
000G18-08-16B 075908-01-000	EA SCREW-MACHINE, 8 X 32 X 1, PPH ZN EA SCREW-MACH-10-32X.56PTH(SEMS
000G53-04-06B	EA SCREW-MACH-1/4-20X3/8 PPH 2N
000G18-08-22B	EA SCREW-MACH-8-32X1 3/8 PPH ZN
000G39-10-20 B	EA SCREW-SF/DR, 10-16 X 1 1/4 PPH ZN
000G39-10-12R	EA SCREW-SF/DR, 10-16 X 3/4 PPH - BEIGE
000G39-10-12D	EA SCREW-SF/DR, 10-16 X 3/4 PPH - BLACK
000G39-06-16T 000G39-06-10T	EA SCREW-SF/DR, 6-20 X 1 PPH - BLACK EA SCREW-SF/DR, 6-20 X 5/8 PPH - BLACK
000G39-08-24B	EA SCREW-SF/DR, 8-18 X 1 1/2 PPH ZN
000G39-08-16E	EA SCREW-SF/DR, 8-18 X 1 PPH CHROME
000G39-08-16B	EA SCREW-SF/DP, 8-18 X 1 PPH ZN
000G39-08-16T	EA SCREW-SF/DR, 8-18 X 1 PPH - BLACK
000G55-08-162	EA SCREW-SF/DR, 8-18 X 1.00 - BEIGE

SEALANTS & FASTENERS GROUP (CONTINUED) SEALANTS AND FASTENERS

KEY	PART NUMBER	U/M	DESCRIPTION
	(XXXXXXXXXXXXXXXXXXXXXXXXXXXXXXXXXXXXX		SCREW-SF/DR, 8-18 X 1/2 PPH ZN
	000G39-08-32B	ĒΑ	SCREW-SF/DR, 8-18 X 2 PPH - ZINC
	000G39-08-12B		SCREW-SF/DR, 8-18 X 3/4 PPH ZN
	000G39-08-12T		SCREW-SF/DR, 8-18 X 3/4 PPH - BLACK
	000G39-U8-06B		SCREW-SF/DR, 8-18 X 3/8 PPH ZN
	000G60-10-28T		SCREW-SF/DR,10-16X1.75
	000G39-08-16R		SCREW-SF/DR 8-18X1.00 PPH BEIGE
	000G39-08-08R		SCREW-SF/DR-8-18X1/2 PPH
	079382-01-000	EA	
	069640-02-000	FT	The state of the s
	069640-09-000	FT	• • • • • • • • •
	069640-01-000	FT	
	069640-03-000	FT	
	069640-06-000	FT	
	091255-03-000	FT	
	091255-01-000	FT	
	090340-01-000	FT	
	053752-01-000		SEAM SEALER-5 GAL, ALUMINUM
	034552-04-000		SILICONE-TUBE, 300 ML - BEIGE
	034552-02-000		SILICONE-TUBE, 300 ML - CLEAR
	008401-01-000		STRAP-CONDUIT, 3/4" - 1 HOLE - GALVANIZED STEEL
	100028-01-000		TAPE-ADHESIVE, .031" X .75" WIDE
	004363-01-000	FT	TAPE-ADHESIVE FOAM, 1 SIDE - 3/16" X 1/2" - GRAY
	093071-01-000		TAPE-BONDING, DOUBLE SIDED - 1/64" X 2"
	093071-01-000	FI	TAPE-BONDING, DOUBLE SIDED - 1/64" X 2"
	076322-03-000	.FT	,,
	088244-01-000	FT	
	009200-01-000		TAPE-FURNACE, 1 1/2"
	087691-01-000		TAPE-MASKING, WEATHER RESISTANT
	008343-02-000		TIE-WIRE, 14"
	008343-01-000		TIE-WIRE, 6"
	077071-01-000		WASHER-FENDER, 3/16" ID X 1" OD
	000E13-14-00B		WASHER-FL, 1/4" WIDE ZN
	000E13-11-00B		WASHER, FL, 3/16" WIDE ZN
	000E13-17-00B	ΕA	WASHER-FL-3/8 AR ZN

1991 WINNEBAGO TABLE OF CONTENTS

INTRODUCTION ABBREVIATIONS	A-01 - A-02 A-03
ALPHABETICAL INDEX	A-04 - A-06
WCN28RT	A-07 - G-10
WCN32RQ	G-11 - L-20

7LOOR PLAN	A-07 - A-08
ACCESSORIES	A-09 - A-24
BATH	B-01 - B-04
BEDROOM	B-05 - B-08
CHASSIS	B-03 - C-06
C C & PAD	C-07 - C-18
DINETTE	C-19 - C-20
DRIVERS	C-21 - C-24
ELECTRICAL	D-01 - D-08
EXTÉRIOR BODY	D-09 - D-18
GALLEY	D-19 - E-02
HEATING & A/C	E-03 - E-08
NTERIOR FINISH	E-09 - E-13
LABEL	E-14 - E-22
LP	E-23
LOUNGE	E-24 - F-01
SEALANTS & FASTENERS	F-02 - F-04
WATER & SEWAGE	F-05 - F-11
WINDOW, VENT AND	
EXTERIOR DOOR	F-12 - G-10

WATER & SEWAGE GROUP GROUP WATER SYSTEM

WATER SYSTEM				
VEV DATE MIREDED		DE COMPTIAN.		
KEY PART NUMBER		DESCRIPTION CAR PRACE 4 (2) FLARE		
036522-02-000 039800-01-000		CAP-BRASS, 1/2" FLARE		
046128-01-000		TUBING-POLYBUTYL, 1/2" OD - INCREMENTS OF 20" - BLACK VALVE-DRAIN, PLASTIC - 1/2" FPT		
052952-01-000		NUT-PLASTIC, 1/2" F X 1/2" TUBE - PLASTIC - GRAY		
052953-01-000 052953-01-000		NUT-FAUCET, 1/2" TUBE X 1/2" FPT - PLASTIC - GRAY		
052956-01-000		TEE-1/2" F X 1/2" MPT X 1/2" F - PLASTIC		
052956-02-000		TEE-5/8" F X 1/2" MPT X 5/8" F, PLASTIC		
079381-01-000		TUBING-SMOOTH FLEXIBLE, 1 1/4" ID		
052957-02-000		ELBOW-MALE, 1/2" FX 1/2" MPT - PLASTIC - GRAY		
052959-02-000		CONNECTOR, 1/2" F X 1/2" MPT - PLASTIC - GRAY		
052960-03-000		DRAIN VALVE-IN LINE, HEADER - 5/8°F X 5/8°F - PLASTIC		
057457-02-000		ELBOW-UNION, 5/8° X 5/8° FL - WATER		
065120-01-000	EΑ	ELBOW-SWIVEL, 1/2" FPT X 1/2" FLARE - PLASTIC - GRAY		
070924-01-000	EA	ELBOW-SWIVEL, 1/2" MPT X 1/2" FPT - PLASTIC - GRAY		
071015-08-000	EA	GROMMET-1.75"ID, FITS .06" MATERIAL, RUBBER		
074462-02-000		TUBING-VINYL, 3/8" ID - CLEAR		
087659-04-000		FILL-WATER, CITY - OFF WHITE		
091246-02-000		FAUCET-WATER, EXTERNAL - 90 DEGREE		
093193-02-000		DRAIN VALVE-IN LINE, HEADER - 1/2" MPT X 1/2" F X 1/2" M		
096941-01-000	EA	VACUUM BREAKER-3/4 FPT X 3/4 MPT		
		POLABIA CE OVOTEM		
		DRAINAGE SYSTEM		
KEY PART NUMBER	1 L/M	DESCRIPTION		
011066-03-000		P-TRAP, 1 1/2" TRAP X 1 1/4" SOCKET - PLASTIC		
079968-01-000		VENT-MECH. TRAP ARM, ANTI-SIPHON - 2" DIA, X 7.3" - PLASTIC		
010166-01-000		PLUG-THREADED, 1 1/4" DIAMETER - PLASTIC - BLACK		
062422-01-000		ADAPTER-OFFSET REDUCER, 3" X 1 1/2" - PLASTIC - BLACK		
332 .22 4 . 333		FROM: 00-00-00 THRU: 09-30-90		
011956-01-000	EΑ	ELBOW-STREET, PLASTIC - 1/4° BD 3 X 90 XLT		
		FROM: 10-01-90 THRU: 10-23-90		
031126-01-000	EA	ELBOW-1/4 BEND, 3 X 90 XLT - PLASTIC - BLACK		
		FROM: 10-24-90 THRU: 99-99-99		
089355-01-000		COUPLER-RUBBER, 1 1/2" X 1 1/2"		
010122-01-000	EA	BUSHING-REDUCER, 1 1/2"SMOOTH X 1 1/4"THREAD - BLACK PLASTIC		
010121-01-000		BUSHING-REDUCER, 1 1/2"SMOOTH 1 1/4"HUB - PLASTIC - BLACK		
010115-01-000		COUPLING-11/2" HUB X HUB, PLASTIC		
010079-01-000		TEE-SANITARY, 1 1/2"H X 1 1/2"H X 1 1/4"H · PLASTIC · BLACK		
010073-01-000		WYE-45 DEGREE, 1 1/2" HUB X HUB X HUB - PLASTIC - BLACK		
033761-01-000		ELBOW-TURN, 1/4 BEND X 1.5"HUB X 1.5"SPIGOT - BLACK PLASTIC		
034250-01-000		ELBOW-90 DEGREE, LONG TURN - 11/2" HUB X HUB- ABS		
010072-01-000 010071-01-000		TEE-SANITARY, 1 1/2" H X 1 1/4" H X 1 1/2" H - PLASTIC		
		TEE-SANITARY, 1 1/2" HUB X HUB X HUB - PLASTIC - BLACK		
004020-01-000 044927-01-000		ADHESIVE-ABS CEMENT ADAPTER-HOSE TO PIPE, 1 1/4"MPT X 1 1/4"BARS-BLACK PLASTIC		
010006-01-000		ELBOW-45 DEG, 1/8 BEND - 1 1/2" HUB X HUB - BLACK PLASTIC		
010008-01-000		ELBOW-90 DEG, 1/4 BEND - 1 1/2" HUB X HUB - BLACK PLASTIC		
010000 01 000	Ų,	ELDOW-30 DEG, IN DEND - 1 INZ HOD X HOD - DEACK PEAGING		
		FRESH WATER TANK - 33 GALLON		
KEY PART NUMBER		A DESCRIPTION		
077908-03-000		TANK-WATER, W/FITTINGS - 33 GAL - 36" X 22.6" X 10.5"		
077908-01-000		TANK-WATER, W/O FITTINGS - 33 GAL - 35" X 22.6" X 10.5"		
042989-05-000		FITTING-WATER TANK, SPINWELD - 1/2" FPT - PLASTIC - WHITE		
042989-06-000		FITTING-SPINWELD, PLASTIC - 3/4 FPT		
049032-01-000 039861-01-000		PATCH-SPINWELD, 3/8" - PLASTIC SENCING HINT WOODEN, WASHED, WELL BUILD TERMINAL DING		
077954-02-000		SENDING UNIT W/SCREW, WASHER, WELL NUT AND TERMINAL RING FILTER-WATER TANK, SCREEN IN TANK		
052957-04-000		ELBOW-5/8" F X 3/4" MPT		
052959-02-000		CONNECTOR, 1/2" F X 1/2" MP1 - Pt 1STIC - GRAY		
035539-01-000	EA			
00000001,000	٠,٦	222017 210110, 00 III 7 00 DAID		

WATER & SEWAGE GROUP (CONTINUED) **WATER PURIFICATION OPTION L29B**

062401-01-000 079059-02-000

083081-01-000

007108-01-000

008753-01-000

010227-01-00

F-05

EA HOSE-90 DEGREE, .61"ID X 4" X 6"

FT HOSE-HEATER, 5/8" ID

EA HOSE-FORMED, 90 DEGREES - 5/8* ID

EA TEE-PLASTIC, BARB 5/8" OR 3/4" HOSE

FT TUBE-ALUMINIZED STEEL, 5/8" - 18 GAUGE

KCY PART NUMBER	U/M DESCRIPTION	1991 WINNEBA	(GO
039800-01-000	FT TUBING-POLYBUTYL, 1/2" OD - INCREMENTS OF 20" - BLACK	TABLE OF CONT	ENT\$
	FROM: 00-00-00 THRU: 11-25-90		
039800-02-000	FT TUBING-POLYBUTY, 5/8" OD - INCREMENTS OF 20' - BLACK	INTRODUCTION	A-01 - A-02
250050 24 200	FP.OM: 11-26-90 THRU: 99-99-99	ABBREVIATIONS	A-03
052952-01-000	EA NUT-PLASTIC, 1/2" F X 1/2" TUBE - PLASTIC - GRAY	ALPHABETICAL INDEX	A-04 - A-06
052957-01-000	EA ELBOW-PLASTIC, 1/2" F X 3/8" MPT	WCN28HT	A-07 - G-10
052959-02-000	EA CONNECTOR, 1/2" F X 1/2" MPT - PLASTIC - GRAY	WCN32RQ	G-11 - L-20
065120-01-000	EA ELBOW-SWIVEL, 1/2" FPT X 1/2" FLARE - PLASTIC - GRAY	WCHSZNO	G-11- L-20
087200-01-000	EA FILTER-WATER PURIFCATION, EVERPURE QC2-AC		
087200-02-000	EA CARTRIDGE-WATER FILTER, EVERPURE 9601-11		
	WATER HEATER BYPASS VALVE OPTION L53J		
KEY PART NUMBER	U/M DESCRIPTION		
039800-01-000	FT TUBING-POLYBUTYL, 1/2" OD - INCREMENTS OF 20" - BLACK		
052952-01-000	EA NUT-PLASTIC, 1/2" F X 1/2" TUBE - PLASTIC - GRAY		
052957-02-000	FA ELBOW-MALE, 1/2" F X 1/2" MPT - PLASTIC - GRAY		
052958-01-000	EA TEE, 1/2" F X 1/2" F X 1/2" F - PLASTIC - GRAY		
099729-01-000	EA BYPASS KIT-WATER HEATER		
VEV DARTHUMBER	EXTERIOR SHOWER STANDARD		
KEY PART NUMBER	U/M DESCRIPTION		
079364-06-000	EA SWITCH-MOMENTARY, OFF/MOM/ON		
098351-01-01A	EA PLATE-SWITCH,1 GANG - POLISHED BRASS		
046128-01-000	EA VALVE-DRAIN, PLASTIC - 1/2" FPT		
052957-02-000	EA ELBOW-MALE, 1/2" F X 1/2" MPT - PLASTIC - GRAY		
076322-02-000	FT TAPE-FOAM, DOUBLE COATED ADHESIVE BACKED - 1" X 108"		
104579-01-000	FT SEAL-FOAM, CLOSED CELL		
103173-01-01A	EA KIT-SHOWER, EXTERIOR - OFF WHITE	1991 WCN28RT	INDEX
	WITH EXTERIOR DOOR, FAUCET, HEAD & HOSE	1551 1161120111	IIIDEX
	FROM: 02-04-91 THRU: 03-24-91	FLOOD DI ANI	107 100
103173-02-01A	EA KIT-SHOWER, EXTERIOR - OFF WHITE	FLOOR PLAN	A-07 - A-08
	WITH EXTERIOR DOOR, FAUCET, HEAD & HOSE	ACCESSORIES	A-09 - A-24
	FROM: 03-25-91 THRU: 99-99-99	BATH	B-01 - B-04
		BEDROOM	B-05 - B-08
	WATER HEATER W/MOTOR AID & REAR HEATER OPTION L611	CHASSIS	B-09 - C-06
		C C & PAD	C-07 - C-18
KEY PART NUMBER	U/M DESCRIPTION	DINETTE	C-19 - C-20
051393-01-000	EA WATER HEATER-W/MOTOR AID, PILOTLESS IGNITION	DRIVERS	C-21 - C-24
33.333.31.333	ATWOOD GH6-4E OR GH6-6E	ELECTRICAL	D-01 - D-08
051391-01-700	EA HINGE KIT-W/CLIP, ATWOOD # 92568 & 92559	EXTERIOR BODY	D-09 - D-18
051391-01-704	EA VALVE-RELIEF, 1/2" FITTING - ATWOOD# 91604	GALLEY	D-19 - E-02
051391-01-705	EA FASTENER-CAMLOC, ATWOOD# 92609	HEATING & A/C	E-03 - E-08
051391-04-703	EA BURNER-MAIN. 4E AND 6E - ATWOOD #91638	INTERIOR FINISH	E-09 - E-13
051391-01-710	EA ORIFICE-MAIN BURNER, ATWOOD# 92742	LABEIL	E-14 - E-22
051391-04-701	EA THERMOSTAT 12 VDC-120 PRESET, FRONT MOUNT ONLY - ATWOOD# 91470	LP	E-23
051391-01-715	EA DRAIN PLUG, ATWOOD# 91561	LOUNGE	E-24 - F-01
051391-04-704	EA TANK-INNER (FRT-MT), GH6-4E&6E - ATWOOD# 91642	SEALANTS & FASTENERS	F-02 - F-04
051391-04-707	EA KIT-GRILLE, FLUE, & GASKET - ATWOOD# 90960	WATER & SEWAGE	F-05 - F-11
051393-01-700		WINDOW, VENT AND	
	EA TANK-INNER, 3E FRONT MOUNT - ATWOOD# 91023	EXTERIOR DOOR	F-12 - G-10
051393-01-701	EA SWITCH PACKAGE-ATWOODN 91959		
051393-01-702	EA SWITCH-ENERGY CUT-OFF, ATWOOD# 91951		
051393-01-703	EA THERMOSTAT-REAR MOUNT, ATWOOD# 91952		
051393-01-704	EA CIRCUIT BOARD-W/BLACK BOX, ATWOOD# 91420		
051393-01-705	EA ORIFICE HOLDER-ATWOOD# 91925		
051393-01-716	EA PROBE & SPARK ASM, ATWOOD# 91606		
051391-01-708	EA BURNER-MAIN, 3E ONLY - ATWOOD# 92615		
051393-01-718	EA VALVE-DUAL SOLEMOID, ATWOOD# 91605		
051393-01-713	EA BRACKET-CORNER, PACKAGE OF 4 - ATWOOD# 91838		
051393-01-714	EA TANK-INNER (GH6-3E), REAR MOUNT - ATWOOD# 91408		
051393-01-720	EA KNOB-TEMPERATURE, ATWOOD# 92310		
051393-01-721	EA ECO&THERMOSTAT ASM-FRONT MOUNT, 140 DEGREE - ATW/OOD# 91447		
062401-01-000	EA CLAMP-HOSE, WORMGEAR .25" · 1"		
079059-02-000	EA HOSE-90 DEGREE, 61*ID X 4* X 6*		

WATER & SEWAGE GROUP (CONTINUED) WATER PUMPS

KEY PART NUMBER	11/04	DECOMPTION
045729-01-000		DESCRIPTION
043729-01-000	EA	PUMP-WATER,W/.5MPT FITTINGS - FLOW 2.8 GPM - SHURFLOW PUMP HAS BEEN REPLACED BY 098607-01-000
		FROM: 00-00-00 THRU: 09-17-90
045729-01-701	EA	BASEPLATE-KIT, SHURFLOW# 94-052
045729-01-702		DIAPHRAGM-KIT, SHURFLOW# 94-213-00
045729-01-703		VALVE ASM-KIT, SHURFLOW# 94-110
045729-01-704		UPPER HOUSING-SHURFLOW# 94-025-00
045729-01-705		SWITCH CAP KIT W/SWITCH-SHURFLOW# 94-255-01
045729-01-706		PUMPHEAD-SHURFLOW# 94-058-11
098607-01-000	EA	PUMP-WATER, W/.5"MPT FITTING - FLOW 2.8 GPM - UL
098607-01-700	FΔ	FROM: 09-18-90 THRU: 99-99-99 PUMPHEAD-REPLACEMENT, SHURFLOW# 94-236-08
098607-01-701		DRIVE ASM, SHURFLOW# 94-234-03
098607-01-702		DIAPHRAGM·KIT, SHURFLOW# 94-233-10
09 8 607-01-703		VALVE ASM, SHURFLOW# 94-232-00
0 98 607-01-704		HOUSING-UPPER, SHURFLOW# 94-231-01
098607-01-705	EA	CHECK VALVE-KIT, SHURFLOW# 94-237-00
09 86 07-01-707	EA	MOTOR/BASEPLATE REPLACEMENT, SHURFLOW# 94-234-03
		WATER PUMP - CANADIAN
KEY PART NUMBER	U/M	DESCRIPTION
045729-02-000		PUMP-WATER,W/.5MPT FITTINGS - FLOW 2.8 GPM - SHURFLOW
		PUMP HAS BEEN REPLACED BY 098607-02-000
0.5700 0.1 70.1		FROM: 00-00-00 THRU: 09-17-90
045729-01-701 045729-01-702		BASEPLATE-KIT, SHURFLOW# 94-052
045729-01-702		DIAPHRAGM-KIT, SHURFLOW# 94-213-00 VALVE ASM-KIT, SHURFLOW# 94-110
045729-01-704		UPPER HOUSING-SHURFLOW# 94-110
045729-01-705		SWITCH CAP KIT W/SWITCH-SHURFLOW# 94-255-01
045729-01-706		PUMPHEAD-SHURFLOW# 94-058-11
098607-02-000		PUMP-WATER, 2.8 GPM - W/1/2" MPT FITTINGS - CANADIAN
:		FROM: 09-18-90 THRU: 99-99-99
098607-01-700		PUMPHEAD-REPLACEMENT, SHURFLOW# 94-236-08
09 6 607-01-701 09 8 607-01-702		DRIVE ASM, SHURFLOW# 94-234-03
098607-01-703		DIAPHRAGM-KIT, SHURFLOW# 94-233-10 VALVE ASM, SHURFLOW# 94-232-00
098607-01-704	FA	HOUSING-UPPER, SHURFLOW# 94-231-01
098607-01-705		CHECK VALVE-KIT, SHURFLOW# 94-237-00
098607-01-706	ĒĀ	SWITCH ASM-COMPLETE, SHURFLOW# 94-230-00
0 986 07-01-707		MOTOR/BASEPLATE REPLACEMENT, SHURFLOW# 94-234-03
-		WATER HEATER & WATER HEATER DOOR
KEY PART NUMBER	HAM	DESCRIPTION
051391-03-000		HEATER-WATER, W/ELECTRIC IGNITION - ATWOC J G6A-3E
051391-01-700		HINGE KIT-W/CLIP, ATWOOD # 92568 & 92559
051393-03-700		TANK-INNER (G6A-3E), REAR MT - ATWOOD# 91409
051391-01-704	EA	VALVE-RELIEF, 1/2" FITTING - ATWOOD# 91604
051391-01-705	EA	FASTENER-CAMLOC, ATWOOD# 92609
051391-01-706	EA	GRILLE-EXHAUST, 3E ONLY - ATWOOD #92787
051391-01-708		BURNER-MAIN, 3E ONLY - ATWOOD# 92615
051391-01-710 051391-04-701	EA.	ORIFICE-MAIN BURNER, ATWOOD# 92742
	ĘA.	THERMOSTAT 12 VDC-120 PRESET, FRONT MOUNT ONLY ATWOOD# 91470
051391-01-715	EA	DRAIN PLUG, ATWOOD# 91561
051391-04-700		TANK-INNER (G6A-3E), FRONT MT - ATWOOD# 91608
051393-01-704	EA	CIRCUIT BOARD-W/BLACK BOX, ATWOOD# 91420
051393-01-702		SWITCH-ENERGY CUT-OFF, ATWOOD# 91951
051393-01-701		SWITCH PACKAGE-ATWOOD# 91959
051393-01-703 051393-01-721		THERMOSTAT-REAR MOUNT, ATWOOD# 91952
031353:01-721		ECO&THERMOSTAT ASM-FRONT MOUNT, 140 DEGREE ATWOOD# 91447
051393-C1-716	EA	SPARK & PROBE ASM, ATWOOD# 91606
051393-01-718		VALVE-DUAL SOLENOID, ATWOOD# 91605
051393-01-705	EΑ	ORIFICE HOLDER-ATWOOD# 91925
052009-02-000		DOOR-WATER HEATER, ATWOOD 5576-27 - BEIGE

WATER & SEWAGF: GROUP (CONTINUED) WATER SYSTEM COMPONENTS CONTINUED TO FAUCET

	WATER & CENTAGE GROOF (CONTINUED)
,	WATER SYSTEM COMPONENTS CONTINUED TO FAUCETS
KEY PART NUMBER	U/M DESCRIPTION
039800-01-000	FT TUBING-POLYBUTYL, 1/2" OD - INCREMENTS OF 20' - BLACK
039800-02-000	FT TUBING-POLYBUTY, 5/8" OD - INCREMENTS OF 20' - BLACK
052952-01-000	EA NUT-PLASTIC, 1/2" F X 1/2" TUBE - PLASTIC - GRAY
052952-02-000	EA NUT-PLASTIC, 5/8" FLARE
052955-01-000	EA TEE-WATER, 1/2"F X 1/2"F X 1/2"MPT - PLASTIC - GRAY
052957-01-000	EA ELBOW-PLASTIC, 1/2" F X 3/8" MPT
052957-02-000	EA ELBOW-MALE, 1/2" F X 1/2" MPT - PLASTIC - GRAY
052958-01-000	EA TEE, 1/2" F X 1/2" F X 1/2" F - PLASTIC - GRAY
052959-03-000	EA CONNECTOR, 1/2" F X 3/8" MPT - PLASTIC - GRAY
052960-01-000	EA DRAIN VALVE-IN LINE, HEADER - 1/2" F X 1/2" F - GRAY PLASTIC
057457-01-000	EA ELBOW-UNION, 1/2" X 1/2" FLARE
062401-03-000	EA CLAMP-HOSE WORMGEAR, .22"- 1"
V65120-01-000	EA ELBOW-SWIVEL, 1/2" FPT X 1/2" FLARE - PLASTIC - GRAY
079317-01-000	EA ADAPTER-SWIVEL, 1/2" TUBE X 1/2" FPT - PLASTIC - GRAY
093217-01-000	EA TEE-SWIVEL, 1/2" - PLASTIC
091208-01-000	EA WASHER-RUBBER, .06" X .75" X .5"
052959-03-000	EA CONNECTOR, 1/2" F X 3/8" MPT - PLASTIC - GRAY
052953-01-000	EA NUT-FAUCET, 1/2" TUBE X 1/2" FPT - PLASTIC - GRAY
075240-05-000	EA FAUCET-LAVATORY, BRASS
091253-01-000	EA GASKET-FAUCET, LAVATORY/GALLEY
064952-01-000	EA FAUCET-GALLEY
075241-04-000	EA FAUCET-SHOWER, BRASS
011048-02-000	EA HEAD-SHOWER, W/60" HOSE
	WASTE WATER HOLDING TANK
KEY PART NUMBER	U/M DESCRIPTION
092271-01-000	EA TANK-HOLDING, W/O GROMMETS - 30 GL - 16.6" X 59.9" X 9.7"
	FROM: 00-00-00 THRU: 10-28-90
101767-01-000	EA TANK-HOLDING, W/O GROMMETS - 42 GL - 24,6" X 59,9" X 8,8"
	FROM: 10-29-90 THRU: 99-99-99
061607-01-000	EA GROMMET-HOLDING TANK, 1 1/2" NPS
039861-01-000	EA SENDING UNIT W/SCREW, WASHER, WELL NUT AND TERMINAL RING
	SEWAGE HOLDING TANK
KEY PART NUMBER	U/M DESCRIPTION
092272-01-000	EA TANK-HOLDING, W/O GROMMETS - 50 GL - 25.8" X 59.9" X 18.6"
5524.2 5. 555	FROM: 00-00-00 THRU: 10-28-90
101786-01-000	EA TANK-HOLDING, W/O GROMMETS - 38 GL - 21.6" X 59.9" X 8.7"
061607-01-000	FROM: 10-29-90 THRU: 99-99-99 EA GROMMET-HOLDING TANK, 1 1/2* NPS
061607-02-000	EA GROMMET-HOLDING TANK, 3" NPS
039861-01-000	EA SENDING UNIT W/SCREW, WASHER, WELL NUT AND TERMINAL RING
	- Server of the
	DRAMAGE VALVES & HOSE
KEY PART NUMBER	U/M DESCRIPTION
062422-01-000	EA ADAPTER-OFFSET REDUCER, 3" X 1 1/2" - PLASTIC - BLACK
070916-01-000	EA VALVE-DUAL DUMP, W/CAP - 3" X 1 1/2" - PLASTIC - BLACK
070916-01-700	EA VALVE ONLY, 3"
070916-01-701	EA VALVE ONLY, 1 1/2"
062410-02-700	EA MANDIE ONLY EOD EXTENSION DOD

EA HANDLE ONLY - FOR EXTENSION ROD

EA COUPLER-RUBBER, W/CLAMPS - 3" X 3"

EA ADAPTER-PLASTIC, SEWER HOSE - 45 DEGREE

EA VENT-PLUMBING PIPE ROOF, W/COVER - BEIGE

EA CAP-SEWER, 3º DIAMETER

EA CONNECTOR HOSE SEWER

EA ADAPTER-SEWER HOSE END

EA HOSE-SEWER, 3 ID X 20 FEET

1991 WINNEBAGO TABLE OF CONTENTS

INTRODUCTION ABBREVIATIONS	A-01 - A-02 A-03
ALPHABETICAL INDEX	A-04 - A-06
WCN28RT	A-07 - G-10
WCN32RQ	G-11 - L-20

1991 WCN28RT INDEX

062419-02-700 062415-01-000

078406-01-000

103354-01-000

093592-01-000

089330-01-000

010201-02-000

083558-01-000

WATER & SEWAGE GROUP (CONTINUED) SINK

	PART NUMBER 057671-01-000 093526-01-000 096927-01-01A 096927-01-700 092303-01-000 096927-01-701	EA EA EA EA	DESCRIPTION COVER-SCREW, #8 - PLASTIC - OFF W SINK-DOUBLE, STAINLESS STEEL - 19 SINK-LAVATORY, RECTANGULAR - PL SINK-STOPPER STRAINER-SINK TAILPIECE-SINK	P X 25" ASTIC - BONE	
		WA	TER HEATER BYPASS VALVE OPTION	1 L53J - TWIN !	BED
	PART NUMBER 039800-01-000		DESCRIPTION TUBING-POLYBUTYL, 1/2° OD - INCRE		
	039800-02-000	Fī	TUBING-POLYBUTY, 5/8" OD - INCREN	MENTS OF 20' -	THRU: 02-03-91 BLACK THRU: 99-99-99
	052952-01-000	EA	NUT-PLASTIC, 1/2" F X 1/2" TUBE - PLA	ASTIC - GRAY	THRU: 02-03-91
	052952-02-000	EA	NUT-PLASTIC, 5/8" FLARE		
	052955-01-000	EA	TEE-WATER, 1/2"F X 1/2"F X 1/2"MPT -	PLASTIC - GR	- -
	052955-03-000	EΑ	TEE-5/8°F X 5/8°F X 1/2°MPT - PLASTK	· ·	THRU: 02-03-91
	055291-01-000	EA	TEE-PLASTIC, 5/8F X 5/8F X 5/8F		THRU: 03-31-91
	052957-02-000	EA	ELBOW-MALE, 1/2" F X 1/2" MPT - PLA	STIC - GRAY	THRU: 99-99-99
	052959-02-000	EA	CONNECTOR, 1/2" F X 1/2" MPT - PLAS USED FROM 000000 TO 02-03-91 AND	STIC - GRAY	THRU: 02-03-91
	093217-01-000	EA	TEE-SWIVEL, 1/2" - PLASTIC	ROM 04-01-91 T	
	055290-01-000	ΕA	ELBOW-5/8F X 1/2MPT		THRU: 02-03-91
	098417-01-000	EA	CONNECTOR-5/8"F X 1/2"MPT, PLAST	IC - KEVCO	THRU: 99-99-99
	101814-01-000	EA	COUPLING-FEMALE, 1/2" X 1/2" FPT		THRU: 03-31-91
	099729-01-000	EA	BYPASS KIT-WATER HEATER	HOM: 02-04-91	THRU: 03-31-91
		WA	TER HEATER BYPASS VALVE OPTION	L53J- QUEEN	BED
KEY	PART NUMBER	U/M	DESCRIPTION		
	039800-01-000 039800-02-000	FT FT	TUBING-POLYBUTYL, 1/2" OD - INCRE TUBING-POLYBUTY, 5/8" OD - INCRE	MENTS OF 20' -	BLACK
	052952-01-000	EA	NUT-PLASTIC, 1/2" F X 1/2" TUBE - PL	ASTIC - GRAY	THRU: 99-99-99
	052952-02-000	EA	NUT-PLASTIC, 5/8" FLARE	ROM: 00-00-00	THRU: 02-03-91
	052955-01-000	EA	TEE-WATER, 1/2"F X 1/2"F X 1/2"MPT	- PLASTIC - GP.	
	052956-01-000	EA	TEE-1/2" F X 1/2" MPT X 1/2" F - PLAST	TIC	THRU: 07-27-90
	055291-01-000	EA	TEE-PLASTIC, 5/8"F X 5/8"F X 5/8"F	ROM: 00-00-00	THRU: 02-03-91
	052959-02-000	EA	CONNECTOR, 1/2" F X 1/2" MPT - PLA	STIC - GRAY	THRU: 99-99-99
	065120-01-000	EA	ELBOW-SWIVEL, 1/2" FPT X 1/2" FLAR	RE - PLASTIC - (
	055290-01-000	EΑ	ELBOW-5/8F X 1/2MP (THRU: 02-03-91
	055291-01-000	EA	TEE-PLASTIC, 5/8F X 5/8F X 5/8F	ROM: 02-04-91	THRU: 99-99-99
	098417-01-000	EA	CONNECTOR-5/8"F X 1/2"MPT, PLAST	IC - KEVCO	THRU: 99-99-99
	099729-01-000	EA	BYPASS KIT-WATER HEATER	FIOM: 02-04-91	THRU: 03-31-91

WATER & SEWAGE GROUP (CONTINUED) SHOWER PAN

KEY PART NUMBER M02630-15-B07 066440-01-000 069640-06-000 069735-01-000 057671-01-000 011069-02-000 066436-01-000	U/M DESCRIPTION EA PAN-SHOWER, W/STRAINER & TAILPIECE EA STRAINER W/RUBBER WASHER FT SEALER-RIBBON, 5/16" DIAMETER - INCREMENTS OF 25' EA WASHER-STRAINER TO TAILPIECE PLASTIC, 1.5" EA COVER-SCREW, #8 - PLASTIC - OFF WHITE EA TAILPIECE-TUB/SHOWER, 1 1/2" X 1 1/4" X 4" - BRASS EA NUT-SLIP, TAILPIECE - 1.5"
	TOILET
KEY PART NUMBER 06-1076-01-000	U/M DESCRIPTION EA TOILET-THETFORD, MODEL 50 - 15.6" X 18.9" X 11.1" - IVORY
039341-02-704 700011-14-003 039341-02-703 039341-01-700 039341-02-705 064076-01-701 067487-01-701 067487-01-702 063641-01-000	EA SEAT & CVR SET SL & SH NEWSTYLE, THETFORD 08855 EA BREAKER VACUUM WHITE, THETFORD 8200 EA PLUG-HOLE IVORY, THETFORD 03895-10 EA MECH-ASM-SH SL & SH GL & GH, THETFORD 15283 EA MOUNTING PKG A.M., 08975 EA MECHANISM STARLIGHT IVORY, THETFORD 14622 AFT 3/85 EA WATER SAVER PKG., THETFORD 08993 EA CLAMP, THETFORD 03752 EA FLANGE-CLOSET, 4" X 3"

1991 WINNEBAGO TABLE OF CONTEN'S

•	
NTRODUCTION	A-01 - A-02
BBREVIATIONS	A-03
LPHABETICAL INCEX	A-04 - A-06
VCN28RT	A-07 - G-10
VCN32RQ	G-11 - L-20

1991 WCN28RT INDEX

WATER & SEWAGE GROUP (CONTINUED)

WATER & SEWAGE GROUP (CONTINUED)			
•	FAUCETS & SHOWER HEAD - CANADIAN		
KEY PART NUMBER	U/M DESCRIPTION		
011048-05-000	EA SHOWER HEAD-W/60" HOSE, W/O VACUUM BREAKER - CANADIAN		
075240-06-000	EA FAUCET-LAVATORY, BONE		
075241-05-000	EA FAUCET-SHOWER, BONE		
	PORCELAIN TOILET OPTION L43E - US & CANADIAN		
KEY PART NUMBER	U/M DESCRIPTION		
010117-01-000	EA COUPLING-PLASTIC, 3° - HXH - U.S.		
063641-01-000	EA FLANGE-CLOSET, 4° X 3°		
085330-04-000	EA TOILET-CHINA, SHORTY W/SPRAY - TRAVELER 510		
085330-04-700	EA BREAKER-VACUUM, FOR HANDSPRAY - SEALAND# 230325		
085330-01-700	EA RING & COVER-SEAT, SEALAND# 390340217		
065330-04-702	EA LEVER-FLUSH, SEALAND# 340825		
085330-01-714	EA SEAL-FLANGE, FLOOR - SEALAND# 390343892		
085330-01-709	EA VALVE-WATER, SEALAND# 385314349		
085330-01-702	EA TUBE-FLUSH, SEALAND# 385315902		
085330-04-703	EA COVER ASM-PEDAL, SEALAND# 310118		
085330-01-703	EA RING & HALF CLAMPS ASM-BONE, SEALAND# 385310048		
085330-01-704	EA TEFLON & RUBBER SEALS-SEALAND# 385316140		
085330-01-705	EA SUPPORT-SEAL, PLASTIC - SEALAND# 390346405		
085330-01-706	EA BALL, SHAFT, & CARTRIDGE, SEALAND# 385318162		
085330-01-707	EA CARTRIDGE-SPRING, SIEALAND# 381236096		
085330-01-710	EA PLUG-DRAIN, & CAP - W/SEAL - SEALAND# 385316142		
085330-01-716	EA FLANGE-FLOOR, 3" MPT - SEALAND# 390346056		
085330-04-705	EA COVER ASM-PEDESTAL, SEALAND# 310109		
085330-04-704	EA BASE ASM-BONE, SEALAND# 310124		
085330-04-706	EA BREAKER-VACUUM, W/HAND SPRAY - SEALAND# 385319055		
085330-01-717 085330-01-718	EA BOLT MOUNTING PACKAGE-SEALAND# 385310064 EA SEAL-BASE & MOUNTING HARDWARE, SEALAND# 385310063		
065330-01-718	,		
	DRAINAGE SYSTEM - CANADIAN		
KEY PART NUMBER	U/M DESCRIPTION		
004020-01-000	QT ADHESIVE-ABS CEMENT		
010006-01-000	EA ELBOW-45 DEG, 1/8" BEND - 1 1/2" HUB X HUB - BLACK PLASTIC		
010008-01-000	EA ELBOW-90 DEG, 1/4" BEND - 1 1/2" HUB X HUB - BLACK PLASTIC		
010071-01-000	EA TEE-SANITARY, 1 1/2" HUB X HUB X HUB - PLASTIC - BLACK		
010072-01-000	EA TEE-SANITARY,1 1/2" H X 1 1/4" H X 1 1/2" H- PLASTIC		
010079-01-000 010115-01-000	EA TEE-SANITARY, 1 1/2"H X 1 1/2"H X 1 1/4"H - PLASTIC - BLACK EA COUPLING-1 1/2" HUB X HUB, PLASTIC		
010113-01-000	EA BUSHING-REDUCER, 1 1/2"SMOOTH 1 1/4"HUB - PLASTIC - BLACK		
011066-02-000	EA PTRAP-1 1/4" HUB X SLIP JOINT, W/UNION - ABS - CANADIAN		
024676-02-000	EA FLANGE-CLOSET, 4" X 3" - ABS - CANADIAN		
034250-01-000	EA ELBOW-90 DEGREE, LONG TURN - 1 1/2" HUB X HUB- ABS		
038342-01-000	EA TEE-PLASTIC, 1.5" STREET X 1/2" HUB X 1/2" HUB		
053335-01-000	EA PTRAP-1 1/4" HUB X HUB, W/UNION - CANADIAN		
070916-01-000	EA VALVE-DUAL DUMP, W/CAP - 3" X 1 1/2" - PLASTIC - BLACK		
070916-01-700	EA VALVE ONLY, 3°		
070916-01-701	EA VALVE ONLY, 1 1/2"		
079968-01-000	EA VENT-MECH, TRAP ARM, ANTI-SIPHON - 2" DIA, X 7.3" - PLASTIC		
	CONTINUOUS WASTE ASSEMBLY - CANADIAN		
KEY PART NUMBER	U/M DESCRIPTION		
010071-01-000	EA TEE-SANITARY, 1 1/2" HUB X HUB X HUB - PLASTIC - BLACK		
010071-01-000	EA BUSHING-REDUCER, 1 1/2"SMOOTH 1 1/4"HUB - PLASTIC - BLACK		
033302-02-000	EA ADAPTER ASM-STRAINER, 11/2" - ABS - CANADIAN		
037101-02-000	EA ELBOW-PLASTIC, 1/4 BEND VENT 1 1/2"HUB - CANADIAN		
037101-02-000	EN ELBOTH ENOTIO, MADERO ACIAL LING HOD - CVIAVINIA		

WINDOW, VENT & EXTERIOR DOOR GROUP

VENTILATOR FAN OPTION L41M

KEY PART NUMBER		LIESCRIPTION	1991 WINNEBA	GO
084079-06-000		VENT-EXHAUST, POWERED - OFF WHITE - FANTASTIC VENT	TABLE OF CONT	ENTS
084079-01-700		VENT COVER - FANTASTIC 1020-19		
084079-01-701		SCREEN ASM WHITE - FANTASTIC 1030-80	INTRODUCTION	A-01 - A-02
084079-01-702 084079-01-703		ARM LIFT ASM CRANK,EXTERIOR	ABBREVIATIONS	A-03
084079-01-704		FAN BLADE	ALPHABETICAL INDEX	A-04 - A-06
084079-01-705		MOTOR	WCN28RT	A-07 - G-10
084079-01-706		12 VOLT PLUG	WCN32RQ	G-11 - L-20
084079-01-707		SAFETY SWITCH - FANTASTIC 1120,00		
084079-01-708		REVERSE SWITCH - FANTASTIC 1130-09		
084079-01-709	EA	SWITCH ON & OFF (MAIN POWER) - FANTASTIC - 1100,00		
084079-01-710		THERMOSTAT - FANTASTIC 1140.00		
0 8 407 9 -01-711	EA	H-MOLDING (MOTOR MOUNT)		
		CANADIAN OPTION L265		
KEY PART NUMBER	U/M	DESCRIPTION		
064469-08-000		VENT-ROOF, POWERED - 14" X 14" - 12V - CANADIAN		
064469-03-702		LID-VENT WHITE		
064469-03-706		LIFT MECHANISM		
048648-01-000		MOTOR-ROOF VENT, 1/8 SHAFT - 12V		
048649-01-000		FAN-ROOF VENT, 6 BLADES - 6*		
009439-05-000 009439-06-000		KNOB-CRANK, WINDOW AND ROOF VENT - BLACK EXTENSION-CRANK HANDLE, WINDOW/ROOF VENT9" - BLACK		
009439-07-000		SCREW, 8-32 X 1 1/4 POH - BLACK		
		ENGINE COMPARTMENT		
KEY PART NUMBER	U/M	DESCRIPTION		
098527-01-000	EA	DOOR-CIRCUIT BREAKERS, UNDER HOOD - METAL - BLACK	1991 WCN28RT I	NDEY
098527-02-000		DOOR-FUSES, UNDER HOOD - METAL - BLACK	1331 WCM20N1 I	INDEX
098196-01-000		LATCH-1/4 TURN, T-BAR	ELOOD DI ANI	A-07 - A-08
093674-01-000		PLATE-CIRCUIT BREAKER, HOUSE	FLOOR PLAN ACCESSORIES	A-07 - A-08 A-09 - A-24
087201-01-000	ĿΑ	LIGHT	BATH	B-01 - B-04
		SKYLIQHT	BEDROOM	B-05 - B-08
KEY PART NUMBER	1.1/64	DESCRIPTION	CHASSIS	B-09 - C-C6
			C C & PAD	C-07 - C-18
077902-01-000 080910-01-000		COLLAR-SKYLITE COVER-SKYLITE, OUTER - 15.25*X 22.25* - PLASTIC	DINETTE	C-19 - C-20
081171-01-000		TRIM-SKYLITE, OUTER - MILL FINISHED	DRIVERS	C-21 - C-24
001111111000	ω,	This office, outlift mice i washing	ELECTRICAL	D-01 - D-08
		GENERATOR/STORAGE	EXTERIOR BODY	D-09 - D-18
KEY PART NUMBER	U/M	DESCRIPTION	GALLEY	D-19 - E-02
		LAST DOOR ON DRIVER SIDE	HEATING & A/C	E-03 - E-08
092630-02-B07	EA	DOOR-STORAGE/GENERATOR, W/LATCHES - 40" TAPERED - BEIGE	INTERIOR FINISH	E-09 - E-13
C92610-01-02A		POCKET-LATCH	LABEL LP	E-14 - E-22 E-23
(\85730-04-000		LATCH-PADDLE, W/O KEY LOCK - PLASTIC - BEIGE	LOUNGE	E-24 - F-01
092357-01-01A		HINGE-COMPARTMENT DOCR, 76" - BEIGE	SEALANTS & FASTEMERS	
			WATER & SEWAGE	F-05 - F-11
		FUEL FILL	WINDOW, VENT AND	
			EXTERIOR DOOR	F-12 - G-10
KEY PART NUMBER		DESCRIPTION		
078200-01-000		GASKET-DOOR, FUEL FILL - 3.5"OD X 2"ID		
072447-04-000		SHROUD-FUEL FILL		
083578-01-000		BOOT-FUEL FILL		•
084235-01-000		SUPPORT-FLANGE, FUEL FILL BOOT		
078010-04-000	ΕA	DOOR-FUEL FILL W/JAMB - BEIGE		
KEY PART NUMBER) 1/B	WATER CENTER A DESCRIPTION		
096305-02-000		COVER-WATER CENTER, 19" X 20.7" - GALVANIZED		
099426-01-000		HATCH POWER CORD WHITE		

F-11

009426-01-000

DB1113-01-000

092481-03-B07

092357-01-01A

093668-01-02A

085730-01-000

EA HATCH POWER CORD, WHITE

KEY P.N. 082684-01-700

EA POCKET-LATCH

EA BUSHING-FLANGE, PLASTIC - WHITE

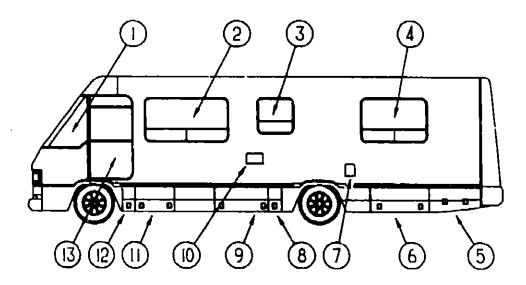
EA HINGE-COMPARTMENT DOOR, 76" - BEIGE

EA DOOR-STORAGE/BATTERY/WATER CENTER, W/LATCHES - 19.4" X 9.5

EA PADDLE LATCH-EXTERIOR DOOR, W/KEY LOCK - PLASTIC - BEIGE

F-12

WINDOW, VENT & EXTERIOR DOOR GROUP (CONTINUED) DRIVER SIDE WINDOWS & DOORS



1	091953-C4-000	EA	GLAS
2	092234-03-Y12	EA	WIND
3	092235-09-Y12	EA	WIND
4	092234-01-Y12	EA	WIND
5	092630-02-B07	EA	DOO
6	092481-04-B07	EA	DOO
7	078010-04-000	EA	DOO
В	092481-03-B07	EA	DOO
9	092481-08-B07	EA	DOO
10	103173-02-01A	EA	DOO
11	092481-04-B07	ĘΑ	DOO
12	092481-03-B07	EA	DOO
13	M97816-02-AB6	EA	D00
13	M97816-04-AB6	EA	DOO

KEY PART NUMBER

U/M DESCRIPTION

SS-CORNER VENT, DRIVER

DOW-TIPOUT, DOUBLE - W/O INSIDE FRAME - 31.5" X 60.9"

DOW-TIPOUT, W/O INSIDE FRAME - 25.5" X 25.4"

IDOW-TIPOUT, DOUBLE - W/O INSIDE FRAME - 31.5" X 60.9" DR-STORAGE/GENERATOR, W/LATCHES - 40" TAPERED - BEIGE DR-STORAGE, W/LATCHES - 19.4" X 29.5" - BEIGE

PR-FUEL FILL W/JAMB - BEIGE

DR-STORAGE/BATTERY/WATER CENTER, W/LATCHES - 19.4" X 9.5

DR-STORAGE/SEWAGE TANK, W/LATCHES - 19.4" X 43.7" - BEIGE

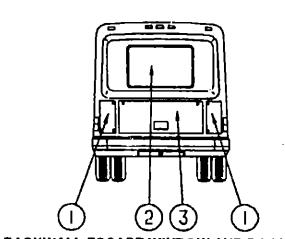
DR / JAMB - EXTERIOR SHOWER - WASHDOWN

DR-STORAGE, W/LATCHES - 19.4" X 29.5" - BEIGE

DR-STORAGE/BATTERY/WATER CENTER, W/LATCHES - 19.4" X 9.5

OR-DRIVER

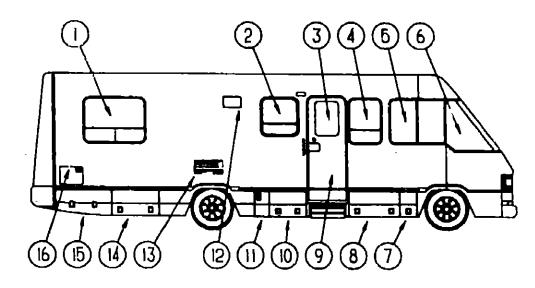
EA DOOR-DRIVER - W/ELECTRIC WINDOW & MIRROR



BACKWALL ESCAPE WINDOW AND DOORS

KEY	PART NUMBER	U/M	DESCRIPTION
1	092981-01-Y10	EA	DOOR-COMPARTMENT, W/LOCK & KEY - 15.3" X 25.6" - BEIGE
2	087985-04-Y12	EA	WINDOW-ESCAPE, W/O INSIDE FRAME - 30.2" X 46.8"
3	092982-01-Y10	EA	DOOR-SPARE TIRE, W/LOCKS - 26.8" X 41.3" - BEIGE

WINDOW, VENT & EXTERIOR DOOR GROUP (CONTINUED) PASSENGER SIDE WINDOWS & DOORS



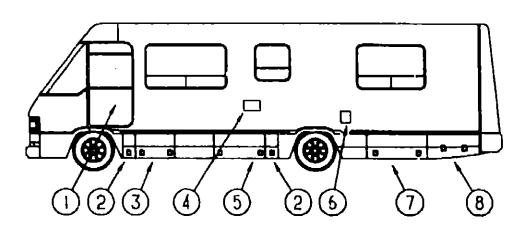
KEY	PART NUMBER	U/M	DESCRIPTION
1	092234-01-Y12	EA	WINDOW-TIPOUT, DOUBLE - W/O INSIDE FRAME - 31,5" X 60.9"
2	092235-09-Y12	EA	
3	079733-04-T03	EA	WINDOW-PICTURE, W/O INSIDE FRAME - 17" X 25"
4	092235-06-Y12	EA	
5	093703-01-Y10	EA	WINDOW-SLIDING, W/O INSIDE FRAME
6	091953-03-000	EΑ	GLASS-CORNER VENT, PASSENGER
7	092481-03-B07	EA	DOOR-STORAGE/BATTERY/WATER CENTER, W/LATCHES - 19.4" X 9.5
8	092481-07-B07	EA	
9	M01870-50-B07	EA	DOOR-ENTRY, W/JAMB AND SCREEN DOOR - B07 - CAMEO BLUE
10	092481-04-B07	EA	
11	093028-05-AB6	EA	DOOR-FURNACE VENT, 19.4" X 15.8" - BEIGE
12	09269 8 -02-02A	EA	VENT-RANGE HOOD, W/DOOR - BEIGE
13	084103-01-000	EΑ	DOOR-REFRIGERATOR, VENTED W/O JAMB - BEIGE
	084104-01-700		LOCK-MALE, FASTENER - REFRIGERATOR DOOR
	084104-01-701	EA	LOCK-FEMALE, FASTENER - REFRIGERATOR DOOR
	084104-01-000	EA	JAMB-DOOR, VENTED REFRIGERATOR - BEIGE
14	092481-04-B07	EA	DOOR-STORAGE/SEWAGE TANK, W/LATCHES - 19.4" X 29.5" - BEIGE
15	092630-01-B07	EA	DOOR-STORAGE, W/LATCHES - 40" TAPERED - BEIGE
16	052009-02-000	EA	DOOR-WATER HEATER, ATWOOD 5576-27 - BEIGE

1991 WINNEDAGO TABLE OF CONTENTS

INTRODUCTION	A 04 A 05
	A-01 - A-0
ABBREVIATIONS	A-03
ALPHABETICAL INDEX	A-04 - A-00
WCN28RT	A-07 - G-1
WCN32RQ	G-11 - L-20

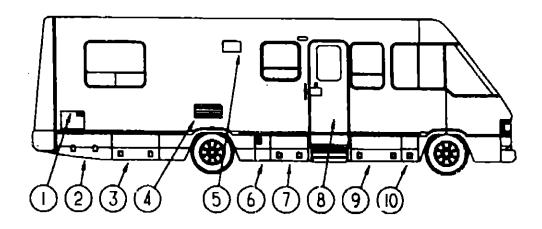
LOOR PLAN	A-07 - A-08
ACCESSORIES	A-09 - A-24
BATH	B-01 - B-04
BEDROOM	B-05 - B-08
CHASSIS	B-09 - C-06
C & PAD	C-07 - C-18
DINETTE	C-19 - C-20
DRIVERS	C-21 - C-24
ELECTRICAL	D-01 - D-08
EXTERIOR BODY	D-09 - D-18
SALLEY	D-19 - E-02
HEATING & A/C	E-03 - E-08
NTERIOR FINISH	E-09 - E-13
_ABEL	E-14 - E-22
♪	E-23
LOUNGE	E-24 - F-01
SEALANTS & FASTENERS	F-02 - F-04
WATER & SEWAGE WINDOW, VENT AND	F-05 - F-11
EXTERIOR DOOR	F-12 - G-10

WINDOW, VENT & EXTERIOR DOOR GROUP (CONTINUED) DRIVERS SIDE (LEFT SIDE)



	Y PART NUMBER		DESCRIPTION
1	M97816-04-AB6		DOOR-DRIVER, POWER - STATIONARY WINDOW
1	M97816-03-AB6	EA	DOOR-DRIVER, POWER - TIPOUT WINDOW
2	092481-03-B07	EA	DOOR-STORAGE/BATTERY/WATER CENTER, W/LATCHES - 19.4" X 9.5
	092357-01-01A	EA	
	093668-01-02A	EA	POCKET-LATCH
_	085730-09-000	EA	
3	092481-04-B07	EA	
	092357-01-01A	EA	· - · · · · · · · · · · · · · · · · · ·
	093668-01-02A	EA	
	085730-01-000	EA	KEY P.N. 082684-01-700
4	103173-02-01A	EA	DOOR / JAMB - EXTERIOR SHOWER - WASHDOWN
5	092481-08-B07	EA	DOOR-STORAGE/SEWAGE TANK, W/LATCHES - 19.4" X 43.7" - BEIGE
	099008-01-02A	EA	HATCH-COMPARTMENT, SEWER HOSE
			FROM: 00-00-00 THRU: 10-21-91
	009066-01-000	EA	HINGE-ALUMINUM, NO HOLES - 1 1/16" X 6' - UNPAINTED
			FROM: 10-22-90 THRU: 99-99-99
	074470-01-000	ĒΑ	PULL-HINGE RELEASE, PIN - RIGHT
			FROM: 10-22-90 THRU: 99-99-99
	07 44 70-0 <u>(</u> , 000	EA	PULL-HINGE RELEASE, PIN - LEFT
			FROM: 10-22-90 THRU: 99-99-99
	088270-01-000	FT	SEAL-BULB, EPDM RUBBER
			FROM: 10-22-90 THRU: 99-99-99
	093668-01-02A		POCKET-LATCH
	085730-04-000		LATCH-PADDLE, W/O KEY LOCK - PLASTIC - BEIGE
_	092357-01-01A	EA	
6		EA	
	078200-01-000		GASKET-DOOR, FUEL FILL - 3.5"OD X 2"ID
	072447-04-000		SHROUD-FUEL FILL
	093578-01-000	EA	
_	084235-01-000		SUPPORT-FLANGE, FUEL FILL BOOT
7		ΕV	
	092357-01-01A		HINGE-COMPARTMENT DOOR, 76" - BEIGE
	093660-01-02A	EA	
	085730-01-000	ĿΑ	PADDLE LATCH-EXTERIOR DOOR, W/KEY LOCK - PLASTIC - BEIGE KEY P.N. 082684-01-700
8	092630-02-307	EA	DOOR-STORAGE/GENERATOR, W/LATCHES - 40" TAPERED - BEIGE
	092610-01-02A	EA	POCKET-LATCH
	085730-04-000	EA	LATCH-PADDLE, W/O KEY LOCK - PLASTIC - BEIGE
	092357-01-01/		HINGE-COMPARTMENT DOOR, 76" - BEIGE

WINDOW, VENT & EXTERIOR DOOR GROUP (CONTINUED) PASSENGERS SIDE (RIGHT SIDE)



1991 WINNEBAGO TABLE OF CONTENTS

INTRODUCTION A-01 - A-02
ABBREVIATIONS A-03
ALPHABETICAL INDEX A-04 - A-06
WCN28RT A-07 - (i-10
WCN32RQ G-11 - 1,-20

KEY	PART NUMBER		DESCRIPTION
1	052009-02-000	EΑ	DOOR-WATER HEATER, ATWOOD 5576-27 - BEIGE
2	092630-01-B07	EA	DOOR-STORAGE, W/LATCHES - 40" TAPERED - BEIGE
	092610-01-02A	EA	POCKET-LATCH
	092357-01-01A		HINGE-COMFARTMENT DOOR, 76" - BEIGE
	085730-01-000	EA	PADDLE LATCH-COMPARTMENT DOOR, W/KEY LOCK - PLASTIC - BEIGE
			KEY# 082684-01-700
3	092481-04-B07		DOOR-STORAGE, W/LATCHES - 19.4" X 29.5" - BEIGE
	092357-01-01A		HINGE-COMPARTMENT DOOR, 76" - BEIGE
	093668-01-02A		POCKET-LATCH
	085730-09-000		LATCH-PADDLE, W/KEY LOCK - PLASTIC - BEIGE
	082684-01-700		KEY-COMPARTMENT DOOR LOCK, BH024
4	084103-01-000		DOOR-REFRIGERATOR, VENTED W/O JAMB - BEIGE
	084104-01-700		LOCK-MALE, FASTENER - REFRIGERATOR DOOR
	084104-01-701		LOCK-FEMALE, FASTENER - REFRIGERATOR DOOR
_	084104-01-000		JAMB-DOOR, VENTED REFRIGERATOR - PEIGE
5	092698-02-02A		VENT-FANGE HOOD, WIDOOR - BEIGE
6	093028-05-AB6		DOOR-FURNACE, 19.4" X 15.8" - BEIGE
	092263-01-000		PANEL-EXHAUST, FURNACE - 14" X 14.6" - GALVANIZED
	092357-01-01A		HINGE-COMPARTMENT DOOR, 76" - BEIGE
7	092481-04-B07		DOOR-STORAGE, W/LATCHES - 19.4" X 29.5" - BEIGE
	092357-01-01A	EA	HINGE-COMPARTMENT DOOR, 76" - BEIGE
	093658-01-02A		POCKET-LATCH
	085730-01-000	EA	PADDLE LATCH-EXTERIOR DOOR, W/KEY LOCK - PLASTIC - BEIGE
	1104070 50 500		KEY P.N. 082684-01-700
8	M01870-50-B07	EA	DOOR-ENTRY, W/JAMB AND SCREEN DOOR - BO7 - CAMEO BLUE
9	092481-07-B07		DOOR-LP, W/LATCHES - 19.3" X 23.4" - BEIGE
	092357-01-01A		HINGE-COMPARTMENT DOOR, 76" - BEIGE
	093668-01-02A		POCKET-LATCH
	085730-04-000		LATCH-PADDLE, W/O KEY LOCK - PLASTIC - BEIGE
10	092481-03-B07	EA	DOOR-STORAGE/BATTERY/WATER CENTER, W/LATCHES - 19.4° X 9.5
	092357-01-01A		HINGE-COMPARTMENT DOOR, 76" - BEIGE
	093668-01-02A		POCKET-LATCH
	085730-09-000	ĒĀ	LATCH-PADDILE, WIKEY LOCK - PLASTIC - BEIGE
			KEY# 082684-01-700

1991 WCN28RT	INDEX
FLOOR PLAN	A-07 - A-08
ACCESSORIES	A-09 - A-24
BATH	B-01 - B-04
BEDROOM	B-05 - B-08
CHASSIS	B-09 - C-06
C C & PAD	C-07 - C-18
DINETTE	C-19 - C-20
DRIVERS	C-21 - C-24
ELECTRICAL	D-01 - D-08
EXTERIOR BODY	D-09 - D-18
GALLEY	D-19 - E-02
HEATING & A/C	E-03 - E-08
INTERIOR FINISH	E-09 - E-13
LABEL LP	E-14 - E-22
 •	E-23
LOUNGE SEALANTS & FASTENERS	E-24 - F-01
WATER & SEWAGE	F-02 - F-04 F-05 - F-11
WINDOW, VENT AND	r.m - 1-11
EXTERIOR DOOP	F-12 - G-10

WINDOW, VENT & EXTERIOR DOOR GROUP (CONTINUED) DRIVER SIDE AND PASS SIDE BEDROOM WINDOWS

KEY PART NUMBER	U/M	DESCRIPTION
090893-07-01A	EA	FRAME-WINDOW, INSIDE - 31.4" X 60.9" - BLACK
092234-01-Y12	EA	WINDOW-TIPOUT, DOUBLE - W/O INSIDE FRAME - 31.5" X 60.9"
		STATIONARY GLASS IS NOT AVAILABLE - ORDER ENTIRE ASSEMBLY
000G39-06-16T		SCREW-SF/DR, 6-20 X 1 PPH - BLACK
000G39-08-127		SCREW-SF/DR, 8-18 X 3/4 PPH - BLACK
03\$302-01-000	EA	OPERATOR-TORQUE, TIPOUT WINDOW - LEFT
035302-02-000		OPERATOR-TORQUE, TIPOUT WINDOW - LEFT
038886-01-00 0	EA	TAPE-BUTYL, .31" X .31" X 148" LONG
068927-03-000	EA	THE THIRD PROPERTY OF THE PROP
076322-02-000	Εī	
080218-03-000		SCREEN-FIBERGLASS,12" WIDE
080914-01-000		KEY-CORNER, TIPOUT WINDOW
081377-01-700		ADHESIVE-CYANOACRYLATE, 10 GRAM TUBE
081649- 01- 000		RING-SNAP, 7/32 SHAFT DIAMETER
083227-06-000		TUBE-TORQUE, WINDOW - FRONT
080918-01-000		SPRING-TORQUE TUBE, REAR
080918-02-000		SPRING-TOFIQUE TUBE, FRONT
061427-01-000		ARM-TORQUE TUBE
083228-06-000		TUBE-TORQUE, WINDOW - REAR
080918-01-000		SPRING-TOFQUE TUBE, REAR
080918-02-000		SPRING-TORQUE TUBE, FRONT
081427-01-000		ARM-TORQUE TURE
084067-01-000		SEAL-E SHAPED, SPONGE - TIPOUT WINDOW4" X .4" - BLACK
084068-20-000		GLASS-TIPOUT, 9.2" X 20.4"
084453-01-000		WASHER060 X .50 X .135 - PLASTIC
C84453-02-000		WASHER060 X .50 X .250 - PLASTIC
084473-01-000		SEAL-RUBBIER, TIPOUT WINDOW
085315-01-000		RIVET-SHOULDER, TIPOUT WINDOW
086762-01-000		T NUT 10-32
086763-01-000		SCREW-MACH, 10 - 32 X 1/4 PTH
087561-01-000	FT	
089913-01-000		HINGE-TIPOUT WINDOW, BLACK
097578-01-000		LINKAGE-TIPOUT WINDOW
084453-01-000		WASHER-,060 X .50 X .135 - PLASTIC
084473-01-000		SEAL-RUBBER, TIPOUT WINDOW
085315-01-000	EA	
100168-01-000		CLIP-SPRING, SCREEN
100240-01-000	FT	
101290-01-01A 101289-01-01A	_	KNOB-OPERATOR, BRASS
090025-01-01A	EA	CONTRACTOR OF THE PARTY OF THE
030023-01-000	CA	EXTENSION-WINDOW CONTROL

WINDOW, VENT & EXTERIOR DOOR GROUP (CONTINUED) GALLEY WINDOW

EY PART NUMBER		DESCRIPTION
090893-02-01A	EA	FRAME-WINDOW, INSIDE - 25.3" X 25.5" - BLACK
092235-0 9 -Y12	EA	WINDOW-TIPOUT, W/O INSIDE FRAME - 25.5" X 25.4"
		STATIONARY GLASS IS WA DUE TO MAINUFACTURING TECHNIQUE
000G39-06-16T		SCREW-SF/DR, 6-20 X 1 PPH - BLACK
035302-02-000	ĘΑ	OPERATOR-TORQUE, TIPOUT WINDOW - LEFT
068927-03-000	EA	SEAL-WINDOW, RUBBER - ROUND80° DIA BLACK
076322-02-000	FT	TAPE-FOAM, DOUBLE COATED045" X 11- INC. OF 108 FT
060218-03-000	SF	SCREEN-FIBERGLASS,12" WIDE
060914-01-000		KEY-CORNER, TIPOUT WINDOW
081377-01-700	EA	ADHESIVE-CYANOACRYLATE, 10 GRAM TUBE
081649-01-000		RING-SNAP, 7/32 SHAFT DIAMETER
080918-01-000		SPRING-TORQUE TUBE, REAR
080918-02-000		SPRING-TORQUE TUBE, FRONT
081427-01-000		ARM-TORQUE TUBE
084067-01-000		SEAL-E SHAPED, SPONGE - TIPOUT WINDOW4" X .4" - BLACK
084068-15-000		GLASS-TIPOUT, 9.2" X 24.5"
084453-01-000		WASHER060 X .50 X .135 - PLASTIC
084453-02-000		WASHER060 X .50 X .250 - PLASTIC
0 844 73-01-000		SEAL-RUBBER, TIPOUT WINDOW
085315-01-700		RIVET-SHC4JLDER, TIPOUT WINDOW
086762-01-000		T NUT 10-32
0 8 6763-01-000	EA	SCREW-MACH, 10 - 32 X 1/4 PTH
087561-01-000		SPLINE-GLASS, EXTERIOR - VINYL - BLACK
089913-01-000		HINGE-TIPOUT WINDOW, BLACK
097578-01-000	EA	LINKAGE-TIPOUT WINDOW
084453-01-000	ĒA	WASHER060 X .50 X .135 - PLASTIC
084473-01-000		SEAL-RUBBER, TIPOUT WINDOW
085315-01-000	EA	RIVET-SHOULDER, TIPOUT WINDOW
100168-01-000		CLIP-SPRING, SCREEN
100240-01-000		SPLINE-SCREEN, T-SHAPED
101290-01-01A		KNOB-OPERATOR, BRASS
10128 9 -01-01A		SCREW-MACH, 8-32 X 4 - POH - BRASS
009439-06-000		EXTENSION-CRANK HANDLE, WINDOW/ROCF VENT9" - BLACK

1991 WINNEBAGO TABLE OF CONTENTS

INTRODUCTION	A-01 - A-02
ABBREVIATIONS	A-03
ALPHABETICAL INDEX	A-04 - A-06
WCN28RT	A-07 - G-10
WCN32RQ	G-11 - L-20

FLOOR PLAN ACCESSORIES BATH BEDROOM CHASSIS C C & PAD D'NETTE DRIVERS ELECTRICAL EXTERIOR BODY GALLEY HEATING & A/C	A-07 - A-08 A-09 - A-24 B-01 - B-04 B-05 - B-08 B-09 - C-06 C-07 - C-18 C-19 - C-20 C-21 - C-24 D-01 - D-08 D-09 - D-18 D-19 - E-02 E-03 - E-08
	· ·
	D-09 - D-18
	D-19 - E-02
HEATING & A/C	E-03 - E-08
INTERIOR FINISH	E-09 - E-13
LABEL	E-14 - E-22
LP	E-23
LOUNGE	E-24 - F-01
SEALANTS & FASTENERS	F-G2 - F-04
WATER & SEWAGE	F-05 - F-11
WINDOW, VENT AND	. 55 - 1 - 11
EXTERIOR DOOR	E 40 O 40
EXTENION DOOM	F-12 - G-10

BATH WINDOW

KEY PART NUMBER	U/M	DESCRIPTION
090 8 93-15-01A	EA	FRAME-WINDOW, INSIDE - 25.5" X 15.9" - BLACK
092235-10-Y12	EA	WINDOW-TIPOUT, W/O INSIDE FRAME - 15.8" X 25.5"
		STATIONARY GLASS IS N/A DUE TO MANUFACTURING TECHNIQUES
000G39-06-16T	EA	SCREW-SF/DR, 6-20 X 1 PPH - BLACK
035302-02-000	EA	OPERATOR-TORQUE, TIPOUT WINDOW - LEFT
068927-03-000		SEAL-WINDOW, RUBBER - ROUND80° DIA BLACK
080218-03-000	SF	
080914-01-000	EA	KEY-CORNER, TIPOUT WINDOW
081649-01-000	EA	RING-SNAP, 7/32 SHAFT DIAMETER
090918-01-000	EA	= · · · · · · · · · · · · · · · · · · ·
080918-02-000	EA	SPRING-TORQUE TUBE, FRONT
081427-01-000		ARM-TORQUE TUBE
084067-01-000	FT	
084068-14-000		GLASS-TIPOUT, 9" X 15"
084453-01-000		WASHER060 X .50 X .135 - PLASTIC
084453-02-000	EA	
084473-01-000	EA	, ,
085315-01-000		RIVET-SHOULDER, TIPOUT WINDOW
086762-01-000		T NUT 10-32
086763-01-000		SCREW-MACH, 10 - 32 X 1/4 PTH
089913-01-000	EA	
097578-01-000		LINKAGE-TIPOUT WINDOW
084453-01-000		WASHER060 X .50 X .135 - PLASTIC
084473-01-000		SEAL-RUBBER, TIPOUT WINDOW
085315-01-000	EA	· · · · · · · · · · · · · · · · · · ·
100168-01-000		CLIP-SPRING, SCREEN
100240-01-000	FT	
101290-01-01A	EA	· · · · · · · · · · · · · · · · · · ·
1012 8 9-01-01A		SCREW-MACHINE, 8-32 X 4 - POH - BRASS
C90025-01-000	EA	EXTENSION-WINDOW CONTROL

WINDOW, VENT & EXTERIOR DOOR GROUP (CONTINUED)

ENTRY DOOR WINDOW

KEY	PART NUMBER	U/M	DESCRIPTION	1991 WINNEBA	IGO
067609-27-000		EA	FRAME-WINDOW, INSIDE PICTURE - BLACK	TABLE OF CONT	ENTO
	079733-07-AA8	EA	WINDOW-ENTRY DOOR, 17' X 25" - FROSTED GLASS	TABLE OF CONT	ENIS
	002181-07-000	EA	GLASS-WINDOW, .182" X 16.25" X 24" - FROSTED	· · · · · · · · · · · · · · · · · · ·	
	050216-02-000		SPLINE-GLASS, EXTERIOR - VINYL19" - BLACK	INTRODUCTION	A-01 - A-02
			FROM: 00-00-00 THRU: 01-07-90	ABBREVIATIONS	A-03
	087561-01-000	FT	SEAL-GLASS, EXTERIOR - VINYL - BLACK	ALPHABETICAL INDEX	A-04 - A-06
				WCN28RT	A-07 - G-10
				WCN32RQ	G-11 - L-20
	,		CAB PASSENGERS SIDE WINDOW		
KEY	PART NUMBER	U/M	DESCRIPTION		
	093703-01-Y10	ËA	WINDOW-SLIDING, W/O INSIDE FRAME		
	000G39-06-16T	EA	SCREW-SF/DR, 6-20 X 1 PPH - BLACK		
	002328-01-000		BLOCK-WINDOW, 1/8" X 3/16" X 1"		
	002389-03-209		HOLDER-SEAL,GLASS HOLDER, - 1.16" - BLACK		
	023320-01-000		PAD-FELT, 3/8" DIAMETER - BROWN		
	041928-02-000		SEAL-EXTERIOR WINDOW, BLACK		
	042077-01-000		CHANNEL-WEATHERSTRIP, GLASS RUN - U-SHAPED - 3/16*		
	047369-01-700		LATCH KIT-WINDOW, W/SCREWS - PLASTIC - BLACK		
	050216-02-000		SPLINE-GLASS, EXTERIOR - VINYL19" - BLACK		
	057656-12-000		GLASS-STATIONARY, .19" X 30.4" X 15.7"		
	073740-01-000		SEAL-FIN, .46" PILE HEIGHT - GRAY		
	079824-01-000		SEAL-WINDOW, WEATHER - C/FOLD5"		
	081377-01-700		ADHESIVE-CYANOACRYLATE, 10 GRAM TUBE		
	081980-11-000		GLASS-SLIDER, .13" X 30.4" X 16.6"		
	084170-09-000		MULLION-SLIDER, WINDOW - BLACK -		
	092665-01-Y10		FRAME-WINDOW, INSIDE - BLACK		
	078364-01-000		HOLDER-UPPER SCREEN, EXTRUDED PLASTIC - 9.5" - BLACK		
	078365-01-000		HOLDER-LOWER SCREEN, EXTRUDED PLASTIC - 9.5" - BLACK	1991 WCN28RT	INDEX
	092538-01-Y10		FRAME-WINDOW, INSIDE	1331 1101120111	IIIOLX
	092664-01-Y10		SCREEN ASSEMBLY	EL COR EL ANI	4 07 4 00
	002292-02-000	55	SCREENING-WINDOW, 20" WIDE - CHARCOAL	FLOOR PLAN	A-07 - A-08
	000001 00 000	e c	FROM: 00-0%-00 THRU: 03-25-90	ACCESSORIES	A-09 - A-24
	002291-02-000	21	SCREENING-ROOF VENT/WINDOW, 16" - BLACK	BATH	B-01 - B-04
	002202 02 000	-	FROM: 03-26-90 THRU: 99-99-99	BEDROOM	B-05 - B-06
	002298-02-000		SPLINE-VENT/WINDOW SCREEN, 128 DIAMETER - BLACK	CHASSIS	B-09 - C-06
	079667-U2-000 079824-01-000		TAPE-PLASTIC FILM, .375 WIDE SEAL-WINDOW, WEATHER - C/FOLD5"	C C & PAD	C-07 - C-18
	079024-01-000	rı	SEAL-WINDOW, WEATHER - C/FOLD5"	DINETTE DRIVERS	C-19 - C-20
				ELECTRICAL	C-21 - C-24
				EXTERIOR BODY	D-01 - D-08
				GALLEY	D-09 - D-18
					D-19 - E-02
				HEATING & A/C	E-03 - E-08
				INTERIOR FINISH LABEL	E-09 - E-13
				LABEL LP	E-14 - E-22
					E-23
				LOUNGE	E-24 - F-01
				SEALANTS & FASTENERS	F-02 - F-04
				WATER & SEWAGE	F-05 - F-11
				WINDOW, VENT AND	E 10 C 10
				EXTERIOR DOOR	F-12 - G-10

WINDOW, VENT & EXTERIOR DOOR GROUP (CONTINUED) DINETTE WINDOW

KEY	PART NUMBER	U/M	DESCRIPTION
	090893-09-01A	EA	FRAME-WINDOW, INSIDE - 31.4" X 60.9" - BLACK
	992234-03-Y12	EA	WINDOW-TIPOUT, DOUBLE - W/O INSIDE FRAME - 31.5" X 60.9"
			STATIONARY GLASS IS NOT AVAILABLE - ORDER ENTIRE ASSEMBLY
	000G39-06-16T	EA	SCREW-SF/DR, 6-20 X 1 PPH - BLACK
	000G39-08-12T		SCREW-SF/DR, 8-18 X 3/4 PPH - BLACK
	035302-01-000		OPERATOR-TORQUE, TIPOUT WINDOW - LEFT
	035302-02-000		OPERATOR-TORQUE, TIPOUT WINDOW - LEFT
	038856-01-000		TAPE-BUTYL, .31" X .31" X 148" LONG
	068927-03-000	EA	SEAL-WINDOW, RUBBER - ROUND80" DIA BLACK
	076322-02-000	FT	TAPE-FOAM, DOUBLE COATED045" X 1"- INC. OF 108 F)
	080218-03-000	SF	SCREEN-FIBERGLASS, 12" WIDE
	080914-01-000		KEY-CORNER, TIPOUT WINDOW
	081377-01-700	EA	ADHESIVE-CYANOACRYLATE, 10 GRAM TUBE
	081649-01-000		RING-SNAP, 7/32 SHAFT DIAMETER
	083227-08-000	EA	TUBE-TORQUE, WINDOW - REAR
	080918-01-000	EΑ	SPRING-TORQUE TUBE, REAR
	080918-02-000		SPRING-TORQUE TUBE, FRONT
	081427-01-000		ARM-TORQUE TUBE
	083228-08-000	EA	TUBE-TORQUE, WINDOW - FRONT
	080918-01-000	EA	SPRING-TORQUE TUBE, REAR
	080918-02-000	EA	SPRING-TORQUE TUBE, FRONT
	081427-01-000		ARM-TORQUE TUBE
	084067-01-000	FT	SEAL-E SHAPED, SPONGE - TIPOUT WINDOW4" X .4" - BLACK
	084068-22-000	EΑ	GLASS-TIPOUT, 9.2" X 29.9"
	084453-01-000	EA	WASHER060 X .50 X .135 - PLASTIC
	084453-02-000	EA	WASHER060 X .50 X .250 - PLASTIC
	084473-01-000		SEAL-RUBBER, TIPOUT WINDOW
	085315-01-000	EA	RIVET-SHOULDER, TIPOUT WINDOW
	086762-01-000		T NUT 10-32
	086763-01-000		SCREW-MACH, 10 - 32 X 1/4 PTH
	087561-01-000	FT	
	089913-01-000	EA	
	097578-01-000		LINKAGE-TIPOUT WINDOW
	084453-01-000		WASHER060 X .50 X .135 - PLASTIC
	084473-01-000	EA	TO THE OUT THE OUT THE OUT
	085315-01-000	FΑ	
	100168-01-000		CLIP-SPRING, SCREEN
	100240-01-000	FT	·
	101290-01-01A	EA	
	101289-01-01A	ĿΑ	SCREW-MACH, 8-32 X 4 - POH - BRASS
	090025-01-000	EΑ	EXTENSION-WINDOW CONTROL

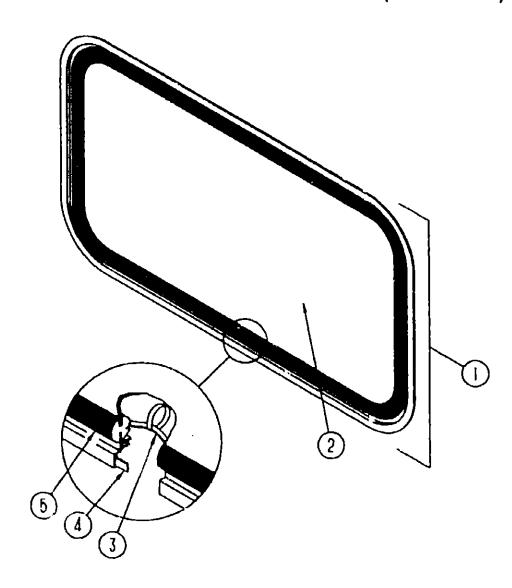
WINDOW, VENT & EXTERIOR DOOR GROUP (CONTINUED) PASSENGER SIDE LOUNGE WINDOW

KEY	PART NUMBER	U/M	DESCRIPTION
	090893-06-01A	EA	FRAME-WINDOW, INSIDE - 31.6" X 22.8" - BLACK
	092235-06-Y12	EA	WINDOW-TIPOUT, SINGLE - W/O INSIDE FRAME - 31.6" X 22.8"
	•		STATIONARY GLASS IS N/A DUE TO MANUFACTURING TECHNIQUE
	000G39-06-16T	EA	SCREW-SF/DR, 6-20 X 1 PPH - BLACK
	080218-03-000	SF	SCREEN-FIBERGLASS.12" WIDE
	100240-01-000	FT	SPLINE-SCREEN, T-SHAPED
	035302-02-000	EA	OPERATOR-TORQUE, TIPOUT WINDOW - LEFT
	068927-03-000	EA	SEAL-WINDOW, RUBBER - ROUND80" DIA BLACK
	076322-02-000	FT	TAPE-FOAM, DOUBLE COATED045" X 1"- INC. OF 108 FT
	080914-01-000	EΑ	KEY-CORNER, TIPOUT WINDOW
	081354-01-000	EA	SLEEVE-TORQUE TUBE, TIPOUT WINDOW
	081377-01-700	EA	ADHESIVE-CYANOACRYLATE, 10 GRAM TUBE
	081649-01-000	EΑ	RING-SNAP, 7/32 SHAFT DIAMETER
	083150-14-000	EA	TUBE-TORQUE, WINDOW
	080918-01-000	EA	SPRING-TORQUE TUBE, FRONT
	080918-02-000	EA	SPRING-TORQUE TUBE, FRONT
	081427-01-000		ARM-TORQUE TUBE
	084067-01-000	FT	SEAL-E SHAPED, SPONGE - TIPOUT WINDOW4" X .4" - BLACK
	084068-19-000	EA	GLASS-TIPOUT, - 9" X 22"
	084453-01-000	EA	WASHER060 X .50 X .135 - PLASTIC
	084453-02-000	EA	WASHER060 X .50 X .250 - PLASTIC
	084473-01-000	EA	SEAL-RUBBER, TIPOUT WINDOW
	085315-01-000	EA	RIVET-SHOULDER, TIPOUT WINDOW
	086762-01-000		T NUT 10-32
	086763-01-000	EA	SCREW-MACH, 10 - 32 X 1/4 PTH
	087561-01-000	FT	SPLINE-GLASS, EXTERIOR - VINYL - BLACK
	089913-01-000	EA	HINGE-TIPOUT WINDOW, BLACK
	097578-01-000		LINKAGE-TIPOUT WINDOW
	084453-01-000	EA	WASHER060 X .50 X .135 - PLASTIC
	084473-01-000		SEAL-RUBBER, TIPOUT WINDOW
	085315-01-000	EA	RIVET-SHOULDER, TIPOUT WINDOW
	100168-01-000	EA	CLIP-SPRING, SCREEN
	101290-01-01A		KNOB-OPERATOR, BRASS
	101289-01-01A	EA	SCREW-MACHINE, 8-32 X 4 - POH - BRASS
	090025-01-000	EA	EXTENSION-CONTROL, WINDOW - 2"

1991 WINNEBAGO TABLE OF CONTENTS

NTRODUCTION ABBREVIATIONS	A·O1 - A-02 A-03
ALPHABETICAL INDEX	A-04 - A-06
WCN28RT	A-07 - G-10
WCN32RQ	G-11 - L-20

FLOOR PLAN ACCESSORIES BATH EEDROOM CHASSIS C C & PAD DINETTE DRIVERS ELECTRICAL EXTERIOR BODY GALLEY HEATING & A/C INTERIOR FINISH LABEL LP LOUNGE SEALANTS & FASTENERS	A-07 - A-08 A-09 - A-24 B-01 - B-04 B-05 - B-08 B-09 - C-06 C-07 - C-18 C-19 - C-20 C-21 - C-24 D-01 - D-08 D-09 - D-18 D-19 - E-02 E-03 - E-08 E-09 - E-13 E-14 - E-22 E-23 E-24 - F-01 F-02 - F-04
-	E-24 - F-01



BACKWALL ESCAPE WINDOW

	_
(EY	PART NUMBER
	076650-04-000
	087985-04-Y12
	002282-01-000
	002285-01-000
	069640-07-000
	076337-06-000
	006199-01-000
	047731-01-000

U/M DESCRIPTION

EA FRAME-WINDOW, INSIDE - BLACK

EA WINDOW-ESCAPE, W/O INSIDE FRAME - 30.2" X 46.8"

FT WEATHER STRIP-WINDOW, RUBBER - .125" - BLACK

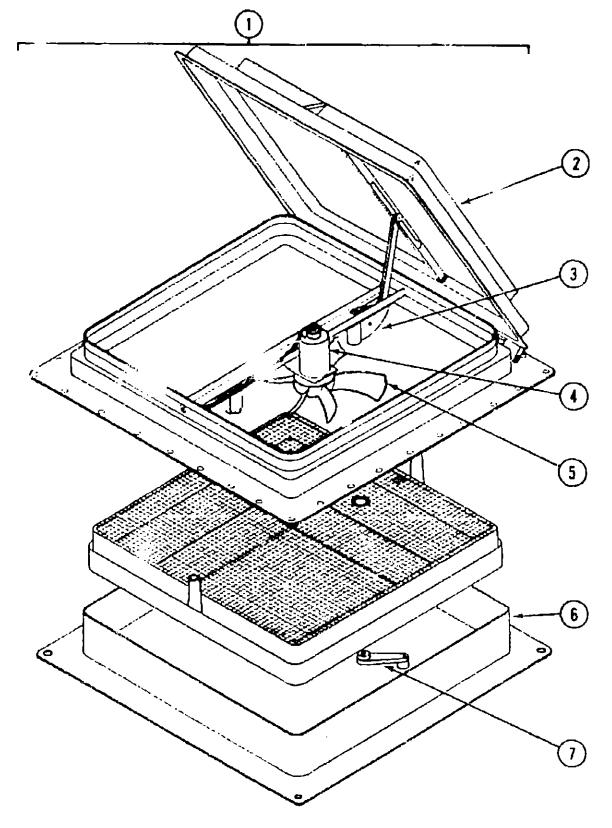
FT FILLER-WEATHER STRIP, RUBBER - BLACK

FT SEALER-RIBBON, 2" X 3/32" - INCREMENTS OF 30"

EA GLASS-ESCAPE, - 44.8" X 28"
EA LABEL-EXIT, "ESCAPE WINDOW"

EA LABEL-EMERGENCY EXIT

WINDOW, VENT & EXTERIOR DOOR GROUP (CONTINUED)



CANADIAN EXPORT

KEY 1 2 3 4 5 6 7	PART NUMBER 064469-08-000 064469-03-702 064469-03-706 048648-01-000 048649-01-000 064469-03-705 009439-01-000	EA EA EA EA EA	DESCRIPTION VENT-ROOF, POWERED - 14" X 14" - 12V - CANADIAN LID-VENT WHITE LIFT MECHANISM MOTOR-ROOF VENT, 1/8 SHAFT - 12V FAN-ROOF VENT, 6 BLADE? - 6" GARNISH, VENT 2.5 IN. WIDT: CRANK HANDLE-ROOF VENT:
7	009439-01-000		CRANK HANDLE-ROOF VEN

1991 WINNEBAGO TABLE OF CONTENTS

INTRODUCTION	A-01 - A-02
ABBREVIATIONS	A-03
ALPHABETICAL INDEX	A-04 - A-06
WCN28RT	A-07 - G-10
WCN32RQ	G-11 - L-20

FLOOR PLAN	A-07 - A-08
ACCESSORIES	A-09 - A-24
BATH	B-01 - B-04
BEDROOM	B 05 - D 08
CH AS SIS	B-09 - C-06
C C & PAD	C-07 - C-18
DINETTE	C-19 - C-20
DRIVERS	C-21 - C-24
ELECTRICAL	D-01 - D-08
EXTERIOR BODY	D-09 - D-18
GALLEY	D-19 - E-02
HEATING & NC	E-03 - E-08
INTERIOR FINISH	E-09 · E-13
LABEL	E-14 - E-22
Ĺ	E-23
LOUNGE	E-24 - F-0
SEALANTS & FASTENERS	F-02 - F-04
WATER & SEWAGE	F-05 - F-11
WINDOW, VENT AND	
EXTERIOR DOOR	[€] -12 - G-10

PASSENGER SLIDING WINDOW

EY PART NUMBER	13/ M	DESCRIPTION
082057-02-U04	EΛ	WINDOW-DRIVERS, SLANTED SLIDER WIO INSIDE FRAME
082056-02 AB1	EA	FRAME-WINDOW, INSIDE DRIVERS WISCREEN - BEIGE
082057-01-U04	EΛ	WINDOW-PASSENGER, SLANTED SLIDER WIO INSIDE FRAME
002056-01-AB1	EA	FRAME-WINDOW, INSIDE PASSENGER W/SCREEN - BLACK
000G39 D6-16T	EΑ	SCI CW-SF/DR, 6-20 X 1, PPH - BLACK
002328-01-000	EA	BLOCK-WINDOW, 1/8" X 3/16" X 1"
002389-03-203	EΑ	HOLDER-GLASS, EXTERIOR VERTICAL - 27.125"
050216- 02-00 0	FŢ	SPLINE-EXTERIOR GLASS, VINYL19" - BLACK
057656 -03 ⊎00	EA	GLASS-WINDOW, STATIONARY19" X 28.11" X 27"
073740-01-000	FT	SEAL-FIN, 46" PILE HEIGHT - GRAY
081980-06-000	EA	GL/ISS-WINDOW, SLIDER19" X 28.11" X 14.88"
082466-D1-000	EA	FRAME-WINDOW, PASSENGER SLANTED SLIDER - BLACK
084170-07-000	EA	MULLION-WINDOW, INTERIOR VERTICAL - 27.46" - BLACK
078364-01-000	EA	HOLDER-UPPER SCREEN, EXTRUDED PLASTIC - 9.5" - BLACK
0783 65- 01-000	EΑ	HOLDER-LOWER SCREEN, EXTRUDED PLASTIC - 9.5" - BLACK
079574-01 <i>-</i> T03	EA	SCREEN-WINDOW, PASSENGER SLANTED SLIDER
079667-02-000	FT	[APE-PLASTIC FILM, .375 WIDE
079824-01-000	FT	SEAL-WINDOW, WEATHER - C/FOLD5*

POWERED ROOF VENT

VEV DARTANIABED	11/44	Propertion
KEY PART NUMBER	U/M	DESCRIPTION
090393-01-Y12	EA	VENT-ROOF, POWERED W/O SCREEN
002825-01-000	EA	WEATHER STRIP-ROOF VENT, GRAY
008195-01-000	EA	SWITCH-ROOF VENT, PUSH BUTTON, 12V
008386-01-000	EA	GROMMET-SNAP, 3/8"
009440-01-000	EΛ	GEAR/ARM-VENT COVER, LIFT
015911-01 -00 ე	EA	TRACK-LIFT ARM, SLIDE - ROOF VENT
048 648-01-000	EΑ	MOTOR-ROOF VENT, 1/8 SHAFT - 12V
04864 9-01 -000		
055218-01-000	EA	COVER-ROOF VENT
061603-01-000	EA	GROMMET-SNAP, 3/16 ID - 3/8 HOLE - PLASTIC - BLACK
052639-01-200		HINGE-EXTRUSION, ROOF VENT 7"
0526 39 -01-001	EA	HINGE-VENT COVER, 192*
078785-01-Y12	EA	SCREEN-ROOF VENT, POWERED
002291-02-000	SF	SCREENING-ROOF VENT/WINDOW, 16" - BLACK
002298-02-000	FT	SPLINE-VENT/WINDOW SCREEN, .128 DIAMETER - BLACK
009439-01-000		CRANK HANDLE-ROOF VENT
009439 -03-000	EA	EXTENSION-CRANK HANDLE, ROOF VENT9"
009439-05-000	EA	KNOB-CRANK, WINDOW AND ROOF VENT - BLACK
009439-07-000	EA	

WINDOW, VENT & EXTERIOR DOOR GROUP (CONTINUED)

NON POWERED ROOF VEHT

KEY PART NUMBER	U/M	DESCRIPTION
090392-01-Y12	EA	VENT-ROOF, NON POWERED
002825-01-000	EA	WEATHER STRIP-ROOF VENT, GRAY
009440-01-000	EΑ	GEAR/ARM-VENT COVER, LIFT
015911-01-000	EΑ	TRACK-LIFT ARM, SLIDE - ROOF VENT
055218-01-000	E۸	COVER-ROOF VENT
052639-01-001	EΑ	HINGE-VENT COVER, 192*
009139-01-000	E۸	CRANK HANDLE-ROOF VENT
009439-03-000	E٨	EXTENSION-CHANK HANDLE, ROOF VENT - ,9"
078786-01•Y12	EΑ	SCREEN-ROOF VENT, NON POWERED
002291-02-000	SF	SCREENING-ROOF VENT/MINDOW, 16" - BLACK
002298-02-000	FI	SPLINE-VENT/WINDOW SCREEN, .128 DIAMETER - BLACK
		ROOF VENTS
KEY PART NULMER	U/M	DESCRIPTION

KEY PAHI NUMBEH	U/M	DESCRIPTION
083558-01-000	EΑ	VENT-PLUMBING PIPE ROOF, W/COYER - BEIGE
0 5/45 73-01-000	EΑ	COVER-ROOF VENT, NORCOLD REFRIGERATOR - BEIGE
064973-04-000		BASE-ROOF VENT, NORCOLD REFRIGERATOR - BLACK

SIDEY ALL VEHT

WET LAUTHOMOEL	D/M DESCRIPTION
092698-02-02A	EA VENT-RANGE HOOD, WIDOOR - BEIGE

TABLE OF CONTENTS

INTRODUCTION	A-01
ABBREVIATIONS	A-02
ALPHABETICAL INDEX	A-02 - A-04
WCN28RT	A-05 - G-10
WCN32RO	G-11 - 1-20

1991 WCN28RT INDEX

FLOOR PLAN	A-07 - A-08
ACCESSORIES	A-09 - A-24
BATH	B-01 - B-04
BEDROOM	B-05 - B-08
CHASSIS	B-09 - C-06
C C & PAD	C-07 - C-18
DINETTE	C-19 - C-20
DRIVERS	C-21 - C-24
BLECTRICAL	D-01 - D-06
EXTERIOR BODY	D-09 - D-18
GALLEY	D-03 - D-18
HEATING & AC	E-03 - E-08
INTERIOR FINISH	E-09 - E-13
LAREL	
IP	E-14- E-22
_	E-23
LOUNGE	E-24 - F-01
SEALANTS & FASTENERS	F-02 - F-04
WATER & SEWAGE	F-05 - F-11
WINDOW, VENTAND	
EXTERIOR DOOR	F-12 - G-10

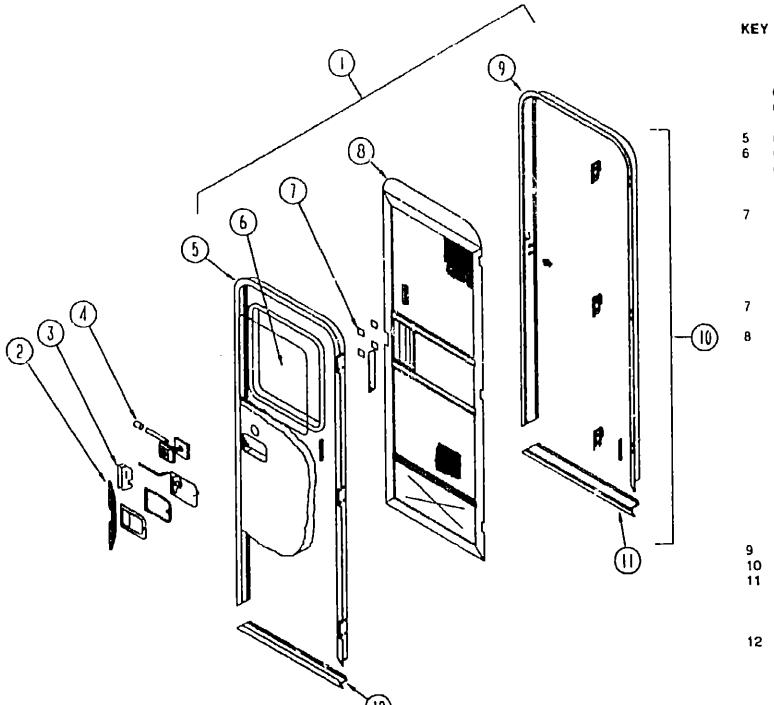
C-01

WINDOW, VENT & EXTERIOR DOOR GROUP (CONTINUED)

ENTRANCE DOOR

1991 WINNEBAGO TABLE OF CONTENTS

INTRODUCTION	A-01 - A-02
ABBREVIATIONS	A-03
ALPHABETICAL INDEX	A-04 - A-06
WCN2BRT	A-07 - G-10
WCN32BO	G-11 - L-20



	039800-03-000	FT	1
	039979-04-000		C
	102524-01-000	EΛ	E
	095276-01-02A	EA	F
	079733-04-103	EΛ	١
	067609-27-000	EA	F
	002181-06-000	EA	(
	087561-01-000	FT	5
	058025-02-000	EA	(
	063729-04-000	EA	F
	072893-01-000	EA	ţ
	075671-01-000	FT	
	075673-01-000	FT	
	075908-01-000	EA	5
	009018-01-000	EΛ	(
	009016-01-000	EA	(
	079012-01-U01	EA	1
	002293-02-000	SF	•
	002294-01-000	FT.	
	002748-01-000	EA	1
	016454-01-000	EA	Į
	001014-01-013	EA	
	050712-05-000	EA	1
	078552-03-000	EA	
	001014-01-016	EA	
	078595-01-000	EA	
	078777-01-000	EA	
	079086-02-000	EA	
	079087-02-000	EA	
	100412-01-000 095278-01-01A	EA EA	
_		EA EA	
0	095277-02-02A 051049-01-000	EA EA	
٠	079207-01-000	EA EA	
	097724-01-01A	EA	
	097724-01-01A	EA	
2	089748-02-000	EA	
~	090340-01-000	FT	
	091968-03-000	FT	
	100128-02-000	FŤ	
	093966-01-01A	EA	
	044582-01-000	EA	
	100312-01-000	EA	
	.56512 51 666		

U/M	DESCRIPTION
	DEADBOLT-ENTRY DOOR, BLACK
	KEY ONLY-BLANK
EA	BOLT-SECURITY, 4.12" BACKSET
	TUBING-POLYBUTYLENE, 3/8" OD
EA	COVER-INTERIOR LATCH, W/TRIP ARM - RIGHT - BLACK
EΛ	BUMPER-RUBBER, FLAT - BLACK
EA	FRAME ENTRY DOOR, W/O BOTTOM - BEIGE
EΛ	WINDOW-PICTURE, W/O INSIDE FRAME + 17" X 25"
	FRAME-WINDOW, INSIDE PICTURE - BLACK
	GLASS-PICTURE WINDOW, .115' X 16.25" X24"
	SPLINE-GLASS, EXTERIOR - VINYL - BLACK
	CLIP-ROLLER LATCH CATCH
	RIVNUT, 10-32 UNF010080
	NUTSERT-M5 X 0, 8
	SEAL-SPONGE, LAZY T SHAPE - WEATHERSTRIP ON ENTRY DOOR
	SEAL-PILE, ADHESIVE BACK - GRAY
	SCREW-MACH-10-32X.56PTH(SEMS
	CATCH-SCREEN DOOR HOLLER CATCH-ELBOW, SPRING LOADED - SCREEN DOOR CATCH
	DOOR-SCREEN
	SCREENING-WINDOW/DOOR, 26" - CHARC'DAL
	SPLINE-SCREENING, .135" X .138" - BLACK
	CORNER KEY-DOOR
	INSERT-SCREEN DOOR, CENTER - LEATHER GRAIN ALUMINUM - BEIG
	INSERT-CENTER, .024" X 10.25" X 16.31" - UNPAINTED ALUMINUM
	HANDLE-SCREEN DOOR, UNPAINTED
EA	KICK PANEL-SCREEN DOOR, LOWER INSERT - UNPAINTED
EA	ALUMINUM-LEATHER GRAIN, 10.3" X 29.69" - UNFINISHED
EA	TOP PLATE-SCREEN DOOR, CURVED TOP - 4.7" X 25.35"
	CHANNEL-SLIDE, SCREEN DOOR CENTER SLIDER COVER
	SLIDER-SCREEN DOOR, OFF WHITE
	STRIKE-SLIDER, W/LIP FOR ELBOW CATCH - 1.5" X 8.6"OFF WHITE
	CATCH-SCREEN DOOR
	JAMB-DOOR, ENTRANCE - UNPAINTED
EA	JAMB-ENTRY DOOR, W/BOTTOM & ROLLER CATCH STRIKER - BEIGE
	JAMB BOTTOM-ENTRY DOOR, PEIGE
	STRIKER-ROLLER CATCH, WELDED TO DOOR JAMB - 4" X 1,15"
	HINGE-ENTRY DOOR, BEIGE HINGE-ENTRY DOOR, UNPAINTED
	FRAME-BOTTOM ENTRY DOOR, BEIGE
	SEAL-FOAM, CLOSED CELL - 1/4" X 1/2" X 50"
	TAPE-ADHESIVE, .04" X 1" WIDE
	SEAL-PILE, ADHESIVE BACK - SCREEN DOOR - GRAY
	GARNISH-RADIUS, ENTRANCE DOOR - ALUMINUM - BEIGE
	CAP-DRIP, ENTRY DOOR, ALUMINUM, BEIGE
EA	

1991 WCN28RT INDEX

FLOOR PLAN	A-07 - A-08
ACCESSORIES	A-09 - A-24
BATH	B-01 - B-04
BEDROOM	B-05 - B-06
CHASSIS	B-09 - C-06
C C & PAD	C-07 - C-18
DINETTE	C-19 - C-20
DRIVERS	C-21 - C-24
ELECTRICAL	D-01 - D-00
EXTERIOR BODY	D-09 - D-10
GALLEY	D-19 - E-02
HEATING & A/C	E-03 - E-04
INTERIOR FINISH	E-09 - E-10
LABEL	E-14 - E-2
LP	E-2:
LOUNGE	E-24 - F-0
SEALANTS & FASTENERS	F-02 - F-0-
WATER & SEWAGE	F-05 - F-1
WINDOW, VENT AND	
EXTERIOR DOOR	F-12 - G-1

ENTRANCE DOOR

KEY	PART NUMBER	UM	DESCRIPTION
1	M01870-50-B07	EA	DOOR-ENTRY, W/JAMB AND SCREEN DOOR - B07 - CAMEO BLUE
	076054-D5-001	EA.	SHEET-FIBERGLASS, 4' X 8' - BEIGE - FILON
	088272-78-000	SF	PANELING-DECORATIVE - 4' X 7' - INCREMENTS OF 28 SF
	000G11-08-12R		SCREW, 8-18 X 3/4 PPH - BEIGE
	000G39-08-08R	EA	SCREW-SF/DR-8-18X1/2 PPH
	000G53-04-06B	EA	SCREW-MACH-1/4-20X3/8 PPH 2N
	000G54-04-20B	EA	SCREW-1/4-20X11/4 PTH TYP 23
2	098173-01-01A	EA	STIFFENER-ENTRY DOOR, SUPPORTS LATCH/STRIKE AREA - BEIGE
2	098173-01-04A	EA	STIFFENER-ENTRY DOOR, SUPPORTS LATCH/STRIKE AREA - MILL
3	045017-10-000		LATCH-PADDLE, MECHANISM W/LOCK CYLINDER & KEY - BLACK
			FROM: 00-00-00 THRU: 09-02-90
	045017-11-700	EA	MASTER KEY, F SERIES
	045017-11-701	EA	KEY BLANK, F1 SERIES
	039539-01-000	EA	STRIKE-ENTRANCE DOOR LOCK
	039540-01-000	EA	LATCH MECHANISM-HOOK, ENTRY DOOR - INTERIOR
	039540-01-701		KEY-MASTER-ATWOOD-DOOR-LOCK
	039715-01-000	EA	NUT-SERT, 1/4" DIAMETER - 20 THREADS
4	039964-01-000		CAP-ROUND DEADBOLT, VINYL - ,28" ID X .62" LONG - BLACK
	040944-01-000		LABEL-ENTRANCE DOOR, "OPEN"

DRIVERS DOOR & COMPONENTS

KEY	PART NUMBER	U/M	DESCRIPTION
	M97816-02-AB6	EA	DOOR-DRIVER
	M97816-03-AB6	EΑ	DOOR-DRIVER, POWER - TIPOUT WINDOW
	M97816-04-AB6	EΑ	DOOR-DRIVER, POY/ER - STATIONARY WINDOW
	097278-01-AB6	EA	JAMB-DOOR
	077517-51-000	EA	FIBERGLASS-SHEET, 29.7" X 27.9" - BEIGE - FLAT
	092753 01 Y10	EΛ	FRAME ASM-WINDOW,OUTER
	089454-02-000		CHANNEL-GLASS RUN, TOP - BLACK
	092445-02-000		GLASS-DOOR, ROLL UP - 27.5" X 26.3"
	082472 03 000		CHANNEL-GLASS RETAINER
	097207-01-02A		HINGE-CONTINUOUS, BEIGE
	092752 01 Y10		FRAME ASM-WINDOW, INNER
	092970-01-000		GLASS-TIPOUT, 4.5" X 27.9"
	092997-01-000		GLASS-STATIONARY, POWER WINDOW - 4.6" X 28"
	092632 02 Y10		FRAME ASM-WINDOW,TIPOUT
	092752-01-Y10		FRAME-WINDOW, TIPOUT - INNER - 23.6" X 28"
	000D39-04-00B		NUT-HEX, SER FLG LK 1/4 - 20 ZN
	000E13-11-00B		WASHER-FL, 3/16" WIDE ZN
	063729-01-000		RIVNUT, 1/4 X 20 UNC030-,125
	064219-01-000		RETAINER-CHECK STRAP, DRIVER DOOR
	068927-03-000		SEAL-WINDOW, RUBBER - ROUND80" DIA BLACK
	068938-03-000	EA	· · · · · · · · · · · · · · · · · · ·
	075671-01-000	FT	
	081908-01-000		SCREW-MACH 6-32X.62 W/NYLOCK
	081910-02-000		CHANNEL-WINDOW, SLIDING
	081912-01-000		WEATHERSTRIP-RIGID, BLACK
	081912-02-000		WEATHERSTRIP-RIGID
	064067-01-000	FT	
	088473-06-000		HOUSING-PIN, 4 POSITION
	090340-01-000	FT	,
	091255-02-000	FT	· - · · - · · - · · · - · · · · ·
	091968-03-000		TAPE-ADHESIVE, .04" X 1" WIDE
	093144-01-000		CONDUIT-WIRE, GM# 15592046
	095954-01-Y12		SCREEN-SINGLE TIPOUT, 1 RADIUS CORNER - 6" X 29.2"
	096809-01-000		BRACKET-DEADBOLT
	097367-01-000		BRACKET-SUPPORT, DOOR LOCK
	098030-01-000		STRAP-CHECK, DRIVER DOOR - BLACK
	100028-01-000 092628 01 01A		TAPE-ADHESIVE, FOAM75° X 216'
	103413 01 01A		MULLION-DOOR/WINDOW BLACK
	IUS# IS UT UTA	EA	GARNISH-DRIVERS DOOR O/W
			FROM 901126 THRU 999999

WINDOW, VENT & EXTERIOR DOOR GROUP (CONTINUED)

EA GLASS-MIRROR, HEATED CONVEX - DRIVER SIDE

EA GLASS-MIRROR, HEATED FLAT - DRIVER SIDE EA SPRING-COMPRESSION, .44" LONG X .36"OD

DRIVERS DOOR & COMPONENTS CONT

		DRIVERS DOOR & COMPONENTS CON'T		
KEY PART NUMBER	U/M	DESCRIPTION	1991 WINNEBA	G O
097875-01-01A	EA	THRESHOLD-CAB DOOR - 26.5*- BLACK	TABLE OF CONT	ENTS
092893 02 01A		LINER-STEP DOX,BLACK PLASTIC		
103392 02 000		REGULATOR ASM-PWR WDO.91N	INTRODUCTION	A-01 - A-02
			ABBREVIATIONS	A-03
093634-01-000		REGULATOR-WINDOW, DRIVER	ALPHABETICAL INDEX	A-04 - A-06
092996-01-000		REGULATOR-POWER WINDOW	WCN28RT	A-07 - G-10
092996-01-710		MOTOR-POWER WINDOW, DRIVER DOOR	WCN32RQ	G-11 - L-20
081911-01-000		TAPE-GLASS SETTING, 1/16" X 1.5"		
092928-01-000		ROD-LOCK, INSIDE OF DOOR		
092928-04-000 092928-03-000		ROD-LOCK, INSIDE OF DOOR		
092927-05-000		ROD-RELEASE, INSIDE OF DOOR CLIP - ROD END RIGHT LATCH-DRIVER'S DOOR		
092927-06-000		CLIP - ROD END LEFT LATCH-CHIVEN'S DOOR		
102235-01-01A		LATCH-OUTSIDE, DAIVER DOOR - BLACK		
,02203 01 0171	٥,	FROM: 06-25-90 THRU: 99-99-99		
092927 01 000	FA	LATCH-DRIVER'S DOOR OUTSIDE		
		FROM 000000 THRU 900624		
092927 04 000	EΑ	LATCH-DRIVER'S DOOR, LATCH		
045017-11-700		MASTER KEY, FSERIES		
045017-11-701		KEY BLANK, F1 SERIES		
093223-01-700		KEY-BLANK		
M9774B-01-01A	EA	PANEL-DOOR, INTERIOR - PLASTIC - BEIGE		
M97748 01 01A		PANEL-DOOR, INTERIOR, LT FAWN		
081903-02-000		SHAFT-MOUNTING, KNOB		
081905-02-000		KNOB-SLIDE BOLT, BLACK		
081906-02-000		BOLT-SLIDE		
092927-02-000		LATCH-DRIVER DOOR, INSIDE		
		FROM: 00-00-00 THRU: 06-24-90		
092927-04-000	EA	LATCH-DRIVER DOOR, MECHANISM	1991 WCN28RT I	NDEY
094575-01-000		CRANK-HAND, GLASS LIFT	1991 WCMZONI I	NDEX
088246-01-000		SWITCH-REMOTE, MIRROR	ELCOD DI ANI	4.07.4.00
087695-01-000		SWITCH: HEATER, MIRROR	FLOOR PLAN ACCESSORIES	A-07 - A-08
061400-C4-000	EA	STRAP-ASSIST, 12" - BLACK W/WOODGRAIN SCREW COVERS	BATH	A-09 - A-24 B-01 - B-04
102237-01-01A		LATCH-DRIVER DOOR, INSIDE - BLACK	BEDROOM	B-05 - B-06
		FROM: 06-25-90 THRU: 95-99-99	CHASSIS	B-09 - C-06
092927 02 000	EA	LATCH-DRIVER'S DOOR, INSIDE	C C & PAD	C-07 - C-18
		FROM: 00-00-00 THRU: 90-06-24	DINETTE	C-19 - C-20
093132-01-000		SWITCH-POWER WINDOW	DRIVERS	C-21 - C-24
077000-01-000		SOCKET ASM-W/8" PIGTAIL LEADS	ELECTRICAL	D-01 - D-06
077026-01-000		LENS-COURTESY LIGHT, CLEAR	EXTERIOR BODY	D-09 - D-18
079370-04-000		COVER-SCREW, WINDOW - VINYL - BLACK	GALLEY	D-19 - E-02
080734-02-000		CLIP-WIRE, NYLON	HEATING & A/C	E-03 · E-08
081243-02-000		CLIP-SCREEN, PLASTIC - BLACK	INTERIOR FINISH	E-09 - E-13
035302 01 000 089913 01 000		OPERATOR-SLANT-TORQUE RT	LABEL	E-14 · E-22
092628 01 U1A		HINGE-TIPOUT WDO,BLACK	LP	F-23
092632 02 Y10		MULLION-DOOR/WINDOW BLACK FRAME ASM-WINDOW,TIPOUT	LOUNGE	E-24 - F-01
095889 02 000		BRACKET-TORQUE TUBE/OPER	SEALANTS & FASTENERS	
095954 01 Y12		SCREEN ASM-SINGLE TIPOUT	WATER & SEWAGE	F-05 - F-11
086259-04-000		MIRROR-REMOTE HEAT, W/ARM & MIRRORS - PRE-WIRED - PASSENGER	WINDOW, VENT AND EXTERIOR DOOR	E 10 0 10
		· BRIDEN AND CONTROL OF A CONTROL OF A BRIDEN A BRIDEN - PHE WIND - C. PANNEROLD		F-12 - G-10
<u> </u>				
086259-04-700 086259-04-701	EA	GLASS ONLY CONVEX HEATED RH		
086259-04-700 086259-04-701 086259-05-00≎	EA EA			

U86259-05-700

086259-05-701

086284-01-000

	DRIVE	FI DOOR W/POWERED WINDOW AND MIRROR OPTION L28P
KEY PART NUMBER	U/M	DESCRIPTION
M97816-03-AB6		DOOR-DRIVER, POWER - TIPOUT WINDOW
M97748-01-01A		PANEL-DOOR, INTERIOR - PLASTIC - BEIGE
000G11-07-08B		SCREW, 7-19 X 1/2 PPH - ZN
097308-01-01A		COVER-MAP POCKET, BEIGE
000D39-04-00B 000E13-11-00B		NUT-HEX, SER FLG LK 1/4 - 20 ZN WASHER-FL, 3/16" WIDE ZN
000G11-10-12D		SCREW, 10-16 X 3/4 PPH - BLACK
000G19-10-08B		SCREW-MACH, 10-32 X 1/2 PPH ZN
000G39-08-06B	ĒÀ	SCREW-SF/DR, 8-18 X 3/8 PPH ZN
000G39-10-12D		SCREW-SF/DR, 10-16 X 3/4 PPH - BLACK
000G50-04-12B	EA	SCREW-MACH, 1/4-20 X 3/4 PPH ZN
000G54-04-20B		SCREW-1/4-20X11/4 PTH TYP 23
061400-04-000 063729-01-000		STRAP-ASSIST, 12" - BLACK WWOODGRAIN SCREW COVERS
064219-01-000		RIVNUT, 1/4 X 20 UNC030125 RETAINER-CHECK STRAP, DRIVER DOOR
068927-03-000		SEAL-WINDOW, RUBBER - ROUND80° DIA BLACK
068938-03-000		BEARING .: 38*ID, SNAP IN
075671-01-000		SEAL-SPONGE, LAZY T SHAPE - WEATHERSTRIP ON ENTRY DOOR
100028-01-000	FT	TAPE-ADHESIVE, FOAM75° X 216'
077000-01-000		SOCKET ASM-W/8" PIGTAIL LEADS
077026-01-000		LENS-COURTESY LIGHT, CLEAR
079370-04-000		COVER-SCREW, WINDOW - VINYL - BLACK
080734-02-000 081903-02-000		CLIP-WIRE, NYLON
081905-02-000		SHAFT-MOUNTING, KNOB KNOB-SLIDE BOLT, BLACK
081906-02-000		BOLT-SLIDE
081908-01-000		SCREW-MACH 6-32X.62 W/NYLOCK
081910-02-000		CHANNEL-WINDOW, SLIDING
081911-01-000	FT	TAPE-GLASS SETTING, 1/16" X 1.5"
081912-02-000		WEATHERSTRIP-RIGID
084067-01-000	FT	SEAL-E SHAPED, SPONGE - TIPOUT WINDOW4" X .4" - BLACK
086284-01-000 087695-01-000	EA	SPRING-COMPRESSION, .44" LONG X .36"OD
088246-01-000		SWITCH-HEATER, MIRROR SWITCH-REMOTE, MIRROR
069454-02-000		CHANNEL-GLASS RUN, TOP - BLACK
090340-01-000		SEAL-FOAM, CLOSED CELL - 1/4" X 1/2" X 50"
091255-02-000	FT	SEAL-ADHESIVE BACKED FOAM, 1.5" X .18"
091968-03-000	FT	TAPE-ADHESIVE, .04" X 1" WIDE
092446-02-000		GLASS-DOOR, ROLL UP - 27.5" X 26.3"
092752-01-Y10 000G39-08-08B		FRAME-WINDOW, TIPOUT - INNER - 23.6" X 28"
081912-01-000	EA	SCREW-SF/DR, 8-18 X 1/2 PPH ZN WEATHERSTRIP-RIGID, BLACK
092845-01-000	FA	WIRE ASSEMBLY-DRIVER DOOR CONTROL PANEL
088473-08-000	EA	HOUSING-PIN, 4 POSITION
093144-01-000		CONDUIT-WIRE, GM# 15592046
092927-01-000		LATCH-DRIVER DOOR, OUTER
		FPOM: 00-00-00 THRU: 06-24-90
092927-01-706		LOCK-LEVER, BLACK
092927-01-701 092927-01-702		LOCK-LEVEL, CHROME
083223-01-702		CYLINDER·KEY, W/KEY KEY-BLANK
102235-01-01A		LATCH-OUTSIDE, DRIVER DOOR - BLACK
102200 01 01.71		FROM: 06-25-90 THRU: 99-99-99
045017-11-700	EA	MASTER KEY, F SERIES
045017-11-701		KEY BLANK, F1 SERIES
092927-02-000	EA	LATCH-DRIVER DOOR, INSIDE
100007.04.04.1		FROM: 00-00-00 THRU: 06-24-90
102237-01-01A	EA	LATCH-INSIDE, DRIVER DOOR - BLACK
092927-04-000	EA	FROM: 06-25-90 THRU: 99-99-99 LATCH-DRIVER DOOR, MECHANISM
092927-05-000		LATCH-DRIVER DOOR, MECHANISM LATCH-DRIVER DOOR, ROD END - RH
092927-06-000		LATCH-DRIVER DOOR, ROD END - LEFT
092928-01-000		ROD-LOCK, INSIDE OF DOOR
092928-03-000	EA	ROD-RELEASE, INSIDE OF DOOR
092928-04-000	EA	ROT-LOCK, INSIDE OF DOOR
092970-01-000		GLASS-TIPOUT, 4.5° X 27.9°
091996-01-000		REGULATOR-POWER WINDOW
052996-01-710	EA	MOTOR-POWER WINDOW, DRIVER DOOR

WINDOW, VEMT & EXTERIOR DOOR GROUP (CONTINUED)

DRIVER DOOR W/POWERED WINDOW AND MIRROR OPTION L28P

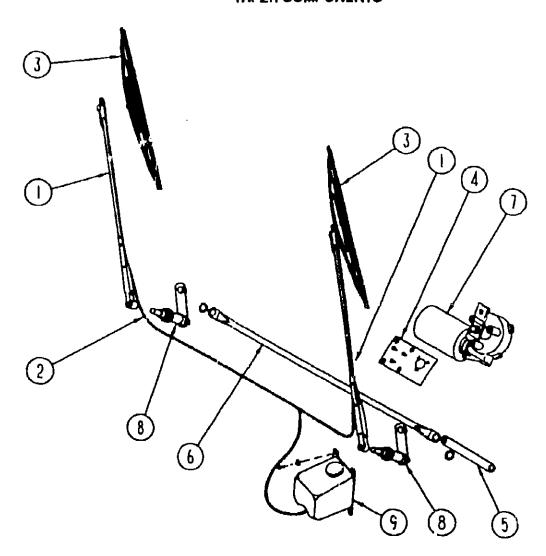
KEY PART NUMBER	U/M	DESCRIPTION
093132-01-000	EΛ	SWITCH-POWER WINDOW
095954-01-Y12	EA	SCREEN-SINGLE TIPOUT, 1 RADIUS CORNER - 6" X 29.2"
096809-01-000		BRACKET-DEADBOLT
0 9 7207-01-02A	EA	HINGE-CONTINUOUS, BEIGE
097278-01-AB6	EA	JAMB-DOOR
055278-01-001	FT	TUBING-STEEL, .75" X 1.5" X 288"
097367-01-000	EA	BRACKET-SUPPORT, DOOR LOCK
077517-51-000		FIBERGLASS-SHEET, 29.7" X 27.9" - BEIGE - FLAT
098030-01-000	EA	STRAP-CHECK, DHIVER DOOR - BLACK
086259-04-000	EA	MIRROR-REMOTE HEAT, WIARM & MIRRORS - PRE-WIFIED - PASSENGER
086259-04-700	EA	GLASS ONLY CONVEX HEATED RH
086259-04-701	EA	GLASS ONLY FLAT HEATED RH
086259-05-000	EA	MIRROR-REMOTE HEAT, WIARM & MIRRORS - PRE-WIRED - DRIVER
086259-05-700	EA	GLASS ONLY CONVEX HEATED LH

1991 WINNEBAGO TABLE OF CONTENTS

INTRODUCTION	A-01 - A-02
ABBREVIATIONS	A-03
ALPHABETICAL INDEX	A-04 - A-06
WCN28RT	A-07 - G-10
WCN32RQ	G-11 - L-20

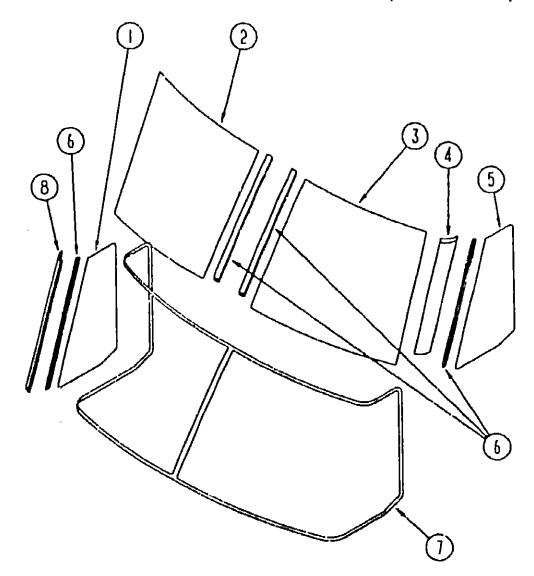
EL COD DI ANI	4.02 . 4.00
FLOOR PLAN	A-07 - A-08
ACCESSORIES	A-09 - A-24
BATH	B-01 - B-04
BEDROOM	B-05 - B-08
CHASSIS	B-09 - C-06
C C & PAD	C-07 - C-18
DINETTE	C-19 - C-20
DRIVERS	C-21 - C-24
ELECTRICAL	D-01 - D-08
EXTERIOR BODY	D-09 - D-18
GALLEY	D-19 - E-02
HEATING & A/C	E-03 - E-08
INTERIOR FINISH	E-09 - E-13
LABEL	E-14 - E-22
LP	E-23
LOUNGE	E-24 - F-01
SEALANTS & FASTENERS	F-02 - F-04
WATER & SEWAGE	F-05 - F-11
WINDOW, VENT AND	
EXTERIOR DOOR	F-12 · G-10

WINDOW, VENT & EXTERIOR DOOR GROUP (CONTINUED) WIPER COMPONENTS



KEY	PART NUMBER	U/M	DESCRIPTION
1	095963-01-000	EA	ARM-WIPER, PANTOGRAPH - 28"
2	045794-01-000	FT	HOSE-WASHER, WINDSHIELD - 5/32" ID - BLACK
3	095964-01-000	EA	BLADE-WIPER, 24"
4	092334 01 000		BRACKET-WIPER,MOTOR
5	067193-02-000	EA	LINK-CONNECTING, PASSENGER - 9.2"
6	067192-01-000	EA	LINK-DRIVER CONNECTING, W/BLACK BUSHING - 37.85*
7	096381-01-000	EΑ	MOTOR-WIPER, FRONT
В	096505-01-000	EA	PIVOT SHAFT
	096526-01-000	ĘΑ	SCREW-HEX, 1/4 - 28 UNF
9	056000-02-000	EA	WASHER-WINDSHIELD, BOTTLE & PUMP
	056000-01-700	FT	VACUUM HOSE 7/64 - 5/32
	041791-01-000	FT	SEAL-VINYL, FLEX U-CHANNEL
	061603-01-000	EA	GROMMET-SNAP, 3/16 ID - 3/8 HOLE - PLASTIC - BLACK
	071015-21-000	EA	GROMMET50°ID, FITS .19" MATERIAL, RUBBER- SPLIT
	077049-01-000	EA	NUT-ACORN, 10-32 ALUMINUM
	077048-01-000	EΑ	SHAFT-ADAPTER, WINDSHIELD PANTOGRAPH ARM
	091206-02-000	EA	CONTROL-WIPER
	067188-01-000	EA	STUD-CRANK, WIPER

WINDOW, VENT & EXTERIOR DOOR GROUP (CONTINUED)



WINDSHIELDS, TRIMS & MOLDINKIS

KEY	PART NUMBER	U/M	DESCRIPTION
1	091953-03-000	EA	GLASS-CORNER VENT, PASSENGER
2	091215-01-000	EA	GLASS-WINDSHIELD, PASSENGER
3	O91215-02-000	EΑ	GLASS-WINDSHIELD, DRIVER
4	091901-02-000	EA	TRIM-A'PILLAR, DR - BETWEEN WINDSHIELD & VENT GLASS - BLK
5	091953-04-000	EA	GLASS-CORNER VENT, DRIVER
6	098788-01-000	EA	CHANNEL-RIGID, WINDSHIELD38" - PVC
7	091986-01-000	EA	MOLDING-REVEAL, WINDSHIELD - SURROUNDS BOTH WINDSHIELDS
8	091901-01-000	EA	TRIM-A'PILLER, PASS - BETWEEN WINDSHIELD & VENT GLASS - BLK
	002328-02-000	EA	BLOCK-WINDSHIELD, .062" X .5" X .98"
	091969-01-000	EA	FRAME-WINDSHIELD, LOWER - INNER - PASSENGER
	091969-02-000	EA	FRAME-WINDSHIELD, LOWER - INNER - DRIVER
	040921-04-000	EA	NUT-SPEED, U TYPE - NO. 859" LENGTH X .44" WIDTH
	040921-05-000	EA	NUT-SPEED, U TYPE - NO. 867" LENGTH X .44" WIDTH
	040921-06-000	EA	NUT-SPEED, U TYPE - NO. 857" LENGTH X.,63" WIDTH

1991 WINNEBAGO TABLE OF CONTENTS

E 005 31 414	
FLOOR PLAN	A-07 - A-08
ACCESSORIES	A-09 - A-24
BATH	B-01 - B-04
BEDROOM	B-05 - B-08
CHAS3IS	B-09 - C-06
C C & PAD	C-07 - C-18
DINETTE	C-19 - C-20
DRIVERS	C-21 - C-24
ELECTRICAL	D-01 - D-08
EXTERIOR BODY	D-09 - D-18
GALLEY	D-19 - E-02
HEATING & A/C	E-03 - E-08
INTERIOR FINISH	E-09 - E-13
LABEL	E-14 - E-22
மு	E-23
LOUNGE	E-24 - F-01
SEALANTS & FASTENERS	F-02 - F-04
WATER & SEWAGE	F-05 - F-11
WINDOW, VENT AND	
EXTERIOR DOOR	F-12 - G-10