
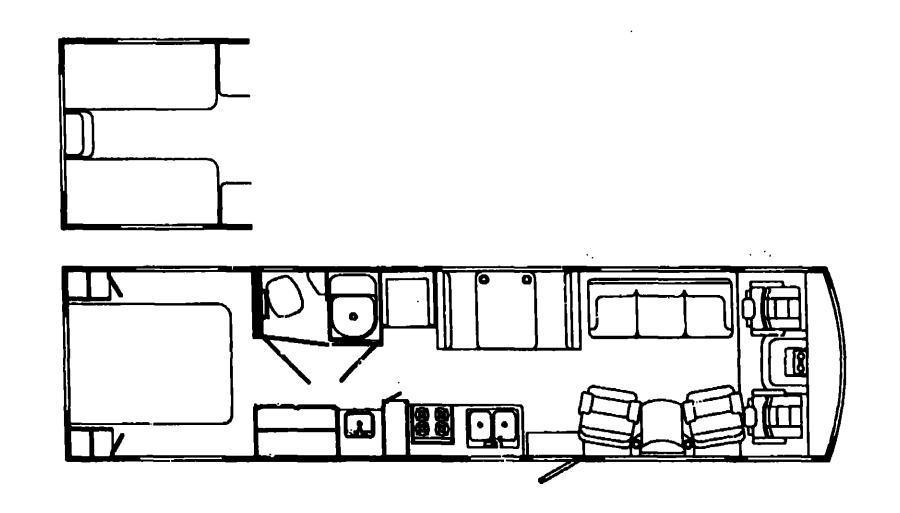


INTRODUCTION	A-01 -	A-02
ABBREVIATIONS		A-03
ALPHABETICAL INDEX	A-04 -	A-06
ICN36RQ	A-07 -	F-22
IFN36RA	F-23 ·	L-04



1991 ICN36RQ



FLOOR PLAN	A-07	- A-08
ACCESSORIES	A-09	- A-22
BATH /	A-23	- B-02
BEDROOM	B-03	
CHASSIS	8-07	- B-18
C C & PAD	B-19	- C-06
DINETTE	C-07	- C-08
DRIVERS	C-09	- C-16
ELECTRICAL	C-17	· C-24
EXTERIOR BODY	D-01	- D-08
GALLEY	D-09	- D-16
HEATING & A/C	D-17	- D-20
INTERIOR FINISH	D-21	- E-01
LABEL	E-02	- E-10
LP		E-11
LOUNGE	E-12	- E-13
SEALANTS & FASTENERS	E-14	- E-16
WATER & SEWAGE	E-17	- E-21
WINDOW, VENT AND		
EXTERIOR DOOR	E-22	- F-22

ACCESSORIES GROUP REAR VIEW TELEVISION

			REAR VIEW	TELEVISION	
KEY		UM	DESCRIPTION TELEVISION SYSTEM-F	CAD VIEW CONV	
	093040-01-000		FLEVISION STSTEM:	FROM: 00-1	00-00 THRU: 01-06-91
	093040-04-000	EA	TELEVISION SYSTEM-REA	RVIEW	
				•	7-91 THRU 99-99-99
	093041-01-000		CABLE-MONITOR/CAMER		
	093041-02-000		CABLE-MONITORVCAMER	=	
	093071-01-000		TAPE-BONDING, DOUBLE		151.04
	092881-01-000		WIRE-INSTRUMENT PANE		HEVY
	062037-01-000		HOUSING-AUTO FLISE, NA	TUHAL - CHEVY	
	094001-01-000		CLAMP-CAMERA	TADI C	
	099325-01-000		BRACKET-CAMERA, ADJU		
	009063-01-000		HINGE-CONTINUOUS, 1 1 HOUSING-SOCKET - FOR		
	088474-09-000 088478-01-000		SOCKET-CONNECTOR - F		
	090340-01-000		SEAL-FOAM, CLOSED CEI		
	090340-02-000		SEAL-FOAM, CLOSED CEI		
	099288-01-000		LENS-REAR, MONITOR SH		
	093952-02-01A		SHROUD-TV, BACK	1000	
		LA	Stilles 11, Brok	FROM 00-0	0-00 THRU: 02-10-91
	102813-01-01A	EA	SHROUD-CAMERA, INNE		
					1-91 THRU. 99-39-99
	102B14-01-01A	EA	SHROUD-CAMERA, OUTE		•
					1-91 THRU: 13-99-99
	096717-01-000	EA	WIRE ASM-REAR MONITO	R,UPPER	
	099305-01-000	EA	SPRING-COMPRESSION		
			•	FROM 01-0	1-90 THRU. 99-99-99
	096719-01-000	EA	WIRE ASM-BACKUP LAM	,GM	
	100319-01-000		RETAINER-LENS, CAMER		
	102903-01-04A	EA	SHROUD - CAMERA - OU	ER, BLACK	
			STANDARD RA	ETHANOPMOD OK	
KEY	PART NUMBER	U/I	M DESCRIPTION		
	073741-03-000	EA	SPEAKER-RADIO, OVAL	AUDIOVOX 110-2074 -	4" X 6"
	073741-04-000	EA	GRILLE-SPEAKER, OVAL	- 4" X 6" - BLACK	
	097459-01-000	EA	RADIO-AM/FM STEREO,	ASSETTE - AUDIOVO	X IM-DXA
	099998-01-000	EA	BRACKET-RADIO, AUDIO	/OX	
	097621-01-000	EA	MOUNTING KIT-RADIO, A	UDIOVOX WMK-AB01	- CHEVY

ACCESSORIES GROUP (CONTINUED) AMENICASSETIE RADIO - ELECTRONIC TUNE

100954-01-000 EA SHELF -TV, STEEL
101150-01-000 EA SUPPORT-TV SHELF, RIGHT SIDE - STEEL
101150-02-000 EA SUPPORT-TV SHELF, LEFT SIDE - STEEL

086756-01-000 EA SPLITTEH-TV, 2 WAY

			Mind in a Line in the in a series in a series		
KEY	PART NUMBER	UA	DESCRIPTION	•	
	U74979 01:000		COVER-SPEAKER, 8' X 9' - BEIGE	1991 ITAS	SCA
			FROM 00-00-00 THRU: 03-09-90	TABLE OF CO	
	074979-09-000	EA	COVER-SPEAKER, 8" X 9" - LIGHT OAK	IABLE OF CO	MILLIAIS
			FROM 09-10-90 THRU: 99-99-99	MOTOLOGICAL	A D4 A D2
	089340 (1):000	EA	GRILLE-SPEAKER,6 1/2 SQ TAN MAGNADYNE G514WN		A-01 - A-02 A-03
			FROM: 00-00-00 THRU 11-04-90	ABBREVIATIONS ALPHABETICAL INDEX	
	089340-02-000	ΕA	GITILLE-SPEAKER,6 1/2 SO. TAN MAGNADYNE G514WI		A-07 - F-22
			FROM: 11-05-90 THRU. 99-99-99	• - • •	F-23 · L-04
	097460-02-000	EΑ	RADIO-AM/FM STEREO/CASSETTE, SONY XR-4147	ILMJOUN	F-23 - L-04
	097620-03-000	EΑ	MOUNTING KIT-RADIO DIN SONY		
	097620-04-000		BRACKET-FACE, RADIO-SONY-STEEL		
	100014-01-000	EΑ	BRACKET-RADIO, SONY		
			REAR STEREO		
RET	PART NUMBER		DESCRIPTION ADACKET HAT ANTENNA		
	090862-01-000 090944-01-000		BRACKET-HAT, ANTENNA ANTENNA-RADIO, 16' RUBBER		
	089340-01-000		GRILLE-SPEAKER,6 1/2 SQ. TAN MAGNADYNE G514WN		
	009340-01-000	57	FROM: 00-00-00 THRU: 11-04-90		
	089340-02-000	E.A	GRILLE-SPEAKER 6 1/2 SQ TAN MAGNADYNE G514WI		
	003340-06-000	LA	FROM. 11-05-90 THRU: 99-99-99		
	097153-01-000	ΕA	RADIO-AM/FM STEREO,CASSETTE		
	074979-01-000		COVER-SPEAKER,LT OAK		
	094097-01-000		SPEAKER-5 25 DIA W/O GRILLE		
			TV AND VCR SWITCHING SYSTEM		
KEY	PART NUMBER		M DESCRIPTION		
	086757-03-000		CONTRUL CENTER-SWITCHING - MAGNADYNE	1931 ICN36R	O INDEX
	086777-03-000		PLATE-WALL, ANTENNA/POWER, IVCRY	13.11 1010011	
	076319-03-000		CABLE-COAXIAL, 75 OHM	FLOOR PLAN	A-07 - A-08
	076319-12-000		CONNECTOR-COAXIAL, ONE PIECE	ACCESSORIES	A-09 - A-22
	0763 (9-04-000		CONNECTOR W/FERRULE	BATH -	A-23 - B-02
	093214-01-02A 099446-01-000		GRILL-SPEAKER 4° BROWN VCR-VHS-CABLE READY - REMOTE - MAGNAVOX VR9815	BEDROOM	B-03 - B-06
	097440-01-000	C.A	FROM: 00-00-00 THRU: 09-24-90	CHASSIS	B-07 - B-18
	098446-01-700	C A	REMOTE-MAGNAVOX 9815	C C & PAD	B-19 - C-06
	098446-02-000		VCR-VHS, CABLE READY - REMOTE - MAGNAVOX VR9912	DINETTE	C-07 - C-08
	030170727000		FROM: 09-25-90 THRU: 99-99-99	DRIVERS	C-09 - C-16
	098446-02-700	F4	REMOTE-MAGNAVOX 9912	ELECTRICAL	C-17 - C-24
	098447-01-000		TV-13" COLOR REMOTE U.S.A. MAGNAVOX RX4029WA	EXTERIOR BODY	D-01 - D-08
			FROM: 00-00-00 THRU: 06-23-91	GALLEY	D-09 - D-16
	098447-02-000	E/	TV-13", COLOR W/REMOTE - CANADIAN - MAGNAVOX XK4029CH	HEATING & A/C	D-17 - D-20
			FROM: 00-00-00 THRU: 06-23-91	INTERIOR FINISH	D-21 - E-01
	098447-01-700		A REMOTE-TV, MAGNAVOX RX4029WA & XK4029CH	LABEL	E-02 - E-10
	098447-03-000	E	A TV-13° COLOR REMOTE U.S.A MAGNAVOX RR1337W	LP.	E-11
			FROM. 06-24-91 THRU: 99-99-99	LOUNGE	E-12 - E-13
	098447-04-000	E	A TV-13", COLOR W/REMOTE - CANADIAN - MAGNAVOX RR1330W	SEALANTS & FASTENI	
		_	FROM: 06-24-91 THRU: 99-99-99	WATER & SEWAGE	E-17 - E-21
	098447-03-700		A REMOTE-TV, MAGNAVOX RR1337W & RR1330W	WINDOW, VENT AND	E-22 - F-22
	098819-01-000	_	A SPEAKER-2 WATT, B OHM - 4°	EXTERIOR DOOR	E.44 . L.44
	099030-01-000		A WRE-SPEAKER, TV		
	099637-01-000		A GROMMET		
	099717-02-000		A TIEDOWN, TV - 28.7" LONG A WALLPLATE-TV RECEPTACLE - BROWN		
	076319-09-000 099717-02-000		A TIEDOWN, TV - 22.8' LONG		
	100954-01-000		A SHELF-TV STEEL		
	(14/3./94/14/5				

ACCESSORIES GROUP (CONTINUED)

		STAINLESS STEEL WHEEL LINERS - 16" - FORD
KEY	PART NUMBER	U/M DESCRIPTION
	091209-08-000	EA LINER-WHEEL, 16" - FORD - SET OF 4 - KAPER II 1804-10-F
		FROM: 00-00-00 THRU: 05-20-91
	091209-07-000	EA LINER-WHEEL, 16° - FORD - SET OF 2 - KAPER
	•	FROM: 00:00:00 THRU: 05:20:91
	091209-06-700	EA LINER-WHEEL, FRONT - 16" - FORD - KAPER
	091209-06-701	EA LINER-WHEEL, REAR - 16° - FORD - KAPER
	091209-06-702	EA COVER-AXLE, FRONT - 16" - FORD - KAPER
	091209-06-703	EA COVER-AXLE, REAR - 16' - FORD - KAPER
	091209-06-704	EA COVER-LUG NUT, 16' - FORD - KAPER
	091209-09-000	EA LINER-WHEEL, OVER LUG - 16' - FORD - SET OF 2 - KAPER
		FROM: 05-21-91 THRU: 99-99-99
	091209-08-000	EA LINER-WHEEL, OVER LUG - 16' - FORD - SET OF 4 - KAPER I
	•	FROM: 05-21-91 THRU: 99-99-99
	091209-08-700	EA LINER-WHEEL, FRONT - FORD - 16" - 10 LUG - KAPER
	091209-08-701	EA LINER-WHEEL, REAR - FORD - 16" - 10 LUG - KAPER
	091209-08-702	EA COVER-AXLE, REAR - 16° - FORD - KAPER
	091209-08-703	EA COVER-LUG NUT, 16" - FORD - KAPER
	095012-02-000	EA EXTENSION-VALVE STEM, DUAL WHEEL
	3333 12 23 333	FROM: 00-00-00 THRU: 04-28-91
	095012-03-000	EA EXTENSION-VALVE STEM, DUAL WHEEL
	030012 40 000	FROM: 04-29-91 THRU: 99-99-99
	077030-02-000	EA EXTENSION-VALVE STEM, 1.25"
	017000 92-000	EN ENTERIORIA-TALTE OFER-, 1.25
		FORD WHEEL COVERS - 18"
KEY	PART NUMBER	U/M DESCRIPTION
	098532-01-000	EA WHEEL COVER - 16" (4 EACH)
	098532-02-000	EA WHEEL COVER - 16" (2 EACH)
	098532-01-701	EA WHEEL COVER - 16" (1 EACH)
	098532-01-700	EA NUT COVER - CHROME
	030302-01-700	
		STAINLESS STEEL WHEEL LINERS OPTION L648- 19.5"- CHEVY
KEY	PART NUMBER	U/M DESCRIPTION
	077030-02-000	EA EXTENSION-VALVE STEM, 1.25"
	091209-01-000	· · · · · · · · · · · · · · · · · · ·
	091209-01-700	
	091209-01-701	
	091209-01-702	
	091209-01-703	
	091209-01-704	EA COVER-LUG NUT
	095012-01-000	
		FROM: 00-00-00 THRU: 05-06-91
	095012-03-000	EA EXTENSION-VALVE STEM, DUAL WHEEL
	030012 00 000	FROM: 05-07-91 THRU: 99-99-99
	091209-02-000	EA LINER-WHEEL, SET/2, 19.5 GM
	02:200 02 000	EN EMEN WILLE, 00 (12, 13.3 GM
		WHEEL COVERS, CHEVY
_		•
KEY	PART NUMBER	U/M DESCRIPTION
	083181-03-700	EA COVER-WHEEL, 19.5 - 1 ONLY
	083181-04-702	
	083181-04-703	
	063181-12-000	
	083161-12-700	
•	083181-12-701	· · · · · · · · · · · · · · · · · · ·
	_	— —

ACCESSORIES GROUP (CONTINUED) AUXILIARY DEFRUSTER FANS W/SWITCH

EA BRACKET-SQUEEGEE

A-11

		Auxiliary defruster fans w/switch	
KEY	PART NUMBER	U/M DESCRIPTION	
	097372-03-01A	EA SWTCH-ON-OFF-ON	1991 ITASCA
	000G39-08-24B	EA SCREW-SF/DR, 8-18 X 1 1/2 PPH ZN	
	036420-02-000	EA FAN-DEFROSTER, 2 SPEED - 6' DIAMETER	TABLE OF CONTENTS
		TV ANTENNA	INTRODUCTION A-01 - A-02
KEY	PART NUMBER	U/M DESCRIPTION	ABBREVIATIONS A-03
	058708-02-000	EA RECEPTACLE-DOUBLE ELECTRIC, IVORY	ALPHABETICAL INDEX A-04 · A-08
	022755-01-000	EA SHIELD CONTROL PANEL, 7,75' X 9' - PLAST, C - BLACK	IGN36RQ A-07 - F-22
	069726-02-000	EA BUMPER68" DIA X .4" - BLACK	IFN36RA F-23 - L-04
	076319-01-000	EA ANTENNA-TV, ROOF MOUNT - 44.5" MAST - RVA WO2	
	076319-01-700	EA HEAD-ANTENNA, AMPLIFIED - WINEGARDORVSA U.V	
	076319-01-701	EA GEAR-ELEVATING, PLASTIC - WINEGARD#2200048	
	076319-01-702	EA SHAFT ASM-ELEVATING, WINEGARD#RVP-400A	
	076319-01-703	EA BEARING-NYLON, .5' OD - WINEGARD#3200858	
•	076319-01-704	EA BEARING-NYLON, 1.25' OD - WINEGARD#3200657	
	076319-01-705	EA GROMMET-NYLON, 7/8" ID - WINEGARD#3200658	
	076319-01-706 076319-01-707	EA CRANK-ELEVATING, W/SET SCREW - WINEGARD#5755100 EA SPRING-HANDLE, WINEGARD#5160800	
	076319-01-709	EA PLATE-DIRECTIONAL, FOR HEAD - WINEGARD 3200644	
	076319-06-000	EA ADAPTOR-CABLE ROOF PLATE, WINEGARD#RPJ-1	
	076319-11-000	EA ADAPTOR-COAX WITH SPLITTER, WINEGARD#MSJ-6	
	080734-02-000	EA CLIP-WIRE, NYLON	
	082134-01-000	EA ADAPTER-TV, CABLE TO CABLE - WINEUAROWF-61M	
	086758-01-000	EA SPLITTER-TV, 2 WAY	
	076319-03-000	FT CABLE-COAXIAL, 75 OHM	
	076319-12-000	EA CONNECTOR-COAXIAL, ONE PIECE	
	087236-01-000	EA LABEL-CABLE, INPUT	
	087236-02-000 091909-01-000	EA LABEL-TV OUTLET EA SHELF-SMVEL, TV - BEIGE	
	091909-01-000 093252-01-01A	FA PLATE-WALL CABLE - BEIGE	•
	USUESE O FOIL	FA FERTE-WALL, ONDEE - DEIGE	1991 ICN36RQ INDEX
		MISCELLANEOUS COMPONENTS	#1.445.B1.411
KEY	PART NUMBER	U/M DESC PTION	FLOOR PLAN A-07 - A-08 ACCESSORIES A-09 - A-22
	054185-73-000	EA MAN / 'APERATORS, 1991SUNFLYER	BATH A-23 - B-02
	092318-01-000	EA BINCA SAING, MOTOR HOME MANUAL	BEDROOM B-03 - B-06
	092319-01-000	EA POCKET PAGE-3 RING BINDER, PLASTIC	CHASSIS B-07 - B-18
	092319-02-000	EA POCKET PAGE, PLASTIC	C C & PAD B-19 - C-06
	072852-01-000	EA DETECTOR-SMOKE, W/9 VOLT BATTERY (US)	DINETTE C-07 - C-08
	072852-02-000	EA DETECTOR-SMOKE, W/9 VOLT BATTERY (CANADIAN)	DRIVERS C-09 · C-16
	094499-01-000	EA EXTINGUISHER-FIRE, DRY W/MOUNTING BRACKET - 10 BC (US)	ELECTRICAL C-17 - C-24
	094499-02-000	EA EXTINGUISHER-FIRE, DRY W/MOUNTING BRACKET - 10 BC (CSA)	EXTERIOR BODY D-01 - D-08
	094499-01-700	EA BRACKET-MOUNTING, W/PLASTIC STRAP - FIRE EXTINGUISHER	GALLEY D-09 - D-16 HEATING & A/C D-17 - D-20
	094651-01-01A 100793-01-01A	EA HOLDER-RECESSED, FIRE EXTINGUISHER - PLASTIC - LIGHT OAK EA CLOCK-WALL, OVAL - 9.5" X 11.2"	INTERIOR FINISH D-21 - E-01
	101333-01-000	EA BACKPLATE-CLOCK MOUNTING	LABEL E-02 - E-10
	085774-01-000	EA DUELLOCK	LP E-11
	085774-02-000	EA DUE! LOCK	LOUNGE E-12 - E-73
			SEALANTS & FASTENERS E-14 - E-16
		DELUXE STEERING WHEEL OFTION LISP	WATER & SEWAGE E-17 - E-21
		•	WINDOW, VENT AND
KE'	Y PART NUMBER		EXTERIOR DOOR E-22 - F-22
	090752-06-000	EA HUB-ADAPTER, STEERING WHEEL	
	080752-08-000 080752-15-000	EA SCREW-CUSTOM STEERING WHEEL EA WHEEL-STEERING 4-SPOKE	
	060752-15-000	EA WHEEL-STEERING WITH 2 HORN BUTTONS	
		•	
¥F.	Y PART NUMBER	SQUEEGER U/M DESCRIPTION	
RE	091952-02-000		
	091955-02-000	EA SQUEEGEE-EXTENDED HANDLE	
	091955-02-700	EA HEAD-SQUEEGEE, REPLACEMENT ONLY	
	091955-02-701	EA HANDLE-SQUEEGEE	
-11	093527-01-000	EA BRACKET-SQUEEGEE	A-12

A-12

ACCESSORIES GROUP (CONTINUEU) CHROME ROOF AIR HORN

KEY	PART NUMBER	U/M	DESCRIPTION
	077497-06-000	EΑ	HORN KIT-AIR, CHROME, TWIN
	077497-01-700		SOLENOID-AIR TANK
	077497-01-701	EA	SWITCH-COMPRESSOR
	077497-01-702	EA	SWITCH, TOGGLE W/WIRE
	077497-01-703	EA	TANK-AIR
	077497-01-704	EA	COMPRESSOR W/SWITCH
	077497-01-705	EA	REPAIR KIT F/HADLEY 120 COMP
	077497-01-706	EA	VALVE & HEAD REPAIR F/COMP.
	077497-01-707	EA	BELT & SCREW COVER F/COMP
	077497-01-708	EA	FILTER & MTG HOWE F/COMP.
	077497-01-709	EA	PLUNGER & SPRING F/SOLENOID
	077497-02-000	EA	HOSE KIT-AUX AIR
	077497-03-000	EA	PARTS KIT-HOSE, AUX AIR
			TUBING-AIR BRAKE 1/4 OD BLK
	077497-05-000	EΑ	COMPRESSOR/TANK/SOLENOID KIT
	081404-01-000	EA	
	093258-01-000	EA	WIRE ASM-IP,HORN-FOG LMP
	093392-01-000	EA	BRACKET-TANK, AIRHORN
	093654-02-000	EA	CIRCUIT BREAKER-15 AMP
	097372-01-01A	EA	SWITCH-SPST, ON: OFF
	097372-06-01A		
	077497-02-000	EA	HOSE KIT-AUX AIR
	078239-01-000	EA	PLATE-LABEL,HORN
	061407-01-000	EA	PLATE-MOUNTING, AIR HORNS

STEP-DOUBLE ELECTRIC, KWIKEE

KEY	PART NUMBER	UM	DESCRIPTION
	094707-01-01A	EA	STEP-DOUBLE, ELECTRIC - KWIKEE 3218
	094708-02-708	E۸	MOTOR REPLACEMENT KIT - KWIKEE 9570
	094707-01-700	E٨	CONTROL UNIT, KWIKEE 8310
	088746-01-702	EA	GEAR-ALL MODELS, KWIKEE 9038
	088746-01-703	EΛ	BRACKET, MOTOR BEARING, KWIKEE 7040
	091201-01-700	EA	LINKAGE ASM - KWIKEE 8289
	094707-01-702	EA	FRAME-DOUBLE STEP - KWIKEE 8285W
	088746-01-708	EA	PIN-HAIR, KWIKEE 9018 :
	088746-01-705	EA	LIGHT-UNDER STEP, KWIKEE 9004
	088746-01-706	EA	SWITCH-KILL, KWIKEE 9016
	094707-01-701	EA	SWITCH-DOOR JAMB, PLASTIC - KWIKEE - 9316
•	094707-02-705	EA	CONTROL UNIT, (ORANGE) - KWIKEE 9513
•	088746-01-705	EA	LIGHT-UNDER STEP, KWIKEE 9004
•	008746-01-706	EΑ	SWITCH-KILL, KWIKEE 9016
•	094707-01-701	EA	SWITCH-DOOR JAMB, PLASTIC - KWIKEE 9316
•	094707-01-702	EA	FRAME-DOUBLE STEP, KWIKEE 8285W
•	094707-01-703	EA	GEAR BOX ASM, FOR SINGLE & DOUBLE SIEP - KWIKEE 5210
•	094707-02-700	EA	MOTOR REPLACEMENT KIT - MODELS 32 & 28 - KWIKEE 9520
•	094707-02-701	EA	LINKAGE ASM - MODEL 32 - KWIKEE 9523
•	094707-02-702	EA	GEAR KIT · KWIKEE 9525
•	094707-02-703	EA	PARTS KIT, (BEARINGS & PINS) - KWIKEE 9530
•	094707-02-704	EA	CONNECTOR KIT-MOTOR, KWIKEE 9537
•	100312-01-000	EA	SWITCH-DOOR JAMR, ELECTRIC ENTRY STEP
•	075723-02-000	EA	SPACER-SWITCH, W/HOLE9" X 2" - METAL - OFF WHITE
•	THESE PARTS WE	RE US	ED FOR COACHES BUILT FROM 03-16-91 ON.

ACCESSORIES GROUP (CONTINUED) 5.0 KW ONAN GENERATOR EXPORT OPTION LOSJ

KEY	PART NUMBER	U/M	DESCRIPTION
	079654-05-000	EΑ	PIPE-EXHAUST, ANGLED - W/FLANGE - EMERALD - ONAN# 154-2
	100975-04-000	EΑ	GENERATOR-SKW, EMERALD, ONAN NHE/FN29237G
	083151-01-000		MUFFLER-GENERATOR, ONAN - 1,6° OD
	083152-01-000	EA	PIPE-EXHAUST, 1.3'OD X 33 3' TO BEND X 28.7' TO END
	083152-03-000	EΑ	PIPE-EXHAUST, 1.3°OD X 4 9' TO BEND X 11.8" TO END
	083152-06-000		PIPE-EXHAUST, 1,3°OD X 4,9° TO BEND X 55.1° TO END
	007125-03-000	EA	CLAMP-MUFFLER - 1.5° DIA
	007125-04-000	EΑ	CLAMP-MUFFLER, 1.1" DIA
	008289-01-000	EA	BOX-ELECTRIC, STEEL - 1/2" AND 3/4" KNOCKOUTS - 4" X 4"
	008294-01-000		COVER-ELECTRICAL BOX, STEEL/BLANK - 4" X 4" - GRAY
	006054-01-000		CORD-POWER, 10/3 WIRE - 30 AMP - 25'
	008026-01-000		WIRE-12/2, ROMEX - W/GROUND
	008311-01-000	EΑ	CONNECTOR-VARE NUT, INSULATED - RED
	008312-01-000	EΑ	CONNECTOR-WIRE NUT, INSULATED - BLUE
	008314-01-000	EA	CONNECTOR-WIRE NUT, INSULATED - GRAY
	008328-01-000		TERMINAL-RING, 12/10 WIRE - #10 STUD FIT
	008331-01-000	EA	TERMINAL-RING, TONGUE - #4 WIRE - 3/8" STUD - COPPER
	008353-01-000	ΕV	CONNECTOR-CABLE CLAMPING, 3/8°
	008355-01-000	EA	CONNECTOR-CABLE CLAMPING, 3/4"
	008356-01-000	EΑ	CONNECTOR-PLASTIC, 3/8" AVG
	024924-02-000	EA	RECEPTACLE-POWER CORD, W/PARTIAL PLATE
	041953-01-000	FT	CONDUIT-CONVOLUTE SLIT, .5'ID
	069238-01-000	EA	COVER-ELECTRICAL BOX, W/HOLE - 4" X 4" - GRAY
	•		USED WITH 30 OR 50 AMP RECEPTACLE
	073937-03-000	EA	SWITCH-ROTARY SELECTOR • 3 DECK - A/C - TK20-090604-001
	073937-01-700	EA	KNOB-ROTARY SWITCH, WC SELECTOR - 145749
	074890-01-000	EA	BOX-EXTENSION, STEEL - OPEN SIDES - 4" X 4" X 1 1/2"
	074897-01-000	EA	COVER-ELECTRIC BOX, 1 LARGE & 2 SMALL HOLES - 4" X 4"
	008294401-000	EA	COVER-ELECTRICAL BOX, STEEL/BLANK - 4" X 4" - GRAY
	091213401-000		BOX-CIRCUIT BREAKER- W/KNOCKOUTS - 5.3" X 11.8" X 2.5"
	092615-01-000	EA	CONVERTER-40 AMP, W/CHARGER - B-W 32400P
	007131-01-000	-	HANGER-TAILFIPE
	083209-03-000		CIRCUIT BREAKER-15/20AMP, 120V - BW - 0-15/20
	058708-01-000		RECEPTACLE-ELECTRIC, DOUGLE - BROWN
	031035-01-000		GAUGE-HOURMETER

1991 ITASCA TABLE OF CONTENTS

INTRODUCTION	A-01 -	A-02
ABBREVIATIONS		A-03
ALPHABETICAL INDEX	A-04 -	A-06
ICN36RQ	A-07 -	F-22
IEN36BA	F.23 .	1.04

1991 ICN36RQ INDEX

FLOOR PLAN	A-07	- A-08
		•
ACCESSORIES	A-09	- A-22
BATH	A-23	- B-02
BEDROOM	E0 -6	- B-06
CHASSIS	B-07	- B-18
C C & PAD	B-19	- C-06
DINETTE	C-07	- C-08
DRIVERS	C-09	- C-16
ELECTRICAL	C-17	- C-24
EXTERIOR BODY	D-01	- D-08
GALLEY	D-09	- D-16
HEATING & A/C	D-17	- D-20
INTERIOR FINISH	D-21	- E-01
LABEL	E-02	- E-10
LP		E-11
LOUNGE	E-12	- E-13
SEALANTS & FASTENERS	E-14	- £-15
WATER & SEWAGE	E-17	- E-21
WINDOW, VENT AND		
EXTERIOR DOOR	E-22	• F-22

A-14

ACCESSORIES GROUP (CONTINUED) GENERATOR-KOHLER, 4.5 KW - US

KEY

			,
,	PART NUMBER	U/M	DESCRIPTION
	007125-03-000	EA	CLAMP-MUFFLER - 1.5' DIA
	007125-04-000	EA	CLAMP-MUFFLER, 1,1" DIA
	008289-01-000	EΑ	BOX-ELECTRIC, STEEL - 1/2' AND 3/4' KNOCKOUTS · 4' X 4'
	008294-01-000	EA	COVER-ELECTRICAL BOX, STEEL/BLANK - 4" X 4" - GRAY
	083152-10-000	EA	PIPE-EX:HAUST,GENERATOR - 1.4" DIA X 7.9" X 22"
	093590-02-000	EΑ	MUFFLER-GENERATOR
	093740-01-000	EA	GENERATOR-KOHLER, 4500KW - 4.5CKM21
	008054-02-000	EA	CORD-POWER, 10-3 - 30AMP - 33'
	000G11-08-08B	EA	SCREW, 8-18 X 1/2 PPH ZN
	000G67-10-12B	EA	SCREW, 10-12 X 3/4 - PPH ZN
	008001-01-000	FT	WIRE-10AWG, STRAND - WHITE
	008026-01-000	FT	WIRE-12/2, ROMEX - W/GROUND
	008311-01-000	EA	CONNECTOR-WIRE NUT, INSULATED - RED
	008314-01-000	EA	CONNECTOR-WIRE NUT, INSULATED - GRAY
	008328-01-000	EA	TERMINAL-RING, 12/10 WIRE - #10 STUD FIT
	008331-01-000	EA	TERMINAL-RING, TONGUE - #4 WIRE - 3/8" STUD - COPPER
	008353-01-000	EA	CONNECTOR-CABLE CLAMPING, 3/8°
	008355-01-000	EA	CONNECTOR-CABLE CLAMPING, 3/4"
	008356-01-000	EA	CONNECTOR-PLASTIC, 3/8' AVG
	024924-02-000	EA	RECEPTACLE-POWER CORD, W/PARTIAL PLATE
	041953-01-000	FT	CONDUIT-CONVOLUTE SLIT ,50ID
	067762-01-000	EA	CONVERTER-40 AMP, W/CHARGER - TRIAD TU-740-2
	069238-01-000	EA	COVER-ELECTRICAL BOX, W/HOLE - 4" X 4" - GRAY
	07007 00 000	-	USED WITH 30 OR 50 AMP RECEPTACLE
	073937-03-000	EA	SWTCH-ROTARY SELECTOR, 3 DECK - A/C - CA20-USA892
	073937-01-700	EA	KNOB-ROTARY SWITCH-A/C SEL
	074890-01-000 074897-01-000	EA	BOX-EXTENSION, STEEL - OPEN SIDES - 4" X 4" X 1 1/2" COVER-ELECTRIC BOX, 1 LARGE & 2 SMALL HOLES - 4" X 4"
	083209-03-000	EA	CIRCUIT BREAKER-15/20AMP, 120V - BW - 0-15/20
	083209-05-000	EA	CIRCUIT BREAKER-20A, 120V - BW J-20
	083209-06-000	EA	CIRCUIT BREAKER-30/15 AMP. 120V - BW D-30/15
	091213-01-000	EA	BOX-CIRCUIT BREAKER- W/KNOCKOUTS - 5.3° X 11.8° X 2.5°
	000C26-04-10B	EA	BOLT-HEX. SER FLG - 1/4-20 X 5/8 ZINC
	000D14-05-00B	EA	NUT-HEX, 5/16-18 - ZN 5
	000D39-04-00B	EA	NUT-HEX. SEF: FLG LK 1/4 - 20 ZN
	000D39-05-00B	EA	
	007125-03-000	EA	·
	007131-01-000	EA	
	008311-01-000	EA	CONNECTOR-WIRE NUT, INSULATED - RED
	024976-01-000	EA	S'MTC'I-GENERATOR, W/O CIRCUIT BOARD
	041485-01-000		CONNECTOR-STRAIGHT, 1/2" FLEX CONDUIT
	031035-01-000	EA	
	081087-01-000	EA	
	097372-04-01A	ĒΑ	
	077353-09-000	EA	SHROUD-INSTRUMENT PANEL CLUSTER, GENERATOR
			GENERATGR-KOHLER, 4.5 KW - CANADIAN
			SAME AS U.S. OPTION EXCEPT FOR THE FOLLOWING
v	PART NUMBER	11/84	DESCRIPTION
•	008289-02-000	EA	
	008294-02-000	EA	COVER-ELCTRICAL BOX, BLANK STEEL - 4" X 4" - CANADIAN
	CO6052-01-000	EA	CORD-POWER, 10/3 - 30 AMP - 25' - CANADIAN
•	067762-02-000	EA	
	083210-02-000	EA	
	093257-01-000	EA	

ACCESSORIES GROUP (CONTINUED) GENERATOR-KOHLER, 7 KW - US

KEY	PART NUMBER	U/M	DESCRIPTION		
	007125-03-000		CLAMP-MUFFLER - 1 5' DIA	1931 ITASC	` A
	007125-04-000		GLAMP-MUFFLER, 1.1" DIA		
	008289-01-000		BOX-ELECTRIC, STEEL - 1/2" AND 3/4" KNOCKOUTS - 4" X 4"	TABLE OF CON	IEN15
	008294-01-000		COVER-ELECTRICAL BOX, STEEL/BLANK - 4" X 4" - GRAY		
	083152-06-000		PIPE EXHAUST, GENERATOR - ONAN - 1 3" OD X 4 9" X 55 1"		01 - A-02
	093547-01-000		GENERATOR-KOHLER, 7KW - OCKM21	ABBREVIATICINS	A-03
	093590-04-000		MUFFLER-GENERATOR, 7KW - KOHLER	ALPHABETICAL INDEX A-	
	083152-05-000		PIPE-EXHAUST, GENERATOR		07 · F.22
	008054-02-000	EA		IFN36RA F-	23 · L-04
	000G11-08-08B	EA			
	000G11-10-15B	EA	·		
	000G67-10-12B	ĒΑ			
	008026-01-000	FT	WIRE-12/2, ROMEX - W/GROUND		
	008311-01-000		CONNECTOR-WIRE NUT, INSULATED - RED		
	008314-01-000	EA	·		
	008328-01-000		TERMINAL-RING, 12/10 WIRE - #10 STUD FIT		
	008331-01-000		TERMINAL-RING, TONGUE - #4 WIRE - 3/8' STUD - COPPER		
	008353-01-000		CONNECTOR-CABLE CLAMPING, 3/8"		
	008355-01-000		CONNECTOR-CABLE CLAMPING, 3/4*		
	008356-01-000		CONNECTOR-PLASTIC, 3/B* AVG		
	024924-02-000		RECEPTACLE-POWER CORD, W/PARTIAL PLATE		
	041953-01-000	FT	· · · · · · · · · · · · · · · · · · ·		
	067762-01-000		CONVERTER-40 AMP, W/CHARGER - TRIAD TU-740-2		
	069238-01-000	EA	•		
	003230-01-000	En	USED WITH 30 OR 50 AMP RECEPTACLE		
	073937-03-000	EA	SWITCH-ROTARY SELECTOR, 3 DECK - NC - CA20-USA892		
	073937-01-700	EA			
	074890-01-000	EA			
	074897-01-000		COVER-ELECTRIC BOX, 1 LARGE & 2 SMALL HOILES - 4° X 4°		
	083209-03-000	EA	CIRCUIT BREAKER-15/20AMP, 120V - BW - 0-15/20		
	083209-05-000	EA	CIRCUIT BREAKER-20A, 120V - BW J-20	1991 ICN36RQ	INDEX
	083209-06-000	EA			
	091213-01-000	ΕY	BOX-CIRCUIT BREAKER- WKNOCKOUTS - 5 3' X 11 8' X 2.5'	FLOOR PLAN	A-07 - A-08
	000C26-04-10B	EA		ACCESSORIES	A-09 · A-22
			· · ·	BATH	A-23 · B-02
	000D14-05-00B	EA	NUT-HEX, 5/16-18 • ZN 5	BEDROOM	B-03 · B-06
	000D39-04-00B	EA	· · · · · · · · · · · · · · · · · · ·	CHASSIS	B-07 - B-18
	000D39-05-00B	F.A EA		C C & PAD	B-19 - C-06
	007131-01-000			DINETTE	C-07 - C-08
	024976-01-000	EA			C-09 - C-16
	041480-01-000	EA		DRIVERS ELECTRICAL	C-09 - 13-16 C-17 - C-24
	088238-01-000 031035-01-000	EA		EXTERIOR BODY	D-01 - D-08
		EA			D-09 · D-16
	081087-01-000	EA		GALLEY	_
	097372-04-01A	EA		HEATING & A/C	D-17 - D-20 D-21 - E-01
	077353-09-000	EA	- · · · · · · · · · · · · · · · · · · ·	INTERIOR FINISH	-
	CO7063-01-000	FT	HOSE-GAS 1/4"ID X 1/2"OD	LABEL	E-02 - E-10
			OTHERSTOR MOUISE STAN ASSISTAN	LP	E-11
			GENERATOR-KOHLER, 7 KW - CANADIAN	LOUNGE	E-12 · E-13
	•	5A	ME AS U.S. OPTION EXCEPT FOR THE FOLLOWING	SEALANTS & FASTENERS	
	******			WATER & SEWAGE	E-17 - E-21
KEY	PART NUMBER		d DESCRIPTION	WINDOW, VENT AND	5.40 5. 55
	008289-02-000	EA	· · · · · · · · · · · · · · · · · ·	EXTERIOR DOOR	E-22 - F-22
	008294-02-000		COVER-ELECTRICAL BOX, BLANK STEEL - 4" X 4" - CANADIAN		
	083151-01-000	EA			
	000000 00 000	CA	POY CI CATOLOGI. AS Y AS LEGISLAS MINOCHOLITO. CANADIAN		

EA BOX-ELECTRICAL, 4° X 4° - 1/2° 83/4° KNOCKOUTS - CANADIAN EA CONVERTER-40AMP, W/CHARGER - TRIAD TU-840-2

008289-02-000

067762-02-000

ACCESSORIES GROUP (CONTINUED) GENERATOR-ONAN, 3.5 KW - EXPORT

KEY	PART NUMBER	UM	DESCRIPTION
	007125-03-000		CLAMP-MUFFLER - 1.5' DIA
	007125 04 000		CLAMP-MUFFLER, 1.1° DIA
	008289-01-000		BOX-ELECTRIC, STEEL - 1/2' AND 3/4' KNOCKOUTS - 4' X 4'
	U08294-01-000		COVER-ELECTRICAL BOX, STEEL/BLANK - 4" X 4" - GRAY
	100974-05-000		GENERATOR-4 OKW EMERALD PLUS, ONAN BGE-FN/29237
			FROM 03-12-90 THRU: 11-21-91
	100974-04-000	EA	GENERATOR-4 OKW EMERALD FLUS, ONAN BGE-FN/29236
		,	FROM 11-22-91 THRU 99-99-99
	083152-04-000	EA	PIPE-EXHAUST, GENERATOR
	093590-02-000	EA	MUFFLER-GENERATOR
	008054-01-000	EΑ	CORD-POWER, 10/3 WIRE - 30 AMP - 25'
	000G11-08-08E	F٨	SCREW, 8-18 X 1/2 PPH ZN
	000G67-10-12B	EA	SCREW, 10-12 X 3/4 - PPH ZN
	008001-01-000	FŢ	WIRE-10AWG, STRAND - WHITE
	008026-01-000	FĪ	WIRE-12/2, ROMEX - W/GROUND
	008311-01-000	EA	CONNECTOR-WIRE NUT, INSULATED - RED
	008314-01-000	EA	CONNECTOR-WIRE NUT, INSULATED - GRAY
	008328-01-000	EA	TERMINAL-RING, 12/10 WIRE - #10 STUD FIT
	008331-01-000	EA	TERMINAL-RING, TONGUE - #4 WIRE - 3/8" STUD - COPPER
	008353-01-000	E۸	CONNECTOR-CABLE CLAMPING, 3/8"
	008355-01-000		CONNECTOR-CABLE CLAMPING, 3/4*
	008356-01-000		CONNECTOR-PLASTIC, 3/8" AVG
	024924-02-000		RECEPTACLE-POWER CORD, W/PARTIAL PLATE
	041953-01-000		CONDUIT-CONVOLUTE SLIT, 1/2°ID
	069238-01-000	EA	COVER-ELECTRICAL BOX, W/HOLE · 4" X 4" - GRAY
	• •		USED WITH 30 OR 50 AMP RECEPTACLE
	073937-03-000		SWITCH-ROTARY SELECTOR, 3 DECK - NC - CA20-USA892
	. C73937-01-700		KNOB-ROTARY SWITCH-A/C SEL
	074890-01-000		BOX-EXTENSION, STEEL - OPEN SIDES - 4" X 4" X 1 1/2"
	074897-01-000		COVER-ELECTRIC BOX, 1 LARGE & 2 SMALL HOLES - 4" X 4"
	091213-01-000		BOX-CIRCUIT BREAKER- W/KNOCKOUTS - 5.3' X 11.8' X 2.5'
	092615-01-000		CONVERTER-40 AMP, W/CHARGER - B-W 32400P
	094809-01-000		LOAD CURTER-240 VOLT, 125 AMP
	094810-01-000		CIRCUIT BREAKER-DOUBLE 30 AMP, GE THOL2130
	094811-01-000		CIRCUIT BREAKER-DOUBLE 20 AMP, GE THQL2120
	000C26-04-10B 000D14-05-00B		BOLT-HEX, SER FLG - 1/4-20 X 5/8 ZINC
	000D39-04-00B		NUT-HEX, 5/16-18 - ZN 5 NUT-HEX, SER FLG LK 1/4 - 20 ZN
	000D39-05-00B		NUT-HEX, SER FLG LK 1/4 - 20 ZN
	007131-01-000		HANGER-TAILPIPE
	024976-01-000		SWITCH-GENERATOR, W/O CIRCUIT BOARD
	041480-01-000		CONNECTOR-STRAIGHT, 1/2' FLEX CONDUIT
	031035-01-700		GAUGE-HOURMETER
	077353-09-000		SHROUL)-INSTRUMENT PANEL CLUSTER, GENERATOR
	081087-01-000		LIGHT ASM-INDICATOR
	097372-04-01A	-	SWITCH-MOMENTARY-OFF-MOMENTARY
	55.5.2 0 , 0 . M		

ACCESSORIES GROUP (CONTINUED)

	•		•
GENERATOR-ONAN, 4 KW	- US OPTION	L392 - CHEVY	A FORD
LIM DESCRIPTION			

		0.5N	
	PARTAKIMER		ERATOR-ONAN, 4 KW - US OPTION L392 - CHEVY & FORD
KLY	PART NUMBER	_	DESCRIPTION COLORS
	007125-03-000		CLAMP-MUFFLER • 1.5' DIA
	007125-04-000		CLAMP-MUFFLER, 1.1" DIA
	008289-01-000		BOX-ELECTRIC, STEEL - 1/2' AND 3/4' KNOCKOUTS - 4' X 4'
	008294-01-000		COVER-ELECTRICAL BOX, STEEL/BLANK • 4" X 4" • GRAY
	077476-03-000 079654-05-000		PIPE-EXHAUST, GENERATOR - ONAN - 1.4" X 47.6"
	081364-03-000		PIPE-EXHAUST, ANGLED - W/FLANGE - EMERALD - ONAN# 154-2539 MUFFLER-GENERATOR, ONAN
	083151-01-000		MUFFLER-GENERATOR, ONAN - 1 6' OD
	083152-01-000		PIPE-EXHAUST, GENERATOR - ONAN - 1.3°OD X 33.3° X 27.7°
	083152-08-000		PIPE-EXHAUST, GENERATOR - ONAN - 1.3 OD X 4.9 X 55,1
	094059-01-000		SPACEFI-GENERATON, ONAN
	055278-01-001		TUBING-STEEL, .75' X 1.5' X 288'
	094657-02-000		TRAY-GENERATOR, 22.5' X 30 4" X 6 9" W/WELD NUTS
	094657-01-000		YRAY-GENERATOR, 22.5' X 30.4" X 6 9"
	100974-01-000		GENERATOR-4.0KW EMERALD PLUS, ONAN BGE-FA/26100G
	008054-02-000	EA	CORD-POWER, 10-3 - 30AMP - 33'
	000G11-08-08B	EΑ	SCREW, 8-18 X 1/2 PPH ZN
	000G67-10-12B	EA	SCREW, 10-12 X 3/4 - PPH ZN
	008001-01-000	FΤ	WIRE-10AWG, STRAND · WHITE
	008026-01-000	FT	WIRE-12/2, ROMEX - W/GROUND
	008311-01-000		CONNECTOR-WIRE NUT, INSULATED - RED
	008314-01-000		CONNECTOR-WIRE NUT, INSULATED - GRAY
	008328-01-000		TERMINAL-RING, 12/10 WIRE - #10 STUD FIT
	008331-01-000		TERMINAL-RING, TONGUE - #4 WIRE - 3/8" STUD - COPPER
	008353-01-000		CONNECTOR-CABLE CLAMPING, 3/8*
	008355-01-000		CONNECTOR-CABLE CLAMPING, 3/4*
	008358-01-000		CONNECTOR-PLASTIC, 3/8' AVG
	024924-02-000		RECEPTACLE-POWER CORD, W/PARTIAL PLATE
	041953-01-000 067762-01-000		CONDUIT-CONVOLUTE SLIT, 1/2'ID CONVERTER-40 AMP, W/CHARGER - TRIAD TU-740-2
	069238-01-000		COVER-ELECTRICAL BOX, WHOLE - 4° X 4° - GRAY
		EA	USED WITH 30 OR 50 AMP RECEPTACLE
	073937-03-000	FA	SWITCH-ROTARY SELECTOR, 3 DECK - A/C - CA20-USAB92
	073937-01-700		KNOB-ROTARY SWITCH-A/C SEL
	074890-01-000		BOX-EXTENSION, STEEL - OPEN SIDES - 4° X 4° X 1 1/2°
	074897-01-000		COVER-ELECTRIC BOX, 1 LARGE & 2 SMALL HOLES - 4' X 4'
	083209-03-000		CIRCUIT BREAKER-15/20AMP, 120V - BW - 0-15/20
	083209-05-000	EA	CIRCUIT BREAKER-20A, 120V - BW J-20
	083209-06-000	EA	CIRCUIT BREAKER-30/15 AMP, 120V - BW D-30/15
	091213-01-000		BOX-CIRCUIT BREAKER- W/KNOCKOUTS - 5.3" X 11.8" X 2 5"
	000C26-04-10B		BOLT-HEX, SER FLG - 1/4-20 X 5/8 ZINC
	000D14-05-00B		NUT-HEX, 5/16-18 - ZN 5
	000D39-04-00B		NUT-HEX, SER FLG LK 1/4 - 20 ZN
	000D39-05-00B		NUT-HEX, SER FLG LK - 5/16 - 18 ZN
	007131-01-000		HANGER-TAIL PIPE
	024976-01-000		SWITCH-GENERATOR, W/O CIRCUIT BOARD
	041480-01-00%		CONNECTOR-STRAIGHT, 1/2" FLEX CONDUIT
	031035-01-000 081087-01-000		GAUGE-HOURMETER LIGHT ASM-INDICATOR
	097372-04-01A		SWITCH-MOMENTARY-OFF-MOMENTARY
	077353-09-000		SHROUD-INSTPUMENT PANEL CLUSTER, GENERATOR
	411000 03:000	-4	
			GENERATOR-ONAN, 4 KW - CANADIAN
			SAME AS U.S. OPTION EXCEPT FOR THE FOLLOWING
KE	Y PART NUMBER		A DESCRIPTION
	008289-02-000		BOX-ELECTRICAL, 4" X 4" + 1/2" B3/4" KNOCKOUT 3 + CANADIAN
	008294-02-000		COVER-ELCTRICAL BOX, BLANK STEEL - 4" X 4" - CANADIAN
	008052-01-000		CORD-POWER, 10/3 - 30 AMP - 25' - CANADIAN
	008289-02-000		BOX-ELECTRICAL, 4" X 4" - 1/2" A3/4" KNOCKOUTS - CANADIAN
	067762-02-000		CONVERTER-40AMP, W/CHARGER - TRIAD TU-840-2
	083210-02-000 093257-01-000		CIRCUIT BREAKER-GFI, 15A - 120V - BW U-15 BOX-ELECTRICAL, CIRCUIT BREAKER
	033537-01-000	CA	DOA-GLECTHIOAL, VINCUIT BREAKER

1991 ITASCA TABLE OF CONTENTS

INTRODUCTION	A-01 -	A-02
ABBREVIATIONS		A-03
ALPHABETICAL INDEX	A-04 •	A-06
ICN36RQ	A-07	F-22
IFN36RA	F-23 -	L-04

FLOOR PLAN	A-07	- A-08
ACCESSORIES	A-09	- A-22
BATH	A-23	- B-02
BEDROOM	B-03	- B-06
CHASSIS	B-07	- 9-18
CCAPAD	B-19	
DINETTE	C-07	
DRIVERS	C-09	· C-16
ELECTRICAL	C-17	
EXTERIOR BODY	D-01	
GALLEY	D-09	
HEATING & A/C	D-17	
INTERIOR FINISH	D-21	
LABEL	E-02	
LP		E-11
LOUNGE	E-12	
SEALANTS & FASTENERS		
•		
WATER & SEWAGE	F-1/	- E-21
WINDOW, VENT AND		
EXTERIOR DOOR	E-22	- F-22

ACCESSORIES GROUP (CONTINUED) GENERATOR-ONAN, 6.5 KW - US

KEY	PART NUMBER	1,1/16	DESCRIPTION
	007125-03-000	I:A	CLAMP-MUFFLER - 1.0' DIA
	007125-04-000	E'A	CLAMP-MUFFLER, 1.1° DIA
	008289-01-000	EA	BOX-ELECTRIC, STEEL - 1/2" AND 3/4" KNOCKOUTS - 4" X 4"
	008294-01-000	EA	COVER-ELECTRICAL BOX, STEEL/BLANK - 4" X 4" - GRAY
	077476-03-000	EΛ	PIPE-EXHAUST, GENERATOR - ONAN - 1.4" X 47.6"
	079054-05-000	EA	PIPE-EXHAUST, ANGLED - W/FLANGE - EMERALD - ONAN# 154-2539
	081364-03-000	E'r	MUFFLER-GENERATOR, ONAN
	083151-01-000	EA	MUFFLER-GENERATOR, ONAN - 1.6' OD
	083152-01-000	EΛ	PIPE-EXHAUST, GENERATOR - ONAN - 1.3'OD X 33.3' X 27.7'
	083152-06-000	EΛ	PIPE-EXHAUST, GENERATOR - ONAN - 1.3" OD X 4.9" X 55.1"
	094059-01-000	EΛ	SPACER-GENERATOR, ONAN
	055278-01-001	Fl'	TUBING-STEEL, .75" X 1.5" X 288"
	094657-02-000		TRAY-GENERATOR, 22.5" X 30.4" X 6.9"
	094657-01-000	E٩	TRAY-GENERATOR, 22.5" X 30.4" X 6.9"
	100975-01-000	EΑ	GENERATOR 6.5KW EMERALD PLUS, ONAN NHE-FA/26100G
	008054-02-000	EΑ	CORD-POWER, 10-3 - 30AMP - 33'
	000G11-08-08B	EA	SCREW, 8-18 X 1/2 PPH ZN
	000G11-10-16B	ſΕΑ	SCREW, 10-16 X 1 - PPH ZN
	000G67-10-12B	EΑ	SCREW, 10-12 X 3/4 - PPH ZN
	008026-01-000	FT	WIRE-12/2, ROMEX - WIGROUND
	008311-01-000	EA	CONNECTOR-WIRE NUT, INSULATED - RED
	008314-01-000	EA	CONNECTOR-WIRE NUT, INSULATED - GRAY
	009328-01-000	EA	TERMINAL-RING, 12/10 WIRE - #10 STUD FIT
	008331-01-000	EA	TERMINAL-RING, TONGUE - #4 WIRE - 3/8" STUD - COPPER
	008353-01-000		CCNNECTOR-CABLE CLAMPING, 3/8"
	008355-01-000	EA	CONNECTOR-CABLE CLAMPING, 3/4"
	008356-01-000	E.A	CONNECTOR-PLASTIC, 3/8° AVG
	024924-02-000	FA	RECEPTACLE-POWER CORD, W/PARTIAL PLATE
	041953-01-000	FT	CONDUIT-CONVOLUTE SLIT, 1/2°ID
	067762-01-000	EA	CONVERTER-40 AMP, W/CHARGER - TRIAD TU-740-2
	069238-01-000	EA	COVER-ELECTRICAL BOX, W/HOLE - 4" X 4" - GRAY
	•		USED WITH 30 OR 50 AMP RECEPTACLE
	088238-01-000	EA	COVER-A/C SELECTOR SWITCH FOR FRONT OR REAR
	073937-03-000	EA	SWITCH-ROTARY SELECTOR, 3 DECK - A/C - CA20-USA892
	073937-01-700	EΑ	KNOEI-ROTARY SWITCH-WC SEL
	074890-01-(200	EA	BOX-EXTENSION, STEEL - OPEN SIDES - 4" X 4" X 1 1/2"
	074897-01-000	EA	COVER-ELECTRIC BOX, 1 LARGE & 2 SMALL HOLES - 4" X 4"
	083209-03-000	EA	CIRCLIT BREAKER-15/20AMP, 120V - BW - 0-15/20
	083209-05-000	EA	CIRCUIT BREAKER-20A, 120V - BW J-20
	083209-06-000	EA	CIRCUIT BREAKER-30/15 AMP, 120V - BW D-30/15
	091213-01-000	EA	BOX-CIRCUIT BREAKER-WIKNOCKOUTS - 5.3" X 11.8" X 2.5"
	000C26-04-10B		BOLT-PIEX, SER FLG - 1/4-26 X 5/8 ZINC
	000D14-G5-00B		NUT-HEX, 5/16-18 - ZN 5
	000D39-04-00B	EA	NUT-HEX, SER FLG LK 1/4 - 20 ZN
	000D39-05-00B		NUT-HEX, SER FLG LK - 5/16 - 18 ZN
	007131-01-000		HANGER-TAILPIPE
	024976-01-000	EA	SWITCH GENERATOR, W/O CIRCUIT BOARD
	041480-01-000		CONNECTOR-STRAIGHT, 1/2" FLEX CONDUIT
	088238-01-000		COVER-AVC SELECTOR SWITCH FOR FRONT OR REAR
	031035-01-000	EA	GAUGE-HOURMETER
	0B10B7-01-000		LIGHT ASM-INDICATOR
	097372-04-01A	EA	SWITCH-MOMENTARY-OFF-MOMENTARY
	077353-C9-000	EA	SHROUD-NSTRUMENT PANEL CLUSTER, GENERATOR

ACCESSORIES GROUP (CONTINUED)

GENERATOR-ONAN, 6.5 KW - CANADIAN SAME AS U.S. OPTION EXCEPT FOR THE FOLLOWING

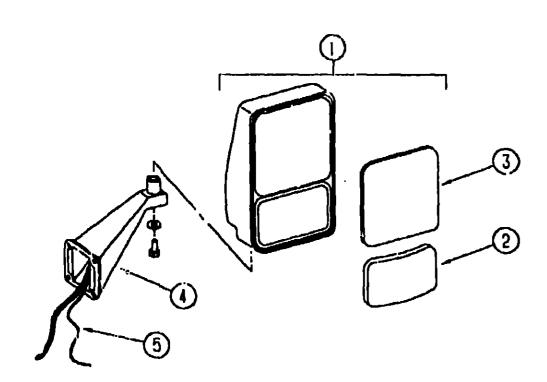
KEY	PART NUMBER	U/M DESCRIPTION	
	008289-02-000	EA BOX-ELLCTRICAL, 4" X 4" - 1/2"&3/4" KNOCKOUTS - CANADIAN	ı
	008294-02-000	EA COVER-ELECTRICAL BOX, BLANK STEEL - 4" X 4" - CANADIAN	
	008289-02-000	EA BOX-ELECTRICAL, 4" X 4" - 1/2"83/4" KNOCKOUTS - CANADIAN	ı
	083210-02-000	EA CIRCUIT BREAKER-GFI, 15A - 120V - BW U-15	
	093257 01-000	EA BOX ELECTRICAL CIRCUIT BREAKER	

1991 ITASCA **TABLE OF CONTENTS**

INTRODUCTION	A-01 -	A-02
ABBREVIATIONS		A-03
ALPHABETICAL INDEX	A-04 -	A-06
ICN36RQ	A-07 -	F-22
IENGGRA	F.23 .	1.04

FLOCR PLAN	A-07	- A-06
ACCESSORIES	A-09	- A-22
BATH	A-23	- B-02
BEDROOM	B-03	- B-06
CHASSIS	B-97	- B-18
C C & PAD	B-19	- C-06
DINETTE	C-07	- C-08
DRIVERS	C-09	- C-16
ELECTRICAL	C-17	- C-24
EXTERIOR BODY	D-01	- D-08
GALLEY	D-09	- D-16
HEATING & A/C	D-17	- D-20
INTERIOR FINISH	D-21	- E-01
LABEL	E-02	- E-10
LP .		E-11
LOUNGE	E-12	- E-13
SEALANTS & FASTENERS	E-14	
WATER & SEWAGE	E-17	
WINDOW, VENT AND		
EXTERIOR DOOR	E-22	- F-22

ACCESSORIES GROUP (CONTINUED)



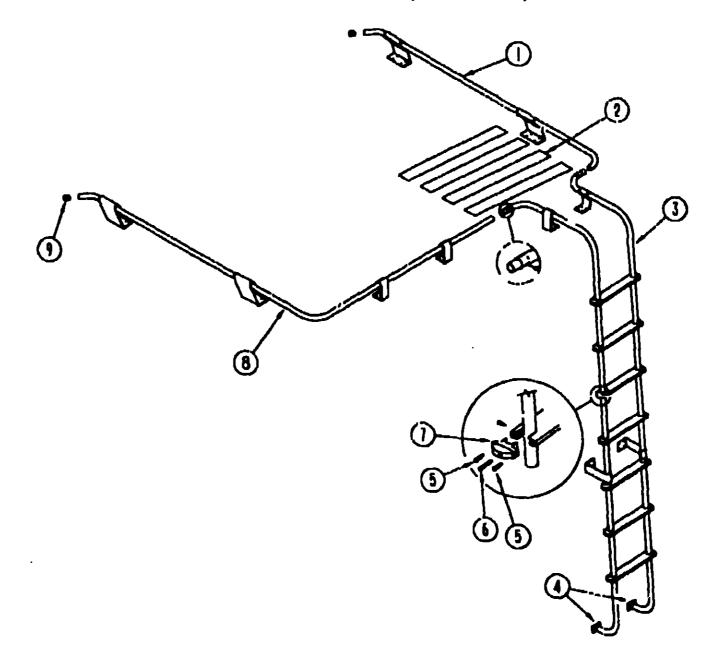
EXTERIOR MIRRORS

KEY	PART NUMBER	U/M	DESCRIPTION
1	086260-01-000	EA	MIRROR-W/CONVEX, PASSENGER
2	086260-01-700	EA	GLASS-CONVEX-PASSENGER
3	086260-01-701	EA	GLASS-FLAT-PASSENGER
1	086260-02-000	EA	MIRROR-W/CONVEX, DRIVER
2	086260-02-700	EΑ	GLASS-CONVEX-DRIVER
. 3	086260-02-701	EA	GLASS-FLAT-DRIVER
4	086260-03-000	EA	MIRROR MOUNTING ARM -EXTERIOR - DRIVER AND PASSENGER
	086260-03-700	EA	BALL-CUP MOUNT (SET/2)
	086260-03-701	E.A	BRACKET-MOUNTING-BLACK
			•

EXTERIOR MIRRORS WITH HEAT & REMOTE

KEY	PART NUMBER	UM DESCRIPTION
1	086259-04-000	EA MIFIROR-REMOTE HEAT, PRE-WRED - PASSENGER
2	086259-04-700	EA GLASS-CONVEX-PASSENGER
3	086259-04-701	EA GLASS-FLAT-PASSENGER
1	086259-05-000	EA MIÀROR-REMOTE HEAT, PRE-WIRED - DRIVER
2	. 086259-05-700	EA GLASS CONVEX-DRIVER
3	086259-05-701	EA GLASS-FLAT-DRIVER
4	086260-03-000	EA MIRROR MOUNTING ARM -EXTERIOR - DRIVER AND PASSENGE
	086260-03-700	EA BALL-CUP MOUNT (SET/2)
	086260-03-701	EA BRACKET-MOUNTING-BLACK
5	092880-01-000	EA VARE-IP, REMOTE MIRROR
	088246-01-000	EA !:WITCH-REMOTE-EXTERIOR MIRROR-SQUARE PUSH
	087695-01-000	EA 'SWITCH-HEATER-EXTERIOR MIRROR

ACCESSORIES GROUP (CONTINUED)



LUGGAGE RACK & LADDER

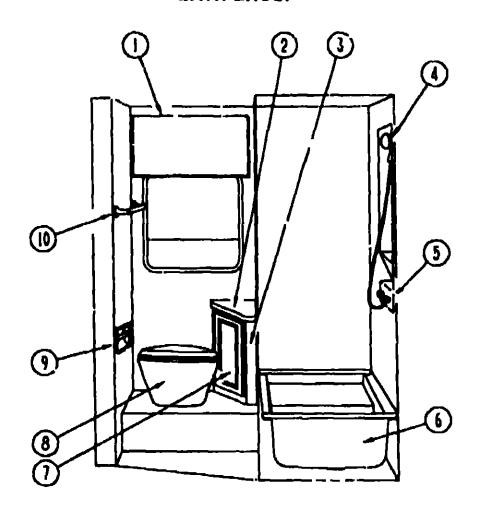
KEY	PART NUMBER	U/M	DESCRIPTION
1	081026-09-Y12	EA	RACK-LUGGAGE, PASSENGER
2	038327-01-000	EΑ	TAPE-ANTI SLIP, 2" X 60"
3	097220-01-AE6	EA	LADDER-ONE PIECE
4	067165-01-000	EA	MOUNTING BRACKET-LADDER, LOWER
5	000G39-06-10T		SCREW-SF/DR, 6-20 X 5/8 PPH - BLACK
6	000G68-10-36T	EA	SCREW-10-12 X 2.25 POH BLACK
7	076980-02-000		END CAP-STEP, BLACK
8	081026-10-Y12		RACK-LUGGAGE, DRIVER
9	081114-01-600		PLUG-ROUND, RACK & LADDER ENDS - PLASTIC - 1" DIA.

1991 ITASCA TABLE OF CONTENTS

INTRODUCTION A-01 - A-02
ABBREVIATIONS A-03
ALPHABETICAL INDEX A-04 - A-06
ICN36RQ A-07 - F-22
IFN36RA F-23 - L-04

FLOOR PLAN	A-07	- A-08
ACCESSORIES	A-09	- A-22
BATH	A-23	- B-02
BEDROOM	B-03	- B-06
CHASSIS	B-07	- B-18
C C & PAD	B-19	- C-06
DINETTE	C-07	- C-08
DRIVERS	C-09	- C-16
ELECTRICA'.	C-17	- C-24
EXTERIOR BODY	D-01	- D-08
GALLEY	D-09	- D-16
HEATING & A/C	D-17	- D-20
INTERIOR FINISH	D-21	- E-01
LABEL	E-02	- E-10
LP		E-11
LOUNGE	E-12	- E-13
SEALANTS & FASTENERS	E-14	- E-16
WATER & SEWAGE	É-17	- E-21
WINDOW, VENT AND		
EXTERIOR DOOR	E-22	- F-22

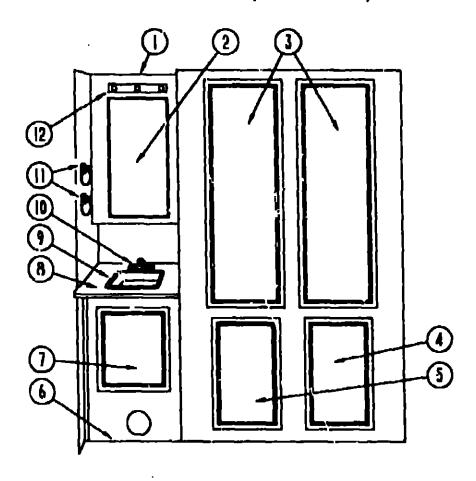
BATH GROUP



BATH CABINET

rev	CART NUMEER	11/04	DESCRIPTION
NET 1	U99683-01-01A		
1	083513-03-000		CABINET-MEDICINE, JENSEN
			BRACKET-MEDICINE CABINET, FRONT SIDE - BEIGE
	083513-74-000		BRACKET-MEDICINE CABINET, REAR SIDE - BEIGE
0	076073-01-700		TRAVEL LOCK .
2	G94705-12-B07		COUNTERTOP-LAVATORY
3	M94705-01-B29		CABINET-VANITY, W/O DOORS OR HARDWARE
4	011048-02-000		HEAD-SHOWER, W/60' HOSE
5	075241-04-000		FAUCET-TUB/SHOWER, BHASS
	075606-01-000		PANEL-SHOWER FAUCET
_	091255-01-000		SEAL-FOAM, 3.2MM X 4.8MM
6	M02630-18-B07		PAN-SHOWER, WISTRAINER & TAILPIECE
	066729-01-000	_	STRAINER-TUB/SHOWER DRAIN
	069640-01-000		SEALEH-RIBBON, 1/4" DIAMETER - INCREMENTS OF 20"
_	069735-01-000		WASHER-STRAINER TO TAILPIECE PLASTIC, 1.5°
7	P00523-19-B29		DOOR-CABINET, W/O HARDWARE - 10' X 19'
8	067487-01-000		TOILET-LOW, AQUA MAGIC IV - THETFORD 150110
9	085278-01-000		HOLDER-PAPER, RECESSED - BRASS
10	075453-02-000		BAR-TOWEL, 18° BRASS
	077840-14-W24		MOLDING-CAP, WALL - WOOD - 1.4" X 80" L-SHAPED
	057671-01-000		COVER-SCREW, #8 - PLASTIC - OFF WHITE
	075680-02-000		ROD-CLOTHES, ADJUSTABLE 27-38
	022992-08-000		MOLDING-REVERSE COVE, T-SHAPED - VINYL - 144-"TE
	009767-12-000	FT	MOLDIN:3-SIDEWALL TO CEILING/CABINET - WELT. IG - OFF WHITE
	033580-01-000		RING-TOWEL-CHR WIFLAS RING
	005278-02-000		HOLDER-PAPER, RECESSED
	090027-01-000		DISH-SOAP,CHROME
	16:0697-01-02A		DOOR-SHOWER, SOLID W/90 DEGREE - 19.1" X 54" - COSTAL
	092574-01-700	EA	KNOB-SAFTEY LATCH
	092574-0 1-701		BRACKETS-TOWEL BAR, W/STUDS
	092574-01-703		PULL-DOOR, GOLD
	092574-01-705		MAGNETIC STRIP-56, 7/8"
	009318-01-70 :?	EA	BUSHING W/ARM

EATH GROUP (CONTINUED)



1991 ITASCA TARLE OF CONTENTS

INTRODUCTION A-01 - A-02
ABBREVIATIONS A-03
ALPHABETICAL INDEX A-04 - A-08
ICN36RQ A-07 - F-22
IFN36RA F-23 - L-04

WARDROBE CABINET

			. ,
KEY	PAR'T NUMBER	U/M	DESCRIPTION
1	M94664-01-B29	EA	CABINET ASM-MEDICINE
2	P00523-31-B32	EA	DOOR-CABINET, W/O HARDWARE - 15.4" X 25.6"
	058331-30-000		MIRROR-GLASS, SAFETY - 11.9' X 22.1"
3	P00520-23-B29	EA	DOOR ASM-HARDWARE, 20.7" X 48.1"
	058331-22-000	E.A	MIRROR-GLASS SAFETY
4	P00520-28-B29	EA	DOOR ASM-HARDWARE, 14.4" X 26.8"
5	P00520-12-B29	EA	DOOR ASM-HARDWARE, 14.4" X 26.8"
6	M97354-01-B29	EA	CABINET ASM-LAVATORY
7	P00523-34-B29	EA	DOOR ASM-HARDWARE 17.7" X 22"
8	097354-11-B07	EA	COUNTERTOP ASM
9	096927-01-01A	EA	SINK-LAVATORY, RECTANGULAR - PLASTIC - BONE
	096927-01-700	EA	SINK-STOPPER
	096927-01-701	EA	TAILPIECE-SINK
10	075240-05-000	ΞA	FAUCET-LAVATORY, BRASS
	091253-01-000	EA	GASKET-FALICET, LAVATORY
	091255-02-000		SEAL-ADHESIVE BACKED FOAM, 1.5" X .18"
11	075454-02-000	EA	RING-TOWEL, W/MOUNTING HARDWARE - BRASS
	041953-03-000	FT	CONDUIT-CONVOLUTED SLIT, 1° ID (CLOTHES ROD COVER)
	009112-01-000	EA	FLANGE-1* ROD, C.LOTHES - PLASTIC - OFF WHITE
	042438-01-000	EA	DOWEL-WOOD, CLOTHES ROD - 1" DIAMETER X 4"
12	082169-01-000		LIGHT-MAKE-UP, 3 BULB - JENSEN X148-16BR - BULB #081633-01-700
			CANADIAN OPTION

011048-05-000	EA SHOWER HEAD-W/60° HOSE, W/O VACUUM BREAKER - CANADIAN
	EN SITUATED LIEVE-AND HOSE" AND AVCINW DIJEVYER - CANADIAN
075240-06-000	EA FAUCET-LAVATORY US/CSA
075241-05-000	EA FAUCET-TUBASHOWER,USA/CSA
081211-02-000	EA PLUG-PLASTIC, .36° - BLACK
009133-01-000	EA BAR-TOWEL-RACK 12IN PLASTIC
023449-01-000	EA SUPPORT-TOWEL-RACK CHROMEP-2
	075241-05-000 081211-02-000 009133-01-000

FLOOR PLAN	A-07	- A-08
ACCESSORIES	QO-A	- A-22
BATH	A-23	- B-02
BEDROOM	B-03	- B-06
CHASSIS	B-07	- B-16
C C & PAD	B-19	- C-06
DINETTE	C-07	- C-08
DRIVERS	C-09	- C-16
ELECTRICAL	C-17	- C-24
EXTERIOR BODY	D-01	- D-1)B
GALLEY	D-09	- D-16
HEATING & A/C	D-17	- D-20
INTERIOR FINISH	D-21	- E-01
LABEL .	E-02	- E-10
LP .		E-11
LOUNGE	E-12	- E-13
SEALANTS & FASTENERS	E-14	- E-18
WATER & SEWAGE	E-17	- E-21
WINDOW, VENT AND		
EXTERIOR DOOR	E-22	• F-22

BATH GROUP (CUNTINUED)

TOILET & COMPONENTS

	•		• • • •
KEY	PART NUMBER	UM	DESCRIPTION
	067487-01-000	EA	TOILET-LOW, AQUA MAGIC IV - THETFORD 150110
	067487-01-700	EA	C.L.F.L. SEAL & BOLT PACKAGE - AQUA MAGIC 08975
	063740-01-710	EA	LINK, THETFORD 12513
	063740-01-711	EA	SPRING-RETURN LEVER, THETFORD 12523
	063740-01-705	EA	SEAT-IVORY, W/O COVER - THETFORD 12447
	063740-01-760	EA	LEVER-WATER, THETFORD 12514
	063740-01-701	EA	LEVER-FLUSH, THETFORD 12515
	063740-01-713	EA	SEAL-BALL VALVE TO BOWL, THETFORD 12502
	063740-01-714	EA	VALVE ASM-WATER, THETFORD 12492
	063740-01-706	EA	BOLT PACKAGE-CLOSET, THETFORD 12524
	083641-01-000	EA	FLANGE-CLOSET, 4' X 3'

BATH GROUP (CONTINUED) PRIVACY DOOR - FRONT

KEY PART NUMBER

074045-01-000

093586-04-000

093585-01-000

078026-39-Y12

B-01

U/M DESCRIPTION

	094763-02-B29	EA	HEADER-DOOR, BATH - 2.5" X 29.5" - WOOD	1991 ITA	SCA
	094763-03-B29	CA	FROM: 00-00-00 THRU: 09-22-90 HEADER-DOOP, BATH - 2.5" X 31" - WOOD	TABLE OF CO	ONTENTS
	OF7 /03-03-D27		FROM: 09-23-90 THRU: 99-99-99		
	095625-01-01A	E A	TRIM-HEADER, U CHANNEL W/LIP - 1.3° X 29.5° - METAL - TAN	INTRODUCTION	A-01 - A-02
	V33023-01-01A	ĘA	FROM: 00-00-00 THRU: 09-23-90	ABBREVIATIONS	A-03
	095625-02-01A	EA	TRIM-HEADER, U CHANNEL WILIP - 1.3" X 30,6" - METAL - TAN	ALPHABETICAL INDEX	
	U33023-02-0 IA		FROM: 09-24-90 THRU: 99-99-99	ICN36RQ	A-07 - F-22
	M94668-01-B29	EA	DOOR-BATH, FRONT - W/METAL TRIM & HINGES	IFN36RA	F-23 - L-04
	M3-1000-01-D23	E7	FROM: 00-00-00 THRU: 09-23-90		
	P02749-01-B29	EA	DOOR-BATH, FRONT - W/METAL TRIM & HINGES		
	. 05143-01-053	EA	FROM: 09-24-90 THRU: 99-99-99		
	074497-17-000	SE.	PANELING-WOODGRAIN, 4' X 8' - INCREMENTS OF 32 SF		
	095475-01-01A		TRIM-DOOR, BATH - 74.9° - METAL - TAN		
	009059-02-000		HINGE-2 INCH, BRASS		
	061604-01-000		SLIDE-BOLT, ANTIQUE BRASS		
	093213-01-000	_	CATCH-ROLLER, NYLON PLASTIC - W/SPRING - WHITE		
	030210-01-000		MOUNTED TO WALL TO CATCH METAL LIP OF BATH DOOR		
			PRIVACY DOOR - REAR		
KEY	PART NUMBER	UA	A DESCRIPTION		
	M94669-01-B29	EA	DOOR-BATH, REAR - WIMETAL TRIM & HINGES		
			FROM: 00-00-00 THRU: 09-23-90		
	P02751-01-B29	EA	DOOR-BATH, REAR - W/METAL TRIM & HINGES		
			FROM: 09-24-90 THRU: 99-99-99		
	009059-01-000	EA	HINGE - DOOR - 2" X 2.7" - BRASS		
			FROM: 00-00-00 THRU: 09-23-90		
	009059-02-000	EA	HINGE - DOOR - 2" X 1.4" - BRASS		
			FROM: 00-00-00 THRU: 09-23-90		
	102920-01-01A	EA	HINGE - DOOR - SPRING LOADED - BRASS	1991 !CN366	RO INDEX
			FROM: 09-24-90 THRU: 99-99-99		
	101430-01-01A	EA	HINGE - DOOR - 2" - BRASS	FLOOR PLAN	A-07 - A-G3
			FROM: 09-24-90 THRU: 99-99-99	ACCESSORIES	A-09 - A-22
	093168-01-01A	EA	TRIM-DOOR, BATH - 75.4" - HINGE SIDE - METAL - TAN	BATH	A-23 - B-02
			FROM: 00-00-00 THHU: 09-23-90	BEDROOM	B-03 - B-06
	093168-03-01A	EA	TRIM-DOOR, BATH - 75.4" - HINGE SIDE - METAL - [AN	CHASSIS	B-07 - B-18
			FROM: 09-24-90 THRU: 99-99-99	C C & PAD	B-19 - C-08
	U74045-01-000		PLUG-OAK, 1/2" DIAMETER	DINETTE	C-07 - C-08
	0 9448 5-01-01A	EA	KNOB-DOOR, POLISHED BRASS	DRIVERS	C-09 - C-16
			FROM: 00-00-00 THRU: 09-23-90	ELECTRICAL	C-17 - C-24
	102755-01-01A	EA	KNOB-DOOR	EXTERIOR BODY	D-01 - D-08
			EDOM: AN OA OO TUBU. OO OO OO	ALLEY	0.00 0.10

FROM: 09-24-90 THRU: 99-99-99

D-09 - D-16

D-17 - D-20

D-21 - E-01

E-02 - E-10

E-12 - E-13

E-17 - E-21

E-22 F-22

E-11

GALLEY

LABEL

LOUNGE

LP

HEATING & A/C

INTERIOR FINISH

WATER & SEWAGE

WINDOW, VENT AND EXTERIOR DOOR

SEALANTS & FASTENERS E-14 - E-16

B-02

EA PLUG-OAK, 1/2" DIAMETER

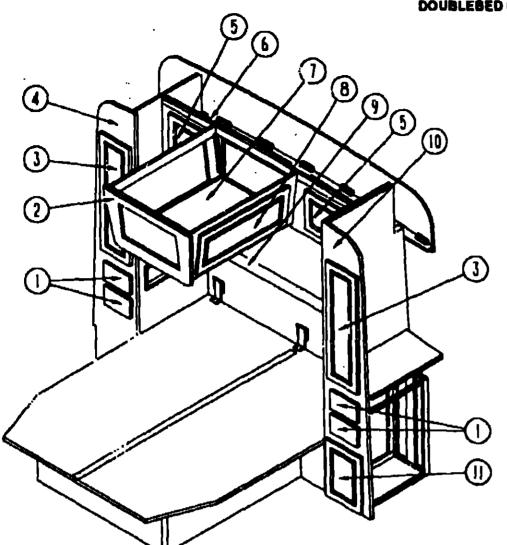
EA STRIKE-SPRING STEEL

EA CATCH-SPRING, ROLLEH

EA TRIM - WOOD - 2.5" X 78.8" - OAK

BEDROOM GROUP

DOUBLEBED CABINETRY AND COMPONENTS



	(FV	PART NUMBER	LL/A	DESCRIPTION				
	1	P00522-05-B29		DRAWER-CABINET, W/O HARDWARE - 8.6' X 19.5'	1991 ITA	SCA		
•	2	089599-01-B29		END CAP-CABINET, OVERHEAD - CENTER ISLAND				
	3	P00523-14-B29		DOOR-CABINET, W/O HARDWARE - 9.8" X 33.5"	TABLE OF CONTENTS			
	•	M04163-03-B29		CABINET-SHIRT CLOSET, PASSENGER SIDE - W/O DOORS OR HARDWARE				
	4	M04163-04-807		CABINET-SHIRT CLOSET, PASSENGER SIDE - W/O DOORS OR HARDWARE (CSA)	INTRODUCTION	A-01 -		
		041953-03-000		CONDUIT-CONVOLUTED SLIT, 1° ID (CLOTHES ROD COVER)	ABBREVIATIONS		EO-A	•
		009112-01-000		FLANGE-1" ROD, CLOTHES - PLASTIC - OFF WHITE	ALPHABETICAL INDEX			
		042438-01-000		DOWEL-WOOD, CLOTHES ROD - 1" DIAMETER X 4"	ICN36RQ	A-07 ·		
:	5	P00523-07-B29		DOOR-CABINET, BACKWALL - W/O HARDWARE - 11" X 11"	IFN36RA	F-23 ·	L-04	
(8	M04165-09-B29		CABINET-OVERHEAD, BACKWALL - W/O DOORS OR HARDWARE				
		092082-02-01A		SHELF-CABINET, BACKWALL OVERHEAD				
	7	M04165-01-B29	ĒÁ	CABINET-OVERHEAD, BED ISLAND - W/O DOORS OR HARDWARE				
		P00520-04-B07	EΑ	DOOR ASM W/O HARDWARE (USED WHEN ISLAND OVERHEAD IS NOT USED)				
	8	P00523-06-B29	EΑ	DOOR-CABINET, W/O HARDWARE - 12" X 29.1"				
	9	092525-01-807	EA	COUNTERTOP-BACKWALL				
		094791-01-B29	EA	TRIM-CABINET TO BACKWALL COUNTERTOP - 1.5' X 4.25' - WOOD - PASSENGER SIDE				
		094791-02-B29		TRIM-CABINET TO BACKWALL COUNTERTOP - 1.5" X 4.25" - WOOD - DRIVER SIDE				
	10	092865-01-B29	EA	CABINET-SHIRT CLOSET, DRIVER SIDE - W/O DOORS OR HARDWARE				
	11	P00523-16-B29	EA	DOOR-CABINET, W/O HARDWARE				
		M03489-02-B29	EA	TOP-CABINET, QUEEN BED - DRIVER SIDE				
		M92734-01-B29	EA	CABINET ASM, QUEEN BED				
		M03489-01-B29	EA	TOP-CABINET, QUEEN BED - PASSENGER SIDE				

TV STAND

EA HINGE-CONTINUOUS, ALUMINUM - 1" X 72" - W/HOLES

KEY PART NUMBER UM DESCRIPTION

EA STAND-TV, W/MIRROR

EA INSERT-TV STAND TAN

EA CATCH-TV SHELF, BRASS

EA SUPPORT-HINGED

EA PAD-FELT, 3/8" DIAMETER - BROWN

EA MIRROR - GLASS - SAFTY - 14" X 17"

EA HINGE-ALUMINUM, WIHOLES - 17.2" - TAN

084357-02-B25

084356-04-000

023320-01-000

084412-01-000

084451-01-000

084625-02-000

084413-01-000

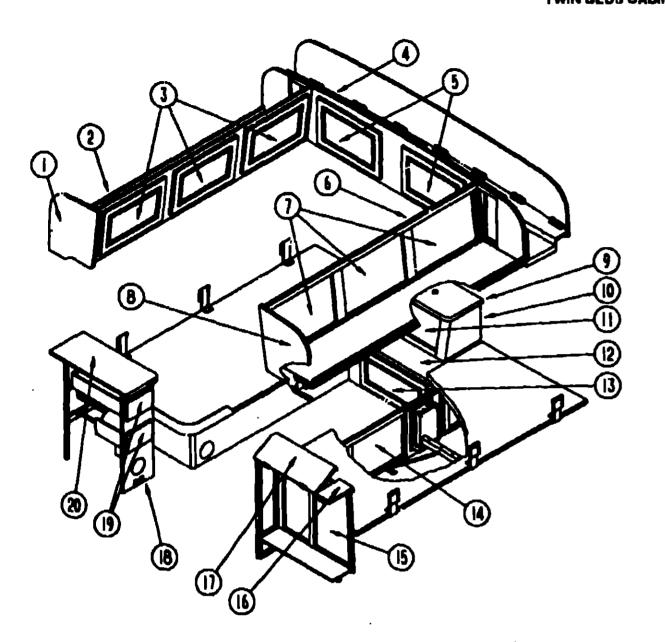
058331-10-000

1991 ICN36RQ INDEX

FLOOR PLAN	A-07	- A-08
ACCESSORIES	A-09	- A-22
BATH	A-23	- B-02
BEDROOM	B-03	- B-06
CHASSIS	B-07	- B-18
C C & PAD	B-19	- C-08
DINETTE	C-07	- C-08
DRIVERS	C-03	- C-16
ELECTRICAL	C-17	- C-24
EXTERIOR BODY	D-01	- D-08
GALLEY	D-09	- D-16
HEATING & A/C	D-17	- D-20
INTERIOR FINISH	D-21	- E-01
LABEI.	E-02	- E-10
LP		E-11
LOUNGE	E-12	- E-13
SEALANTS & FASTENERS	S E-14	- E-16
WATER & SEWAGE	E-17	- E-21
WINDOW, VENT AND		
EXTERIOR DOOR	E-22	- F-22

BEDROOM GROUP (CONTINUED) TWIN BEDS CABINETRY AND COMPONENTS

B-06



			·
KEY	PART NUMBER	U/M	DESCRIPTION
1	092747-01-B07	EA	END CAP-CABINET, OVERHEAD - FRONT
2	M04165-26-B29	EA	CABINET-OVERHEAD, PASSENGER SIDE - W/O DOORS OR HARDWARE
3	P00523-01-B29	EΑ	DOOR-CABINET, W/O HARDWARE - 14.4° X 21.9°
4	M04165-08-B29	ZΑ	CABINET-OVERHEAD, BACKWALL - W/O DOORS OR HARDWARE
5	P00523-04-B29	EA	DOOR-CABINET, W/O HARDWARE - 13.4" X 21.9"
6	M04165-17-B29	EA	CABINET-OVERHEAD, DRIVER SIDE - W/O DOORS OR HARDWARE
7	P00523-01-B29		DOOR-CABINET, W/O HARDWARE - 14,4° X 21,9°
8	092747-01-B29		END CAP-CABINET, OVERHEAD - FRONT
9	096869-12-807	EA	COUNTERTOP-NIGHTSTAND, UPPER
10	096869-01-B29	EA	CABINET-NIGHTSTAND, W/O DOORS OR HARDWARE
11	096869-14-B29	EA	DOOR-TAMBOUR, W/O HARDWARE - 11.8" X 15"
12	096869-11-B07	EA	COUNTERTOP-NIGHTSTAND, LOWER
13	M82184-30-B29	EA	DRAIVER ASM - 11" X 21,9"
14	P00523-18-B29	EA	DOOR-CASINET, W/O HARDWARE - 12.8" X 17.7"
15	M92861-01-B29	EA	CABINET-CLOTHES HAMPER, W/O HARDWARE OR FLIP-UP TOP
16	092661-11-807	EA	COUNTERTOP-HAMPER, STATIONARY
17	092861-12-807	EΑ	TOP-HAMPER, FLIP-UP - W/HINGE
18	M92858-01-B29	EA	CABINET-NIGHTSTAND, W/O DOORS , HARDWARE OR COUNTERTOP
19	P00522-04-B29		DRAWER-CABINET, W/O HARDWARE - 7.9° X 18.9°
			FROM: 00-00-00 THRU: 01-06-91
19	P03397-31-B29	EA	DRAWER-CABINET, W/O HARDWARE - 7.7° X 16.3°
			FROM 01-07-91 THRU: 99-99-99
20	092858-11-B07	EA	COUNTERTOP-NIGHTSTAND
	092525-02-B07	EΑ	COUNTERTOP-BACKWALL
	094791-01-B29	EA	TRIM-CABINET TO BACKWALL COUNTERTOP - 1.5" X 4.25" - WOOD
			PASSENGER SIDE
	094791-02-B29	EA	TRIM-CABINET TO BACKWALL COUNTERTOP - 1.5" X 4.25" - WOOD
	M92863-01-829	EA	CABINET - TWIN BED, PASSENGER SIDE - W/O DOORS OR HARDWARE
	M92231-01-B29	EΑ	CABINET - TWIN BED, DRIVERS SIDE - W/O DOORS OR HARDWARE
	M03863-01-B29		TOP-CABINET, TWIN BED - PASSENGER SIDE
	M03864-01-829		TOP-CABINET, TWIN BED - DRIVER SIDE

1991 ITASCA TABLE OF CONTENTS

INTRODUCTION ABBREVIATIONS	A-01 -	A-02 A-03
ALPHABETICAL INDEX	A-04 -	A-06
ICN36RQ	A-07 -	F-22
IFN36RA	F-23 .	L-04

LOUR FLAN	A-U/	- 440
CCESSORIES	A-09	- A-22
ATH	A-23	- B-02
EDROOM	B-03	- B-06
HASSIS	R-07	- B-18
C & PAD	B-19	- C-06
INETTE	C-07	- C-08
RIVERS	C-09	· C-16
LECTRICAL	C-17	- C-24
XTERIOR BODY	D-01	- D-08
BALLEY	D-09	- D-16
EATING & A/C	D-17	- D-20
NTERIOR FINISH	D-21	- E-01
ABEL	E-02	• E-10
.P .		E-11
OUNGE.	E-12	- E-13
SEALANTS & FASTENERS	E-14	- E-16
NATER & SEWAGE	E-17	· E.21
GNA THEY, WOONIN		
EXTERIOR DOOR	E-22	- F-22

CHASSIS GROUP

FORD CHASSIS COMPONENTS & FORD TIRE & WHEEL

KEY	PART NUMBER	U/M DESCRIPTION
	007125-05-000	EA CLAMP-MUFFLER, 2' DIAMETER
	007125-07-000	EA: CLAMP-MUFFLER, 2.50° DIAMETER
	007125-11-000	EA C!AMP-MUFFLER, 2.75°
	053322-12-000	EA SHIELD-HEAT, EXHAUST - 32° X 9°
	060081-01-000	EA STRAP-MOUNTING, FUEL LINE - 2" X 32"
	087475-02-000	EA BRACKET-TIE DOWN, BATTERY - 13.5" X 1.3"
	090604-04-000	EA TRAY ASM-BATTERY
	007125-05-000	EA CLAMP-ASM-MUFFLER 2.00 DIA
	093009-01-000	EA PANEL-COWL, DRIVER
	093137-02-000	EA PANEL-COWL, PASSENGER
	094918-03-000	EA CLAMP-EXHAUST, 2.5'
	051377-01-000	EA STEM-VALVE
	083425-02-000	EA TIRE-MICHELIN, LT235 / 85R16 LRE
	C95853-01-000	EA WHEEL-STEEL, 16'X 6K - E8TZ - 1015 - A - ACCURIDE 28375-12

FUEL NECK & HOSE

Y	PART NUMBER	I DESCRIPTION	
	095604-01-000	HOSE-FUEL FILL, FORMED 2" ID	
	044317-01-000	HOSE-FUEL, 3/8 ID	
	095606-01-000	NECK-FUEL FILL, W/CHECK VALVE - L-SHAPED - 18.2	" LONG
	088753-01-000	TUBE-ALUMINIZED STEEL, 5/8° - 18 GAUGE	
	096055-02-000	SUPPORT-EXHAUST PIPE, BENT	
	096087-02-000	BRACKET-STRAP, EXHAUST PIPE - W/CENTER BENT	LIP - 13' X 5.
	024138-01-000	HOSE-FUEL-5/16 ID	
	096087-01-000	BRACKET-STRAP, EXHAUST PIPE	
	096087-03-000	BRACKET-STRAP, EXHAUST PIPE	

CANADIAN OPTION

	•		
EY	PART NUMBER	UM	DESCRIPTION
	007131-01-000	EA	HANGER-TAILPIPE
	079059-02-000	EA	HOSE-90 DEGREE, .61"ID X 4" X 6"
	088753-01-000	FT	TUBE-ALUMINIZED STEEL, 5/8° - 18 GAUGE
	100138-01-000		MODULE-DAYTIME RUNNING LIGHT
	100158-01-000		WIRE ASM-DAYTIME RUNNING LIGHTS
	100159-01-000		WIRE ASM-DAYTIME RUNNING LIGHTS, WIFUSE
	100159-00-000		WIRE ASM-DAY RUN LAMP, FUSE CHEVY
			· · · · · · · · · · · · · · · · · · ·

CHASSIS GROUP (CONTINUED) FORD TAG AXLE

085750-01-724 EA ARM-LEVELOR, MAGNETIC - RIGHT RND - HENSCHEN 0558 085750-01-725 EA ARM-LEVELOR, MAGNETIC - LEFT RND - HENSCHEN 05583

EA CONTROLLER-BRAKE, WEATHERTRON

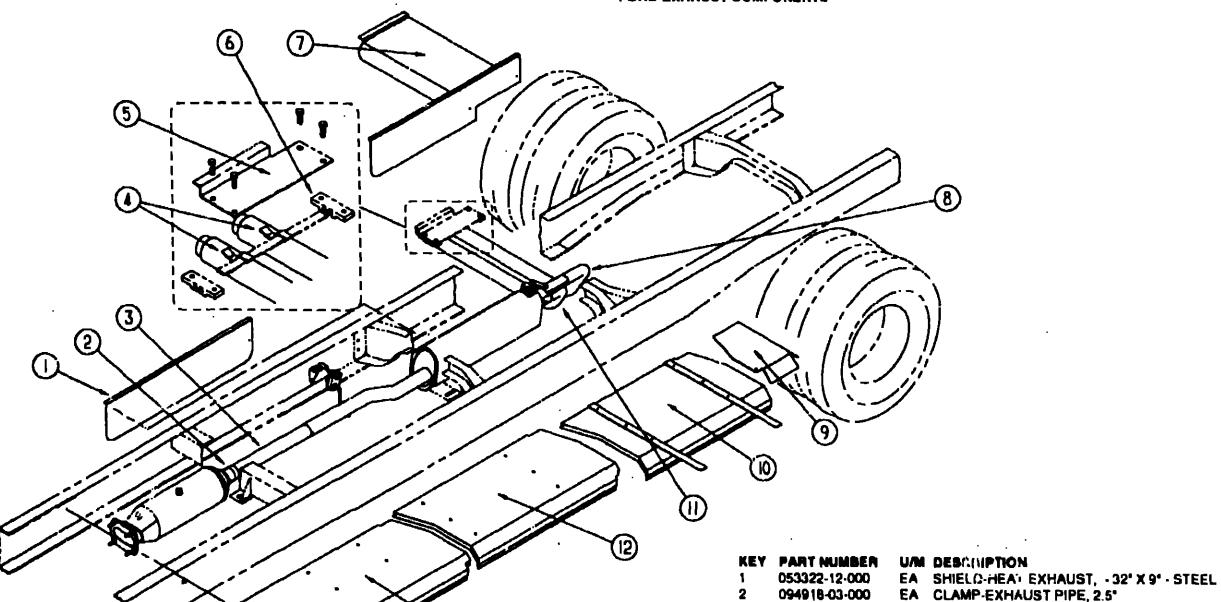
B-07

085753-01-000

			LOUD ING WATE		
KEY	PART NUMBER	U/M	DESCRIPTION		
	085761-02-000	EA	COMPRESSOR-AIR, 12 VOLT 1/6HP - GAST 1HAB-74-M114	1991 ITASC	: A
	085763-01-000		TEE-2 FEMALE & 1 MALE ENDS, 3/8 X1/4 - WEATHERHEAD	TABLE OF CON	
	085768-01-000	EΑ	COUPLING-BRASS 1/4 FNPT	I ABLE OF CON	IENIS
	085767-01-000	EA	TEE-ADAPTER 3/8 BRK TX1/4NPT 1482X6X4 WHEAD		
	085769-01-000	EA	VALVE RELIEF, 1/4 MPT - 115 LB		01 - A-02
	085756-01-000		VALVE-CHECK, 1/4 NPT-MALE - HENSCHEN 601232	ABBREVIATIONS	A-03
	085757-01-000		SWITCH-PRESSURE CONTROL, HENSCHEN 510259	ALPHABETICAL INDEX A-	
	085765-01-000		TEE-2 F & 1 MALE ENDS, 1/4 MPT X 1/4 - BRASS - WEATHERH		07 - F-22
	071387-04-000		ELBOW-MALE, 3/8° X 1/4°	IFN36RA F-	23 - L-04
	071387-05-000		ELBOW-MALE, 1/4" X 1/4"		
	071390-03-000		TUBING-AIR BRAKE, 3/8" OD - RED		
	071390-04-000		TUBING-AIR BRAKE, 1/4" OD - BLACK		
	071391-02-000		NIPPLE-HEX,.25 PIPE		
	071392-03-000		PLUG-HEX HEAD, 1/4NPT BRASS		
	085755-01-000		SOLENOID-AIR VALVE, 1/4 NPT-F - HENSCHEN 500941		
	085759-01-000		LIGHT-WARNING, "LOW AIR", HENSCHEN 510633		
	071375-02-000		TANK-AIR		
	071375-03-000		ISOLATOR-AIR TANK MOUNT		
	085758-02-000		SWITCH-'LOW AIR', NASON SP-17B-20F		
	085773-01-000		VALVE-DRAIN, AIR TANK - 1/4 MPT - WEATHERHEAD		
	085766-01-000		ADAPTER-1/4 FPT X 1/4 MPT, BRASS - WEATHERHEAD		
	071374-03-000		FITTING-BULKHEAD, 1/4" X 1/4"MNPT		
	085755-01-000		SOLENOID-AIR VALVE, 1/4 NPT-F - HENSCHEN 500941		
	086241-01-000		VALVE-AIR, 1/4 MPT - TIRE STEM - SCHRADER 1498E-6		
	094558-06-000		VALVE-HEIGHT CONTROL, PASSENGER SIDE - HENSCHEN 3820031		
			FROM: 00-00-00 THRU: 10-07-90		
	085754-01-000	EA	VALVE		
	085754-04-000		PIVOT		
	085754-05-000		LINK		
	085754-01-000		VALVE-HEIGHT CONTROL, PASSENGER SIDE - HENSCHEN 0320046		
		,	FROM: 10-08-90 THRU 99-99-99	1991 ICN36RQ	INDEX
	094558-07-000	EA	VALVE-HEIGHT CONTROL, DRIVER SIDE - HENSCHEN 3820032		
	05 1200 07 001		FROM: 00-00-00 THRU: 10-07-90	FLOOR PLAN	A-07 - A-08
	085754-02-000	EA	VALVE	ACCESSORIES	A-09 - A-22
		_	LINK	BATH	A-23 - B-02
	085754-02-000		VALVE-HEIGHT CONTROL, DRIVER SIDE - HENSCHEN 0820047	BEDROOM	B-03 - B-06
		_,,	FROM: 10-08-90 THRU: 99-99-99	CHASSIS	B-07 - B-18
	085754-04-000	EA	PIVOT-LINK MTG, FORD/OSH KOSH - HENSCHEN 5820084	C C & PAD	B-19 - C-06
	3321312121		FROM: 10-08-90 THRU: 99-99-99	DINETTE	C-07 - C-08
	085754-05-000	EΑ	LINK-VALVE CONTROL, 7" W/BOLT - HENSCHEN 0820021-7	DRIVERS	C-09 - C-16
	323, 2 , 32 332		FROM: 10-08-90 THRU: 99-99-99	ELECTRICAL	C-17 - C-24
	098439-04-000	EA	SUSPENSION-TAG, FORD - HENSCHEN 5820064	EXTERIOR BODY	D-01 - D-08
	098439-04-700		BELLOVIS-AIR SPRING, TAG SUSPENSION - HENSCHEN 082005	GALLEY	D-09 - D-18
	085750-01-712		SPRING BUSHING	HEATING & A/C	D-17 - D-20
	085750-01-714		TRANSVERSE ROD	INTERIOR FINISH	D-21 - E-01
	085750-01-715		TRANSVERSE ROD BUSHING	LABEL	F-02 - E-10
	085750-01-718		STRADDLE PIN	LP	E-11
	085750-01-720		STIRRUP-SPRING, HENSCHEN 8600-079	LOUNGE	E-12 - E-13
	085750-01-718		BOLT-SPRING STIRRUP, HENSCHEN 9110-150	SEALANTS & FASTENER	
	085750-01-719		NUT-SPRING STIRRUP, HENSCHEN 92110-130	WATER & SEWAGE	E 17 · E-21
	098439-02-000		A AXLE-TAG, FORD - HENSCHEN 5820066	WINDOW, VENT AND	
	098439-02-700		HUB & DRUM WICUPS-DRIVER OR PASSENGER SIDE, FORD	EXTERIOR DOOR	E-22 - F-22
	094558-02-700		WHEEL BRG-INNER JD.&FORD TAG		
	094558-02-701		WHEEL BRG-OUTER J.D.&FORDTAG		
	085750-01-705		A GREASE SEAL		
	094558-02-704		A DUST COVER WIZERK JD&FORDTAG		1
	085750-01-708		A BRAKE R.H. 12X2		
	085750-01-709		A BRAKE L.H. 12X2		
	085750-01-700		A MAGNET KIT (OVAL)		
	085750-01-701		A SHOE & LININGS(F/) BRAKE)		
	085750-01-723		A MAGNET KIT, ROUND - HENSCHEN M-115		
	085750-01-724		A ARM-LEVELOR, MAGNETIC - RIGHT RND - HENSCHEN 0558		

B-08

CHASSIS GROUP (CONTINUED) FORD EXHAUST COMPONENTS



1991 ITASCA TABLE OF CONTENTS

INTRODUCTION	A-01 -	A-02
ABBREVIATIONS		A-03
ALPHABETICAL INDEX	A-04 -	A-06
ICN36RQ	A-07 -	F-22
IENGERA	F.23 -	1.04

1991 ICN36RQ INDEX

		•
FLOOR PLAN	A-07	- A-08
ACCESSORIES	A-09	- A-22
BATH	A-23	- B-02
BEDROOM	8-03	- B-06
CHASSIS	B-07	- B-18
C C & PAD	B-19	- C-06
DINETTE	C-07	- C-08
DRIVERS	C-09	- C-16
ELECTRICAL	C-17	- C-24
EXTERIOR BODY	D-01	- D-08
GALLEY	D-09	- D-16
HEATING & A/C	D-17	- D-20
INTERIOR FINISH	D-21	- E-01
LABEL	E-02	- E-10
LP	•	E-11
LOUNGE	E-12	- E-13
SEALANTS & FASTENERS	E-14	· E·18
WATER & SEWAGE	E-17	- E-21
WINDOW, VENT AND		
EXTERIOR DOOR	Ę-22	- F-22

096753-01-000

096055-02-000

096087-02-000

095190-01-000

099312-01-000

099345-01-000

099430-01-000

098795-02-000

099344-01-000

098795-03-000

098796-04-000

EA PIPE-EXHAUST, DOUBLE WALL - 24 8° FORD

EA BRACKET-STRAP, EXHAUST PIPE - 5 6" X 13" - W/NUTS

EA SHIELD-EXHAUST, REAR - 14" X 19.1" - FROM EDGE TO BEND

EA SUPPORT-EXHAUST PIPE, 1' X 15 8'

EA SHIELD-EXHAUST. - 9' X 30 6' - STEEL

EA SHIELD-EXHAUST 15.67" X 35 39"

EA PIPE-EXHAUST, FRONT - 40.7" LONG

EA PIPE-EXHAUST, REAR - 42" LONG - FORD

EA SHIELD-EXHAUST, - GALVANIZED STEEL

EA SHIELD-EXHAUST, CONVERTER - 28 3' X 19 9'

EA HANGER EXHAUST, 4" X 1.4"

007125-67-000 EA CLAMP-MUFFLER, 2.50° DIAMETER

007125-11-000 EA CLAMP-MUFFLER, 2.75°

CHASSIS GROUP (CONTINUED)

		PARK BRAKE CABLE (FORD)
EY	 	U/M DESCRIPTION EA CABLE-BRAKE, PARK - FORD CHASSIS
		STABILIZER SHOCKS (FRONT ONLY)
EY		UM DESCRIPTION EA SHOCK ABSORBER-STABILIZER, FRONT - 4-WAY
		HYDRAULIC LEVELING JACKS
ŒY	100532-01-000 100533-04-000	UM DESCRIPTION EA LEVELING SYSTEM-HYDRAULIC EA BRACKETS-FRONT LEVELING JACK (CHEVY) EA BRACKETS-REAR LEVELING JACK (FORD)
	100533-03-000	FROM: 00-60-00 THRU: 10-05-90 EA BRACKETS-FRONT LEVELING JACK (FORD) FROM: 10-06-90 THRU: 99-99-99
	100534-06-000 100535-02-000 100536-02-000 096808-01-000 006037-02-000 100532-01-700 100534-02-000 089339-01-700	EA BRACKETS-REAR LEVELING JACKS (FORD) EA BRACKET-PUMP, LEVELING JACK EA HOSE KIT-LEVELING JACKS EA SPACER-PEDESTAL, DRIVER EA CABLE BAT-1AWG STRD, RED EA VALVE FMAN LEVEL W/DELUXE EA BRACKETS-REAR LEVELING JACK EA JACK-HYDRAULIC
		MANUAL LEVELING JACKS
KEY	099025-01-000 099025-02-000	EA STABILIZER-JACK, DRIVER EA BRACKET-STABILIZER JACK, W/2 SQUARE TUBES EA BRACKET-JACK, REAR
		RADIATOR OVERFLOW COMPONENTS
KEY	PART NUMBER 099100-01-000 096630-01-000 076310-01-000 079059-02-000 085000-01-000	EA CAP-BOTTLE, OVERFLOW - GM 14054390 EA BOTTLE-OVERFLOW, RADIATOR - GM 14042454 EA BAFFLE-RADIATOR, .12° X 15° X 62° - RUBBER
	-	PARK BRAKE LEVER & CABLE (CHEVY)
KEY	PART NUMBER 093631-01-000 093802-01-000	EA LEVER-PARK BRAKE, FOOT OPERATED
		CHEVY PROVIDED AUTOMATIC PARK BRAKE AFTER 5-13-90
KEY	PART NUMBER 096770-02-000 093008-01-000 093393-01-000	EA SUPPORT-STEERING COLUMN

CHASSIS GROUP (CONTINUED) SPEED CONTROL

			•			
	PART NUMBER		DESCRIPTION			
	094359-03-000	EA	SPEED CONTROL-SMART STICK, EFI - GAS - DANA# 59L-11129B	1991 ITAS	CA	
			FROM: 00-00-00 THRU: 04-01-91	TABLE OF CONTENTS		
			USED ON 1990 CHASSIS WITH IGNITION SWITCH IN DASH - IF			
			IGNITION SWITCH IS ON STEERING COLUMN USE 102362-01-000	INTRODUCTION A	-01 - A-02	
	083211-01-703		SERVO CABLE ASM ONLY, DANA# 59C-02538	ABBREVIATIONS	A-03	
	094369-01-701		SWITCH & LEVER ASM, DANA# 58D-11118-F	ALPHABETICAL INDEX A		
	094369-01-702		REGULATOR ASM-ELECTRONIC, DANA# 57C-08X12-R		-07 - F-22	
	091900-01-702		WIPER CONTROL MODULE-DANA# 66C-00061 HEADLIGHT DIMMER MODULE ASM-DANA# 63C-00001		-23 - L-04	
	094369-01-704		VACUUM RESERVOIR-DANA# 59C-02249			
	094369-01-705 083212-04-701		MAIN WIRING HARNESS, DANA# 59D-02570			
	083212-01-704		STOP LAMP/CRUISE RELEASE SWITCH, DANA# 59C-02543			
	065829-01-704		SIGNAL GENERATOR ASM, DANA# 59L-08X221P			
	069629-01-706		SIGNAL GENERATOR ONLY, DANA# 59D-02392-1			
	069629-01-705		KEY-ADAPTOR			
	102362-01-000		SPEED CONTROL-1991 CHEVY, DANA 59L-111010B			
	102302-01-000	En	FROM: 04-02-91 THRU: 99-99-99			
			USED ON 1991 CHASSIS WITH IGNITION SWITCH ON STEERING			
	· ,		COLUMN, IF SWITCH IS ON DASH USE 094369-03-000			
	102362-01-701	FA	REGULATOR-ELECTRONIC, DANA 57C-08X13-R			
	102362-01-703		HARNESS-PIVOT SW TO WIPER CONTROL, DANA 59C-02973			
_	102362-01-704		HARNESS-MAIN WIRING, DANA 59D-02975			
•	102362-01-707		SWITCH & LEVER-CONTROL, DANA 53D-08X63-F			
	083212-01-705	_	RELEASE VALVE ONLY, DANA# 59C-02297			
	094369-01-701		SWITCH & LEVER ASM, DANA# 58D-11118-F			
	094369-01-706		SERVO-DANA# 53D-11116-R			
	094369-02-700		CABLE-SERVO, DIESEL - DANA# 59C-2262			
	094369-02-702		EXTENSION-WIRE HARNESS, DANA# 59C-02279			
	094863-01-704		HOUSING-4 PIN, SPEED CONTROL - TOYOTA - DANA 59C-022			
			·	4004 (01)0004	MINEW	
			MIBCELLANEOUS COMPONENTS	1991 ICN36R0	INDEX	
404	0457 WW650	110	4 RESCRIPTION	FLOOR PLAN	A-07 - A-08	
RET	PART NUMBER			ACCESSORIES	A-09 - A-22	
	015365-01-000		PIN-TIRE CARRIER, CADIUM PLATED UNION-INVERTED FL TUBE, 1/4°	BATH	A-23 - B-02	
	075466-01-000 075467-01-000		NUT-INVERTED FLARE, 1/4"	BEDROOM	B-03 - B-06	
	088497-02-000		NUT-INVERTED FLARE, 1/4"	CHASSIS	B-07 · B-18	
	084884-01-000		PLUG-BRASS, 3/8'	C C & PAD	B-19 - C-06	
	000C12-05-16B		BOI.T-HEX, 5/18-18 X 1 - ZINC 5	DINETTE	C-07 - C-08	
	000D39-05-00B		NUT-HEX, SER FLG LK - 5/16 - 18 ZN	DRIVERS	C-09 - C-16	
	062401-07-000		CLAMP-HOSE, WORMGEAR 5'- 7'	ELECTRICAL	C-17 - C-24	
	088244-01-000		TAPE-FOAM, VINYL COATED - 2" WIDE - INCREMENTS OF 108 FT	EXTERIOR BODY	D-01 - D-08	
	000D39-05-00B		NUT-HEX, SER FLG LK - 5/16 - 18 ZN	GALLEY	D-09 - D-16	
	051387-06-000		BOLT-CARRIAGE, W/O HOLE - 5/16-18 X 9.5 ZN	HEATING & A/C	D-17 - D-20	
	102333-01-01A		BOLT-CARRIAGE, 7/16 - 14 - STAINLESS STEEL CAP- BEIGE	INTERIOR FINISH	D-21 - E-01	
	000E13-17-00B		WASHER-FL-3/8 AR ZN	LABEL	E-02 · E-10	
	071015-08-000	_	GROMMET-1.75'ID, FITS .08" MATERIAL, RUBBER	LP	E-11	
	000D39-05-00B		NUT-HEX, SER FLG LK - 5/16 - 18 ZN	LOUNGE	E-12 - E-13	
	000D39-05-00B		NUT-HEX, SER FLG LK - 5/16 - 18 ZN	SEALANTS & FASTENER		
	000C12-10-24B		BOLT-HEX, 5/8-11 X 1 1/2 ZN - 5	WATER & SEWAGE	E-17 · E-21	
	079942-01-000		SHOCK ABSORBER-STABILIZER, FRONT - 4-WAY	WINDOW, VENT AND		
	-, ,		· · · · · · · · · · · · · · · · · · ·	EXTERIOR DOOR	E-22 - F-22	<u>!</u>

CHASSIS GROUP (CONTINUED) FUEL FILL COMPONENTS

CHASSIS GROUP (CONTINUED) EXHAUST COMPONENTS

	·		
KEY	PART NUMBER	U/M DESCRIPTION	KEY
	093810-03-000		
	072447-04-000		
	024138-01-000		
	083578-01-000 084235-01-000		
	006254-01-000	•	
	086255-01-000	· · · · · · · · · · · · · · · · · · ·	
	086486-02-000	·	KEY
	098804-01-000	— · · · · — · — · · · · · · · · · · · ·	
	098805-01-000		
		EA GROMMET-SEAL, VALVE • FUFL • FORD# E1FZ-9B076·B EA BRACKET ASM-JACK, REAR	
		FT HOSE-FUEL, .5' ID	
	073030-01-000	11 110011 011, 3 10	KEY
		TIRE .	
	PARTANIMPED		
REY	PART NUMBER 007324-04-000		
	061377-01-000		
	M04019-01-000		
	007063-01-000		
	040731-01-000		
	062401-03-000		
		EA CLAMP-HOSE, WORMGEAR 2'- 3'	
	067797-01-000 088753-01-000	FT SPACER-STRAP, W/FOAM ADHESIVE31" X 1.5" - NEOPRENE	
	000153-01-000	FT TUBE-ALUMINIZED STEEL, 5/8° - 18 GAUGE	
		DRIVESHAFT	
			
NET		U/M DESCRIPTION EA DRIVESHAFT-YOKE/YOKE	
	074833-02-000	EA SPACER-BEARING, DRIVESHAFT187" THICK	
		FROM: 00-00-00 THRU: 04-01-91	
	074833-04-000	EA SPACER-BEARING, DRIVESHAFT25' THICK	
		FROM: 04-02-91 THRU: 99-99-99	
	095222-02-000	EA BRACKET-EXHAUST, UPPER - W/BEND & NUTS	
	083415-01-000 083417-01-000	EA SHIELD-HEAT EA HEAT-SHIELD ASM-BEARING	
	003417-01-000	EV LEVI-SUIEFD VOW-BEVUIAG	
		BATTERY	
KEY	PART NUMBER	U/M DESCRIPTION	
-4-	087475-01-000	EA BRACKET-BATTERY, TIE DOWN	
	051387-06-000	EA BOLT-CARRIAGE, W/O HOLE - 5/16-18 X 9.5 ZN	
	090604-03-000	EA TRAY-BATTERY, CAB - ENGINE COMPARTMENT	
	086233-01-000	EA STUD-ISOLATED, 3/8' X 7/8' LONG	
	074994-01-000	EA GUIDE-TRACK,BATTERY TRAY	
	093895-01-000 093718-01-000	EA TRAY-BATTERY, W/GUIDE & LATCH STRIKE	
	093/10-01-000	EA PLATE-STRIKE, BATTERY/STORAGE COMPARTMENT	
		EXTERIOR ACCESSORY PACKAGE OPTION L28E	
KEY	PART NUMBER	U/M DESCRIPTION	
	096765-01-100	EA RAIL-DRAWER	
		ENTRY STEP BOX	
~=4	BART MIRES	LIST RESCRIPTION	
KEY	PART NUMBER 088412-02-000	UM DESCRIPTION EA TRIM-STEPBOX, ENTRY DOOR - TAN	
	088412-04-000	EA TRIM-STEPBOX, ENTRY DOOR - TAN EA TRIM-STEPBOX, ENTRY DOOR - BEIGE	
	092893-02-01A	EA LINER-STEP BOX, ENTRANCE DOOR - 5" - BLACK	
	M92055-01-000	EA ACCESS PNL-STEP BOX WININGE	
	088254-01-000	EA CATCH-MAGNETIC, 18' X.7'	
	009063-01-000	EA HINGE-CONTINUOUS, 1 1/2" X 72"	
	096645-01-000	EA PULL-CABINET, BRASS, RIBBON	

		EXTINUET COMPONENTS
KEY	PART NUMBER	U/M DESCRIPTION
	095190-01-000	EA HANGER-EXHAUST, 4" X 1.4"
	095222-02-000	EA BRACKET-EXHAUST, UPPER - W/BEND & NUTS
	095223-02-000	EA BRACKET-EXHAUST, LOWER - STRAIGHT - W/NUTS
	098599-01-000	EA PIFE-EXHAUST
		LUG WRENCH
KEY	PART NUMBER	U/M DESCRIPTION
	080208-01-000	EA LUG WRENCH, 1.08X1.00
	080208-02-000	EA LEVERAGE BAR-LUG WRENCH
	:	COMPARTMENT COMPONENT 3
KEY	•	U/M DESCRIPTION
	092644-02-Y12	EA PROP ROD-COMPARTMENT DOOR, W/SPRING & BRACKET
	092469-01-000	EA SPRING-#020-050 COMP
	092639-01-000	EA BRACKET-DOUR PROP
	093061-01-02A	EA STRIKER-DOOR, LUGGAGE, BLACK
	081113-01-000	EA BUSHING-FLANGE, PLASTIC - WHITE
	089329-01-000	EA CLIP-SPRING, 3/6°
	008386-01-000	EA GROMMET-SNAP, 3/8"
	094376-02-000	EA ROD-PROP, GENERATOR DOOR
	094387-02-000	EA STRIKER-DOOR, GENERATOR
	100157-01-000	EA SEAL - ACCESS DOOR
	090340-01-000	FT SEAL-FOAM, CLOSED CELL - 1/4X1/2A50FT
	100128-01-000	FT SEAL-SCREEN DOOR
	076322-03-000	
	093305-01-01A	FT TRIM-EDGE, C-TYPE - WIRE CARRIER35" X .24" - VINYL
	M03636-04-000	EA TRAY-COMPARTMENT, W/O HATCH - 63°
		FROM: CO-00-00 THRU: 10-21-90
	M03636-07-000	EA TRAY-COMPARTMENT, W/O HATCH - 59.9*
		FROM: 10-22-90 THRU: 99-99-99
	099008-01-02A	EA HATCH-COMPARTMENT, SEWER HOSE
	091255-02-000	FT SEAL-ADHESIVE BACKED FOAM, 1.5' X .18'
	094378-02-000	EA ROD-PROP, HOLDING TANK DOOR
	100157-01-000	FT SEAL-ACCESS DOOR
	700040 01 000	FC OCAL POARE OF AREA

FT SEAL-FOAM, CLOSED CELL

076322-03-000 FT TAPE-FOAM, DBL COATED.045X.50

100128-01-000 FT SEAL-SCREEN DOOR

1991 ITASCA TABLE OF CONTENTS

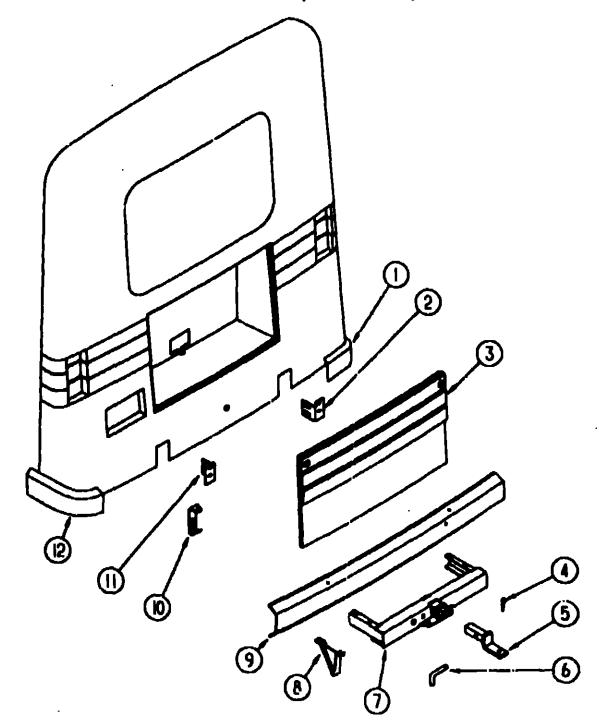
INTRODUCTION	A-01 -	A-02
ABBREVIATIONS		A-03
ALPHABETICAL INDEX	A-04 -	A-06
ICN36RQ	A-07 -	F-22
IFN36RA	F-23 -	L-04

1991 ICN36RQ INDEX

FLOOR PLAN	A-07	- A-08
ACCESSORIES	A-09	· A-22
BATH	A-23	- B-02
BEDROOM	B-03	- B-08
CHA5SIS	B-07	
C C & PAD	B-19	
DINETTE	C-07	
DRIVERS	C-09	_
ELECTRICAL	C-17	
EXTERIOR BODY	D-01	
- · · · · · · · · · · · · · · · · · · ·		
GALLEY	D-09	
HEATING & AC	D-17	
INTERIOR FINISH	D-21	
LABEI.	E-02	- E-10
LP		E-11
LOUNGE	E-12	· E-13
SEALANTS & FASTENERS	E-14	- E-16
WATER & SEWAGE	E-17	- E-21
WINDOW, VENT AND	•	
EXTERIOR DOOR	E-22	- F-22

090340-01-000

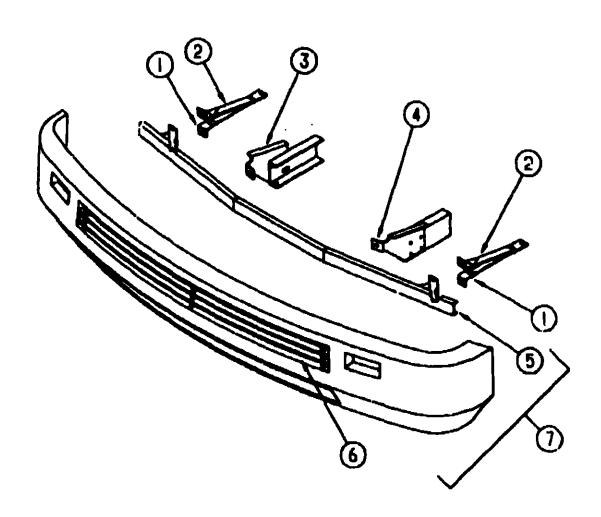
CHASSIS GROUP (CONTINUED)



REAR BUMPER, TRAILER HITCH & COMPARTMENT

KEY	PART NUMBER	U/M	DESCRIPTION
1	092251-01-01A	EΑ	END CAP-REAR BUMPER
2	076558-01-000	EA	ANGLE SUPPORT-REAR BUMPER
3	097198-01-AE6	CA	DOOR PANEL-REAR
4	034513-01-000	EA	PIN-HITCH, 3/16" WIRE
5	077613-01-000	EA	DRAWBAR-HITCH, TRILER TOWING
6	034512-01-000	EA	PIN-LOCKING, DRAWBAR
7	077617-04-000	EA	HITCH W/O DRAWBAR
8	093048-01-000	EA	PLATE-SKID, REAR BUMPER
9	077851-09-000	EΑ	BUMPER-REAR, OFF WHITE
9	077851-08-000	EA	BUMPER-REAR, UNFINISHED
	102333-01-02A	EΑ	BOLT-BUMPER, OFF WHITE WISTAINLESS STEEL CAP
	005200-01-000	EA	BOLT-BUMPER, STAINLESS STEEL
	093275-01-000	FΑ	BRACE-BUMPER LOWER, 2" X 18 3" - BLACK
10	077855-01-000	EA	BRACKET-REAR BUMPER
11	076558-02-000		SUPPORT-ANGLE, REAR BUMPER
12	092251-02-01A	EA	CAP-END, REAR BUMPER
	081107-01-000	EA	BRACKET-BUMPER PIN

CHASSIS GROUP (CONTINUED)



1991 ITASCA TABLE OF CONTENTS

INTRODUCTION A 01 - A-02
ABBREVIATIONS A-03
ALPHABETICAL INDEX A-04 - A-06
ICN36RQ A-07 - F-22

F-23 - L-04

IFN36RA

FLOOR PLAN	A-07	· A-06
ACCESSORIES	A-09	· A-22
BATH	A-23	- B-02
BEDROOM	B-03	- B-06
CHASSIS	B-07	- B-18
C C & PAD	B-19	· C-06
DINETTE	C-07	· C-08
DRIVERS	C-09	- C-16
ELECTRICAL	C-17	- C-24
EXTERIOR BODY	D-01	- 0-08
GALLEY	D-09	- D-16
HEATING & A/C	D-17	- D-20
INTERIOR FINISH	D-21	- E-01
LABEL	E-02	- E-10
LP		E-11
LOUNGE	E-12	- E-13
SEALANTS & FASTENERS	E-14	- E-18
WATER & SEWAGE	E-17	- E-21
WINDOW, VENT AND	·	
EXTERIOR DOOR	E-22	- F-22
- · ·		

1991 ICN36RQ INDEX

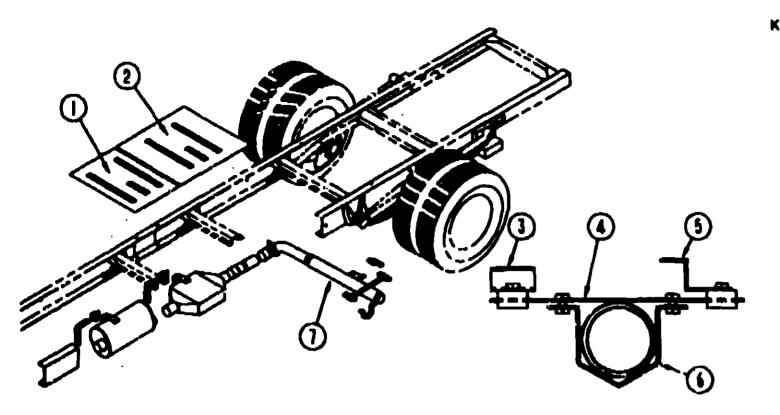
FRONT BUMPER

KE	Y PART NUMBER	UM	DESCRIPTION
1	093275-01-000	EA	BRACE-BUMPER, LOWER - 2" X 16.3" - BLACK
2	093034-01-000	EA	BRACE-BUMPER, UPPER - 2" X 16.3" - BLACK
3	093749-01-000	EA	SUPPORT-BUMPER, EXTENSION - RIGHT
4	093749-02-000	EA	SUPPORT BUMPER, EXTENSION - LEFT
5	093000-01-000	EA	CHANNEL ASMSTEEL BUMPER
6	093005-01-Y33	EA	GRILLE-2 BAR
7	M93846-01-Y35	EA	PANEL-BUMPER, W/GRILLE & LIGHTS
	093385-01-000		BRACKET-LICENSE PLATE - FRONT BUMPER

REAR PLASTIC WHEELWELL

KEY PARTNUMBER	U/M DESCRIPTION
095071-02-000	EA WHEELWELL-PLASTIC - DUAL WHEELS - 35 7" X 26.9"
096385-02-00	EA WHEELWELL-PLASTIC - TAG AXLE WHEELS - 35.7° X 17.5°

CHASSIS GROUP (CONTINUED) CHEYY EXHAUST COMPONENTS



KEY	PART NUMBER	UM	DESCRIPTION
1	101544-01-000	EA	SHIELD-HEAT, EXHAUST - 19.7' X 28.9' - STEEL
2	098795-04-000	EA	SHIELD-HEAT, CONVERTOR
2	101544-02-000	EA	SHIELD-HEAT, EXHAUST - 30' X 28.9' - STEEL
3	095523 02-000	, EA	BRACKET ASM-EXHAUST, UPPER
4	095523-03-000	EA	BRACKET-EXHAUST, UPPER
5	095222-02-000	EΑ	BRACKET-EXHAUST, UPPER - W/BEND & NUTS-CHEVY PROVIDED PRIOR TO 12/8
6	095223-02-000	EA	BRACKET-EXHAUST, LOWER - WINUTS- CHEVY PROVIDED PRIOR TO 12/89
7	098599-01-000	EA	PIPE-EXHAUST
	095190-01-000	EΑ	HANGER-EXHAUST, 4" X 1.4" - CHEVY PROVIDED PRIOR TO 12-89
			FROM: 00-00-00 THRU: 05-12-91
	095523-02-000	EA	BRACKET-EXHAUST, UPPER - STRAIGHT - W/NUTS

CHASSIS GROUP (CONTINUED) CHEVY TAG AXLE & SUSPENSION

KEY	PART NUMBER	U/M	DESCRIPTION		
	085761-02-000	EA	COMPRESSOR-AIR, 12 VOLT 1/6HP - GAST 1HAB-74-M114	1991 ITAS	ica -
	085763-01-000	EA	TEE-2 FEMALE & 1 MALE ENDS, 3/8 X1/4 - WEATHERHEAD	TABLE OF CO	NTENTS
	085767-01-000	EA	COUPLING-BRASS, 1/4 FNPT	1,222 01 00	
	085768-01-000	EA	CCUPLING-BRASS 1/4 FNPT	INTRODUCTION	A-01 - A-02
	071389-02-000	EA	TEE-MALE BRANCH, 1/4" X 1/4" TUBE	ABBREVIATIONS	A-03
	085769-01-000	EA	VALVE-RELIEF, 1/4 MPT - 115 LB	ALPHABETICAL INDEX	
	085756-01-000	EA	VALVE-CHECK, 1/4 NPT-MALE - HENSCHEN 601232		
	085757-01-000	EA	SWITCH-PRESSURE CONTROL, HENSCHEN 510259		A-07 - F-22 F-23 - L-04
	085765-01-000	EA	TEE-2 F & 1 MALE ENDS, 1/4 MPT X 1/4 - BRASS - WEAT! II RH	(FREDITA	r·23 - L·04
	071387-04-000	EΑ	ELBOW-MALE, 3/8' X 1/4'		
	071387-05-000	EA	ELBOW-MALE, 1/4" X 1/4"		
	071390-03-000	FT	TUBING-AIR BRAKE, 3/8" OD - RED		
	071390-04-000	FT	TUBING-AIR BRAKE 1/4 CD BLACK		
	071391-02-000	EΑ	NIPPLE-HEX, 25 PIPE		
	071392-03-000	EA	PLUG-HEX HEAD, 1/4NPT BRASS		
	085755-01-000		SOLENOID-AIR VALVE, 1/4 NPT-F - HENSCHEN 500941		
	085759-01-000		LIGHT-WARNING, 'LOW AIR', HENSCHEN 510633		
	071375-02-000		TANK-AIR		
	071375-03-000		ISOLATOR-AIR TANK MOUNT		
	085758-01-000		SWITCH-"LOW AIR", HENSCHEN 510850-00		
	085773-01-000		VALVE-DRAIN, AIR TANK - 1/4 MPT - WEATHERHEAD		
	085766-01-000		ADAPTER-1/4 FPT X 1/4 MPT, BRASS - WEATHERHEAD		
	086241-01-000		VALVE-AIR, 1/4 MPT - TIRE STEM - SCHRADER 1498E-6		
	005754-01-000		VALVE-HEIGHT CONTROL, PASSENGER SIDE - HENSCHEN 0820046		
	0001040100	_,.	W/O LINKAGE		
	085754-02-000	FA	VALVE-HEIGHT CONTFIOL, DRIVER SIDE - HENSCHEN 0820047		
	'	_,-	W/O LINKAGE		
	085754-03-000	FA	PIVOT-LINK MTG, CHEVY - HENSCHEN 5820083		
	085754-05-000		LINK-VALVE CONTROL, 7' W/BOLT - HENSCHEN 0820021-7		
	085752-01-000		SUSPENSION-AIR, P-30 SUPERIDE - HENSCHEN 3450064		
	085750-01-711		SPRING-AIR, HENSCHEN 8003-011	1991 ICN36R	Q INDEX
	085750-01-712		SPRING BUSHING		
			TRANSVERSE ROD	FLOOR PLAN	A-07 - A-06
	085750-01-715		TRANSVERSE ROD BUSHING	ACCESSORIES	A-09 - A-22
	085750-01-716		STRADOLE PIN	BATH	A-23 - 13-02
	085750-01-720		STIRRUP-SPRING, HENSCHEN 8600-079	BEDROOM	8 03 · B-X
	085750-01-718		BOLT-SPRING STIRRUP, HENSCHEN 9110-150	CHASSIS	B-07 - B-16
	085750-01-719		NUT-SPRING STIRRUP, HENSCHEN 92110-130	C C & PAD	B-19 - C-00
	08575/1-02-000		AXLE-TAG, TORSION/RUEBER SUSPENSION - W/SURF LUBE	DINET I'E	C-07 - C-0
	085750-02-700		HUB & DRUM, W/RACES - SURELUBE - HENSCHEN 3160542	DRIVERS	C-09 - C-1
	085750-01-703		INNER BEARING CONE, HENSCHEN 0170012	ELECTRICAL	C-17 - C-2
	085750-02-701		OUTER BEARING CONE, SURELUBE - HENSCHEN 0170048	EXTERIOR BODY	D-01 - D-0
	085750-01-705		GREASE SEAL, HENSCHEN 0270015	GALLEY	D-09 - D-1
	085750-01-708		BRAKE R H. 12X2	HEATING & A/C	D-17 - D-2
	085750-01-709		BRAKE L.H. 12X2	INTERIOR FINISH	D-21 - E-0
	085750-01-700		MAGNET KIT (OVAL)	LABEL	E-02 - E-1
	085750-01-723		MAGNET KIT (CYAL) MAGNET KIT, ROUND - HENSCHEN M-115	LP	E-1
	085750-01-724		ARM-LEVELOR, MAGNETIC - RIGHT RND - HENSCHEN 0558	LOUNGE	E-12 - E-1
	005750-01-725		ARM-LEVELOR, MAGNETIC - LEFT RND - HENSCHEN 05583	SEALANTS & FASTENE	
	085750-01-701	EA		WATER & SEWAGE	E-17 - E-2
	085750-02-702	EA		WINDOW, VENT AND	
	085753-01-000	EA		EXTERIOR DOOR	E-22 · F-2
	085751-01-000	EA			
	065771-01-000	ΕA	NUT-HEX, FL. PREV. TORQUE • GRADE G TAG MT. • FITTING-BULKHEAD, 1/4" X 1/4"MNPT		
	071374-03-000	_			
	071374-03-000 005750-01-710	EA	NUT-WHEEL, HENSCHEN 0190016		
	071374-03-000	EA EA	NUT-WHEEL, HENSCHEN 0190016		

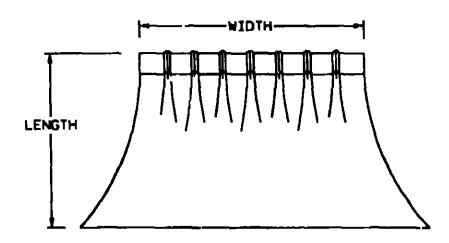
B-18

CURTAIN, CUSHION & PAD GROUP

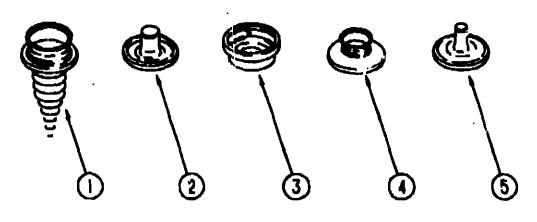
IN ORDER TO ASSIST OUR PARTS SALES DEPT. IN PROVIDING INTERIOR SOFTWARE ITEMS, PLEASE INLUDE THE SERIAL NUMBER AND THE COLOR CODE NUMBER FROM THE VEHICLE CERTIFICATION LABEL WHEN ORDERING. THIS LABEL IS LOCATED ON THE LEFT SIDEWALL AT THE END OF THE DASH (A-BODY), OR ON THE DRIVER'S DOOR LATCH PLATE (C-BODY).

AN EXAMPLE OF A COLOR CODE NUMBER IS 807, WHICH DESIGNATES AN OVERALL COLOR SCHEME OF A PARTICULAR UNIT. THE COLOR LISTED AFTER THE ITEM DESCRIPTION ON THE MICROFICHE, INDICATES THE OVERALL UNIT COLOR. ORDER THE ITEM YOU DESIRE ACCORDING TO UNIT COLOR CCDE.

NOTE: USE THIS ILLUSTRATION WHEN DETERMINING LENGTH AND WIDTH MEASUREMENTS FOR CURTAINS. YOU WILL NOTE THE WIDTH MEASUREMENT IS TAKEN ON THE TOP OF THE



CURTAIN WITH THE CURTAIN FULLY EXTENDED. THE LENGTH MEASUREMENT IS TAKEN FROM TOP TO BOTTOM.



SNAP PASTENERS

KEY			DESCRIPTION
1	029130-01-000	EΛ	SOCKET-SNAP FASTENER
2	029155-01-000	EΑ	CAP-SNAP, .156' DIA X .17' BARREL
3	029156-01-000	EΑ	SOCKET-SNAP FASTENER
4	029092-01-000	EA	STUD-NICKEL FINISH
5	029093-01-000	EA	EYELET-NICKEL FINISH
	KEY 1 2 3 4 5	1 029130-01-000 2 029155-01-000 3 029156-01-000 4 029092-01-000	1 029130-01-000 EA 2 029155-01-000 EA 3 029156-01-000 EA 4 029092-01-000 EA

CURTAIN, CUSHION & PAD GROUP (CONTINUED) FABRICS AND TRIMS

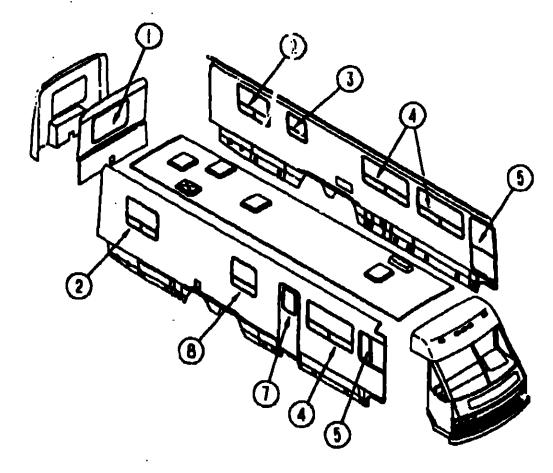
KEY	PART NUMBER	UM	DESCRIPTION
	09600C-62-000	YD	FABRIC-UPHOLSTERY, PLAIN - 54" - B22 - RANCH MINK
	096008-31-000	YD	FABRIC-UPHOLSTERY, PLAIN - 54" - 830 - SILVER FOX
	096008-61-000	YD	FABRIC-UPHOLSTERY, PLAIN - 54" - 831 - HEATHER SUEDE
	096008-57-000	YD	FABRIC-UPHOLSTERY, PATTERN - 54" - 829 - RANCH MINK
	096008-56-000		FABRIC-UPHOLSTERY, PATTERN - 54° - B30 - SILVER FOX
	098008-55-000	YD	FABRIC-UPHOLSTERY, PATTERN - 54" - B31 - HEATHER SUEDE
•	096008-50-000	YD	FABRIC-UPHOLSTERY, DOTTED - 54° - B29 - RANCH MINK
	096008-59-000	YD	FABRIC-UPHOLSTERY, DOTTED - 54" - 830 - SILVER FOX
	096008-58-000	YD	FABRIC-UPHOLSTERY, DOTTED - 54° - 831 - HEATHER SUEDE
	079349-01-B29	YD	WELTING-FABRIC, B29 - RANCH M!NK
	079349-01-AD2	YD	WELTING-FABRIC, B30 - SILVER FOX
	079349-01-B31	YD	WELTING-FABRIC, B31 - HEATHER SUEDE
	072333-77-000	YD	FABRIC-CURTAIN, 54" WIDE - 829 - RANCH MINK
	072333-76-000	YD	FABRIC-CURTAIN, 54° WIDE - B30/B31 - SILVER FOX/HEATHER SUEDE
	087272-01-000	YD	FABRIC-LINING, CURTAIN - 48° WIDE - IVORY
	089351-03-000	YD	VINYL-HEADLINER, DIAMOND DESIGN - 54° WIDE
	079680-07-000	YD	FABRIC-VINYL, 54' WIDE - BEIGE
	081925-01-000	YD	BACKING-QUILTING, MATTRESS COVER - 59' WIDE - WHITE
	088273-53-000	YD	FABRIC-BEDSPREAD, 54° - B29 - RANCH MINK
	068273-55-000		FABRIC-BEDSPREAD, 54" - B30 - SILVER FOX
	088273-54-000		FABRIC-BEDSPREAD, 54' - B31 - HEATHER SUEDE
			-

1991 ITASCA TABLE OF CONTENTS

INTRODUCTION	A-01 -	A-02
ABBREVIATIONS		A-03
ALPHABETICAL INDEX	A-04 -	A-06
ICN36RQ	A-07 -	F-22
IFN36RA	F-23 -	L-04

FLOOR PLAN ACCESSORIES BATH	A-07 A-09 A-23	- A-08 - A-22 - B-02
BEDROOM CHASSIS	B-03 B-07	- B-06 - B-18
C C & PAD	B-19	- C-06
DINETTE	C-07	- C-08
DRIVERS	C-09	- C-16
ELECTRICAL	C-17	- C-24
EXTERIOR BODY	D-01	- D-08
GALLEY	D-09	- D-16
HEATING & A/C	D-17	- D-50
INTERIOR FINISH	D-21	- E-01
LABEL	E-02	- E-10
Γ P		E-11
LOUNGE	E-12	- E-13
SEALANTS & FASTENERS		· E·16
WATER & SEWAGE WINDOW, VENT AND	E-17	- E-21
EXTERIOR DOOR	E-22	· F·22

CURTAIN, CUSHION & PAD GROUP (CONTINUED) WINDOW TREASHENT



KEY	PART NUMBER	U/M DERCRIPTION
1		EA LEG ASM-RIGHT SIDE, N'HOLE
1	100281-18-B29	EA LEG ASM-LEFT SIDE, INHOLE
1	096335 13 B29	EA BLIND-PLEATED,45.5 X 32,E-Z LIFT(B31)
1	100281-17-B30	EA LEG ASM-RIGHT SIDE, N'HOLE
	100281-18-B30	EA LEG ASM-LEFT SIDE, NHOLE
1	098333 13 B30	EA BLIND-PLEATED,45.5 X 32,E-Z LIFT
1	100281-17-B31	EA LEG ASM-RIGHT SIDE, , N'HOLE
1		EA LEG ASM-LEFT SIDE, , NHOLE
2	100281-19-B29	EA LEG ASM-RIGHT SIDE
2	100281-20-B29	EA LEG ASM-LEFT SIDE
2	1011B9-01-B29	EA VAL-GATH, W/FABR,TRIM,46"
2	096335-43-B31	EA BLIND-PLEATED, 38.5 X 34 - E-Z LIFT (B29)
2	100281-19-B30	EA LEG ASM-RIGHT SIDE
2	100281-20-B30	EA LEG ASM-LEFT SIDE
2	101189-01-B30	EA VAL-GATH. W/FABR.TRIM,46°
2	096335-43-B30	EA BLIND-PLEATED, 38.5 X 34 · E·Z LIFT
2	100281-19-B31	EA LEG ASM-RIGHT SIDE
2	1002B1-20-B31	EA LEG ASM-LEFT SIDE
2	101189-01-B31	EA VAL-GATH. W/FABR.TRIM,48°
3	093475-72-01A	EA BLIND-MINI,28" X 27.5" DROP (B29,B30,B31)
		FROM: 00-00-00 THRU: 01-13-91

KEY	PART NUMBER		DESCRIPTION
3	093475-72-03A	EA	BLIND-MINI, 13.5" X 28.5" DROP (B30,B31)
			FROM: 01-14-91 THRU: 99-99-9
3	093475-72-02A	EA	BLIND-MINI, 13.5" X 28.5" DROP(B29)
			FROM: 01-14-91 THRU: 99-99-9
3	101079-06-B35		LEG ASM-RIGHT SIDE (B29)
3	101079-07-B35		LEG ASM-LEFT SIDE (B29)
3	101079-06-B36	EA	LEG ASM-RIGHT SIDF. (B30)
3	101079-07-B36	EA	LEG ASM-LEFT SIDE (B30)
3	101079-06-B37	EA	LEG ASM-RIGHT SIDE (B31)
3	101079-07-B37		LEG ASM-LEFT SIDE (B31)
4	101079-02-B29	EA	LEG ASM-STAINED W/INSERT - FRONT
4	101079-02-B30	EA	LEG ASM-STAINED W/INSERT - FRONT
4	101079-02-B31	EA	LEG ASM-STAINED W/INSERT - FRONT
4	101079-04-B29		LEG ASM-STAINED W/INSERT - REAR
4	101079-04-B30	EA	LEG ASM-STAINED W/INSERT - REAF(
4	101079 -04 -B31	EA	LEG ASM-STAINED WINSERT - REAR
4	093475-63-01A	EA	BLIND-MINI, 57.5 x 32 DROP (B29,B30,B31)
			FROM: 00-00-00 THRU: 01-13-9
4	093475-63-03A	EA	BLIND-MIN1, 57.5 X 32 DROP (B29)
			FROM; 01-14-91 THRU: 99-99-9
4	093475-63-04A	EA	BLIND-MINI, 57.5 X 32 DROP (B30,R31)
			FROM: 01-14-91 THRU: 99-99-9
5	097994-03-807	EA	CURTAIN W/HOOK TOP 34 X 75 (B29)
			FROM 00-00-00 Tr/RU 12-16-90
5	097994-U1-B1B	EA	CURTAIN W/HOOK TOP 34 X 75 (B29)
			FROM 12-17-90 THRU 99-99-99
5	097994 03-B09	EA	CURTAIN W/HOOK TOP 36 X 78 (B30,B31)
			FROM 00-00-00 THRU 12-16-9
5	097994-01-B40	EA	CURTAIN W/HOOK TOP 34 X 75 (B30,B31)
			FRCM 12-17-90 THRU 99-99-9
5	073304-59-B07	EΑ	CURTAIN-SNAP TOP W/LINING - 38 X 125 USED W/BUNK
7	084755-57-B07	EΑ	SHADE PULL-27.25, NO TRIM
8	093475-37-07A	EA	BLIND-MINI,28" WIDE X 21" DROP (B29,B30,B31)
			FROM: 00-00-00 THRU; 01-13-
8	093475-37-01A	EA	BLIND-MINI,28" WIDE X 21" DROP (B29)
			FROM: 01-14-91 THRU: 99-99-
8	093475-37-C9A	EA	BLIND-MINI,28" WIDE X 21" DROP (B30,B31)
			FROM: 01-14-91 THRU: 99-99-
	073260-42-B07	EA	TIEBACK ASM- 6 X 18 (B29)

1991 ITASCA TABLE OF CONTENTS

INTRODUCTION	A-01 -	A-02
ABBREVIATIONS	,,,,,	A-03
ALPHABETICAL INDEX	A-04 ·	A-06
ICN36RQ	A-07 -	F-22
IFN36RA	F-23 ·	L-04

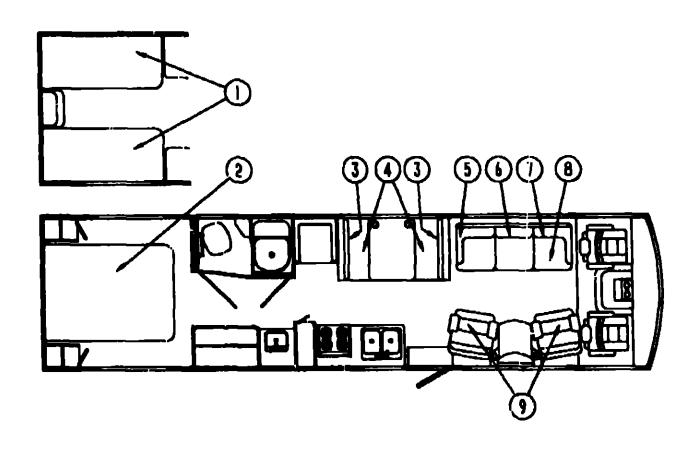
1991 ICN36RQ INDEX

A-07 - A-08

FLOOR PLAN

CCESSORIES	A-09	- A-22
ATH	A-23	- E-02
EDFOOM	8-03	· E-06
HASSIS	B-07	- B-18
C & PAD	B-19	- C-06
INETTE	C-07	- C-08
RIVERS	C-09	- C-16
LECTRICAL	C-17	- C-24
EXTERIOR BODY	D-01	- D-08
ALLEY	D-09	- D-16
HEATING & A/C	D-17	- D:-20
NTERIOR FINISH	D-21	- E-01
ABEL	E-02	- E-10
P ·		E-11
OUNGE .	E-12	- E-13
SEALANTS & FASTENERS	E-14	- E-16
NATER & SEWAGE	E-17	- E-21
MINDOW, VENT AND		
EXTERIOR DOOR	E-22	- F-22

CURTAIN, CUSHION & PAD GROUP (CONTINUED)



MATTRESS & BEDSPREAD

KEY 1	PART NUMBER 085365-07-B29		DESCRIPTION BEDSPREAD-FITTED - 33',TWIN	
1	085365-07-B30	EA	BEDSPREAD-FITTED - 33",TWN	FROM: 00-00-00 THRU: 02-10-91
1	085365-07-B31	EA	BEDSPREAD-FITTED - 33',TWIN	FROM: 00-00-00 THRU: 02-10-91
1	085365-11-B29	EA	BEDSPREAD-FITTED - 33",TWIN	FROM: 00-00-00 THRU: 02-10-91
1	085365-11-E30	EA	BEDSPREAD-FITTED - 33', TWIN	FROM: 02-11-91 THRU: 99-99-99
1	085365-11-B31	EA	BEDSPREAD-FITTED - 33°,TWN	FROM: 02-11-91 THRU: 99-99-99
	098176-01-000	EA	MATTRESS-INNERSPRING, 32 X 74	FROM: 02-11-91 THRU: 99-99-99
2 2 2	063986-04-B29 063986-04-B30 063986-04-B31 102161-01-B29 102181-01-B30	EA EA	BEDSPREAD-FITTED - QUEEN - 60X BEDSPREAD-FITTED - QUEEN - 60X BEDSPREAD-FITTED - QUEEN - 60X PILLOW SHAM - 30X26 PILLOW SHAM - 30X26	75
	102161-01-B31 098176-04-000	EA	PILLOW SHAM - 30X26 MATTRESS-INNERSPRING, 59 X 74	

BACKREST CUSHIONS

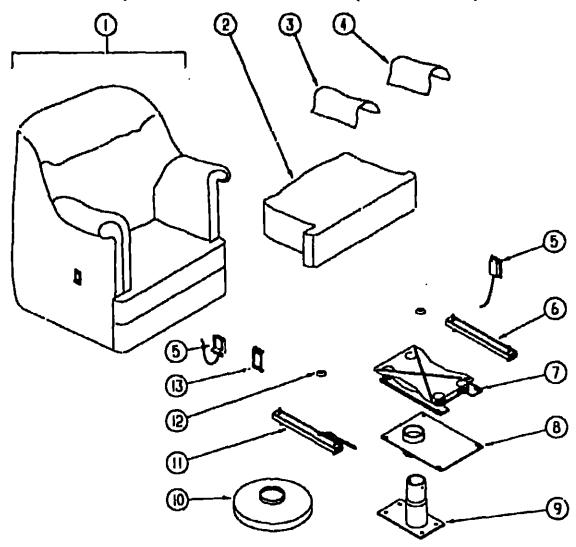
	-	
KEY	PART NUMBER	U/M DESCRIPTION
3	088927-80-829	EA CUSHION BACKREST-14.5 X 38 X 5
3	088927-80-B30	EA CUSHION BACKREST-14.5 X 38 X 5
3	∪88927-8 0-B31	EA CUSHION BACKREST-14.5 X 38 X 5
3	MBB927-80-B29	EA COVER-BACKREST-14.5 X 58 X 5
3	M88927-80-B30	EA COVER- PACKREST-14.5 X 38 X 5
3	M88927-80-B31	EA COVER-BACKREST-14.5 X 38 X 5
_	.,,,,,,,,,,,,,,,,,,,,,,,,,,,,,,,,,,,,,,	
		SEAT CUSHIONS
KEY	PART NUMBER	U/M DESCRIPTION
4	088927-87-()29	EA CUSHION SEAT-23 X 38 X 5 - DINETTE
4	088927-87-B30	EA CUSHION SEAT-23 X 38 X 5 - DINETTE
4	088927-87-B31	EA CUSHION SEAT-23 X 38 X 5 - DINETTE
4	M88927-87-B29	EA COVER-SEAT, DINETTE -22 X 38 X 5
4	M88927-87-B30	EA COVER-SEAT, DINETTE -22 X 38 X 5
4	MB8927-87-B31	EA COVER-SEAT, DINETTE -22 X 38 X 5
	•	DRIVERS SIDE COUCH
	•	DRIVERS SIDE COUCH
KEY	PART NUMBER	U/M DESCRIPTION
5	101175-04-B29	EA CUSHION - BACK - ARM REST
		EA CUSHION - BACK - ARM REST
5	101175-04-B30	
S	101175-04-B31	EA CUSHION - BACK - ARM REST
5	P01175-04-B29	EA COVER - BACK CUSHION - ARM REST
5	P01175-04-B30	EA COVER - BACK CUSHION - ARM REST
5	P01175-04-B31	EA COVER - BACK CUSHION - ARM REST
6	101175-06-B29	EA CUSHION - BACK - CENTER
6	101175-06- B3 0	EA CUSHION - BACK - CENTER
6	101175-06-B31	EA CUSHION - BACK - CENTER
6	P01175-06-B29	EA COVER - BACK CUSHION - CENTER
6	P01175-06-B30	EA COVER - BACK CUSHION - CENTER
6	P01175-06-B31	EA COVER - BACK CUSHION - CENTER
7	101175-05-B29	EA CUSHION - BACK - ARM REST
7	101175-05-B30	EA CUSHION - BACK - ARM REST
7	101175-05-B31	EA CUSHION - BACK - ARM REST
7	P01175-05-B29	EA COVER - BACK CUSHION - ARM REST
7	P01175-05-B30	EA COVER - BACK CUSHION - ARM REST
7	P01175-05-B31	EA COVER - BACK CUSHION - ARM REST
8	089007-05-B29	EA SOFA SEAT-CUSHION
8	089007-05-B30	EA SOFA SEAT-CUSHION
8	089007-05-B31	EA SOFA SEAT-CUSHION
8	M89007-05-B29	EA COVER ASM-CUSHION
8	M89007-05-B30	EA COVER ASM-CUSHION
	M89007-05-B30	
8	·	EA COVER ASM-CUSHION
	079386-01-000	EA FRAME ASM-BED, CONTINENTAL
	079386-02-000	EA HARDWARE-KIT
		PASSENGER SIDE SWIVE! CHAIR
		PROGENICES DIVE SWITE CHAIN
KE	Y PART NUMBER	U/M DESCRIPTION
9	101178-02-B29	EA CHAIR-SWIVEL, W/O SEAT CUSHION
9	101178-02-B30	EA CHAIR-SWIVEL, W/O SEAT CUSHION
9	101178-02-B31	EA CHAIR-SWIVEL, W/O SEAT CUSHION
9	P01178-02-R29	EA COVER-SWIVEL CHAIR
9		EA COVER-SWIVEL CHAIR
_	P01178-02-B30	-
9	P01178-02-B31	EA COVER-SWIVEL CHAIR

1991 ITASCA TABLE OF CONTENTS

• • •		
INTRODUCTION	A-01 -	A-O
ABBREVIATIONS		A-O
ALPHABETICAL INDEX	A-04 -	A-0
ICN36RQ	A-07 -	F-2
IENGRRA	F.23 .	1.04

FLOOR PLAN	A-07	- A-08
ACCESSORIES	A-09	- A-22
BATH	A-23	- E-02
BEDROOM	B-03	- B-08
CHASSIS	B-07	- B-18
C C & PAD	B-19	- C-06
DINETTE	C-07	- C-08
DRIVERS	C-09	- C-16
ELECTRICAL	C-17	- C-24
EXTERIOR BODY	D-01	- D-08
GALLEY	D-09	- D-16
HEATING & A/C	D-17	- D-20
INTERIOR FINISH	D-21	- E-01
LABEL	E-02	- E-10
LP		E-11
LOUNGE	E-12	- E-13
SEALANTS & CASTENERS		- E-16
WATER & SEWAGE	E-17	- E-21
WINDOW, VENT AND	•	
EXTERIOR DOOR	E-22	- F-22

CURTAIN, CUSHION & PAD GROUP (CONTINUED)



PASSENGER SIDE SWIVEL CHAIR

KEŸ	PART NUMBER	U/M	DESCRIPTION
1	101178-02-B29	EA	CHAIR-SWIVEL, W/O SEAT CUSHION
1	101178-02-830	EA	CHAIR-SWIVEL, W/O SEAT CUSHION
1	101178-02-B31	EA	CHAIR-SWIVEL, W/O SEAT CUSHION
	P01178-02-B29	EA	COVER-SWIVEL CHAIR
	P01178-02-B30	EA	COVER-SWIVEL CHAIR
	P01178-02-B31	EA	COVER-SWIVEL CHAIR
2	102754-02-B29	EA	SEAT-CUSHION, SWIVEL CHAIR
2	102754-02-B30	EΑ	SEAT-CUSHION, SWIVEL CHAIR
2	102754-02-B31	EA	SEAT-CUSHION, SWIVEL CHAIR
	P02754-02-B29	EA	COVER-SEAT, SWIVEL CHAIR
	P02754-02-B30	EA	COVER-SEAT, SWIVEL CHAIR
	P02754-02-B31	EA	COVER-SEAT, SWIVEL CHAIR
3	P01178-25-B29	EA	SHIELD-ARMREST, SWIVEL CHAIR - RIGHT SIDE
3	P01178-25-B30	EA	SHIELD-ARMREST, SWIVEL CHAIR - RIGHT SIDE
3	P01178-25-B31	EA	SHIELD-ARMREST, SWIVEL CHAIR - RIGHT SIDE
4	P01178-26-B29	ĒΑ	SHIELD-ARMREST, SWIVEL CHAIR - LEFT SIDE
4	P01178-26-B30	EA	SHIELD-ARMREST, SWIVEL CHAIR - LEFT SIDE
4	P01178-26-B31	EA	SHIELD-ARMREST, SWIVEL CHAIR - LEFT SIDE
5	089368-04-000	EA	CABLE-SWIVEL, W/SWITCH - BUCKET SEAT
6	069246-02-000	EA	ADJUSTER-SEAT/CHAIR, W/O LOCK - FORWARD & BACK
7	101187-01-000		ROCKER BOX-CHAIR, SWIVEL
8	093481-05-000	EA	TOP PLATE-PEDESTAL, W/LOCK
9	093481-01-000	EA	BASE-PEDESTAL, W/6° EXTENSION
10	C93482-01-000		SHROUD-PEDESTAL, 13° - PLASTIC - BLACK
11	069246-05-000		ADJUSTEH-SEAT/CHAIR, W/REMOTE - FORWARD & BACK
	069246-05-700		SPRING-ADJUSTER, FOR REMOTE
	069246-05-701		CLIP-CABLE, FOR REMOTE
12	007221-01-000		WASHER-CONED, SEAT ADJUSTER SPACER
13	097683-03-000		BRACKET-REMOTE, SIDE MOUNT
	087330-01-000	EA	BRACKET-STOP, SLIDING TRACK

CURTAIN, CUSHION & PAD GROUP (CONTINUED)

	079145-05-000	EA CUSHION-BUNK	1991 ITASCA			
	M79145-05-000	EA COVER, CUSHION - BUNK	TABLE OF CONTENTS			
		CURTAIN TRACKS AND HARDWARE		A-01 - A-02		
KEY	PART NUMBER	U/M DESCRIPTION	ABBREVIATIONS	A-03		
	097919-04-01A	EA TRACK-CURTAIN, WRAPAHOUND - DRIVER - OFF WHITE	ALPHABETICAL INDEX			
	097919-03-01A	EA TRACK-CURTAIN, WRAPAROUND - PASSENGER - OFF WHITE	ICN36RQ	A-07 - F-22		
	091904-01-000	FT TRACK-CURTAIN,LT BEIGE	IFNOGRA	F-23 - L-04		
	079946-03-000	EA TRACK-CURTAIN, WRAPAROUND				
	079948-04-000	EA TRACK-CURTAIN,WRAPAROUND LH				
	097625-01-000	EA HOOK-DRAPERY				
	048394-02-000	YD VELCRO TAPE-HOOK, ADMESIVE BACK75" WIDE - BEIGE				

1991 ICN36RQ INDEX

A-07 - A-08

FLOOR PLAN

ACCESSORIES	A-09	- A-22
BATH	A-23	- B-02
BEDROOM	B-03	- B-06
CHASSIS	B-07	- B-18
CC&PAD	B-19	- C-05
DINETTE	C-07	- C-08
DRIVERS	C-09	- C-16
ELECTRICAL	C-17	- C-24
EXTERIOR BODY	D-01	- C-08
GALLEY	D-09	- D-16
HEATING & A/C	D-17	- D-20
INTERIOR FINISH	D-21	- E-01
LABEL	E-02	- E-10
LP		E-11
LOUNGE	E-12	- E-13
SEALANTS & FASTENERS	E-14	- E-16
WATER & SEWAGE	E-17	- E-21
WINDOW, VENT AND		
EXTERIOR DOOR	E-22	- F-22

KEY PART NUMBER

029092-01-000

029093-01-000 029094-04-000

029094-05-000

029098-03-000 086276-01-000

087253-01-000

084432-06-000

096843-01-000

084434-01-000

089916-01-000

083170-01-000

083170-02-000

076827-01-000

076827-02-000

097565-01-000

093475-01-700

093475-01-701

095591-01-000

046867-01-000

059797-02-000

069734-01-000

078155-01-000

029155-01-000

029:56-01-000

079945-08-000 094396-01-000 U/M DESCRIPTION

EA STUD-NICKEL FINISH 8031

EA EYELET-NICKEL FINISH-8041

YD TAPE-LOOP, 1 0 WIDE, BLACK

YD TAPE-LOOP, 50 WIDE, BEIGE YD TAPE-HOOK, 1,0 WIDE, BLACK

FT SLAT, PLAS. ROLLER SHADE 98'

EA MOUNT-WINDOW LEG, BLACK

EA BRACKET-BLIND, REAR

EA BRACKET-BLIND, FRONT

EA END CAP-BLIND, WISTUD

EA CAP-SNAP, NICKEL

EA SPRING-REWIND, ROLLER SHADE

EA PULL-ROLLER SHADE, PLASTIC - CLEAR

EA BRACKET-CURTAIN, WOVENWOOD RT

EA WAND-BLIND, W/METAL CLIP - 8" LONG

EA BRACKET-BLIND, HOLD-DOWN - W/PIN

EA GROMMET-BRASS - 7/16' ID X 1' OD

EA SHELL-BUTTON, PLASTIC - # 30

EA STRAP-BACK CUSHION, SNAP

EA BACK-BUTTON, DURASNAP - # 30

EA SOCKET-SNAP FASTENER, NICKEL

EA TRACK-CURTAIN, WRAPAROUND

EA TRACK-CURTAIN, WRAPAROUND

EA BRACKET-CURTAIN, WOVENWOOD
EA BRACKET-MOUNTING, BLIND

EA BRACKET-MOUNTING, ROLLER SHADE - 1 3/8'

EA TAPE-DOUBLE SIDED, 1/2"

CURTAIN, CUSHION & PAD GROUP (CONTINUED)

FABRICS AND TRIMS

Y	PART NUMBER	U/M	DESCRIPTION
	096008-57-000	YD .	FABRIC-MAIN UPHOLBTERY, COCOA (B29)
	096008-58-000		FABRIC-MAIN UPHOLETERY, GRAY (B30)
	096008-55-000	YD	FABRIC-MAIN UPHOLSTERY, PLUM(U31)
	096008-60-000	YD	FABRIC-PATTERNED ACCENT. COCOA (B24)
	096008-59-000	YD	FABRIC-PATTERNED ACCENT, GRAY (B30)
	096008-58-000	YD	FABRIC-PATTERNED ACCENT, PLUIA (B31)
	098008-62-000		FABRIC-PLAIN ACCENT, COCOA (B29)
	096008-31-000		FABRIC-PLAIN ACCENT, GRAY (B30)
	096009-61-000		FABRIC-PLAIN ACCENT, PLUM (B31)
	072333-77-000		FABRIC-DRAPERY/CURTAIN - TAUPE
	072333-76-000		FABRIC-DRAPERY/CURTAIN - SILVER
	088273-53-000		FABRIC-BEDSPREAD/CURTAIN, PATTERNED - 54" (B29)
	088273-55-000		FABRIC-BEDSPREAD/CURTAIN, PATTERNED - 54" (B30)
	088273-54-000		FABRIC-BEDSPREAD/CURTAIN, PATTERNED - 54" (B31)
	079680-07-000		FABRIC-VINYL, EXPANDED - CABINET END CAPS - BEIGE
	020219-01-000		FABRIC-VINYL, EXPANDED - ASSIST HANDLE - WHITE
	079680-09-000		FABRIC-VINYL, EXPANDED - SUNVISOR - OFF WHITE
	103907-01-01A	YD	
	075244-03-000		FABRIC-VINYL, SHOWER GUARD - ALMON
	087272-01-000	YD	
	076798-02-000		FABRIC-VIYL, FOAMBACK - INSTRUMENT PANEL - GRA
	088792-01-000		VELCRO75" HOOK, NON-ADHESIVE - BEIGE
	088792-02-000		VELCRO75' LOOP, ADHESIVE - BEIGE
	048394-02-000		TAPE-HOOK, 75 X 50 YDS, BEIGE
	079349-01-B29		WELTING-FABRIC, BUCKET SEAT (R29,
	079349-01-AD2		WELTING-FABRIC, BUCKET SEAT (830)
	079349-01-B31	FŤ	
	087253-01-000	EA	PULL-SHADE-GRABER, CLEAR PLASTIC
	THESE PARTS W	ÆRE L	JSED FROM 04-17-91 ON.

CURTAIN, CUSHION & PAD GROUP (CONTINUED)

FLOOR COVERINGS & COMPONENTS

007021-01-010 EA BELT-SEAT, 2' X 90' - BLACK

000D39-06-00B EA NUT-HEX, SER FLG LK - 3/8-16 ZN

057759-01-000 EA WASHER DRACKET-SEAT BELT, 4' DIAMETER

KEY	PART NUMBER 096060-15-000 096060-18-000	UM DESCRIPTION SY CARPET-12 ROLL, B29 - RANCH MINK - INCREMENTS OF 4 SY SY CARPET-12 ROLL, B30 - SILVER GLOUD - INCREMENTS OF 4 SY	1991 ITASCA TABLE OF CONTENTS		
	096060-20-000 076233-01-000 076314-02-000 093486-01-000	SY CARPET-12' ROLL, B31 - HEATHER SUEDE - INCREMENTS OF 4 SY SY PAD-CARPET, 3/1" X 6' FT TAPE-CARPET SEAM, HEAT-BOND SY CARPET-COMPARTMENT, 54" WIDE - DARK GRAYC	ABBREVIATIONS ALPHABETICAL INDEX ICN36RQ	A-07 - F-22	
		SEATBELT	IFN36RA	F-23 · L-04	
KEY	PART NUMBER	U/M DESCRIPTION			

FLOOR PLAN ACCESSORIES BATH BEDROOM CHASSIS C C & PAD DINETTE DRIVERS ELECTRICAL EXTERIOR BODY GALLEY HEATING & A/C INTERIOR FINISH LABEL LP LOUNGE SEALANTS & FASTENERS	A-07 A-09 A-23 B-03 B-07 B-19 C-07 C-09 C-17 D-01 D-09 D-17 D-21 E-02 E-12	E-11 - E-13
		- E-13 - E-16

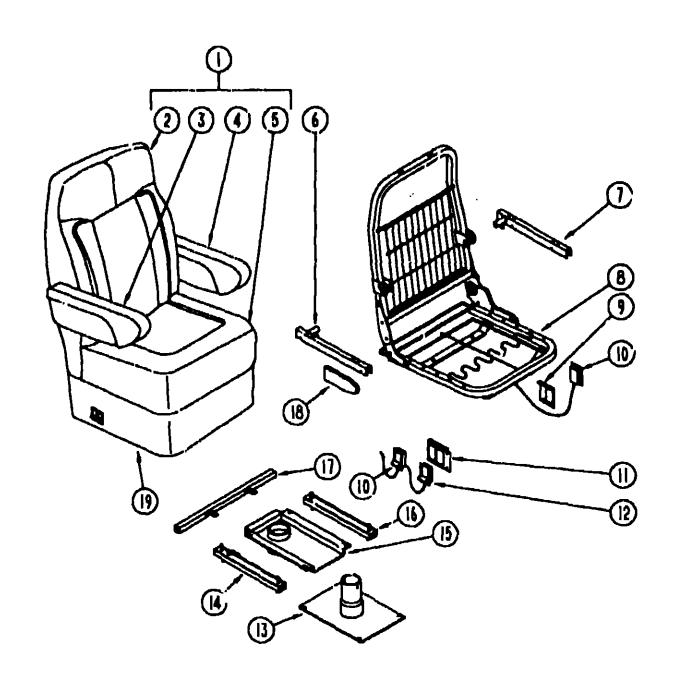
CURTAIN, CUSHION & PAD GROUP (CONTINUED) DRIVER A PABBENGER BUCKET SEATS

KEY PARTNUMBER

M03445-26-B29

UM DESCRIPTION

EA COVER-BACK



KEY	PART NUMBER	U/M DESCRIPTION
1	101294-01-B29	EA SEAT-BUCKET, W/O BASE OR SKIRT
		FROM: 00-00-00 THRU: 02-10-91
1	101294-01-B30	EA SEAT-BUCKET, W/O BASE OP SKIRT
		FROM: 00-00-00 THRU: 02-10-91
1	101294-01-B31	EA SEAT-BUCKET, W/O BASE OR SKIRT
		FROM: 00-70-00 THRU: 02-10-91
1	101294-05-B29	EA SEAT-BUCKET, W/O BASE OR SKIRT
		FROM: 02-11-91 THRU: 99-99-99
1	101294-05-B30	EA SEAT-BUCKET, WO BASE OR SKIRT
		FROM; 02-11-91 THRU: 99-99-99
1	101294-05-B31	EA SEAT-BUCKET, W/O BASE OR SKIRT
		FROM: 02-11-91 THRU: 99-99-99

	M03445-20-1929		COVEH-BACK	177 I
	M03445-26-B30		COVER-BACK	TABLE OF
	M03445-26-B31		COVER-BACK	
	080243-43-B29		ARMREST - RIGHT SIDE	INTRODUCTION
	080243-43-B30		ARMREST - RIGHT SIDE ARMREST - RIGHT SIDE	ABBREVIATIONS
,	080243-43-B31 M80243-43-B35		COVER-ARMREST - RIGHT SIDE (B29)	ALPHABETICAL INDE
				ICN36RQ
	MB0243-43-B3B		COVER-ARMREST - RIGHT SIDE (830)	IFN36RA
	M80243-43-B37		COVER-ARMREST - RIGHT SIDE (B31)	
)	080243-44-B29		ARMREST - LEFT SIDE	
•	080243-44-B30		ARMREST LEFT SIDE	
•	080243-44-331		ARMREST - LEFT SIDE (BOD)	
	M80243-44-B35		COVER-ARMREST - LEFT SIDE (B29)	
	M80243-44-B36		COVER-ARMREST - LEFT SIDE (830)	
	M80243-44-B37		COVER-ARMREST - LEFT SIDE (B31)	
	M03445-27-B29		COVER-SEAT	
<u>)</u>	M03445-27-B30		COVER-SEAT	
	M03445-27-B31		COVER-SEAT	
-	101124-01-000		CHANNEL-ARMREST, RIGHT HAND	
7	16/1124-02-000		CHANNEL-ARMREST, LEFT HAND	
	081361-01-000		ROD-ARMREST, METAL	
3	M80908-05-000		FRAME-SEAT, BACK & SPRING	
	080731-02-000		HINGE-SLAVE, RECLINER - LEFT HAND	
	081362-01-000		BRACKET-ARMREST, RIGHT HAND	
	081362-02-000		BRACKET-ARMREST, LEFT HAND	
_	101125-01-000		RECLINER-SEATBACK, LEFT HAND REMOTE	
9	097683-03-000		BRACKET-CABLE	
10	089368-04-000		CABLE-SWIVEL, W/SWITCH - BUCKET SEAT	
11	097683-02-000		BRACKET-CABLE	
12	009368-05-000		CAGLE-RECLINER, W/SWITCH - BUCKET SEAT	1991 ICN3
13	069585-08-000		BASE-BUCKET SEAT, BOLTS TO FLOOR - VERTICAL 8"	:
14	069246-05-000		ADJUSTER-SLIDE, W/LOCK - FORWARD & BACK	FLOOR PLAN
	069246-05-700		SPRING-ADJUSTER, FOR REMOTE	ACCESSORIES
	069246-01-701		CLIP-CABLE, FOR REMOTE	BATH
15	093481-04-000		TOP PLATE-PEDESTAL, BUCKET SEAT - W/O SEATBELT BAR	BEDROOM
16	069246-02-000		ADJUSTER-BUCKET SEAT W/O LOCK, FORWARD AND BACK	CHASSIS
17	069585-29-000		BAR-SEAT BELT, BUCKET SEATS - 20°	C C & PAD
18	089369-08-000		SHIELD-CABLE, REMOTE RECLINER - BUCKET SEAT	DINETTE
19	071126-24-B29		SKIRT-BUCKET SEAT	DRIVERS
19	071126-24-AD2		SKIRT-BUCKET SEAT (B30)	ELECTRICAL
19	071126-24-B31	EA	SKIRT-BUCKET SEAT	EXTERIOR BODY
				GALLEY
			DRIVERS POWERED SEAT	HEATING & A/C
				INTERIOR FINISH
KEY	PART NUMBER		M DESCRIPTION	LABEL
	069585-39-000		PLATE-TOP, BUCKET SEAT - POWERED	LP
	071126-26-B29		SKIRT ASM-POWER SEAT	LOUNGE
	071126-26-AF3		SKIRT ASM-POWER SEAT (B30)	SEALANTS & FASTE
	071126-26-B31		SKIRT ASM-POWER SEAT	WATER & SEWAGE
	091373-03-000		UNIT-POWER, BUCKET SEAT - 6 WAY	WINDOW, VENT AN
	081373-01-700		SWITCH-CONTROL, W/L BRACKET	EXTERIOR DOOR
	069585-37-000		PLATE-SUB, VERTICAL - 5"	EVI EUIOU DOOL
	ADC BAB A4 AAA	C A	CDACED DEDECTAL DDIVED	

1991 ITASCA TABLE OF CONTENTS

A-01 - A-02 A-03 DEX A-04 - A-08 A-07 - F-22 F-23 - L-04

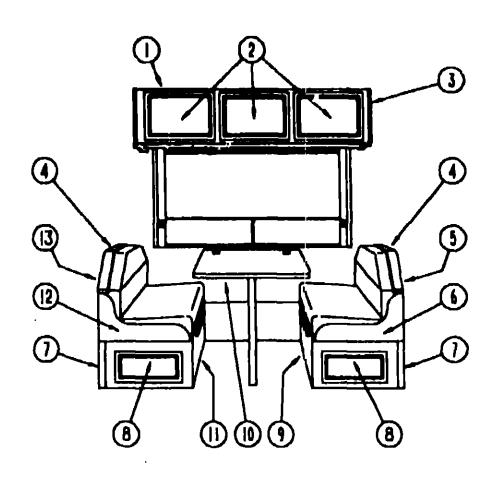
136RQ INDEX

•		
FLOOR PLAN	A-07	- A-08
ACCESSORIES	A-09	- A-22
BATH	A-23	- B-02
BEDROOM	B-03	- B-06
CHASSIS	B-07	- B-18
C C & PAD	B-19	C-06
DINETTE	C-07	· C-08
DRIVERS	C-09	- C-16
ELECTRICAL	C-17	- C-24
EXTERIOR BODY	D-01	- D-08
GALLEY	D-09	- D-16
HEATING & A/C	D-17	- D-20
INTERIOR FINISH	D-21	- E-01
LABEL	E-02	- E-10
LP		E-11
LOUNGE	E-12	- E-13
SEALANTS & FASTENERS		- E-16
WATER & SEWAGE	E-17	
WINDOW, VENT AND		
EXTERIOR DOOR	E-22	- F-22

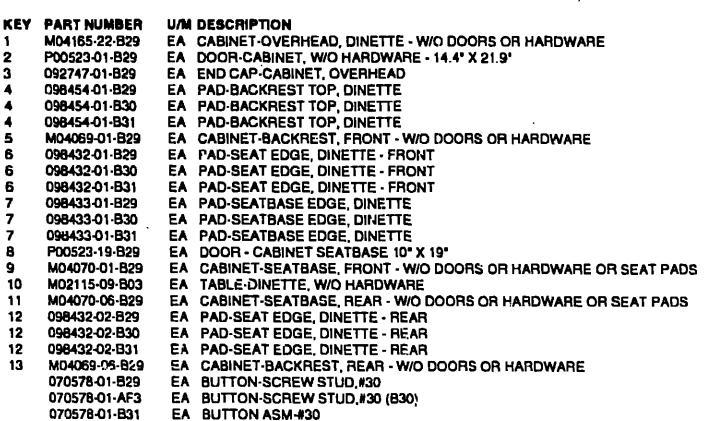
096808-01-000

EA SPACER-PEDESTAL, DRIVER

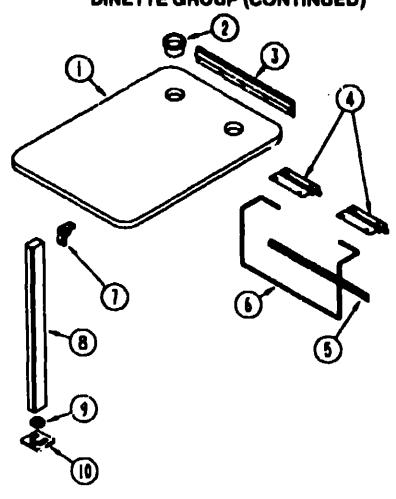
DINETTE GROUP



DINETTE CABINETS & PADS



DINETTE GROUP (CONTINUED)



DINETTE TABLE & COMPONENTS

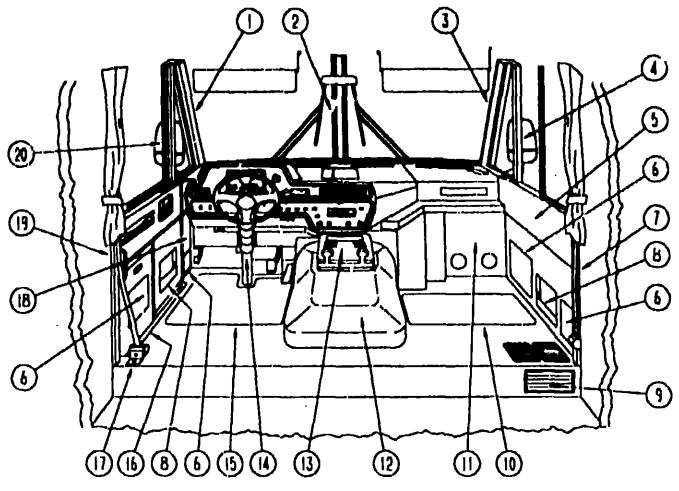
KEY	PART NUMBER	U/M	DESCRIPTION				
1	I.102946-50-B29	EΑ	TABLE-DINETTE, W/O HARDWARE -	W/EDGE	BAND		
					00-00-00	THRU:	08-03-90
1	M02115-09-B03	EΑ	TABLE-DINETTE, W/O EDGE BAND (DR HARD	WARE		· · · •
			·		08-04-90	THRU-	99-99-99
	004354-01-000	EΑ	BUMPER-CABINET DOOR, RUBBER	- BROW	N		
2 3	064781-06-000	EΑ	HOLDER-CUP, TWO STEP - OFF WH	NTE			
	053200-09-000	EA	SUPPORT-TABLE, 18.5", BEIGE				
4	088410-01-000	EA	BRACKET-LIFT, TABLE MOUNTED -	BEIGE			
5 6	024281-11-000	EA	BRACKET-LIFT ROD, LOWER WALL	MOUNT	ED - 17 12	• - BEIG	E
6	024275-11-000	EA	ROD-TABLE LIFT, 8' X 18 5' - BEIGE				
7	093550 Ɗ1⋅000	EA	BRACKET-FOLDING LEG				
				FROM.	08-04-90	THRU.	99-99-99
8	024276-21-000	EA	LEG ASM-TABLE BEIGE				
				FROM.	00-00-00	THRU:	08-03-90
8	092708-01-B35	EA	LEG ASM-TABLE				
				FROM:	08-04-90	THRU:	93- 5 9-99
9	092593-01-02A	EA	CATCH-TABLE LEG, BEIGE				
				FROM	08-04-90	THRU.	29-99-99
10	049493-11-700	EA	FLOOR CATCH - TABLE LEG - TAN				
	024282-01-000	EA	BRACE-TABLE LEG, HINGED				
				FROM.	00-00-00	THRU.	08-03-90
	024283-01-000	EA	CLIP-LEG, 1" X 1.125" OD - BLACK				
		_			00-00-00	THRU:	08-03-90
	064050-03-000	EA	CLAMP-SADDLE, LEG HINGE - TAN				•
				FROM.	00-00-00	THRU	08-03-90

1991 ITASCA TABLE OF CONTENTS

INTRODUCTION A-01 - A-02
ABBREVIATIONS A-03
ALPHABETICAL INDEX A-04 - A-08
IGN36RQ A-07 - F-22
IFN36RA F-23 - L-04

LOOR PLAN	A-07	- A-08
CCESSORIES	A-09	- A-22
ATH	A-23	- B-02
EDROOM	B-03	- 8-06
HASSIS	B-07	- B-18
C & PAD	B-19	· C-06
DINETTE	C-07	- C-08
PRIVERS	C-09	- C-16
LECTRICAL	C-17	· C-24
EXTERIOR BODY	D-01	· D-08
SALLEY	D-09	- D-16
HEATING & A/C	D-17	· D-20
NTERIOR FINISH	D-21	· E-01
.ABEL	E-02	- E-10
.P		E-11
OUNGE	E-12	- E-13
SEALANTS & FASTENERS	E-14	· E-16
NATER & SEWAGE	E-17	- E-21
WINDOW, VENT AND		
EXTERIOR DOOR	E-22	- F-22

DRIVERS COMPARTMENT GROUP

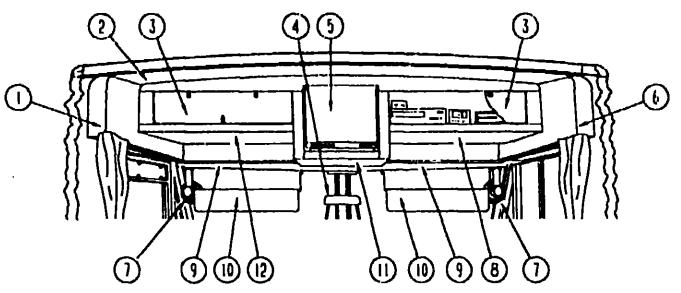


	15/62	00	A	_	4.5	
DR	IYE	пэ		D	Ar	

KEY	PART NUMBER	U/M	DESCRIPTION
1	092584-02-02A	EA	COVER-A PILLAR, DRIVER - GRAY
2	077114-08-000		COVER-CENTER PILLAR, WINDSHIELD - GRAY
2	077114-02-000	EA	COVER-CENTER PILLAR, WINDSHIELD - GRAY - UNCUT
3	092584-01-02A	EA	COVER A PILLAR, PASSENGER - GRAY
4	092585-01-02A	EA	COVER-HINGE PILLAR, PASSENGER - GRAY
5	092582-01-02A	EΑ	PANEL- PASSENGTR SIDE - GRAY
6	(193195-01-B29	EA	PAD-DOOR
6	093195-01-B30	EΑ	PAD-DOOR
6	093195-01-B31	EA	PAD-DOOR
7	097240-01-01A	EA	COVER-B PILLAR, PASS - 58° X 2.1° - PLASTIC - OFF WHITE
8	097308-01-02A	EΑ	COVER-MAP POCKET
9	093614-01-01A	EA	GRILLE-RETURN AIR, FURNACE - 15 6" X 7 6" - BROWN
	089326-01-000	EA	GRILLE-FLOOR, HEATING - 9 3" X 5 4" - BROWN
10	081202-02-000	EA	MAT-FLOOR, FRONT - PASSENGER
11	095757-01-B29	EA	COVER-HEATER, W/2 LOUVERED OUTLETS - 10 2° X 17 5°
11	095757-01-B30	EA	COVER-HEATER, W/2 LOUVERED OUTLETS - 10 2' X 17 5'
11	095757-Q1-B31	EA	COVER-HEATER, W/2 LOUVERED OUTLETS - 10 2' X 17.5"
	024990-03-000	EA	OUTLET DEFROSTER, W/SWIVEL - 2° DIA - TAN
	091739-01-000	ĒΑ	PANEL-TOE KICK, PASSENGER SIDE - 26 4" X 24 6" - STEEL
			FROM 00-00-00 THRU 02-10-91
	091739-03-000	EA	PANEL-TOE KICK, PASSENGER SIDE - 26 4" X 24 6" - STEEL
			FROM 02-11-91 THRU 99-99-99
12	097552-01-000	EA	COVER-MOTOR W/O CARPET
	075564-01-000	ĒΑ	BRACKET-MOUNTING, MOTOR COVER
	092406-01-000	EA	TRIM-MOTOR COVER, ALUMINUM
•	039623 01 000	FT	SEAL-MOTOR COVER, RUBBER BULB TYPE - BLACK
13	098133-01-B29	EA	TRAY-BEVERAGE, WOOD
	098911401-01A	EA	INSERT-BEVERAGE TRAY
	098279-(11-01A	EA	INSERT-BEVERAGE TRAY, 3 4" X 2 6"
	M04032-01-AB1		DOWEL-WOOD STAINED
	077920-02-000		WIRE ASM-BEVERAGE TRAY
14	078245 01 000	EA	BOOT-STEERING COLUMN
			FROM 00-00-00 THRU 02-10-91

DRIVERS COMPARTMENT GROUP (CONTINUED) DRIVERS CAS AREA CONTINUED

KEA	PART NUMBER	U/M	DESCRIPTION
14	103498-01-000	Ë٨	BOOT-STEERING COLUMN - BOTTOM
	•		FROM 02-11-91 THRU, 99-99-99
14	103498-03-000	EA	DOOT-BIEERING COLUMN - TOP
			FROM 02-11-91 THRU 89-59-99
	096770-02-000	EA	BUPPORT-STEERING COLUMN
15	001201-02-000	EA	MAT-FLOOR, FRONT - DRIVER
	091739-02-000	EA	PANEL-TOE KICK, DRIVER SIDE - 26 4" X 24 6" - STEEL
			FROM 00-00 00 THRU 02-10-91
	091739-04-000	EA	PANEL-TOE KICK, DRIVER SIDE - 26.4" X 24 6" - STEEL
			FROM 02-11-91 THRU: 99-99-99
16	097875-01-014	EA	THRESHOLD-CAB DOOR, 26 5" - BLACK
17	091990-02-01A	EA	BRACKET-SEAT BELT, DRIVERS - FLOOR MOUNT
	091990 01-01A	EA	SEAT BELT-SHOULDER HARNESS - DRIVERS/PASSENGERS - BLACK
	091990-01-700	E۸	BOLT COVER
18	092583-02-02A	EA	PANEL-KICK, LOWER DRIVER SIDE - GRAY
19	097239-01-01A	EA	COVER-B PILLAR, DR - 58° X 2 2' - PLASTIC - OFF WHITE
20	092585-02-02A		COVER-HINGE PILLAR, DRIVER - GRAY



DRIVERS CAB OVERHEAD

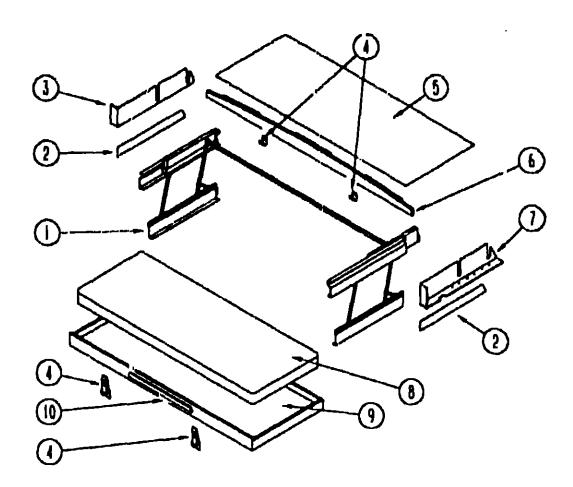
KEY	PART NUMBER	UM	DESCRIPTION
1	092471-04-01A	EA	TRIM-SIDE, UPPER DRIVER - OFF WHITE - 33 1/4"
2	100898-01-B29	EA	CABINET FACE, FRONT OVERHEAD
3	100708-03-000	EΑ	DOOR-GLASS, W/O HARDWARE
	100719-01-01A	ΕA	LOCK-TWIST TYPE, BRASS
	100711-01-01A	EA	HINGE-GLASS DOOR, BRASS
	101272-01-000	EΑ	CATCH-GLASS DOOR, BRASS
4	040714-01-700	EA	MIRROR INSIDE REAR VIEW KIT
5	P00523-84-B29	EA	DOOR-CABINET, CENTER OVERHEAD - W/O HARDWARE
6	092471-03-01A	EΑ	TRIM-SIDE, UPPER PASSENGER - OFF WHITE - 33 1/4"
7	036420-02-000	EA	FAN-DEFROSTER, 2 SPEED - 6' DIAMETER
	097372-03-01A	EA	SWITCH ON OFF ON
	000G39-08-24B	ĘΑ	SCREW-SF/DR, 8-18 X 1 1/2 PPH ZN
8	P00957-01-B07	EA	SHELF-CABINET BASE, PASSENGER SIDE
9	093884-01-700	EΛ	HEADLINER-FRONT, PLASTIC - OFF WHITES
10	082286-05-B07	£Α	SUNVISOR-DRIVER OR PASSENGER - OFF WHITE
	000G39-10-12D	EA	SCREW-SF/DR, 10-16 X 3/4 PPH - BLACK
	102377-01-000	EA	BRACKET-VISOR, 1 PIECE
	007211-01-000	EA	H!NGE-SUNVISOR
	074012-01-000	EA	CLIP-SUNVISOR, SQUARE - PINCH ON
	085709-01-000	EA	MOUNT-SUNVISOR, CLIP TYPE - BLACK
11	P00958-01-B07	EA	SHELF-CABINET BASE, CENTER
	100954-01-000	EΑ	SHELF-TV. STEEL
	101150-01-000		SUPPORT-SHELF, TV - PASSENGER SIDE - STEEL
	101150-02-200		SUPPORT-SHELF, TV - DRIVER SIDE - STEEL
12	P00957-02-B07	EΑ	SHELF-CABINET BASE, DRIVER SIDE

1991 ITASCA TABLE OF CONTENTS

INTRODUCTION	A-01 -	A-02
ABBREVIATIONS		A 03
ALPHABETICAL INDEX	A-04 -	A-06
ICN36RQ	A-07 -	F-22
IFN36RA	F-23 -	L-04

FLOOR PLAN	A-07	- A-08
ACCESSORIES	A-09	- A-22
BATH	A-23	- B-02
BEDROOM	B-03	- B-06
CHASSIS	B-07	- B-18
C C & PAD	B-19	- C-06
DINETTE	C-07	- C-08
DRIVERS	C-09	- C-16
ELECTRICAL	C-17	- C-24
EXTERIOR BODY	D-01	- D-08
GALLEY	D-09	- D-16
HEATING & A/C	D-17	- D-20
INTERIOR FINISH	D-21	- E-01
LABEL	E-02	- E-10
LP		E-11
LOUNGE	E-12	· E-13
SEALANTS & FASTENERS	E-14	- E-16
WATER & SEWAGE	E-17	- E-21
WINDOW, VENT AND		
EXTERIOR DOOR	E-22	- F⋅22

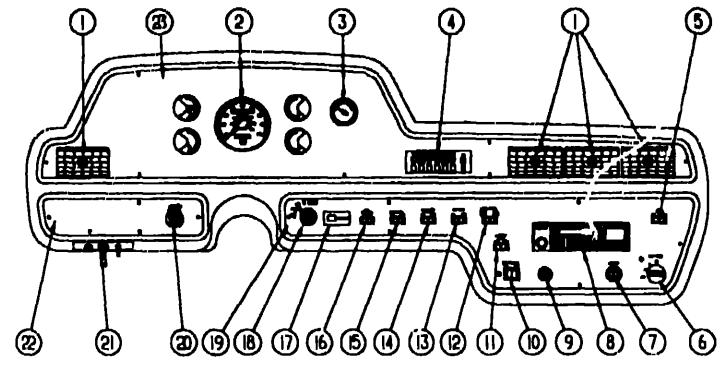
DRIVERS COMPARTMENT GROUP (CONTINUED)



FRONT BUNK-SINGLE

KEY	PART NUMBER	U/M	DESCRIPTION
1	076760-02-000	EA	BUNK HARDWARE
	076760-02-700	EA	SPRING-GAS-BUNK HARDWARE
2	092472-02-01A	EA	TRIM-SIDE, SIDE - LOWER DR & PASS - 15.5° LONG - OFF WHITE
3	092471-02-01A	EA	TRIM-SIDE, UPPER DRIVER - OFF WHITE - 33 1/4"
4	042541-04-700	EA	LATCH ASM-W/STRIKE, (2 SETS) - BRASS
	042541-04-000	EA	LATCH-W/STRIKE - BRASS
	042541-05-000	EA	STRIKE-BRASS .
	049465-04-000	EA	SCREW, 10-16 X 1 PTH W/WASHER - BEIGE
	075943-02-000	EA	BRACE-ANGLE, W/HOLES - 1' X 1.5' X 14'- ALUMINUM - BEIGE
5	0893514)3-000	YD	VINYL-FABRIC, 54" WIDE - CEILING
	093884-01-700	EA	HEADLINER-FRONT, PLASTIC - OFF WHITE
	100423-01-01A	EA	PLATE-MOUNTING, TRIANGLE SHAPED - PLASTIC
6	M93055-01-Y12	EA	BOARD-BUNK, TRIM - CEILING MOUNTED
	016604-03-000	EA	BRACE-L/ANGLED, 2.5" - BEIGE
7	092471-01-01A	·EA	TRIM-SIDE, UPPER PASSENGER - OFF WHITE - 33 1/4"
8	079145-05-000	ĒΑ	CUSHION-BUNK, OVERHEAD - 30" X 73" X 4"
	M79145-05-000	EA	COVER-BUNK CUSHION, OVERHEAD - 30" X 73" X 4"
9	081717-04-Y12	EA	BED-BUNK, FRONT
10	094658-01-B25	EA	HANDLE-BUNK, OAK

DRIVERS COMPARTMENT GROUP (CONTINUED)



1991 ITASCA TABLE OF CONTENTS

INTRODUCTION	A-01 -	A-0
ABBREVIATIONS		A-O
ALPHABETICAL INDEX	A-04 ·	A-0
ICN36RQ	A-07 ·	F-2
IFN36RA	F-23 ·	L-04

INSTRUMENT PANEL (FORD)

KEY	PART NUMBER	U/M	DESCRIPTION		
1	076783-02-000	EΑ	LOUVER ASM-ADJUSTABLE VENT - AIR CONDITIONING		
2	094796-01-000	EA	INSTRUMENT CLUSTER (CANADIAN)		
2	NOTE	EA	INSTRUMENT CLUSTER (CANADIAN) INSTRUMENT CLUSTER (U.S. CHASSIS SUPPLIED) VACUUM GAUGE CONTROL HEAD ASM-WO DECAL - AIR CONDITIONING		
3	024460-04-000	EA	VACUUM GAUGE	1991 ICN36RQ I	NDEX
4	072341-01-710	EA	VACUUM GAUGE CONTROL HEAD ASM-W/O DECAL - AIR CONDITIONING DECAL ASM-CONTROL HEAD MAP LIGHT SWITCH SWITCH- W/O KNOB, 4 POSITION - REAR HEATER KNOB-SWITCH, ROTARY CIGARETTE LIGHTER		
	072341-01-722	EA	DECAL ASM-CONTROL HEAD	FLOOR PLAN	A-07 - A-08
5	097372-01-01A	ĒΑ	MAP LIGHT SWITCH	ACCESSORIES	A-09 - A-22
6	087202-02-000	EA	SWITCH- WIO KNOB, 4 POSITION - REAR HEATER	BATH	A-93 - R-09
	090977-01-000	EA	KNOB-SWITCH, ROTARY	BEDROOM	B-03 - B-06
7	089294-01-000	EA	CIGARETTE LIGHTER	CHASSIS	B-07 - B-18
8	097459-01-000	EA	RADIO-AMFM STEREO, CASSETTE (STANDARD) RADIO-AM/FM STEREO, CASSETTE - W/ELECTRONIC TUNE (OPTIONAL)	BEDROOM CHASSIS C C & PAD DINETTE	B-19 - C-06
	037460-02-000	EA	RADIO-AM/FM STEREO, CASSETTE - W/ELECTRONIC TUNE (OPTIONAL)	DINETTE	C-07 · C-08
9	085759-01-000	EA		DRIVERS	C-09 · C-16
10	086272-02-000	EA	AUXILIARY BATTERY DISCONNECT SWITCH	FLECTRICAL	C-17 - C-24
11	097372-05-01A	EA	LIGHT-WARNING, 'LOW AIR' AUXILIARY BATTERY DISCONNECT SWITCH BATTERY MODE SWITCH RADIO POWER SWITCH AIR HORN SWITCH AUXILIARY DEFROST FAN SWITCH FCG LIGHT SWITCH ICC COURTESY BLINK SWITCH OVERDRIVE CANCEL SWITCH (CHASSIS SUPPLIED) WINDSHIELD WIPERWASHER SWITCH	ELECTRICAL EXTERICR BODY GALLEY	D-01 - D-08
12	097372-08-01A	EA	RADIO POWER SWITCH	GALLEY	D-09 - D-16
13	097372-01-01A	EA	AIR HORN SWITCH	HEATING & A/C	D-17 - D-20
14	097372-03-01A	EA	AUXILIARY DEFROST FAN SWITCH	INTERIOR FINISH	
15	097372-01-01A	EA	FCG LIGHT SWITCH	LABEL	E-02 - E-10
16	097372-07-01A		ICC COURTESY BLINK SWITCH	LP	E-11
17	NONE	EA	OVERDRIVE CANCEL SWITCH (CHASSIS SUPPLIED)	LOUNGE	
18	091206-02-000	EA	WINDSHIELD WIPERWASHER SWITCH	SEALANTS & FASTENERS	
19	101024-03-01A	EA	WINDSHIELD WIPERWASHER SWITCH BEZEL ASM INSTRUMENT FANEL, LOWER - RIGHT - (FORD)	WATER & SEWAGE	E-17 - E-21
20	096675-01-000	EA	HEADLIGHT SWITCH	WINDOW, VENT AND	
21	051057-03-000	EA	SEARCHLIGHT SWITCH	EXTERIOR DOOR	E-22 - F-22
			FROM: 00-00-00 THRU 01-20-91		
21	051057-04-000	EA			
			FROM: 01-21-91 THRU 99-99-99		
22			BEZEL ASM INSTRUMENT PANEL, LOWER - LEFT - (FORD)		
23	100602-03-02A	EA	BEZEL ASM INSTRUMENT PANEL - UPPER (FORD)		
		_	FROM: 00-00-00 THRU: 08-11-91		

FROM: 08-12-91 THRU: 99-99-99

FROM: 08-12-91 THRU: 99-99-99

EA BEZEL ASM. - INSTRUMENT PANEL - UPPER - NO APPLIQUE - (FORD)

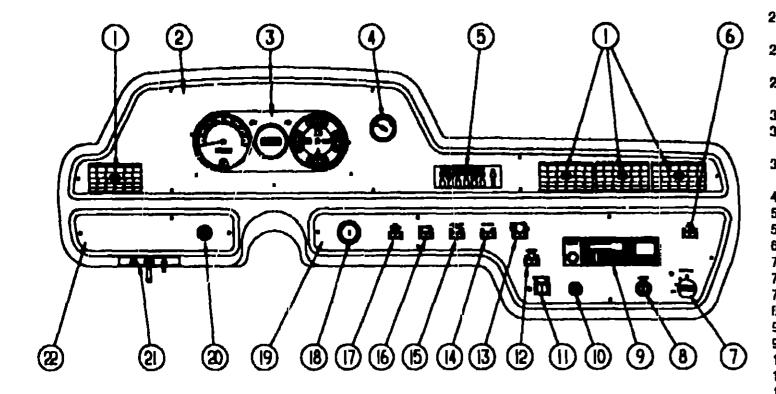
EA APPLIQUE-BEZEL - INSTRUMENT PANEL - SUNFLYER - (FORD)

100602-06-01A

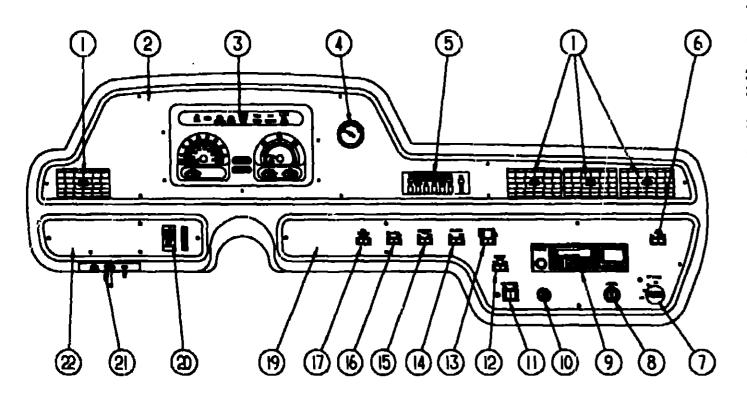
100602-09-02A

DRIVERS COMPARTMENT GROUP (CONTINUED) DASHI SWITCHES, GAUGES & COMPONENTS

1990 CHASSIS (CHEVY)



1991 CHASSIS (CHEVY)

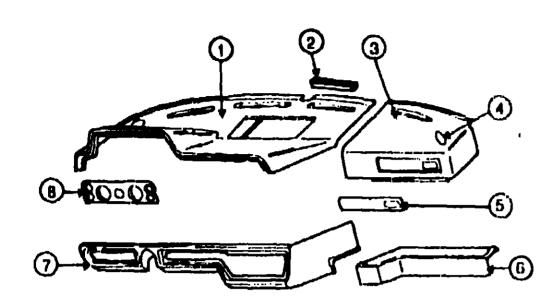


KEY	PART NUMBER	U/M	DESCRIPTION	1991 IT	ASCA		
1	076783-02-000	EΑ	I,OUVER ASM ADJUSTABLE VENT - AIR CONDITIONING		TABLE OF CONTENTS		
2	100602-01-02A	EA	BEZEL ASM INSTRUMENT PANEL - UPPER (90 CHASSIS)	INDEROF			
			FROM: 00-00-00 THRU: 04-01-	91 INTRODUCTION	A-01 - A	.01	
2	100602-02-02A	EA	BEZEL ASM INSTRUMENT PANEL - UPPER (91 CHASSIS)	INTRODUCTION ABBREVIATIONS	• • • • • • • • • • • • • • • • • • • •	/·03	
			FROM: 04-02-91 THRU: 04-21-	3		1-05 1-06	
2	100602-05-01A	EΑ	BEZEL ASM INSTRUMENT PANEL - UPPER (01 CHASSIS)	ALPHABETICAL INDE	A 07 · F		
			FROM: 04-22-91 THRU: 99-99-	SE IENOEDA	F-23 - L-		
2	100602-08-02A	EA	APPLIQUE-BEZEL · INSTRUMENT PANEL · W/BLACK CHIEFTAIN (9	i cuvagia)	L.53 - F.	.04	
			FRIOM: 04-22-91 Ti-IRU: 99-99-				
3	NOTE		INSTRUMENT CLUSTER- GAS (US) IS SUPPLIED BY CHASSIS MAN	UFACTURER			
3	094798-01-000	EA	INSTRUMENT CLUSTER - GAS (CANADIAN) (90 CHASSIS)				
			FRQM: 00-00-00 THRU: 04-01-	91			
3	094796-03-000	EA	INSTRUMENT CLUSTER - GAS (CANADIAN) (91 CHASSIS)				
			FROM: 04-02-91 THRU: 99-99-	90			
4	024460-04-000		VACCUM GAUGE				
5	072341-01-710		CONTROL HEAD ASM W/O DECAL - AIR CONDITIONING				
5	072341-01-722		DECAL ASM CONTROL HEAD				
6	097372-01-01A		SWTCH-MAP LIGHT				
7	090979-01-000		PLUG-INSTRUMENT PANEL, .45° DIA				
7	087202-02-000		SWITCH-REAR AUTO HEATER				
7	090977-01-000		KNOB-REAR AUTO HEATER SWITCH				
E	089294-01-000		LIGHTER-CIGARETTE				
9	097459-01-000		RADIO-AM/FM STEREO, CASSETTE				
9	097460-02-000		RADIO-AM/FM STEREO, CASSETTE W/ELECTRONIC TUNE				
10	085759-01-000		LIGHT-WARNING, 'LOW AIR'				
11	D86272-02-000		SWITCH-BATTERY DISCONNECT				
11	081087-01-000		LIGHT ASM INDICATOR, JENSEN				
12	097372-05-01A		SWITCH-DUAL BATTERY				
13	097372-08-01A		SWITCH-RADIO POWER	1991 ICN3	RO INDE	ď	
14	097372-06-01A		SWITCH-BLANK	1331 10140	, 14 HADE		
15	097372-06-01A		SWITCH-BLANK	FLOOR PLAN	A-07	A 09	
15	097372-03-01A		SWITCH-AUXILARY FANS	ACCESSORIES	A-09	-	
16	097372-06-01A		SWITCH-BLANK		A-09		
17	097372-07-01A	_	SWITCH COURTESY BLINKERS	BATH BEDROOM	B-03		
1B	NOTE	EA	SWITCH-IGNITION (CHASSIS PROVIDED)	CHASSIS	B-07		
19	101024-01-01A	EA	INSTRUMENT PANÈL, LOWER - RIGHT (90 CHASSIS) FROM: 00-00-00 THRU: 04-01		B-19		
10	101024-02-01A	E A	INSTRUMENT PANEL, LOWER - RIGHT (91 CHASSIS)	DINETTE	C-07		
19	101024412-017	EA	FROM: 04-02-91 THRU: 99-99			- C-16	
20	NOTE	= 4	SWITCH-HEADLAMP (CHASSIS PROVIDED)	ELECTRICAL		- C-24	
20 21	051057-03-000	_	SEARCHLIGHT SWITCH	EXTERIOR BODY		- D-08	
Z I	021021-03-000		FRUM: 00-00-00 THRU: 01-20			- D-16	
21	051057-04-000	EA	SEARCHLIGHT SWITCH	HEATING & A/C		- D-20	
21	031037-04-000	6.7	FROM: u1-21-91 THRU: 99-99		_	- E-01	
22	101025-02-01A	□ A	BEZEL ASM INSTRUMENT PANEL, LOWER - LEFT (90 CHASSIS)			- E-10	
22	101023-02-01A	ĘΛ	FROM: 00-00-00 THRU: 04-01		LUE	E-11	
22	101025-04-01A	E A	BEZEL ASM INSTRUMENT PANEL, LOWER - LEF) (91 CHASSIS)		F.19	- E-13	
22	101023-04-017	CA	FROM: 04-02-91 THRU: 99-99	'			
	076788-01-000	EA	SOCKET-MINI BAYONET LAMP	WATER & SEWAGE		- E-21	
	076788-02-000		CYLINDER-CARDBOARD, LAMP	WINDOW, VENT AND			
	076788-03-000		LAMP PLATE ASM.	EXTERIOR DOOR		- F-22	
	076788-04-000		LAMP PLATE ASM TURN SIGNAL		H-2E		
	010100-04-000		EARL FAIE ASM 10014 SIGNAL				

077031-01-000 077031-02-000 EA FILM-BLACK, 1" X 1.75"

EA FILM-AMBER, 1" X 1.75"

DRIVERS COMPARTMENT GROUP (CONTINUED)



DASH & INSTRUMENT PANELS

KEY	PART NUMBER	U/M	DESCRIPTION
1	102122-01-B29	EΑ	DASH-INSTRUMENT PANEL, UPPER - LEFT
			FROM 00-00-00 THRU 01-27-91
1	102122-02-B29	EΑ	DASH-INSTRUMENT PANEL, UPPER - LEI' I
			FROM: 01-28-91 THRU 99-99-99
2	091930-02-000	EΑ	DUCT-DEFROSTER,W/O SIDE OUTL ARA 0571020
_	_		FROM 00-00-00 THRU 07-22-90
2	091930-03-000	EA	DUCT-DEFROSTER, W/O SIDE OUTLET - ARE 0571109
_			FROM: 07-23-90 THRU 05-12-91
2	103017-01-000	EA	PLENUM-DEFROSTER
_			FROM: 05-13-91 THRU 99-99-99
2	077075-01-000		GASKET-INSTRUMENT PANEL TO DEFROSTER PLENUM, 6' X 11 3'
_	077075-02-000		GASKET-INSTRUMENT PANEL TO DEFROSTER PLENUM, 6' X 10 2'
3	085252-02-Y33		DASH-INSTRUMENT PANEL, UPPER - RIGHT
4	073741-03-000		SPEAKER-OVAL, 4" X 6"
4	073741-04-000		GRILLE-OVAL SPEAKER, 4° X 6°
5	076797-03-000		INSTRUMENT PANEL, RIGHT - MATTE
8	076734-04-000		INSTRUMENT PANEL, TRAY - RIGHT
7	101055-01-02A		DASH ASM INSTRUMENT PANEL, LOWER - LEFT
	076867-01-000		BRACKET-"V" LIPPED, 3 5" X 1" - STEEL - W/O SCREW HOLE
	076867-02-000		BRACKET-"V" LIPPED, 8.4" X 1" - STEEL - W/SCREW HOLE
	076872-01-000		BRACKET-'V' LIPPED, 2.7" X 1" - STEEL - W/O SCREW HOLE
	077001-01-000		ANGLE-MOUNTING, ROOF PANEL - 'V' ANGLE - 3' X 2.4' X 1.5'
8	077353-01-000		SHROUD-INSTRUMENT CLUSTER, 20" X 5 1" - PLASTIC - BLACK
8	077353-09-000	EA	SHROUD-INSTRUMENT CLUSTER, 20° X 5.1° - PLASTIC - BLACK (W/GENERATOR)

DRIVERS COMPARTMENT GROUP (CONTINUED) DASH COMPONENTS

KEY	PART NUMBER	UM DESCRIPTION	
	077001-01-000	EA ANGLE-MUUNTING, ROOF PANEL - "V" ANGLE - 3" X 2 4"	' X 1 5'
	100168-01-000	EA WIRE ASM-DAYTIME RUNNING LIGHTS	,,,,
	100159-01-000	EA WIRE ASM-DAYTIME RUNNING LIGHTS, WIFUSE	
	098241-03-000	EA SWITCH-BLANK	
	079384-01-000	EA SWITCH-ON/OFF, ROCKER - BROWN	
	003012-02-000	EA RELAY-CANISTER, SPDT - W/RESISTOR	
	086272 02 000	EA SWITCH-ROCKER, DPDT - 3 POSITION	
	081087-01 000	EA LIGHT ASM INDICATOR, JENSEN	
	068476-01-000	EA SOCKET-CONNECTOR	
	024990 01-000	EA OUTLET-DEFROSTER, W/SWIVEL - 2" - TAN	
	090979 01 000	EA PLUG-INSTRUMENT PANEL	
	081914-01-000	EA BUMPER-RUBBER, ROUND43° DIA - BLACK	
	085285-01-000	EA SPACER-NYLON, 5' OD X 257' ID	
	079382-01-000	EA SCHEW-SOCKET, B-IR X 1' - BLACK	
	079383 03-000	EA SCHEW-SP/DR, 8-20 X 1PL WASHER - BEIGE	

1991 ITASCA TABLE OF CONTENTS

INTRODUCTION	A-01 +	A-0
ABBREVIATIONS		A-0
ALPHABETICAL INDEX	A-04 -	A-O
ICN36FIQ	A-07 -	F-2
IENGERA	E-27 -	i.n

FLOOR PLAN	A-07	- A-DE
ACCESSORIES	A-09	· A-22
BATH	A-23	- B-02
BEDROOM	B-03	- B-06
CHASSIS	8-07	- 8-18
C C & PAD	8-19	- (:-06
DINETTE	C-07	- C-08
DRIVERS	C-09	- C-16
ELECTRICAL	C-17	- C-24
EXTERIOR BODY	D-01	· D-06
GALLEY	D-09	- D-16
HEATING & A/C	D-17	· D-20
INTERIOR FINISH	D -21	• E-01
LABEL	E-02	· E-10
LP		E-11
LOUNGE	E-12	- E-13
SEALANTS & FASTENERS	E-14	- E-16
WATER & SEWAGE	E-17	- E-21
WINDOW, VENT AND		
EXTERIOR DOOR	E-22	- F-22

ELECTRICAL GROUP

			FORD OPTION - US & CANADIAN
•	PART NUMBER	UM	DESCRIPTION
	036196-01-000	-	BLILB-12V - #194 + .27AMF1
	058028-01-000	EA	CONNECTOR-ELECTRICAL PIOTAIL, NYLON - CLEAR
	035416-04-000	EA	TERMINAL-RING 410 STUD FIT, INSULATED BARREL #16/14
	067789-02-000		SOCKET-LAMP
	077955-01-0/ ;	EA	J CLIP-VINYL COATED, 3/8"
		•	USED IN WIRING TO CLEARANCE LIGHTS
	035416-0 ° 000	EA	TERMINAL-RING #10 STUD FIT, INSULATED DARREL #16/14
	041953 / 1-000	FT	CONDUIT-CONVOLUTE SULF SOID
	041950-01-000		CONDUIT-CONVOLUTED SLIT 525 ID
	041953-03-000		CONDUIT-CONVOLUTED GLIT, 1' ID (GLOTHES ROD COVER)
	041653-08-000		CONDUIT-CONVOLUTE, SLIT 375
	041953-07-000		CONDUIT-CONVOLUTED, SLIT, 25'ID
	047443-01-000		TERMINAL-250 RECEPTACLE FIT, INSULATED - 16/14 AWO
	097745-02-000	-	HOUSING-RECEPTACLE, TRAILER - 48' WIRE LENGTH
	079090 01-000		CONNECTOR-MOLDLD, 12/2 LEAD
	079378-01-000	EA	TERMINAL-WEDGE BASE, 18 AVG
	000470 00 000	5 * A	NEEDED TO ATTACH BULB TO SIDEMARKER AND CLEARANCE LIGHTS
	088473-08-000		HOUSING-PIN, 4 POSITION
	088474-09-000		HOUSING-SOCKET
	088475-01-000		PIN-CONNECTOR
	088476-01-000 097744-02-000		SOCKET-CONNECTOR HOUSING-TRAILER PIN, 46*
	097746-01-000		HOUSING CAP-TRAILER PIN
	007093-01-000		FLASHER-SIGNAL STAT
	008188-01-000		SOLENOID-3 POST, BATTETTY CHANGE OVER
	008211-01-000		BREAKER-CIRCUIT, 12V GAMP
	008343-02-000		TIE-WIRE, 14"
	024459-04-000		GAUGE-VOLTMETER
	058028-01-000		CONNECTOR-ELECTRICAL PIGTAIL, NYLON - CLEAR
	062901-05-000		FUSE-15 AMPS AUTOMOTIVE
	063749-02-000		HOUSING-HEADLAMP, 2 BULB
	063912-02-000		RELAY-CANISTER, SPDT WIRESIST
	073328-F2-000	EA	CABLE-8 GA, BLACK
	008037-01-000	FŢ	CABLE-DATTERY, 1AWG - STRANDED - DLACK
	008348-01-000	EA	TERMINALIRING, 3/8" STUD - #2 WIRE
	•		CONNECTS CABLE TO BATT, DISC RELAY AND LATTERY
	081087-01-000	EA	LIGHT AS '-INDICATOR
	086273-0:-000		RELAY-BATTERY DISCONNECT
	086285-01-000		SPACER-NYLON, 5' OD X 257' ID
	086298-01-000		WIRE-BATTERY DISCONNECT, RED
	086298-02-000		WIRE-BATTERY DISCONNECT, GREEN
	047443-01-000		TERMINAL- 250 RECEPTACLE FIT, INSULATED - 16/14 AWG
	088474-06-000		SOCKET-HOUSING, 6 POSITION (2 ROWS OF THREE)
	088476-01-000		SOCKET-CONNECTOR
	092786-01-000		BUSS BAR-2.1' LONG
	092786-02-000		BUSS BAR-3 3' LONG
	008331-01-000		TERMINAL-RING, TONGUE - #4 WIRE - 3/8" STUD - COPPER
	007940-01-000 047443-02-000		RECEPTACLE-SLIDE, 16 10 12 AWG CONDUIT-CONVOLUTE SLIT 625ID
	063910-01-000		HOUSING-RELAY
	088473-01-000		PIN-HOUSING, 4 ROWS OF 3
	088474-08-000		SOCKET-HOUSING, 4 POSITION (SINGLE ROW)
	C88473-03-000		HOUSING-PIN, 9-POSITION
	007940-01-000		RECEPTACLE-SLIDE, 16 TO 12 AWG
	008326-01-000		TERMINAL-RING, 16/14 WIRE - 3/8' STUD
	093654-01-000		CIRCUIT BREAKER-6 AMP, HOUSE CONTROL PANEL
	093654-02-000		CIRCUIT BREAKER-15 AMP

093654-03-000 EA CIRCUIT BREAKER-20 AMP, HOUSE CONTROL PANEL

093655-02-000 EA CIRCUIT BREAKER-30 AMP, HOUSE CONTROL PANEL 093655-03-000 EA CIRCUIT BREAKER-40 AMP

093655-01-000 EA CIRCUIT BREAKER-25 AMP

ELECTRICAL GROUP (CONTINUED)

FORD OPTION - US & CANADIAN CON'T

KEY	PART NUMBER	U/M	DESCRIPTION
	007949-01-000	EA	TAB-HOUSING, I POSITION
	035416-04-000	EA	TERMINAL-RING #10 STUD FIT, INSULATED BARREL #18/14
	097372 04 01A	EA	SWITCH MOMENTARY OFF-MOMENTARY
	007042-01 000	E٨	TAB-WILLE, 18 TO 14 AWG
	058781-01-000	EΑ	DIODE-6 0A/100 VOLT - MOTOROLA, NO MH751
	ინე/40 01-000	Ł٨	CONNECTOR-PLASTIC RODY, FOR 2 MALE SPADES
	05629 6-01-000	EΛ	WIRE-BATTERY DISCONNECT, NED
	0982 98-02-00 0	EA	WIRE-BATTERY DISCONNECT, GREEN
	088473-02-000	ËΑ	HOUSING-PIN, 15 POSITION
	088473-09-000	EΑ	PIN-HOUSING, 3 POSITION (SINGLE NOW)
	088473-10-000	EA	PIN-HOUSING, 2 POSITION
	OBB474-01-000	EΑ	HOUSING-SOCKET
	088474-02-000	FΛ	HOUSING-SOCKET, 15 POSITION (3 FIOWS OF 5)
	088474-03-000	EA	HOUSING-SOCKET, 9-POSITION
	088474-00-000	EA	SOCKET-HOUSING, 6 POSITION (2 NOWS OF THREE)
	088474-08-00 0	EA	SOCKET-HOUSING, 4 POSITION (SINGLE HOW)
	008476 01:000	EΑ	SOCKET-CONNECTOR
	097611-01-000	EA	CINCUIT BREAKETI-BAMP, ATC + BLACK
	088476-02-000	EA	SOCKET-CONNECTOR 15-10 GA
	008326-01-000	EΛ	TERMINAL-RING, 16/14 WIRE - 3/0" STUD
	000D39-04-00B	EΑ	NUT-HEX, SI'H FLG LK 1/4 - 20 ZN
	000D39-08-00B	EA	MUT-HEX, SER FLOUK - 1/2-13 ZN
	041953-09-000	FΤ	CONDUIT-CONVOLUTED, SLIT .50'ID
	052901-05-000	EΑ	FUSE-15 AMPS, AUTOMOTIVE
	083610-01-000	ŀΛ	CLAMP-WIRE, DUAL - UNEQUAL 5/8" AND 1 1/41"DIAMETERS
	020779-03-000	EΛ	CIRCUIT BREAKER-25 AMP
	090604- 04-005	EA	TRAY-BATTERY

ELECTRICAL CONVERSION OPTION

KEY	PART NUMBER	U/M	DESCRIPTION
	008054-01-000	EA	CORD-POWTER, 10/3 WIRE - 20 AMP - 25"
	000G11-08-08B	EA	SCREW, 8-10 X 1/2 PPH ZN
	000G11-10-16B		SCREW, 10-16 X 1 - PPH ZN
	000G67-10-12G	EA	SCREW, 10-12 X 3/4 - PPH ZN
	008026-01-000	FT	WIRE-12/2, ROMEX - WIGROUND
	008289-01-000	EA	BOX-ELECTRIC, STEEL - 1/2" AND 3/4" KNOCKOUTS - 4" X 4"
	008311-01-000	EΛ	CONNECTOR-WIRE NUT, INSULATED - RED
	008314-01-000	F٨	CONNECTOR-WIRE NUT, INSULATED - GRAY
	008328-01-000	EΑ	TERMINAL-RING, 12/10 WIRE - #10 STUD FIT
	008331-01-000		TERMINAL-RING, TONGUE - #4 WIRE - 3/8" STUD - COPPER
	008355-01-000	E٨	CONNECTOR-CABLE CLAMPING, 3/4"
	008356-01-000	EΑ	CONNECTOR-PLASTIC, 3/8' AVG
	041953-01-000	ΓT	CONDUIT-CONVOLUTE SLIT 50ID
	073937-03-000	EA	SWITCH-ROTARY SELECTOR, 3 DECK - A/C - CA20-US/4992
	073937-01-700	EA	KNOB-ROTARY SWITCH-A/C SEL
	074890-01-000	EA	BOX-EXTENSION, STEEL - OPEN SIDES - 4" X 4" X 1 1/2"
	008294-01-000	EA	COVER-ELECTRICAL BOX, STEEL/BLANK - 4" X 4" - GRAY
	091213-01-000	EA	BOX-CIRCUIT BREAKER- W/KNOCKOUTS - 5 3" X 11.8" X 2 5"
	092615-01-000	EΑ	CONVERTER-40 AMP, W/CHARGER - B-W 32400P
	094809-01-000	EA	LOAD CENTER-240 VOLT, 125 AMP
	094810-01-000	EA	CIRCUIT BREAKER-DOUBLE 30 AMP. GE THQL2130
	09:3811-01-000	EA	CIRCUIT BREAKER-DOUBLE 20 AMP, GE THQL2120

1991 ITASCA **TABLE OF CONTENTS**

INTRODUCTION	A:01 -	A-02
ABBREVIATIONS		CO A
ALPHABETICAL INDEX	A-04 -	A-06
ICN36HQ	A-07 -	Ŀ-52
IFN36RA	F-23 ·	L-04

FLOOR PLAN	A-07	- A-08
ACCESSORIES	A-09	- A-22
BATH	A-23	- B-02
BEDROOM	B-03	- B-06
CHASSIS	B-07	- 8-18
CC&PAD	B-19	- C-06
DINETTE	C-07	- C-08
DRIVEAS	C-09	- C-16
ELECTRICAL	C-17	- C-24
EXTERIOR BODY	D-01	- D-08
GALLEY	D-09	- D-16
HEATING & A/C	D-17	- D-20
INTERIOR FINISH	D-21	- E-01
LABEL	E-02	- E-10
LP		E-11
LO'INGE	E-12	- E-13
SEALANTS & FASTENERS	E-14	- E-16
WATER & SEWAGE	E-17	- E-21
WINDOW, VENT AND		
EXTERIOR DOOR	E-22	- F-22

ELECT .AL GROUP (CONTINUED) INVERTER OPTION

KEY	PART NUMBER 099048-01-000	-	DESCRIPTION INVERTER-100 WATT
	088475-01-000 088476-01-000	EA	PIN-CONNECTOR SUCKET-CONNECTOR
			BWITCH, PLA

ATES & RECEPTACLES

KEY	PART NUMBER	U/M DESCRIPTION
	098351-02-01A	EA PLATE-SWITCH, 2 GANG - POLISHED BRASS
	079304-01-000	EA SMTCH-ONOFF ROCKER, DROWN
	079384-03-000	EA SWITCH-ONOFF ROCKER, HLACK
	084078-02-000	EA FIECEPTACLE-GFI, 15A - 125V - BROWN
	084077-02-00 0	EA PLATE-COVER, RECEPTABLE - GFI - BROWN
	102568-01-B10	EA SPACER-RECEPTACLE, BETWEEN SIDE WALL & PLATE - WOOD
	058708-02-000	EA RECEPTACLE DOUBLE ELECTRIC, IVORY
	098351-03-01A	TALE-SWITCH, 3 GANG - POLISHED BRASS
	058707-01-000	FA 1. PTACLE-ELECTRIC, SINGLE - BROWN
	058708-02-000	THE STAPPE DOUBLE ELECTRIC, IVORY
	098351-01-01A	A PLATE-SWITCH, 1 GANG - POLISHED BRASS
	G94086-01-01A	### 8 WITCH PLATE-SINGLE GANG - BLACK
	09518B-01-01A	EA SPACER-SWITCH, DARK BROWN
	075736-03-000	LA COVER-EXTERIOR RECEPTABLE, BEIGE

WIRE HARNESS ASSEMBLIES

KEY	PART NUMBER	U/M	DESCRIFTION
,,_,	102682-01-000		WIRE ASSEMBLY-BACKWALL, GM
	102632-02-000		WIRE ASSEMBLY-BACKWALL, FORD
	101849-01-000		WIRE ASSEMBLY-COOLING FAIN ADAPTER
	101619-01-000	E۸	WIRE ASSEMBLY-INSTRUM! NT PANEL, AIR RIDE CONTROL
	101137-01-000	EA	WIRE ASSEMBLY INSTRUMENT PANEL, AIR RIDE LIGHTS
	102343-02-000	EA	WIRE ASSEMBLY-INSTRUMENT PANEL, CHEVY
	077920-02-000	EA	WIRE ASM-BEVERAGE TRAY
	105513-01-000	EΑ	WIRE ASM-INSTRUMENT PANEL, POWER - FORD

			INTERIOR LIGHTS
KEY	PART NUMBER	U/M I	DESCRIPTION
	091937-04-000	EA I	LIGHT-FLUORESCENT, 12 V - REC'ESSED - THIN-LITE
	091937-05-700	EA I	BULB-LIGHT FLOURESCENT 12V
	078424-02-000	EA 1	LIGHT-FLUORESCENT, 12V DC - 18" - ALMOND
	078424-02-701	EA	LENS-LIGHT, FLOURESCENT - 18'
	082169-01-000	EA	LIGHT-MAKE-UP, 3 BULB - JENSEN X148-16BR
	081633-01-700	EA	BULB-MAKE UP LIGHT, JENSEN
	087694-02-000	EA	LIGHT-WARDROBE/CLOSET, W/SWITCH
	087694-01-700	EA	BULB
	098024-01-01A	EA	LIGHT-DOME, 1 BULB - US - IVORY
	098024-01-700	EA	LENS-DOME LIGHT
	008218-01-000	EA	BULG-DOME LIGHT, 12V - NUMBER 1141
	061424-01-000	EΑ	LIGHT-AISLE, 12V · RECTANGULAR
	008103-01-000	EA	BIJLB-AISLE LIGHT, NUMBER 53 - 12 V12 AMP
	065201-08-000	EA	SHADE-LAMP, W/GOLD TRIM - PARCHMENT
	065201-09-000		SHADE-LAMP, FABRIC - PARCHMENT
	065202-14-000	EA	LAMP-WALL, W/O SHADE - BRASS
	067479-01-000	EA	BULB-12V, NUMBER 1076 - WALL LAMP
	090353-05-000	EA	LIGHT-READING, DOUBLE - BLACK
	008103-01-000	EA	BULB-AISLE LIGHT, NUMBER 53 - 12 V12 AMP
	082686-07-000	EA	SHADE-TABLE LAMP
	. 082686-09-000	EA	LAMP-TABLE, W/O SHADE
	067479-01-000	EΑ	BULB-12V, NUMBER 1076 - WALL LAMP
	083978-01-000	EA	WASHE'R-MOUNTING, LAMP
	082686-10-000	EA	LAMP-TABLE, W/O SHADE · BRASS - CANADIAN

ELECTRICAL GROUP (CONTINUED) ELECTRICAL CONNECTORS

KEY	PART NUMBER	U/M	DESCRIPTION	·			
	047443-01-000	EA	TERMINAL- 250 RECEP. FIT, INSULATED - 16/14 AWG	1991 ITASCA			
	070378-01-000		TERMINAL-WEDGE CASE, 18 AWG	TABLE OF CONTENTS			
	047443-01-000	EΑ	TERMINAL250 RECEPTACLE. FIT, INSULATED - 16/14 AWG				
	035416-04-000	CA TERMINAL BIND MORTHE ET INCHLATER BARDEL MANA					
	060273-01-700	EΑ	TERMINAL WIRE ASM	ABBREVIATIONS	1 - A-02 A-03		
	608348-01-600	EA	TERMINAL-RING, 3/8" STUD - #2 WIRE	ALPHABETICAL INDEX A-0			
	008331-01-000		TERMINAL-RING, TONGUE - #4 WIRE - 2/6" STUD - COPPER		7 - F-22		
	008328-01-000	EΑ	TERMINAL-RING, 16/14 WIRE - 2/8" STUD		3 - L-04		
	008328 01-000	EΑ	TERMINAL-RING, 12/10 WIRE - N10 STUD FIT	il idochid L.v.	3 - 6-0-7		
	082037-01-000		HOUSING-AUTO FUSE, NATURAL				
	062037-02-000	EA,	HOUSING-AUTO FUSE, GREEN				
	062037-03-000	EΑ	HOUSING-AUTO FUSE, BLACK				
	082037-04-000	EΛ	HOUSING-AUTO FLISE, BLUE				
	082037-05-000	EA	HOUSING-AUTO FUSE, GRAY				
	082037-08-000	EΛ	HOUSING-AUTO FUSE, BROWN				
	063910-01-000	EΛ	HOUSING-RELAY				
	101571-01-000	EA	HOUSING-2 POSITION, MALE				
	064398-01-000	EA	HOUSING-TRAILER, RECEPTACLE				
	097744-02-000		HOUSING-TRAILER PIN, 48°				
	097746-01-000		HOUSING CAP-TRAILER PIN				
	088474-03-000		HOUSING-SOCKET, 9-POSITION				
	074017-02-000		HOUSING-6 POSITION, RIGHT ANGLED				
	031065-01-000		HOUSING-TAB 2 POSITION				
	088474-08-000	-	HOUSING-SOCKET, 4 POSITION (SINGLE HOW)				
	0B8473-01-000		PIN-HOUSING, 4 ROWS OF 3				
	02:1473-02-050		PIN-HOUSING, 15 POSITION				
	088473-03-000		PIN-HOUSING, 9-POSITION				
	088473-05-000		PIN-HOUSING, 6 POSITION (SINGLE ROW)				
	088473-06-000		PIN-HOSING, 6 POSITION (TWO ROWS OF THREE)				
	088473 07-000		PIN-HOSING, 5 CAVITY	1001 10110000	MARCY .		
	088473-08-000		PIN-HOUSING, 4 POSITION	1991 ICN36RQ (MUEX		
	OB8473-09-000		PIN-HOUSING, 3 POSITION (SINGLE ROW)				
	088473-10-000		PIN-HOUSING, 2 POSITION		A-07 - A-08		
	100690-01-000		HOUSING-5 PIN, WEATHER PACK	ACCESSORIES	A-09 - A-22		
	101751-01-000		HOUSING-1 PIN, WEATHER PACK	BATH	A-23 - B-02		
	079090-01-000		CONNECTOR-MOLDED, 12/2 LEAD	BEDROOM	B-03 - B-06		
	008314-01-000		CONNECTOR-WIRE NUT, INSULATED - GRAY	CHASSIS	B-07 - B-18		
	058028-01-000		CONNECTOR-ELECTRICAL PIGTAIL, NYLON - CLEAR	C C & PAD	B-19 - C-06		
	082740-01-000		CONNECTOR-PLASTIC BODY, FOR 2 MALE SPADES		C-07 - C-08		
	082742-01-000		CONNECTOR BODY-3 CNCT FEMALE		C-09 - C-16		
	008355-01-000		CONNECTOR-CABLE CLAMPING, 3/4"	ELECTRICAL	C-17 - C-24		
	008356-01-000		CONNECTOR-PLASTIC, 3/6" AVG	EXTERIOR BODY	D-01 - D-08		
	008311-01-000		CONNECTOR-WIRE NUT, INSULATED - RED	GALLEY	D-09 - D-16		
	088476-01-000		SOCKET-CONNECTOR	HEATING & A/C	D-17 - D-20		
	088476-02-000		SOCKET-CONNECTOR 12-19 GA	INTERIOR FINISH	D-21 - E-01		
	088475-01-000		PIN-CONNECTOR	LABEL	E-02 - E-10		
	088475-02-000		PIN-CONNECTOR	LP	E-11		
	088474-02-0-0		SOCKET-HOUSING, 15 POSITION (3 ROWS OF 5)	LOUNGE	E-12 - E-13		
	068474-03-000		SOCKET-HOUSING, 9 POSITION	SEALANTS & FASTENERS			
	088474-06-000		SOCKET-HOUSING, 6 POSITION (2 ROWS OF THREE)	WATER & SEWAGE	E-17 - E-21		
	088474-07-000		SOCKET-HOUSING	WINDOW, VENT AND			
	088474-08-000		SOCKET-HOUSING, 4 POSITION (SINGLE ROW)	EXTERIOR DOOR	E-22 · F-22		
	088474-09-000		SOCKET-HOUSING, 3 POSITION (SINGLE ROW)				
	067789-02-000		SOCKET-LAMP				
	037000 04 000		COOKET ACA MINI DIOTAIL LEADO				

077000-01-000 EA SOCKET ASM-W/8" PIGTAIL LEADS

ELECTRICAL GROUP (CONTINUED)

BTANDARD COMPONENTS CON'T CIRCUIT BREAKERS

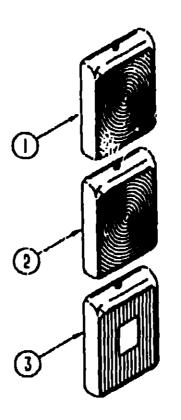
EY	PART NUMBER	UM DESCRIPTION	
	067762-01-000	EA CONVERTER-40 AMP, W/CHARGER - TRIAD TU-740-2	
	093874-01-000	EA PLATE-CIRCUIT BREAKER, HOUSE	
	092547-01-000	EA LABEL-"CIRCUIT BREAKER"	
	091213-01-000	EA BOX-CIRCUIT BREAKER- W/KNOCKOUTS - 5.3' X 11.8' X 2.	5°
	093654-01-000	EA CIRCUIT BREAKER-6 AMP, HOUSE CONTROL PANEL	
	093654-02-000	EA CIRCUIT BREAKER-15 AMP	
	093054-03-000	EA CIRCUIT BREAKER-20 AMP, HOUSE CONTROL PANEL	
	093655-01-000	EA CIRCUIT BREAKER-25 AMP	
	093655-02-000	EA CIRCUIT BREAKER-30 AMP, HOUSE CONTROL PANEL	
	093655-03-000	EA CIRCUIT BREAKER-40 AMP	
	097611-01-000	EA CIRCUIT BREAKER-SAMP, ATC - BLACK	
	000211-01-000	EA CIRCUIT-BREAKER, 12V - BAMP	
	083209-02-000	EA CIRCUIT BREAKER-15/15AMP, 120V	
	083209-03-000	EA CIRCUIT BREAKER-15/20AMP, 120V - BW - 0-15/20	
	083209-05-000	EA CIRCUIT BREAKER-20A, 120V - RW J-20	
	083209-06-000	EA CIRCUIT BREAKER-30/15 AMP, 120V - BW D-30/15	

ELECTRICAL HARDWARE COMPONENTS

EY			DESCRIPTION
	036195-01-000		BULB-12V - #194 - 27AMP
	080734-02-000		CLIP-WIRE, NYLON
	063610-01-000		CLAMP-WIRE, DUAL - UNEQUAL 5/B' AND 1 1/41'DIAMETERS
	008343-01-000		TIE-WIRE, 6°
	008343-02-000		TIE-WIRE, 14'
	007942-01-000		TAB-WIRE, 18 TO 14 AWG
	007949-01-000		TAB-HOUSING, 1 POSITION
	008026-01-000		WIRE-12/2, ROMEX · W/GROUND
	008001-01-000		WIRE-10AWG, STRAND - WHITE
	008026-01-000		WIRE-12/2, ROMEX - WIGROUND
	086298-01-000		WIRE-BATTERY DISCOMNECT, RED
	086298-02-000		WIRE-BATTERY DISCONNEC'I, GREEN
	008037-01-000	FΤ	CABLE-BATTERY, 1AWG - STRAILDED - BLACK
	008037-02-000	FT	CABLE-BATTERY, 1AWG - STRANDED - RED
	086273-01-000		RELAY-BATTERY DISCONNECT
	077479-01-000		BOOT-BATTERY TERM, DBL CABLE
	077479-02-000		BOOT-BATTERY TERMINAL, SINGLE CABLE
	073328·F2·000		CABLE-8 GA, BLACK
	041953-01-000	FT	- · · · · · · · - · · · · · · · · ·
	041953-11-000	FT	CONDUIT-CONVOLUTE, SLIT- 1.06" ID
	041953-07-000	FΤ	CONDUIT-CONVOLUTED, SLIT, 25'ID
	041953-09-000	FT	CONDUIT-CONVOLUTED, SLIT .50'ID
	041953-05-000	FT	CONDUIT-CONVOLUTE SOLID, .62' ID
	093144-01-000		CONDUIT-WIRE, GM# 15592046
	041953-03-000		CONDUIT-CONVOLUTE SLIT, 1" ID (CLOTHES ROD COVER)
	058049-01-000		BOX-ELECTRIC SWITCH, 2' X 3' X 2.25'
	008288-01-000		BOX-PLASTIC ELECTRIC, 3" X 3 1/2"
	008288-02-000		BOX-ELECTRIC, PLASTIC - 3.94" X 3.13" X 1.81"
	008289-01-000		BOX-ELECTRIC, STEEL - 1/2" AND 3/4" KNOCKOUTS - 4" X 4"
	074890-01-000		BOX-EXTENSION, STEEL - OPEN SIDES - 4" X 4" X 1 1/2"
	074897-01-000		COVER-ELECTRIC BOX, 1 LARGE & 2 SMALL HOLES - 4" X 4"
	008294-01-000	EA	COVER-ELECTRICAL BOX, STEEL/BLANK - 4" X 4" - GRAY
	008294-01-000		COVER-ELECTRICAL BOX, STEEL/BLANK • 4" X 4" - GRAY
	092786-01-000		BUSS BAR-2.1' LONG
	092786-02-000		BUSS BAR-3.3' LONG
	000G11-08-08B		SCREW, 8-18 X 1/2 PPH ZN
	055278-01-001	FT	TUBING:STEEL, .75" X 1.5" X 288"
	090971-02-000		SPLICE-CALBE, 110V - TAP
	031968-01-000	EA	F-LUG-CONTACT, BRASS

ELECTRICAL GROUP (CONTINUED) STANDARD COMPONENTS CONT

DER UM	DESCRIPTION
OO EA	DIODE-6.0A/100 VOLT - MOTOROLA,NO MR751
	CORD-POWER, 10-3 - 30AMP - 33'
	RELAY-CANISTER, SPDT W/RESIST
	SOLENOID-3 POST, BATTERY CHANGE OVER
	FLASHER-SIGNAL STAT
XX EA	TERMINAL-PACK-CON, 18/14 AWG
	RECEPTACLE-FLAG, .185 - 18/14 GA - AMP 3
000 EA	RECEPTACLE-SLIDE, 18 TO 12 AWG
108 EA	BOLT-HEX, SER FLQ - 1/4-20 X 6/8 ZINC
	STUD-ISOLATED, 3/8' X 7/8' LONG
000 EA	J CLIP-VINYL COATED, 3/8"
	NUT-HEX, SER FLG LK 1/4 - 20 ZN
DOD EA	SCREVI-8-08RX1/2,CRIMPTITE HD
	000 EA 000 EA 000 EA 000 EA 000 EA 000 EA 000 EA 000 EA 000 EA



EXTERIOR TAILLIGHTS

KEY	PART NUMBER	U/M DESCRIPTION
1	089291-01-000	EA LIGHT-TURN, W/RED LENS - LENS NA SEPERATELY
	037935-01-000	EA BULB-# 1157 - 12 V - 2.1 AM
2	089292-01-000	EA LIGHT-TURN, 2.7" X 8" - AMBER
	076345-01-000	EA LENS-PARK/TURN, AMBER
	037934-01-000	EA BULB-12V, # 1156 2.1 AMP
	076345-02-000	EA SOCKET-PARK/TURN LAMP
3	089290-01-000	EA LIGHT-BACKUP, WIRED & CLEAR LENS - LENS NA SEPERATIELY
	037934-01-000	EA BULB-12V, # 1156 2.1 AMP
	(%7789-02-000	EA SOCKET-LAMP
		

1991 ITASCA TABLE OF CONTENTS

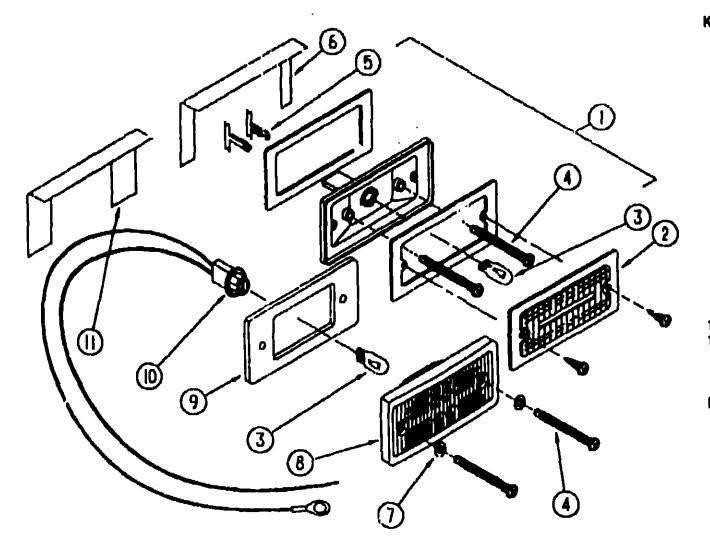
INTRODUCTION	A-01 -	A-02
ABBREVIATIONS		A-O3
ALPHABETICAL INDEX	A-04 -	A-Off
ICN36RQ	A-07 -	F-22
IENGRRA	F.22 -	1.04

1991 ICN36RQ INDEX

FLOOR PLAN ACCESSORIES BATH BEDROOM CHASSIS C C & PAD	A-07 A-09 A-23 B-03 B-07 B-19	- A-08 - A-22 - B-02 - B-06 - B-18 - C-06
DINETTE	C-07	- C-08
DRIVERS	C-09	- C-16
ELECTRICAL	C-17	- C-24
EXTERIOR BODY	D-01	- D-08
GALLEY	D-09	- D-16
HEATING & A/C	D-17	- D-20
INTERIOR FINISH	D-21	- E-01
LABEL	E-02	- E-10
LP		E-11
LOUNGE	E-12	- E-13
SEALANTS & FASTENERS	E-14	- E-16
WATER & SEWAGE WINDOW, VENT AND	E-17	- E-21
EXTERIOR DOOR	E-22	- F-21

C-22

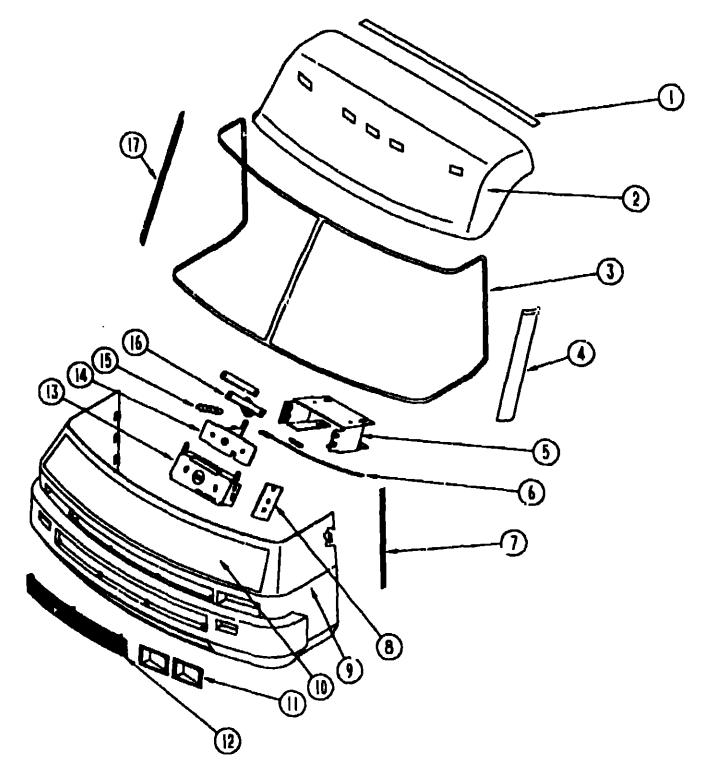
ELECTRICAL GROUP (CONTINUED)



EXTERIOR CLEARANCE LIGHTS

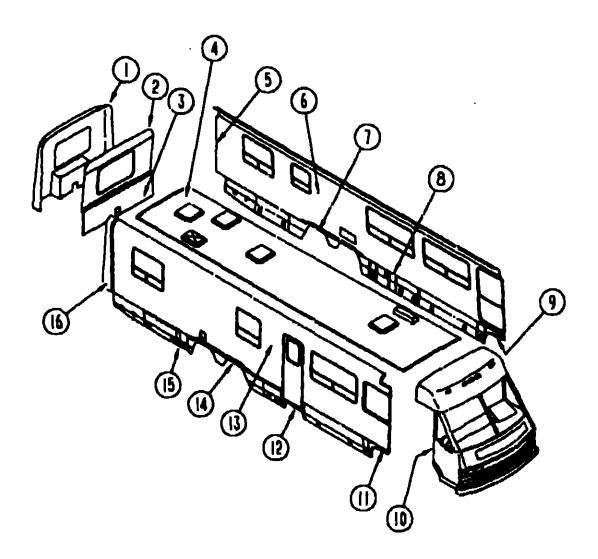
			EXTERIOR GLEANANCE LIGHTS			•
KEY	PART NUMBER	U/M	DESCRIPTION	1991 ITA:	BCA	
1	081250-01-000		LIGHT-FRONT CLEARANCE, AMBER - LENS AND BASE ONLY	TABLE OF CO	NTEN	TS
ſ	081250-02-000	EA	FROM: 00-00-00 THRU: 09-09-90 LIGHT-REAR CLEARANCE, RED - LENS AND BASE ONLY	INTRODUCTION	A-01 -	A-02
4	081250-01-700	C A	FROM: 00-00-00 THRU: 04-07-91 LENS ONLY, AMBER	ADDREVIATIONS		A -03
2	081250-02-700		LENG ONLY, RED	ALPHABETICAL INDEX		A-06
ā	036190-01-000		BULB-12V - #104 - ,27AMP		A-07	
4	000039-08-248		SCREW, SELF DRIVING	IFNOORA	F-23 -	104
	077955-01-000		J CLIP-VINYL COATED, 3/8'			
5.	079378-01-000	ΕA	USED IN WIRING TO CLEARANCE LIGHTS TERMINAL-WEDGE BASE, 1'I AWG			
			NEEDEU TO ATTACH BICEMARKER AND CLEARANCE LIGHTS			
G	081437-01-000		BRACKET-CLEARANCE LIGHT, L SHAPED METAL			
7	102540-01-000		SEAL-SCREW, CLEARENCE LIGHT			
A	102620-01-000		LIGHT-CLEARANCE, W/O SOCKET CONNECTION - AMBER FROM: 09-10-90 THRU: 99-99-99			
8	102520-02-000		LIGHT-CLEARANCE, W/O SOCKET CONNECTION - RED FROM: 04-07-91 THRU: 09-95-99			
9	102541-01-000		GASKET-CLEARANCE LIGHT			
10	067789-02-000		SOCKET ASMCAB MARKER			
11	102582-01-000	EV	BRACKET-CLEAPANCE LIGHT			
			EXTERIOR LIGHTS			
KEY	PART NUMBER	U/N	A DESCRIPTION			
	097917-01-01A	EA	L'GHT-PORCH, OFF WHITE			
	097917-01-700	EA	LENS-LIGHT, PORCH			
	042405-03-000	EA	BASE-CLEARANCE/SIDEMARKER LIGHT - RECTANGULAR			
	042405-01-000	EA	LENS-CLEARANCE/SIDEMARKER LIGHT - FRONT - W/REFLEX - RED			
	036196-01-000	EA	BULB-12V - #194 - ,27AMP	4004 1011007	.	
	091983-01-000	-	GASKET-SIDE MARKER LIGHT	1991 ICN36RQ INDEX		
	089289-02-000		LIGHT-SIDE MARKER, AMBER - DRIVER OR PASSENGER			
	089289-02-700		LENS ONLY AMBER - DRIVER OR PASSENGER	FLOOR PLAN		7 - A-08
	036195-01-000		BULB-12V - #194 - 27AMP	ACCESSORIES	-	9 - A-22
	076795-01-000		LIGHT-LICENSE PLATE, GM# 912368	BATH		3 - B-02
	087201-01-090	EA	LIGHT-DUMP VAL	BEDROOM		3 - B-06
				CHASSIS		7 - B-18
				CC&PAD		9 - C-06
				DINETTE		7 - C-()U
				DRIVERS		9 - C-16
				ELECTRICAL		7 - C-24
				EXTERIOR BODY		1 - D-08
				GALLEY	0-0	
				HEATING & A/C		7 - D-20
				INTERIOR FINISH	_	1 - E-01
				LABEL	E-0	2 · E·10
				LP		E-11
				LOUNGE.	_	2 - E-13
				SEALANTS & FASTENE		
				WATER & SEWAGE	E-1	7 - E-21
				WINDOW, VENT AND	- ~	0 500
				EXTÉRIOR DOOR	E-2	2 • F·22

EXTERIOR BODY GROUP FRONT END COMPONENTS



KEY	PART NUMBER		DESCRIPTION	•		
1	083805-06-000		TRIM-CAP, ROOF - FRONT & REAR - 76.2" - OFF WHITE	1991 ITAS	CA	
2	M02959-07-AE6	EA	CAP-ROOF, FRONT - W/LIGHTS - OFF WHITE	TABLE OF CONTENTS		
3	091986-01-000	EA	MOLDING - REVEAL, WINDSHIELD SURROUNDS BOTH WINDSHIELDS	I ABLE OF CO	IICHIS	
4	091901-02-000	EA	TRIM-A'PILLAR, DR - BETWEEN WINDSHIELD & VENT GLASS - BLACK	INTERPRISE		
5	G93295-D2- OOO	EA	BRACKET-LATCH, HOOD - 3 SIDED - 2.1" X 5.5" X 2.1"		-01 - A-02	
	093284-02-000	EA	BRACE-LATCH, HOOD - 25.7")' 1" - L ANGLE - STEEL	ABBREVIATIONS	A-03	
6	102087-01-000	EA	CABLE-HOOD RELEASE	ALPHABETICAL INDEX A		
	010497-08-000	EA	CLAMP		-07 - F-22	
7	096204-01-02A		TRIM - SEAM, FRONTEND TO SIDEWALL - PASS, SIDE ONLY	IFN36RA F	-23 - L-04	
8	102515-01-000		BRACKET-CABLE, HOOD RELEASE			
		•	FROM: 07-09-90 THRU: 99-99-99			
9	M01115-21-Y33	EA	FRONT END-FIBERGLASS, W/O HOOD & HOOD HINGES			
-	063749-01-000		HOUSING ASM-HDLP V/IRING,LOW			
	091262-01-000		BACKING-STIFFENER, FIBERGLASS			
	050030-02-000		HOUSING-HEADLAMP WIRING, HIGH BEAM			
10	M92678-01-Y33		PANEL-HOOD, W/O HINGES OR DECALS			
11	091839-02-01A		BEZEL-HEADLAMP, DRIVER SIDE - BLACK			
	091E39-01-01A		BEZEL-HEADLAMP, PASSENGER SIDE - BLACK			
12	093004-01-Y33		GRILLE-S BAR			
12						
	055278-01-001		TUBING-STEEL, .75' X 1.5' X 283' ANGLE-MOUNTING, ROOF PANEL - V ANGLE - 3' X 2.4' X 1.5'			
	077001-01-000		• • •			
	087884-51-002		CHANNEL-STEEL, HAT			
13	073336-02-000		BRACKET-MOUNTING, LATCH			
14	R77007-51-429		BRACKET-HOOD RELEASE			
	076772-01-000		CUP-SPEED, TUBE TYPE			
	077049-01-000		NUT-ACORN, 10-32 ALUMINUM			
	010497-00-000		CLAMP-CLOSED, .125°			
15	R77007-01-950		SPRING-HOOD RELEASE			
15	R77006-38-499		SPRING-CABLE, HOOD LATCH			
16	073610-01-000		SPR!NG-STRIKER, LATCH - HOOD	4004 IONOCOC	ACDO INDEV	
	076696-01-000		BRACKET-MOUNTING, HOOD HINGE	1991 ICN36R0	INDEX	
	076697-01-000	EA	PLATE-TAPPING, 1.4" X 2.9" - METAL	•		
	058786-01-000	EA	BOLT-ADJUSTING, HOOD - W/BLACK PAD31" #18 X 2"	FLOOR PLAN	A-07 - A-08	
	093350-02-000	EA	BRACKET-HOOD BUMPER, LOWER - WIWELDNUT FOR ADJUSTING BOILT	ACCESSORIES	A-09 - A-22	
	• •		3.6" TALL X 2.35" END GLUED TO FIBERGLASS (2 USED)	BATH	A-23 - B-02	
	061603-01-000	EA	GROMMET-SNAP, 3/16'ID - 3/8' HOLE - PLASTIC - BLACK	BEDROOM	B-03 - B-06	
17	091901-01-000	EA	TRIM-A'PILLAR, PASS - BETWEEN WINDSHIELD & VENT GLASS - BLACK	CHASSIS	B-07 - B-16	
	069592-02-000	EΑ	RIVET-T (POP) 1/4X.093-156	C C & PAD	B-19 - C-00	
	093851-01-Y35	EA	HINGE-HOOD, PASSENGER SIDE	DINETTE	C-07 - C-0	
	0.7252-01-000		PIN-HINGE	DRIVERS	C-09 - C-10	
	085496-05-000	EA	HINGE-HOOD, UPPER PASSENGER SIDE - OFF WHITE	ELECTRICAL	C-17 - C-2	
	077048-01-000		SHAFT-ADAPTER, WINDSHIELD PANTOGRAPH ARM	EXTERIOR BODY	D-01 - D-0	
			BEARING-SNAPIN 3/16' ID X 3/16'	GALLEY	D-09 - D-1	
		EA			O 43 O 1	
	086235-02-000				D-17 D-2	
	086235-02-000 093851-02-Y35	EA	HINGE-HOOD, DRIVER	HEATING & A/C	D-17 - D-24	
	086235-02-000 093851-02-Y35 077252-01-000	EA EA	HINGE-HOOD, DRIVER PIN-HINGE	HEATING & A/C INTERIOR FINISH	D-21 - E-0	
	086235-02-000 093851-02-Y35 077252-01-000 085496-06-000	EA EA	HINGE-HOOD, DRIVER PIN-HINGE HINGE-HOOD, UPPER DRIVER - OFF WHITE	HEATING & A/C INTERIOR FINISH LABEL	D-21 - E-0 E-02 - E-1	
	086235-02-000 093851-02-Y35 077252-01-000 085496-06-000 077048-01-000	EA EA EA	HINGE-HOOD, DRIVER PIN-HINGE HINGE-HOOD, UPPER DRIVER - OFF WHITE SHAFT-ADAPTER, WINDSHIELD PANTOGRAPH ARM	HEATING & A/C INTERIOR FINISH LABEL LP	D-21 - E-0 E-02 - E-11 E-1	
	086235-02-000 093851-02-Y35 077252-01-000 085496-06-000 077048-01-000 086235-02-000	EA EA EA	HINGE-HOOD, DRIVER PIN-HINGE HINGE-HOOD, UPPER DRIVER - OFF WHITE SHAFT-ADAPTER, WINDSHIELD PANTOGRAPH ARM BEARING-SNAPIN, 3/16' ID X 3/16'	HEATING & A/C INTERIOR FINISH LABEL LP LOUNGE	D-21 - E-0 E-02 - E-11 E-1 E-12 - E-1	
	086235-02-000 093851-02-Y35 077252-01-000 085496-06-000 077048-01-000 086235-02-000 094060-02-000	EA EA EA EA	HINGE-HOOD, DRIVER PIN-HINGE HINGE-HOOD, UPPER DRIVER - OFF WHITE SHAFT-ADAPTER, WINDSHIELD PANTOGRAPH ARM BEARING-SNAPIN, 3/16' ID X 3/16' ROD-PROP, HOOD PANEL	HEATING & A/C INTERIOR FINISH LABEL LP LOUNGE SEALANTS & FASTENER	D-21 - E-0 E-02 - E-11 E-1 E-12 - E-1 IS E-14 - E-1	
	086235-02-000 093851-02-Y35 077252-01-000 085496-06-000 077048-01-000 086235-02-000	EA EA EA EA	HINGE-HOOD, DRIVER PIN-HINGE HINGE-HOOD, UPPER DRIVER - OFF WHITE SHAFT-ADAPTER, WINDSHIELD PANTOGRAPH ARM BEARING-SNAPIN, 3/16' ID X 3/16'	HEATING & A/C INTERIOR FINISH LABEL LP LOUNGE	D-21 - E-0 E-02 - E-11 E-1 E-12 - E-1	

EXTERIOR BODY GROUP (CONTINUED) EXTERIOR BODY PANELS AND TRIM



KEY	PART NUMBER	U/M	DESCRIPTION	
1	M03491-04-AE6	_	CAP-BACKWALL, FIBERGLASS - W/ LIGHTS - W/O DOOR - OFF WHITE	•
2	092732-01-B29		BACKWALL-UPPER, W/O WINDOWS OR CUTOUTS	TADI
3	09252G-05-B29		BACKWALL-LOWER, W/O WINDOWS & DOORS	TABL
4	P00354-01-B07		ROOF-W/O VENTS OR CUTOUTS	0.7565.465
	083805-06-000	EA	TRIM-CAP,ROOF O/W,76.18"	INTRODUCT
	G83805-14-000	EA	TRIM-ROOF, FRONT & REAR CAP TO ROOF - 6.4' MILL FINISHED	ABBREVIATION
5	092041-01-02A		TRIM-REAR CAP TO SIDEWALL, 1.8' X 83' - OFF WHITE	ALPHABETIC
6	P01183-01-B29	EΛ	SIDEWALL-DRIVERS, W/O WINDGV/S & DOORS	ICN36FIQ
7	094345-02-01A	EA	RIM-WHEELWELL, MILL FINISH - 21.3' LONG	IFN36RA
	M04019-01-000	EA	BRIDGE-WHEELWELL, E-COATED	
	094619-03-AE6	EA	PANEL-WHEEL LIP, REAR - DRIVER SIDE - OFF WHITE	
8	093022-01-AE6	ΕA	PANEL ASM-VALANCE, ITASCA	
9	099585-02-01A	EA	PANEL-WHEEL LIP, FRONT - DRIVER SIDE - OFF WHITE	
10	096204-01-02A	EA	TRIM-J, .5' WIDTH EXPOSED - 1' X 29' LONG - ALUMINUM - OFF WHITE	
11	099585-01-01A	EA	PANEL-WHEEL LIP, PASSENGER SIDE - FRONT - PLASTIC - OFF WHITE	
	092301-01-01A	FT	MOLDING-VALANCE TO SIDEWALL, 1.3' WIDE - PLASTIC - OFF WHITE	
12	092894-01-01A		STEP-VALANCE, ITASCA O/W	
13	P01184-01-B29	EA	SIDEWALL-PASSENGER, W/O WINDOWS & DOORS	
	095023-01-000		SUPPORT-VALANCE, 10.6" X 10.6"	
	092301-01-01A		MOLDING-VALANCE TO SIDEWALL, 1.3' WIDE - PLASTIC - OFF WHITE	
14	0 94345- 02-01A		TRIM-WHEELWELL, MILL FINISH - 21.3" LONG	
	M04019-01-000		BRIDGE-WHEELWELL, E-COATED	
	0 94 619-01-Y35		PANEL-WHEEL LIP, REAR - PASSENGER SIDE - OFF WHITE	
15	093022-02-Y33		PANEL ASM-VALANCE	
16	092041-01-02A		TRIM-REAR CAP TO SIDEWALL, 1,8" X 83" - ALUMINUM - OFF WHITE	
	091985-01-01A		INSERT-TRIM, .65' WIDE - VINYL - OFF WHITE	
	089297-01-000		PLYWOOD-LUAN, OVERLAY GRADE- 10" X 4" X 8"-INC. OF 32 SF	
	093743-01-02A		PLASTIC-ABS, 11.5" WIDE - OFF WHITE	
	100128-01-000		SEAL-PILE, ADHESIVE BACK - GRAY	
•	090340-01-000		SEAL-FOAM, CLOSED CELL - 1/4' X 1/2" X 50'	199
	009066-01-000		HINGE-ALUMINUM, NO HOLES - 1 1/16' X 6' - UNPAINTED	100
	076767-02-000		CABLE-1/16' X 16.5" - STAINLESS STEEL	51.000.01.4
	092251-01-01A		CAP-BUMPER END, REAR PASSENGER, OFF WHITE	FLOOR PLA
	092251-02-01A		CAP-BUMPER END, REAR DRIVERS, OFF WHITE	ACCESSOR
	076322-03-000		TAPE-FOAM, DOUBLE COATED ADHESIVE BACKED5' X 108'	BATH
	092690-01-01A		END CAP-VALANCE, REAR - OFF WHITE	BEDROOM
	092690-02-01A	_	END CAP-VALANCE, FRONT - OFF WHITE	CHASSIS
	094355-01-01A		RETAINER-VALANCE, 75.8° · OFF WHITE	C C & PAD
	094362-02-000		CLIP-CHRISTMAS TREE, FLAT HEAD - 354-220000-00-0078	DINETTE
	082701-01-000		PANEL-SHEATHING, WAFERBOARD - 4' X B' - INCREMENTS OF 32 S	DRIVERS
	07/941-01-000		SEAL-RUBBER, FLAT - W/SLIT	ELECTRICA
	092049-05-000	EA	COVE-UPPER, TIES SIDEWALL TO ROOF - 29 5'	EXTERIOR
				GALLEY
				HEATING &
				INTERIOR F

1991 ITASCA TABLE OF CONTENTS

INTRODUCTION A-01 - A-02
ABBREVIATIONS A-03
ALPHABETICAL INDEX A-04 - A-06
ICN36RQ A-07 - F-22
IFN36RA F-23 - L-04

OOR PLAN	A-07	- A-08
CCESSORIES	A-09	- A-22
ATH	A-23	- B-02
EDROOM	B-03	- B-06
HASSIS	B-07	- B-18
C & PAD	8-19	- C-06
INETTE	C-07	- C-08
RIVERS	C-09	- C-16
LECTRICAL	C-17	- C-24
XTERIOR BODY	D-01	- D-08
ALLEY	D-09	
EATING & A/C	D-17	
ITERIOR FINISH	D-21	- E-01
ABEL	E-02	
P		E-11
DUNGE	E-12	
EALANTS & FASTENERS	E-14	• E∙16
/ATER & SEWAGE	E-17	- E-21
INDOW, VENT AND		
XTERIOR DOOR	E-22	- F-22

EXTERIOR BODY CROUP (CONTINUED) SKINS AND PANELS AND STYROFOAM

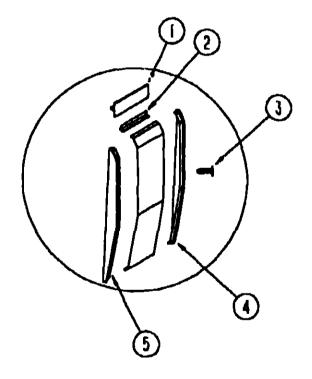
Y	PART NUMBER	U/M	DESCRIPTION
	077517-52-000	EA	FIBERGLASS-SHEET, 29.7" X 27 9" - OFF WHITE - FLAT
	084882-14-000		PANEL-FIBERGLASS/PARTICLE (7)ARD, 83.3" X 30 4" - OFF WHITE
			FROM: 00-00-G3 THRU: 07-18-90
	076054-D3-004	EA	SHEET-FIBERGLASS, 2' X 32' - OFF CORTE
	510001 55 -51		1 10 1 10 10 10 10 10 10 10 10 10 10 10
	076054-D6-002	FA	SHEET-FIBERGLASS, 5' X 32' - OFF WHITE
	076054-D3-001		SHEET-FIBERGLASS, 4' X 8' - OFF WHITE
	000868-01-000		STYROFOAM-,75" X 24" X 96" - INCREMENTS OF 16 SF
	000870-05-000		STYROFOAM5" X 24" X 96", INCREMENTS OF 15 SF
	083574-01-000		STYROFOAM, DOW TYPE SM - 1.5' X 24' X 85.25'
		U ,	INCREMENTS OF 14 SF
	000870-03-000	SE	STYPOFOAM-1,34" X 48" X 96" - INCREMENTS OF 32 SF
			ALUMINUM SHEET019' X 96' X 350' - MILL FINISH
	001054-01-011		ALUMINUM-SHEET, .024" X 48" X 95" - FLAT - OFF WHITE
	001018-01-024		SKIN-ALUMINUM, .024" X 48" X 96" - FLAT - BEIGE
	001018-01-024	EA	שמואיתבטמוואטמא, יטבי איזט א שט יר באו - טבוטב
		DRU	VER DOOR WIPOWER WINDOW AND MI TROP OPTION LEEP
		4 7111	ACII DOGII AIII A MANII MANIA MANII MANIA
ΕY	PART NUMBER	UM	DESCRIPTION
	092880-01-000	EA	WIRE-IP, REMOTE MIRROR
	086259-04-000	EA	MIRROR-REMOTE HEAT, WIARM & MIRRORS - PRE-WIRED - PASSENGER
	086259-04-700		GLASS-CONVEX-STAHTD-RH
	086259-04-701		GLASS-FLAT-HTDRH.W/STA.CON
	086259-05-000		MIPROR-REMOTE HEAT, WIARM & MIRRORS - PRE-WIRED - DRIVER
	086259-05-700		GLASS-CONVEX-STA-HTD-LH
	086259-05-701		GLASS-FLAT-HTD-LHW/STA CCN
	086260-03-000		ACCESSORY KIT-MIRROR, EXT
	Agetas as and		

EXTERIOR BODY GROUP (CONTINUED) ASSIST HANDLE

	053552-02-AA8 063886-11-000	EA HANDLE-ASSIST, ENTRY DOOR - OFF WHITE EA HANDLE-ASSIST, DRIVER DOOR - METAL - BEIGE	
		WINDSHIELD COMPONENTS	INTR
REA	PART NUMBER	U/M DESCRIPTION	ABBA
REI	PANI NUMBER	O'M DESCRIPTION	AI PI

KEY	PART NUMBER	U/M	DESCRIPTION
	091215-01-000	EA	GLASS-WINDSHIELD, PASSENGER
	091215-02-000	ĘΑ	GLASS-WINDSHIELD, DRIVER
	098788-01-000	EA	CHANNEL-RIGID, WINDSHIELD38" - PVC
	091986-01-000	EA	MOLDING-REVEAL, WINDSHIELD - SURROUNDS BOTH WINDSHIELDS
	091901-01-000	EA	TRIM-A'PILLER, PASS - BETWEEN WINDSHIELD & VENT GLASS - BL
	091901-02-000	EA	TRIM-A'PILLAR, DR - BETWEEN WINDSHIELD & VENT GLASS - BLK
	002328-02-000	EA	BLOCK-WINDSHIELD, .062' X .5' X .98'
	091969-01-000	EA	FRAME-WINDSHIELD, LOWER - INNER - PASSENGER
	091969-02-000	EA	FRAME-WINDSHIELD, LOWER - INNER - DRIVER
	091953-03-000	EA	GLASS-CORNER VENT, PASSENGER
	091953-04-000	EA	GLASS-CORNER VENT, DRIVER
	040921-04-000	EA	NUT-SPEED, U TYPE - NO. 859" LENGTH X .44" WIDTH
	040921-05-000	EA	NUT-SPEED, U TYPE - NO. 8 · .67" LENGTH X .44" WIDTH
	046921-06-000	EA	NUT-SPEED, U TYPE - NO. 8 - 57" LENGTH X 63" WIDTH

KEY PART NUMBER UM DESCHIPTION



VALANCE PANELS & COMPONENTS

KEY	PART NUMBER	U/M	DESCRIPTION
1	092301-01-03A	FT	MOLDING-VALANCE TO SIDEWALL, 1.3" WIDE - VINYL - BEIGE
2	009066-01-000	EA	HINGE-ALUMINUM, NO HOLES - 1 1/16' X 6' - UNPAINTED
3	094362-02-000	EA	CLIP-CHRISTMAS TREE, FLAT HEAD - 354-220000-00-0078
4	092689-01-01A	EΑ	END CAP-VALANCE, REAR ON DRIVERS, FRONT ON PASSENGERS
5	092689-02-01A	EA	END CAP-VALANCE, FRONT ON DRIVERS, REAR ON PASSENGERS
	094355-01-02A	EΑ	RETAINER-VALANCE, 75.8" - BEIGE

1991 ITASCA TABLE OF CONTENTS

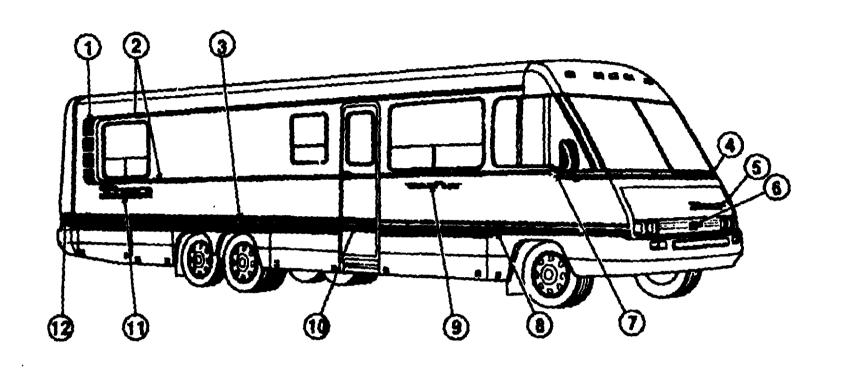
INTRODUCTION	A-01 -	A-02
ABBREVIATIONS		A-03
ALPHABETICAL INDEX	A-04 -	A-06
ICN36RQ	A-07 ·	F-22
IFN36RA	F-23 -	L-04

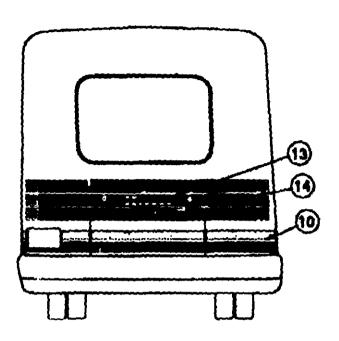
1991 ICN36RQ INDEX

FLOOR PLAN

FLOOR PLAN	A-07	- A-08
ACCESSORIES	A-09	- A-22
BATH	A-23	- B-02
BEDROOM	B-03	- B-06
CHASSIS	B-07	- B-18
C C & PAD	B-19	- C-06
DINETTE	C-Q7	- C-08
DRIVERS	C-09	- C:-1B
ELECTRICAL	C-17	- C-24
EXTERIOR BODY	D-Q1	BO-CI -
GALLEY	D-09	- D-16
HEATING & A/C	D-17	- D.20
INTERIOR FINISH	D-21	· E-01
LABEL	E-02	- E-10
LP		E-11
LOUNGE	E-12	- E-13
SEALANTS & FASTENERS	E-14	- E-16
WATER & SEWAGE	E-17	- E-21
WINDOW, VENT AND		
EXTERIOR DOOR	E-22	- F-22

EXTERIOR BODY GROUP (CONTINUED) DECALS 4 PAINT





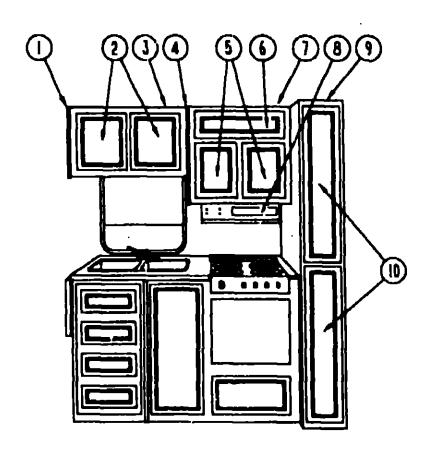
1991 ITASCA TABLE OF CONTENTS

INTRODUCTION A-01 - A-02
ABBREVIATIONS A-03
ALPHABETICAL INDEX A-04 - A-06
ICN36RQ A-07 - F-22
IFN36RA F-23 - L-04

KEY PART NUMBER U/M DESCRIPTION EA DECAL-WINDOW, ALL 4 SECTIONS - REAR PASSENGER SIDE - CONNECTS ABOVE WINDOW TO BELOW WINDOW SIDEWALL STRIPES - BLUE DUPONT #K9462, VIOLET #K9463 097911-01-04A EA DECAL-WINDOW, ALL 4 SECTION - REAR DRIVER SIDE - CONNECTS ABOVE WINDOW TO BELOW WINDOW SIDEWALL STRIPES - BLUE DUPONT #K9462. VIOLET DUPONT #K9463 097911-02-04A FT MULTISTRIPES-4 LINES, 2.24° WIDE - ABOVE & BELOW SIDEWALL WINDOWS - VIOLET DUPONT #K9463, BLUE DUPONT #K9462 D93689-02-05A FT MULTISTRIPE-4 LINES, 5.9" WIDE - ABOVE VALANCE PANELS, FRONT TO CAB DOOR TRANSITION - VIOLET DUPONT #K9463, BLUE DUPONT #K9462 093689-04-05A FT MULTISTRIPE-4 LINES, 2.6" WIDE - ACROSS FRONT BELOW WINDSHIELD - VIOLET DUPONT #K9463, BLUE DUPONT #K9462 093689-03-05A EA DECAL-LOGO "ITASCA", HOOD - BLACK & BLUE - BLUE DUPONT #88734 093789-02-01A EA DECAL-LOGO, "I" - 3 DIMENSIONAL - FRONT GRILLE 093790-01-01A EA DECAL-CORNER ANGLE, PASSENGER - FRONT - BELOW WINDSHIELD CORNER UP TO CAB WINDOW - VIOLET DUPON' #K9463, BLUE DUPONT #K9462 093792-01-06A EA DECAL-CORNER ANGLE, DRIVER - FRONT - BELOW WINDSHIELD CORNER UP TO CAB WINDOW - VIOLET DUPONT #K9463, BLUE DUPONT #K9462 093792-02-06A EA DECAL-TRANSITION, 2 LINES - PASSENGER SIDE - ABOVE VALANCE PANELS, CONNECTS FRONT 5.9" TALL TO REAR 8" - VIOLET DUPONT #K9463, BLUE DUPONT #K9462 093797-01-06A EA DECAL-TRANSITION, 2 LINE - DRIVER SIDE - ABOVE VALANCE PANELS, CONNECTS FRONT 5.9" TALL TO REAR 8" - VIOLET DUPONT #K9463, BLUE DUPONT #K9463 093797-02-06A EA DECAL-LOGO, "SUNFLYER" - FRONT PASSENGER SIDE - BLUE DUPONT #88734, VIOLET DUPONT #K9463 & BLACK 093793-01-06A EA DECAL-LOGO, "SUNFLYER" - FRONT DRIVER SIDE - BLUE DUPONT #88734, VIOLET DUPONT #K9463 & BLACK 093793-02-06A 093689-05-06A FT MULTISTRIPE-4 LINES, B' WIDE - ABOVE VALANCE PANELS, FROM CAB DOOR TRANSITION TO REAR - VIOLET DUPONT #K9463, BLUE DUPONT #K9462 EA DECAL-LOGO, "ITASCA" - DR. & PASS, SIDEWALL - 6 5' - BLUE DUPONT #88734 & BLACK 078852-18-000 11 EA DECAL-CORNER, 4 LINES - REAR PASSENGER SIDE - ABOVE VALANCE PANELS, REAR CORNER - VIOLET DUPONT #K9463, BLUE DUPONT #K9462 090798-01-06A EA DECAL-CORNER, 4 LINES - REAR DRIVER SIDE - AUDVE VALANCE PANELS, REAR CORNER - VIOLET DUPONT #K9463, BLUE DUPONT #K9462 093798-02-06A EA DECAL-LOGO, "ITASCA" - RAISED LETTERS - REAR CAP 093791-01-01A EA DECAL BY WINNEBAGO INDUSTRY - SILVER 084075-02-000 BODY PAINT - OFF WHITE, DUPONT# L8723 NOTE: - -

FLOOR PLAN	A-07	- A-08
ACCESSORIES	A-09	- A-22
BATH	A-23	- B-02
BEDROOM	8-33	- 8-06
CHASSIS	8-07	- 8-18
CCEPAD	B-19	- C-06
DINETTE	COT	- C-08
DRIVERS	C-09	- C-16
ELECTRICAL	C-17	- C-24
	-	
EXTERIOR BODY	0.01	- D-08
GALLEY	D-03	· D-16
HEATING & NO	0-17	- 0.20
INTERIOR FINISH	D-21	- E-01
LABEL	E-05	- E-10
LP .		E-11
LOUNGE	E-12	- E-13
SEALANTS & FASTENERS	E-14	- E-16
WATER & SEWAGE	€·17	- E-21
WINDOW, VENT AND		
EXTEPIOR DOOR	E-22	· F-22

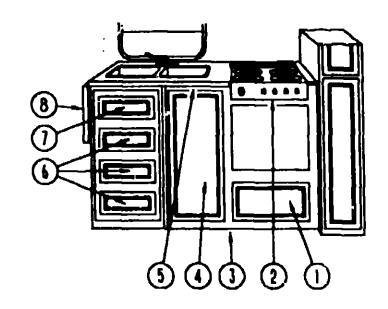
GALLEY GROUP



GALLEY OVERHEAD CABINETS & COMPONENTS

KEY	PART NUMBER	UM	DESCRIPTION
1	099092-01-B29	EA	CAP ASM-END, OVERHEAD
2	P00523-05-B29	EA	DOOR ASM-HARDWARE 14 37" X 16 14"
3	0 <u>99</u> 923-01-B29	EA	CABINET-OVERHEAD, SINK - W/O DOORS OR HARDWARE
4	092090-04-B29		END CAP-CABINET, LVERHEAD - FRONT
5	P00523-02-B29	EA	DOOR-CABINET, W/O :HARDWARE - 10 8" X 14 4"
6	P00523-03-B29	EA	DOOR-CABINET, W/O HARDWARE - 6 4' X 16'
7	M04092-19-B29	EA	CABINET-OVERHEAD, RANGE- W/O DOORS OR HARDWARE (THREE DOOR)
8	100258-04-01A		HOOD-RANGE, W/MONITOR PANEL - VENTLINE TCS
9	097700-01-829	EA	CABINET-PANTRY, W/O DOORS, DRAWERS OR HARDWARE
10	P00523-14-B29		DOOR-CABINET, W/O HARDWARE - 9 8" X 33 5"
	POL523-03-B29		DOOR-CABINET, OVER REFRIGERATOR W/O HARDWARE - 6 4" X 16"

GALLEY GROUP (CONTINUED)



1991 ITASCA TABLE OF CONTENTS

INTRODUCTION A-01 - A-02
ABBREVIATIONS A-03
ALPHABETICAL INDEX A-04 - A-06
ICN36RQ A-07 - F-22
IFN36RA F-23 - L-04

GALLEY CABINETS & COMPONENTS CONT.

KEY	PART NUMBER	U/M DESCRIPTION
1	P00523-13-B29	EA DOOR-CABINET, W/O HARDWARE - 9 6" X 21 8"
2	098507-02-000	EA RANGE-4 BURNER, W/OVEN - MAGIC CHEF BT22NA - ALMOND W/BLACK DOOI FROM: 00-00-00 THRU: 09-02-90
2	102020-01-01A	EA RANGE-4 BURNER, ALMOND 22"- MAGIC CHEF BT22RA - 4T - 490 FROM: 09-03-90 THRU: 03-10-91
2	102020-01-03A	EA RANGE-4 BIJRNER, ALMOND 22"- MAGIC CHEF BT22RA - 4TZ FROM: 03-11-91 THRU: 99-99-99
3	M04096-01-B29	EA CABINET-GALLEY, W/O DCORS OR HARDWARE, BLACK OVEN
4	P00523-26-B29	EA DOOR-CABINET, W/O HARDWARE -14 37° X 26 77°
5	098999-12-B07	EA COUNTERTOP-GALLEY
6	P00522-01-B29	EA DRAWER-CABINET, W/O HARDWARE - 13" X 15 2" (LOWER 3 DRAWERS) FROM: 00-00-00 THRU: 01-06-91
6	P03397-10-B32	EA DRAWER-CABINET, W/O HARDWARE - 12 9' X 13 9' (LOWER 3 DRAWERS) FROM. 01-07-91 THRU: 99-99-99
7	P00522-02-B29	EA DRAWER-CABINET, W/O HARDWARE - 13" X 6 7" - TOP DRAWER FROM 00-00-00 THRU: 01-06-91
7	P03397-12-B32	EA DRAWER-CABINET, W/O HARDWARE - 12 9' X 6.7' - TOP DRAWER FROM 01-07-91 THRU: 99-99-99
8	080512-04-810	EA EXTENSION-COUNTERTOP, GALLEY - W/O HARDWARE

FLOOR PLAN	A-07	- A-08
ACCESSORIES	A-09	- A-22
BATH	A-23	· B-02
BEDROOM	B-03	- B-06
CHASSIS	B-07	- B-18
C C & PAD	B-19	- C-06
DINETTE	C-07	- C-08
DRIVERS	C-09	- C-16
ELECTRICAL	C-17	- C-24
EXTERIOR BODY	D-01	- D-08
GALLEY	D-09	- D-16
HEATING & A/C	D-17	· D-20
INTERIOR FINISH	D-21	- E-01
LABEL	E-02	- E-10
LP		E-11
LOUNGE	E-12	- E-13
SEALANTS & FASTENERS		- E-16
WATER & SEWAGE	E-17	- E-21
WINDOW, VENT AND		
EXTERIOR DOOR	F-22	- F-22
LAILING II DOON		1 -22

GALLEY GROUP (CONTINUED) GALLEY COMPONENTS MISCELLANEOUS

EY	PART NUMBER	UM	DESCRIPTION
	093653-01-607	EA	COVER-SINK
	093153-01-000	EΑ	BOARD-CUTTING, MAPLE - 10.6" X 14.5"
	093526-01-000	EA	SINK-DOUBLE, STAINLESS STEEL - 19' X 25'
	064952-01-000	EA	FAUCET-GALLEY
	092303-01-000	EA	STRAINER-SINK
	091208-01-000	EA	WASHER-RUBBER, .06" X .75" X .5"
	091255-02-000	FT	SEAL-ADHESIVE BACKED FOAM, 1.2° X .18°
	100081-01-01A	EA	TRAY-SILVERWARE, ALMOND - RUBBERMAID
	0\$8334-01-000	EA	WASTEBASKET-9 3/4" X 7" X 10", WHITE - RUBBERMAID
	093605-01-01A	EA	RACK-TOWEL, WIRE - ALMOND
	055516-03-000	EA	BRACKET-REAR TIEDOWN, RANGE W/OVEN
	093238-01-B29	EA	HOLDER-KNIFE, COUNTERTOP - OAK
	093282-01-000	EA	BONNET-KNIFE HOLDER, UNDER COUNTER - METAL
	098335-02-803	EA	RAIL-GALLEY, .75" X 22.34"
	091890-03-000	EA	BRACKET - TIEDOWN, STOVE - RIGHT HAND
	091890-04-000	EA	BRACKET - TIEDOWN, STOVE - LEFT HAND

MICROWAVE OVEN

PART NUMBER	U/M	DESCRIPTION
094745-01-01A	EA	TRIM-MICROWAVE, LOWER - BLACK
094774-01-01A	EA	TRIM-MICROWAVE, EITHER SIDE - BLACK
094750-01-000	EΑ	BRACKET-MICROWAVE, 90 DEGREE
091269-03-000	ĒΑ	OVEN-MICROWAVE, W/ BROWNING OVEN - M'CHEF M16-10PB
091269-03-701	EA	PLATE-CERAMIC, 9.5" - ROUND - MAGIC CHEF 246-0005
091269-03-702	EA	CLIP-OVEN SHELF, WHITE - MAGIC CHEF 201-0044
091269-03-703	EA	CLIP-OVEN SHELF, BLACK - MAGIC CHEF 201-0031
093744-03-000	EA	BRACKET-TIEDOWN, STOVE - FRONT
093744-04-000	EA	BRACKET-TIEDOWN, STOVE - REAR
Q98916-01-01A	EΑ	BRACKET-MICROWAVE CABINET, 3.9" x 7.9" x 8.6" - RIGHT
098916-02-01A	EA	BRACKET-MICROWAVE CABINET, 3.9" x 7.9" x 8.6" - LEFT
	094745-01-01A 094774-01-01A 094750-01-000 091269-03-000 091269-03-701 091269-03-702 091269-03-703 093744-03-000 093744-04-000 098916-01-01A	094745-01-01A EA 094774-01-01A EA 094750-01-000 EA 091269-03-000 EA 091269-03-701 EA 091269-03-702 EA 091269-03-703 EA 093744-03-000 EA 093744-04-000 EA 098916-01-01A EA

CANADIAN

	•		•
KEY	PART NUMBER	U/M	DESCRIPTION
	096983-10-01A	EA	HOOD-RANGE, WIMONITOR PANEL - VENTLINE TCS 4003SAC
	096983-10-701	EA	BEZEL-SWITCH LEVER, CABLE TO VENT - VENTLINE 1997
	092696-01-701		KNOB-LEVER, CABLE - PLASTIC - BLACK - VENTLINE CC225
	092696-01-702	EA	RESISTER-WIRE, VENTLINE L7314
	092696-01-709		BULB-912, VENTLINE VA415
	092696-01-710		SOCKET-LIGHT, VENTLINE CB267-2
	096983-01-708		LENS-LAMP, VENTLINE CC179
	096983-01-709		SWITCH-LEVER, W/CABLE - VENTLINE CB547-4
	090973-01-702		BLADE-FAN, LVS VA183-1
	096983-01-707		FILTER-GREASE, 8' X 8' - LVS CC246
	100258-04-700		CIRCUIT BOARD, VENTLINE 5037
	100258-08-701		SWITCH-FAN, 2 SPEED - VENTLINE 122
	096983-01-703		SWITCH-ON/ON - JENSEN 115
	096963-01-702		SWITCH-TWO WAY MOMENTARY, VENTLINE 112
	10025B-10-01A		METER-HOUR, VENTLINE 150
	090973-01-700		MOTOR - LVS CA508-1
	096983-01-700		SWITCH - ON - OFF
	096983-01-701		SWITCH - MOMENTARY ONE WAY
	096983-10-700		PANEL ASM 1998

GALLEY GROUP (CONTINUED)

			CALCE GROOF (CONTINUED)		
V BU	BART MUMBER	1104	RANGE		
RET	PART NUMBER 081374-03-000		PANGE-4 BURNER, W/O OVEN - ALMOND - MAGIC CHEF BT85NA-4		
	001374-03-000	EA	FROM: 00-00-00 THRU: 07-29-90	4004 178	004
	064702-02-715	E.A	CLIP-GRATE, MAGIC CHEF 413-00015	1991 ITA	= -
	081374-03-704		REGULATOR-PRESSURE, MAGIC CHEF 7510P032-60	TABLE OF CO)NTENTS
	049045-01-703		VALVE-TOP BURNER, MAGIC CHEF 997-584		
	064782-02-700		TOP-MAIN-ALMOND-4BURNER	INTRODUCTION	A-01 - A-02
	064782-02-714		FITTING-PIPE NIPPLE, 1/8" - MAGIC CHEF 863-1	ABBREVIATIONS	E0-A
	098507-01-701		TOP-MAIN, ALMOND - MAGIC CHEF 2001F057-74	ALPHABETICAL INDEX	A-04 - A-06
	081374-03-700		TRIM-CAB, REAR - ALMOND - MAGIC CHEF 3608F016-74		A-07 - F-22
	081374-01-703		TRIM TOP REAR	IFN36RA	F-23 - L-04
	081374-03-704		REGULATOR-PRESSURE, MAGIC CHEF 7510P032-60		
	081374-03-705		TRIM-BACK, ALMOND - MAGIC CHEF 3608F009-74		
	081374-01-000		RANGE-4 BURNER, WO OVEN - ALMOND - MAGIC CHEF BT85NA-4		
	091374-01-000	EA	FROM: 07-30-90 THRU: 08-12-90		•
	081374-01-700	EA	TRIM-CAB TOP RIGHT, BLACK - MAGIC CHEF 3608F015-70		
	081374-01-701	EA	TRIM-CAB TOP LEFT, BLACK - MAGIC CHEF 3608F016-70		
	081374-01-702	EA	PANEL-MANIFOLD WARM, B! ACK - MAGIC CHEF 52-20712-5X		
	081374-01-703	EA	TRIM-TOP REAR, MAGIC CHEF 52-10354-3		
	081374-01-704	EA	GUARD-FABRIC, MAGIC CHEF 50-11-688-2		
	102019-01-01A	EΑ	RANGE TOP-4 BURNER, ALMOND - MAGIC CHEF BTB5RA-4		
			FROM: 08 13-90 THRU: 99-99-99		
	102020-01-701	EA	HANDLE, DOOR		
	102020-01-702	EA	PANEL MANIFOLD		•
	102022-01-706	EA	PANEL, DOOR (BLACK) SPEC 49		
	102020-01-700		SHELF-OVEN		
	102020-01-705	EA	TRIM(LEFT)		
	102022-01-701		TRIM(LEFT)		
	102020-01-708		BURNER ASSEMBLY (OVEN)		
	102020-01-709		BUMPER,GRATE		
	102020-01-711		GRATE,TOP		
	102020-01-712		KNOB, BURNER VALVE		
	102020-01-713		KNOB.THERMOSTAT	1991 ICN36R	IQ INDEX
	102020-01-714		PILOT, OVEN		
	102022-01-702		PIPE,MANIFOLD	FLOOR PLAN	A-07 - A-08
	102022-01-703		REGULATOR, PRESSURE	ACCESSORIES	A-09 - A-22
	102020-01-717	EA		BATH	A-23 - B-02
	102020-01-719	EA		BEDROOM	B-03 - B-06
	102020-01-720	F.A		CHASSIS	B-07 - B-18
	102020-01-721		VALVE,SHUT-OFF	C C & PAD	B-19 - C-06
	102020-01-722		VALVE, TOP BURNER	DINETTE	C-07 - C-08
	102020-01-723	EA	· ·	DRIVERS	C-09 · C-16
•	102020-01-724		BUMPER, MAIN TOP	ELECTRICAL	C-17 - C-24
	100000 01 101			EXTERIOR BODY	D-01 - D-08
			•	GALLEY	D-09 - D-16
				HEATING & A/C	D-17 - D-20
				INTERIOR FINISH	D-21 - E-01
				LABEL	E-02 - F-10
				LP	E-11
				LOUNGE	E-12 - E-13
				SEALANTS & FASTEN	-
				WATER & SEWAGE	E-17 - E-21
				WINDOW, VENT AND	- 17 - 1-1
				EXTERIOR DOOR	E-22 · F-22
				EXTENION DOOR	F-EE . L-EE

GALLEY GROUP (CONTINUED) RANGE (CONTINUED)

			RANGE (CONTINUED)
KEA	PART NUMBER	11/84	DESCRIPTION
	085280-04-000		COVER-BIFOLD, RANGE - ALMOND - MAGIC CHEF# KL16A-1
	098507-02-000		RANGE-4BURNER, W/GLASS DOOR - BLACK - MAGIC CHEF
	090301-05-000	5	FROM: 00-00-00 THRU: 09-02-90
	055282-03-708	CA	BUMPER-MAIN TOP, PLASTIC PLUG - MAGIC CHEF 744-176
	049045-01-742		BURNER ASM-OVEN, MAGIC CHEF 50-20216
	064782-02-715		CLIP-GRATE, MAGIC CHEF 413-00015
	055282-03-702	_	KNOB-THERMOSTAT, MAGIC CHEF 50-20281
	081374-02-701	_	REGULATOR-PRESSURE, MAGIC CHEF 976-27
	055282-03-700		THERMOSTAT, MAGIC CHEF 993-476
	049045-01-703		VALVE-TOP BURNER, MAGIC CHEF 997-584
	064782-02-705		HANDLE-OVEN DOOR, BLACK - MAGIC CHEF 50-25104
	049045-01-728		BROILER PAN W/O INSERT, MAGIC CHEF 50-22114-2
	098507-02-700		FILTER-PILOT, MAGIC CHEF 735-126
	098507-02-703		GLASS,OUTER - MAGIC CHEF 50-27096-1
	098507-02-703		DEFLECTOR, VENT - MAGIC CHEF 50-27039-1
	098507-02-704		PANEL, OVEN DOOR-EBONY - MAGIC CHEF 2401F082-70
	098507-02-701		INSERT-BURNER (SLOTTED VENT), MAGIC CHEF 7214P015-60
	098507-02-707	-	TOP-MAIN, EBONY - MAGIC CHEF 2001F057-70
	098507-02-707		TRIM, LEFT - MAGIC CHEF 3608F018-70
•	098507-02-706		TRIM, RIGHT - MAGIC CHEF 3608F017-70
	049045-01-741		INSERT-BROILER PAN, MAGIC CHEF 5022119-1 OR 2
	064782-02-710		BRACKET-FRONT GLASS, MAGIC CHEF 56-62097
	064782-02-712		GRATE-TOP BURNER, SQUARE HOLES - MAGIC CHEF 50-2543
	084782-02-714		FITTING-PIPE NIPPLE, 1/8" - MAGIC CHEF 863-1
	098507-01-700		PANEL, OVEN DOOR-ALMOND, MAGIC CHEF 2401F075-74
	098507-01-701		TOP-MAIN, ALMOND - MAGIC CHEF 2001F057-74
	064782-02-708		VALVE-MERCURY CONTROL, MAGIC CHEF 999-626
	102020-01-01A		RANGE-4 BURNER ALMOND - 22" - MAGIC CHEF BT22RA-4T-490
	IUEUZU-UI-UIA	EN	FROM: 09-03-90 THRU: 03-10-91
	102020-01-701	EA	HANDLE-DOOR, MAGIC CHEF - 7701PU92-60
	102020-01-702		PANEL-MANIFOLD, MAGIC CHEF 2616F080-70
	102020-01-702		PANEL-DOOR, ALMOND - MAGIC CHEF 2401F075-71
	102020-01-700		SHELF-OVEN, MAGIC CHEF - 7801-P027-60
	102020-01-705		TRIM-LEFT, MAGIC CHEF 3608F018-70
	102020-01-705		TRIM-RIGHT, MAGIC CHEF 3608F017-70
	102020-01-708		BURNER ASSEMBLY-OVEN, MAGIC CHEF 3403W003-45
	102020-01-709		BUMPER-GRATE, MAGIC CHEF 8007P018-60
	102020-01-700		FILTER-PILOT, MAGIC CHEF 7507P046-60
	102020-01-710		GRATE-TOP, MAGIC CHEF 7518P012-60
	102020-01-711		KNOB-BURNER VALVE, MAGIC CHEF 7733P044-60
	102020-01-712		KNOB-THERMOSTAT, MAGIC CHEF 7731P042-60
	102020-01-713		PILOT-OVEN, MAGIC CHEF 968-143
	102020-01-715		PIPE-MANIFOLD, MAGIC CHEF 7513P095-60
	102020-01-715		REGULATOR-PRESSURE, MAGIC CHEF 7510P033-60
	102020-01-717		THERMOSTAT, MAGIC CHEF 7510F033-60
	102020-01-718		TOP-MAIN, ALMOND - MAGIC CHEF 2001F085-84
	102020-01-718		VALVE-MERCURY CONTROL, MAGIC CHEF 7501P056-60
	102020-01-720		VALVE-SHUT OFF, MAGIC CHEF 7506F096-60
	102020-01-721		VALVE-TOP BURNER, MAGIC CHEF 7502P095-60
	102020-01-722	EA	PILAT DI DUDINED, MAGIC CHEF 1302F033700

EA PILOT-BURNER, MAGIC CHEF 7505P147-60
EA BUMPER-MAIN TOP, MAGIC CHEF 8003P008-60

102020-01-723 102020-01-724

GALLEY GROUP (CONTINUED) RANGE CONT

KEY	PART NUMBER	U/M	DESCRIPTION		
	102020-01-03A	EA	RANGE-4 BURNER ALMOND • 22° • MAGIC CHEF BT22RA-4TZ	1991 ITAS(CA
	•		FROM: 03-11-91 THRU: 99-99-99	TABLE OF CON	
	102020-01-701		HANDLE-DOOR, MAGIC CHEF - 7701P092-60	IABLE OF COR	E 1 3
	102020-01-702		PANEL-MANIFOLD, MAGIC CHEF 2616F080-70	INTRODUCTION A	04 4.0
	102020-3A-700		PANEL-DOOR, BLACK - MAGIC CHEF 2401F083-70		01 - A-03
	102020-01-700		SHELF-OVEN, MAGIC CHEF - 7801-P027-60	ABBREVIATIONS	A-0:
	102020-01-705		TRIM-LEFT, MAGIC CHEF 3608F018-70	ALPHABETICAL INDEX A-ICN36RQ A-	
	102020-01-706		TRIM-RIGHT, MAGIC CHEF 3608F017-70		07 - F-2: 23 - L-04
	102020-01-708		BURNER ASSEMBLY-OVEN, MAGIC CHEF 3403W003-45	ILIADOUY L.	23 - L-O-
	102020-01-709		BUMPER-GRATE, MAGIC CHEF 8007P018-60		
	102020-01-710		FILTER-PILOT, MAGIC CHEF 7507P046-60		
	102020-01-711		GRATE-TOP, MAGIC CHEF 7518P012-60		
	102020-01-712		KNOB-BURNER VALVE, MAGIC CHEF 7733P044-60		
	102020-01-713		KNOB-THERMOSTAT, MAGIC CHEF 7731P042-60		
	102020-01-714		PILOT-OVEN, MAGIC CHEF 968-143		
	102020-01-715		PIPE-MANIFOLD, MAGIC CHEF 7513P095-60		
	102020-01-716		REGULATOR-PRESSURE, MAGIC CHEF 7510P033-60		
	102020-01-717		THERMOSTAT, MAGIC CHEF 7515P024-60		
	102020-01-718 102020-01-720		TOP-MAIN, ALMOND - MAGIC CHEF 2001F085-84		
	102020-01-721		VALVE-MERCURY CONTROL, MAGIC CHEF 7501P056-60 VALVE-SHUT OFF, MAGIC CHEF 7506F096-60		
	102020-01-721		VALVE-STILL OFF, MAGIC CHEF 7502P095-60		
	102020-01-723		PILOT-BURNER, MAGIC CHEF 7505P147-60		
	102020-01-724		BUMPER-MAIN TOP, MAGIC CHEF H003P008-60		
	102020 01 721	Ln	Bowl Eli White Io. (Miralio of Eli moor con co	•	
			RANGE HOOD		
KEY	PART NUMBER		DESCRIPTION		
	100258-04-01A		HOOD-RANGE, W/MONITOR PANEL - VENTLINE TCS 4003SAD		
	100258-04-700		CIRCUIT BOARD - VENTLINE 5037		
	=		BEZEL-SWITCH LEVER, CABLE TO VENT - VENTLINE CC116		
	100258-04-701			1991 ICN36RQ	INDEX
	100258-04-701 100258-04-702	EA	SWITCH-LEVER, W/CABLE - VENTLINE C8547-4	1991 ICN36RQ	INDEX
	100258-04-701 100258-04-702 092896-01-701	EA EA	SWITCH-LEVER, W/CABLE - VENTLINE CB547-4 KNOB-LEVER, CABLE - PLASTIC - BLACK - VENTLINE CC225		
	100258-04-701 100258-04-702 092696-01-701 092696-01-702	EA EA	SWITCH-LEVER, W/CABLE - VENTLINE CB547-4 KNOB-LEVER, CABLE - PLASTIC - BLACK - VENTLINE CC225 RESISTER-WIRE, VENTLINE L7314	FLOOR PLAN	A-07 - A
	100258-04-701 100258-04-702 092696-01-701 092696-01-702 092696-01-709	EA EA EA	SWTCH-LEVER, W/CABLE - VENTLINE CB547-4 KNOB-LEVER, CABLE - PLASTIC - BLACK - VENTLINE CC225 RESISTER-WIRE, VENTLINE L7.314 BULB-912, LVS VA415	FLOOR PLAN ACCESSORIES	A-07 - / A-09 - /
	100258-04-701 100258-04-702 092696-01-701 092696-01-702 092696-01-709 092696-01-710	EA EA EA	SWTCH-LEVER, W/CABLE - VENTLINE CB547-4 KNOB-LEVER, CABLE - PLASTIC - BLACK - VENTLINE CC225 RESISTER-WIRE, VENTLINE L7314 BULB-912, LVS VA415 SOCKET-LIGHT, LVS CB267-2	FLOOR PLAN ACCESSORIES BATH	A-07 - A A-09 - A A-23 - E
	100258-04-701 100258-04-702 092696-01-701 092696-01-702 092696-01-710 092696-01-710	EA EA EA EA	SWITCH-LEVER, W/CABLE - VENTLINE CB547-4 KNOB-LEVER, CABLE - PLASTIC - BLACK - VENTLINE CC225 RESISTER-WIRE, VENTLINE L7314 BULB-912, LVS VA415 SOCKET-LIGHT, LVS CB267-2 LENS-LAMP, VENTLINE CC179	FLOOR PLAN ACCESSORIES BATH BEDROOM	A-07 - 4 A-09 - 4 A-23 - 6 B-03 - 6
	100258-04-701 100258-04-702 092696-01-701 092696-01-702 092696-01-709 092696-01-710 096983-01-708 090973-01-702	EA EA EA EA EA	SWITCH-LEVER, W/CABLE - VENTLINE CB547-4 KNOB-LEVER, CABLE - PLASTIC - BLACK - VENTLINE CC225 RESISTER-WIRE, VENTLINE L7314 BULB-912, LVS VA415 SOCKET-LIGHT, LVS CB267-2 LENS-LAMP, VENTLINE CC179 BLADE-FAN, LVS VA183-1	FLOOR PLAN ACCESSORIES BATH BEDROOM CHASSIS	A-07 - A A-09 - A A-23 - E B-03 - E B-07 - E
	100258-04-701 100258-04-702 092696-01-701 092696-01-702 092696-01-709 092696-01-710 096983-01-708 090973-01-702	EA EA EA EA EA EA	SWITCH-LEVER, W/CABLE - VENTLINE CB547-4 KNOB-LEVER, CABLE - PLASTIC - BLACK - VENTLINE CC225 RESISTER-WIRE, VENTLINE L7314 BULB-912, LVS VA415 SOCKET-LIGHT, LVS CB267-2 LENS-LAMP, VENTLINE CC179 BLADE-FAN, LVS VA183-1 FILTER-GREASE, 8' X 8' - LVS CC248	FLOOR PLAN ACCESSORIES BATH BEDROOM CHASSIS C C & PAD	A-07 - A A-09 - A A-23 - E B-03 - E B-07 - E B-19 - C
	100258-04-701 100258-04-702 092696-01-701 092696-01-702 092696-01-709 092696-01-710 096983-01-708 090973-01-702 096983-01-707	EA EA EA EA EA EA	SWITCH-LEVER, W/CABLE - VENTLINE CB547-4 KNOB-LEVER, CABLE - PLASTIC - BLACK - VENTLINE CC225 RESISTER-WIRE, VENTLINE L7314 BULB-912, LVS VA415 SOCKET-LIGHT, LVS CB267-2 LENS-LAMP, VENTLINE CC179 BLADE-FAN, LVS VA183-1 FILTER-GREASE, 8' X 8' - LVS CC248 SWITCH-ON/ON - JENSEN 115	FLOOR PLAN ACCESSORIES BATH BEDROOM CHASSIS C C & PAD DINETTE	A-07 - A A-09 - A A-23 - E B-03 - E B-07 - E B-19 - C
	100258-04-701 100258-04-702 092696-01-701 092696-01-702 092696-01-710 092696-01-710 096983-01-702 096983-01-707 096983-01-703	EA EA EA EA EA EA EA	SWITCH-LEVER, W/CABLE - VENTLINE CB547-4 KNOB-LEVER, CABLE - PLASTIC - BLACK - VENTLINE CC225 RESISTER-WIRE, VENTLINE L7314 BULB-912, LVS VA415 SOCKET-LIGHT, LVS CB267-2 LENS-LAMP, VENTLINE CC179 BLADE-FAN, LVS VA183-1 FILTER-GREASE, 8° X 8° - LVS CC246 SWITCH-ON/ON - JENSEN 115 SWITCH-TWO WAY MOMENTARY, VENTLINE 112	FLOOR PLAN ACCESSORIES BATH BEDROOM CHASSIS C C & PAD DINETTE DRIVERS	A-07 - A A-09 - A A-23 - E B-03 - E B-07 - E C-07 - C C-09 - C
	100258-04-701 100258-04-702 092696-01-701 092696-01-709 092696-01-710 096983-01-708 090973-01-702 096983-01-707 096983-01-703 096983-01-702 100258-10-01A	EA EA EA EA EA EA EA EA	SWITCH-LEVER, W/CABLE - VENTLINE CB547-4 KNOB-LEVER, CABLE - PLASTIC - BLACK - VENTLINE CC225 RESISTER-WIRE, VENTLINE L7314 BULB-912, LVS VA415 SOCKET-LIGHT, LVS CB267-2 LENS-LAMP, VENTLINE CC179 BLADE-FAN, LVS VA183-1 FILTER-GREASE, 8° X 8° - LVS CC246 SWITCH-ON/ON - JENSEN 115 SWITCH-TWO WAY MOMENTARY, VENTLINE 112 METER-HOUR, VENTLINE 150	FLOOR PLAN ACCESSORIES BATH BEDROOM CHASSIS C C & PAD DINETTE DRIVERS ELECTRICAL	A-07 - A A-09 - A A-23 - E B-03 - E B-07 - E B-19 - C C-07 - C C-09 - C
	100258-04-701 100258-04-702 092696-01-701 092696-01-709 092696-01-710 096983-01-708 090973-01-702 096983-01-703 096983-01-703 096983-01-702 100258-10-01A	EA EA EA EA EA EA EA EA EA	SWITCH-LEVER, W/CABLE - VENTLINE CB547-4 KNOB-LEVER, CABLE - PLASTIC - BLACK - VENTLINE CC225 RESISTER-WIRE, VENTLINE L7314 BULB-912, LVS VA415 SOCKET-LIGHT, LVS CB267-2 LENS-LAMP, VENTLINE CC179 BLADE-FAN, LVS VA183-1 FILTER-GREASE, 8° X 8° - LVS CC246 SWITCH-ON/ON - JENSEN 115 SWITCH-TWO WAY MOMENTARY, VENTLINE 112 METER-HOUR, VENTLINE 150 MOTOR - LVS CA508-1	FLOOR PLAN ACCESSORIES BATH BEDROOM CHASSIS C C & PAD DINETTE DRIVERS ELECTRICAL EXTERIOR BODY	A-07 - A A-09 - A A-23 - E B-03 - E B-07 - E B-19 - C C-07 - C C-09 - C C-17 - C
	100258-04-701 100258-04-702 092696-01-701 092696-01-709 092696-01-710 096983-01-708 090973-01-702 096983-01-707 096983-01-703 096983-01-702 100258-10-01A 090973-01-700	EA EA EA EA EA EA EA EA EA EA	SWITCH-LEVER, W/CABLE - VENTLINE CB547-4 KNOB-LEVER, CABLE - PLASTIC - BLACK - VENTLINE CC225 RESISTER-WIRE, VENTLINE L7314 BULB-912, LVS VA415 SOCKET-LIGHT, LVS CB267-2 LENS-LAMP, VENTLINE CC179 BLADE-FAN, LVS VA183-1 FILTER-GREASE, 8' X 8' - LVS CC248 SWITCH-ON/ON - JENSEN 115 SWITCH-TWO WAY MOMENTARY, VENTLINE 112 METER-HOUR, VENTLINE 150 MOTOR - LVS CA508-1 CONTROL PANEL ASM.	FLOOR PLAN ACCESSORIES BATH BEDROOM CHASSIS C C & PAD DINETTE DRIVERS ELECTRICAL EXTERIOR BODY GALLEY	A-07 - A A-09 - A A-23 - E B-03 - E B-19 - C C-07 - C C-09 - C C-17 - C D-01 - E D-09 - E
	100258-04-701 100258-04-702 092696-01-701 092696-01-709 092696-01-710 096983-01-708 090973-01-702 096983-01-707 096983-01-703 096983-01-702 100258-10-01A 090973-01-700 100258-04-703	EA EA EA EA EA EA EA EA	SWITCH-LEVER, W/CABLE - VENTLINE CB547-4 KNOB-LEVER, CABLE - PLASTIC - BLACK - VENTLINE CC225 RESISTER-WIRE, VENTLINE L7.314 BULB-912, LVS VA415 SOCKET-LIGHT, LVS CB267-2 LENS-LAMP, VENTLINE CC179 BLADE-FAN, LVS VA183-1 FILTER-GREASE, 8' X 8' - LVS CC248 SWITCH-ON/ON - JENSEN 115 SWITCH-TWO WAY MOMENTARY, VENTLINE 112 METER-HOUR, VENTLINE 150 MOTOR - LVS CA508-1 CONTROL PANEL ASM. SWITCH - ON - OFF	FLOOR PLAN ACCESSORIES BATH BEDROOM CHASSIS C C & PAD DINETTE DRIVERS ELECTRICAL EXTERIOR BODY GALLEY HEATING & A/C	A-07 - A A-09 - A A-23 - E B-03 - E B-07 - E B-19 - C C-07 - C C-09 - C C-17 - C
	100258-04-701 100258-04-702 092696-01-701 092696-01-702 092696-01-710 092696-01-708 090973-01-702 096983-01-707 096983-01-703 096983-01-702 100258-10-01A 090973-01-700 100258-04-703 075470-01-703	EA EA EA EA EA EA EA EA EA	SWITCH-LEVER, W/CABLE - VENTLINE CB547-4 KNOB-LEVER, CABLE - PLASTIC - BLACK - VENTLINE CC225 RESISTER-WIRE, VENTLINE L7314 BULB-912, LVS VA415 SOCKET-LIGHT, LVS CB267-2 LENS-LAMP, VENTLINE CC179 BLADE-FAN, LVS VA183-1 FILTER-GREASE, 8° X 8° - LVS CC248 SWITCH-ON/ON - JENSEN 115 SWITCH-TWO WAY MOMENTARY, VENTLINE 112 METER-HOUR, VENTLINE 150 MOTOR - LVS CA508-1 CONTROL PANEL ASM. SWITCH - ON - OFF SWITCH - MOMENTARY, ONE WAY	FLOOR PLAN ACCESSORIES BATH BEDROOM CHASSIS C C & PAD DINETTE DRIVERS ELECTRICAL EXTERIOR BODY GALLEY HEATING & A/C INTERIOR FINISH	A-07 - A A-09 - A A-23 - E B-03 - E B-07 - E C-07 - C C-09 - C C-17 - C D-01 - E D-09 - E D-17 - E
	100258-04-701 100258-04-702 092696-01-701 092696-01-709 092696-01-710 096983-01-708 090973-01-702 096983-01-707 096983-01-702 100258-10-01A 090973-01-700 100258-04-703 096983-01-701		SWITCH-LEVER, W/CABLE - VENTLINE CB547-4 KNOB-LEVER, CABLE - PLASTIC - BLACK - VENTLINE CC225 RESISTER-WIRE, VENTLINE L7314 BULB-912, LVS VA415 SOCKET-LIGHT, LVS CB267-2 LENS-LAMP, VENTLINE CC179 BLADE-FAN, LVS VA183-1 FILTER-GREASE, 8° X 8° - LVS CC248 SWITCH-ON/ON - JENSEN 115 SWITCH-TWO WAY MOMENTARY, VENTLINE 112 METER-HOUR, VENTLINE 150 MOTOR - LVS CA508-1 CONTROL PANEL ASM. SWITCH - ON - OFF SWITCH - MOMENTARY, ONE WAY METAL FACE PLATE SCREENED	FLOOR PLAN ACCESSORIES BATH BEDROOM CHASSIS C C & PAD DINETTE DRIVERS ELECTRICAL EXTERIOR BODY GALLEY HEATING & A/C	A-07 - A A-09 - A A-23 - E B-03 - E B-07 - E B-19 - C C-07 - C C-09 - C C-17 - C D-01 - E D-01 - E D-17 - E D-21 - E E-02 - E
	100258-04-701 100258-04-702 092696-01-701 092696-01-702 092696-01-710 092696-01-708 090973-01-702 096983-01-707 096983-01-703 096983-01-702 100258-10-01A 090973-01-700 100258-04-703 075470-01-703		SWITCH-LEVER, W/CABLE - VENTLINE CB547-4 KNOB-LEVER, CABLE - PLASTIC - BLACK - VENTLINE CC225 RESISTER-WIRE, VENTLINE L7314 BULB-912, LVS VA415 SOCKET-LIGHT, LVS CB267-2 LENS-LAMP, VENTLINE CC179 BLADE-FAN, LVS VA183-1 FILTER-GREASE, 8° X 8° - LVS CC248 SWITCH-ON/ON - JENSEN 115 SWITCH-TWO WAY MOMENTARY, VENTLINE 112 METER-HOUR, VENTLINE 150 MOTOR - LVS CA508-1 CONTROL PANEL ASM. SWITCH - ON - OFF SWITCH - MOMENTARY, ONE WAY	FLOOR PLAN ACCESSORIES BATH BEDROOM CHASSIS C C & PAD DINETTE DRIVERS ELECTRICAL EXTERIOR BODY GALLEY HEATING & A/C INTERIOR FINISH LABEL	A-07 - A A-09 - A A-23 - E B-03 - E B-07 - E C-07 - C C-09 - C C-17 - C D-01 - E D-09 - E D-17 - E
	100258-04-701 100258-04-702 092696-01-701 092696-01-709 092696-01-710 096983-01-708 090973-01-702 096983-01-707 096983-01-702 100258-10-01A 090973-01-700 100258-04-703 096983-01-701		SWITCH-LEVER, W/CABLE - VENTLINE CB547-4 KNOB-LEVER, CABLE - PLASTIC - BLACK - VENTLINE CC225 RESISTER-WIRE, VENTLINE L7314 BULB-912, LVS VA415 SOCKET-LIGHT, LVS CB267-2 LENS-LAMP, VENTLINE CC179 BLADE-FAN, LVS VA183-1 FILTER-GREASE, 8° X 8° - LVS CC248 SWITCH-ON/ON - JENSEN 115 SWITCH-TWO WAY MOMENTARY, VENTLINE 112 METER-HOUR, VENTLINE 150 MOTOR - LVS CA508-1 CONTROL PANEL ASM. SWITCH - ON - OFF SWITCH - MOMENTARY, ONE WAY METAL FACE PLATE SCREENED	FLOOR PLAN ACCESSORIES BATH BEDROOM CHASSIS C C & PAD DINETTE DRIVERS ELECTRICAL EXTERIOR BODY GALLEY HEATING & A/C INTERIOR FINISH LABEL LP	A-07 - A A-09 - A A-23 - E B-03 - E B-07 - E B-19 - C C-07 - C C-09 - C C-17 - C D-01 - E D-01 - E D-17 - E E-12 - E
	100258-04-701 100258-04-702 092696-01-701 092696-01-709 092696-01-710 096983-01-708 090973-01-702 096983-01-707 096983-01-702 100258-10-01A 090973-01-700 100258-04-703 096983-01-701		SWITCH-LEVER, W/CABLE - VENTLINE CB547-4 KNOB-LEVER, CABLE - PLASTIC - BLACK - VENTLINE CC225 RESISTER-WIRE, VENTLINE L7314 BULB-912, LVS VA415 SOCKET-LIGHT, LVS CB267-2 LENS-LAMP, VENTLINE CC179 BLADE-FAN, LVS VA183-1 FILTER-GREASE, 8° X 8° - LVS CC248 SWITCH-ON/ON - JENSEN 115 SWITCH-TWO WAY MOMENTARY, VENTLINE 112 METER-HOUR, VENTLINE 150 MOTOR - LVS CA508-1 CONTROL PANEL ASM. SWITCH - ON - OFF SWITCH - MOMENTARY, ONE WAY METAL FACE PLATE SCREENED	FLOOR PLAN ACCESSORIES BATH BEDROOM CHASSIS C C & PAD DINETTE DRIVERS ELECTRICAL EXTERIOR BODY GALLEY HEATING & A/C INTERIOR FINISH LABEL LP LOUNGE	A-07 - A A-09 - A A-23 - E B-03 - E B-07 - E B-19 - C C-07 - C C-09 - C C-17 - C D-01 - E D-01 - E D-17 - E E-12 - E
	100258-04-701 100258-04-702 092696-01-701 092696-01-709 092696-01-710 096983-01-708 090973-01-702 096983-01-707 096983-01-702 100258-10-01A 090973-01-700 100258-04-703 096983-01-701		SWITCH-LEVER, W/CABLE - VENTLINE CB547-4 KNOB-LEVER, CABLE - PLASTIC - BLACK - VENTLINE CC225 RESISTER-WIRE, VENTLINE L7314 BULB-912, LVS VA415 SOCKET-LIGHT, LVS CB267-2 LENS-LAMP, VENTLINE CC179 BLADE-FAN, LVS VA183-1 FILTER-GREASE, 8° X 8° - LVS CC248 SWITCH-ON/ON - JENSEN 115 SWITCH-TWO WAY MOMENTARY, VENTLINE 112 METER-HOUR, VENTLINE 150 MOTOR - LVS CA508-1 CONTROL PANEL ASM. SWITCH - ON - OFF SWITCH - MOMENTARY, ONE WAY METAL FACE PLATE SCREENED	FLOOR PLAN ACCESSORIES BATH BEDROOM CHASSIS C C & PAD DINETTE DRIVERS ELECTRICAL EXTERIOR BODY GALLEY HEATING & A/C INTERIOR FINISH LABEL LP LOUNGE SEALANTS & FASTENERS	A-07 - A A-09 - A A-23 - E B-03 - E B-07 - E B-19 - C C-07 - C C-09 - C C-17 - C D-01 - E D-01 - E D-02 - E E-12 - E E-12 - E

GALLEY GROUP (CONTINUED) REFRIGERATOR & COMPONENTS (STANDARD)

	•		
Y	PART NUMBER		DESCRIPTION
	094039-05-000	EA	REFRIGERATOR-2-WAY, LARGE DOUBLE DOOR - NORCOLD #682
	084880-03-701		COOLING UNIT (HORIZ BURNER) - NORCOLD 61687337
	064880-03-700	EA	FLUE(HORIZOI-/TAL) BURNER - NORCOLD 616161
	088248-01-709	EA	HEATER-AC, (HORIZONTAL) - NORCOLD# 615627
	075217-01-737	EA	CONTROL MODULE, NORCOLD# 61525022
	()94039-04-702	EA	POWER SUPPLY (2 WAY) - NORCOLD 61647422
	(194039-04-701	EA	EYEBROW (SHELL) 2 WAY - NORCOLD 61669822
	(64473-03-715	EA	KNOB-THERMOSTAT, NORCOLD 616117
	C64473-O3-714	EA	KNOB-MODE SELECTOR, NORCOLD 616118
	094039-04-700	EΑ	PC BOARD (2 WAY)
	094039-01-736		MANUAL SHUT-OFF HARPER WYMAN
	0:34880-01-713	EA	CONNECTOR-MALE, INLET FITTING - NORCOLD# 615256
	0134473-03-703	EA	TUBE-BURNER, NORCOLD 616055
	01:4473-01-702		ORIFICE-NORCOLD 614521
	OUB248-01-706		BURNER-HORIZONTAL, NORCOLD 615881
	0£8248-01-70B		ELECTRODE-IGNITION, (HORIZONTAL) - NORCOLD# 615732
	088248-01-712		FRAME-DOOR, LOWER - BROWN - NORCOLD 615576
	084880-01-733		DAIRY KEEPER - NORCOLD 615804
	064472-02-718		TRIM-CABINET, TOP - BROWN - NORCOLD# 5!3614
	0 91 039-01-723		HINGE BRACKET,TOP RH-BTM LH BLK - NORCOLD 61580838
	041)955-01-713		PIN-HINGE, NORCOLD# 611146
	0 9-1039- 01-70 8		UPPER DOOR HANDLE ASM. (BLK)
	094039-01-706		UPPER DOOR LINER (WHITE) BLK - NORCULD 61581838-B
	064472-03-700		PIN-HINGE, BOTTOM - NORCOLD 615507
	054450-01-000		LEVEL-REFRIGERATOR
	084273-01-000		COVER-ROOF VENT, NORCOLD REFRIGERATOR - BEIGE
	(841)73-04-000		BASE-ROOF VENT, NORCOLD REFRIGERATOR - BLACK
	084(173-04-000	EA	BASE-ROOF VENT, NORCOLD REFRIGERATOR - BLACK

			REFRIGERATOR-NORCOLD, 2 WAY - WICE MAKER
KEY	PART NUMBER	U/M	DESCRIPTION
	052954-01-000		ADAPTER-NOSE CONE, 3/8" OR 1/2" TUBING - PLASTIC - GRAY
	077054-01-000	_	VALVE-PLASTIC, 1/2M X 1/2M, 1/4COMP
	091208-01-000		WASHER-RUBBER, .06' X .75' X .5'
	058703-01-000	EA	RECEPTACLE-ELECTRIC, DOUBLE - BROWN
	0940317-08-000		REFRIGERATOR-NORCOLD, 2 WAY - WIICE MAKER & DOUBLE DOOR
	084880-03-701		COOLING UNIT (HORIZ BURNER) - NORCOLD 61687337
	084880-03-700	EA	FLUE(HORIZONTAL) BURNER - NORCOLD 616161
	088248-01-709	EA	HEATER-AC, (HORIZONTAL) - NORCOLD# 615627
	075217-01-737	EΑ	CONTROL MODULE, NORCOLD# 61525022
	094039-04-702	EA	POWER SUPPLY (2 WAY) - NORCOLD 61647422
	094039-24-701	EA	EYEBROW (SHELL) 2 WAY - NORCOLD 61669822
	0940394)4-700	EA	PC BOARD-2 WAY, NORCOLD# 81647322
	0948804)1-715	EA	VALVE-SHUT OFF, MANUAL - NORCOLD# 61697922
	084680-(11-713	EA	CONNECTOR-MALE, INLET FITTING: - NORCOLD# 615256
_	064473-C·1-702	EA	ORIFICE-NORCOLD 614521
	088248-01-706		BURNER-HORIZONTAL, NORCOLD 615881
	088248-01-708		ELECTRODE-IGNITION, (HORIZONTAL) - NORCOLD# 615732
	088248-01-712		FRAME-DOOR, LOWER - BROWN - NORCOLD 615576
	084880-01-733		DAIRY KEEPER - NORCOLD 615804
	064472-0:2-716		TRIM-CABINET, TOP - BROWN - NORCOLD# 613614
	046955-01-713		PIN-HINGE, NORCOLD# 611146
	084472-0(1-700		PIN-HINGE, BOTTOM - NORCOLD 615507
	064472-01-727		HINGE-UPPER RIGHT, NORCOLD 613528
	094039-01-707		UPPER DOOR HANDLE ASSY(BRN) - NORCOLD 61650037
	094039-01-705		UPPER DOOR LINER (WHITE) BRN - NORCOLD 61581837-B
	084880-01-735	-	HINGE BRKT, TOP LH-BTM RH BRN - NORCOLD 61580937
	084880-01-722		CRISPER COVER - NORCOLD 615641
	094039-01-731		CRISPER (GRAY) SILVER TRIM - NORCOLD 61571360
	064472-01-726		FRAME STRIP-CABINET, LEFT - NORCOLD 813820-32
	094039-01-720		CAB ASSEMBLY (BRN FRAME/WHT LINER) - NORCOLD# 616632
	084880-01-746	EA	CABLE, NORCOLD 61571522

GALLEY GROUP (CONTINUED) REFRIGERATOR-NORCOLD, 2 WAY - WICE MAKER CON'T

KEY	PART NUMBER		DESCRIPTION			
	084880-01-731		HINGE PIN, NORCOLD G1578123	1991 ITAS(SA	
	084680-01-744		HINGE PIN SHAFT (CTR HINGE), NORCOLD 61566723	TABLE OF CON	ITEN'	TS .
	084890-01-726		HINGE BRACKET (CTR HINGE), NORCOLD 61566523	(ADDE OF COL	—	•
	084880-01-749		HINGE BUSHING - NORCOLD 615807	INTRODUCTION A	-01 -	A .00
	088248-01-707		ELECTRODE-SENSOR, (HORIZONTAL), NORCOLD# 61573322	ABBREVIATIONS	U I -	A-03
	094039-01-702		GASKET (GRAY) UPPER - NORCOLD 61567830	ALPHABETICAL INDEX A	04	
	094039-01-713		DOOR GASKET(LOWER) GRAY - NORCOLD 61568030		-07 -	
	094039-01-705		UPPER DOOR LINER (WHITE) BRN - NORCOLD 61581837-8		-07 - -23 -	
	094039-01-714		LOWER DOOR LINER (BRN/WHT) - NORGOLD# 61581737-B	IFN36RA F	·23 -	L-U¶
	094039-01-715		LOWER DOOR LINER (BLK/WHT) - NORCOLD 61581738-B			
	0 94 039-01-716		LOWER DOOR HANDLE ASSY (BRN) - NORCOLD# 61649937			
	094039-01-717	EΑ	LOWER DOOR HANDLE ASSY (BLK) - NORCOLD 61649938			
	084880-01-718	EA	VALVE-GAS, NORCOLD 61551822			
	084880-03-705	EA	BRACKET F/INT. RERIG LIGHT - NORCOLD 61529722			
	084880-03-706	EA	LAMP (BULB) - NORCOLD 61628922			
	084880-01-736	EA	SWITCH-LIGHT, BLACK - NORCOLD# 61581022			
	075217-01-738	EA	SWITCH-HUMIDITY, NORCOLD 61525922			
	084880-01-732	EA	LATCH, NORCOLD 61578522			
	084880-02-700	EA	LOWER FLANGE 866388683, NORCOLD 81622123			
	094039-01-732	EA	FRONT COVER(BLK) BTM TRIM - NORCOLD 61622130			
	094039-01-712	EA	DOOR BIN(GRAY)SILVER BORDER - NORCOLD 61564060			
	094039-01-718	EΑ	MILK BIN (GRAY)W/SILVER TRIM - NORCOLD 61579460			
	084880-01-748		PLUG-INSTALLATION, BROWN - NORCOLD 615797			
	094039-01-740		PLUG-INSTALLATION, BLACK - NORCOLD 61579730			
	084880-01-747		PLUG-HOLE, NORCOLD 61582022			
	094039-01-722		HOLE PLUG (BLK) HINGE HOLES - NORCOLD 61582030			
	094039-01-711		JUICE RACK(GRAY)W/SILVER TRM - NORCOLD 61580540			
	064472-01-749		PLUG-1/8°, NORCOLD# 614453			
	064472-02-733		FRAME CAP-LOWER DOOR, TOP - NORCOLD 615580			
	088248-01-711		FRAME-DOOR, UPPER - BROWN - NORCOLD 815575			_
	075217-01-734		FUSE-3 AMP, NORCOLD# 61538822	1991 ICN36RC	INDI	EX
	084880-03-707		COVER FALAMP OR BULB - NORCOLD 61627922			
	094039-01-733		WIRE SHELF (MIDDLE) - NORCOLD 61563822	FLOOR PLAN	A-07	- A-08
	094039-01-734		WIRE SHELF (TOP) W/RISER - NORCOLD 61563722	ACCESSORIES	A-09	- A-?2
	094039-01-703		PLATE-HINGE, LH - BROWN - NORCOLD 61631422	BATH		- B-02
	094039-01-704		HINGE PLATE (BLK) L.H NORCOLD 61631430	BEDROOM		- 8-06
	094039-01-709		PLATE-HINGE, TOP RH - LH BOTTOM - BROWN - NORCOLD 61	CHASSIS	B-07	B-18
	094039-01-710		HINGE PLATE(BLK) RHTOP LHBTM - NORCOLD 61631330	C C & PAD	B-19	- C-06
	094039-07-700	EA	ICE MAKER, NORCOLD 61684937	DINETTE	C-07	- C-08
	094039-07-701		BIN-ICE CUBE, NORCOLD 61606322	DAIVERS	C-09	- C-16
	094039-07-702		SHELF-WIRE, FREEZER - TALL - NORCOLD 61667722	ELECTRICAL	C-17	- C-24
	094039-07-703		SHELF-WIRE, FREEZER - SHORT - NORCOLD 61674122	EXTERIOR BODY	D-01	- D-08
	094039-01-741		TRAY-SHELF, PLASTIC - GRAY - NORCOLD 61680922	GALLEY		- D-16
	094039-07-704		VALVE-WATER FILL, NORCOLD 61657022 GALLEY GROUP (CONTINUED)	HEATING & A/C		7 - D-2u
				INTERIOR FINISH		- E-01
				LABEL		- E-10
				LP		E-11
				LOUNGE	E-12	2 · E-13
				SEALANTS & FASTENER	_	
				WATER & SEWAGE		7 · E-21
				WINDOW, VENT AND		
				EXTERIOR DOOR	E-2:	· F-22
				,,,,,,,,,,,,,,,,,,,,,,,,,,,,,,,,,,,,,		- ·

HEATING & AIR CONDITIONING GROUP REAR HEATER

EY	PART NUMBER	U/M	DESCRIPTION
	009198-01-000	FT	DUCT-HEAT, FLEXIBLE - 4" ID
	009200-01-000	EA	TAPE-FURNACE, 1 1/2"
	023146-01-000	EA	CLAMP-SCREW TYPE - 4°
	069636-02-000	EA	CONNECTOR-DUCT, 4° ID
	000G67-10-12B	EA	SCREW, 10-12 X 3/4 PPH,- ZN
	007108-02-000	FΤ	HOSE-HEATER, 3/4'II)
	007108-01-000	FT	HOSE-HEATER, 5/8° ID
	008042-01-000	FT	TUBING-VINYL, .65° I()
	056464-05-000	EA	REGISTER-PLASTIC W/O DAMPER - 4° DIAMETER - GOLDEN
	062401-01-000	EA	CLAMP-HOSE, WORMGEAR .25'- 1'
	079059-01-000	EA	HOSE-90 DEGREE, .61"ID X 4" X 36"
	079059-02-000	EA	HOSE-90 DEGREE61"ID X 4" X 6"
	083081-01-000		HOSE-FORMED, 90 DEGREES
	084405-01-000	EA	HEATER ASM-REAR, DUCTED - W/MOTOR AID - EVANS
	084405-01-700		HEATER CORE-EVANS# FT200229
	084405-01-701		FAN BLADES-EVANS# I-V029931
	084405-01-702		MOTOR ASM-12 V, EVANS# 200146
	088753-01-000		TUBE-ALUMINIZED STEEL, 5/8" - 18 GAUGE
	040731-01-000		NIPPLE-INLET MANIFOLD, GM-3838094
	061673-01-000		BRACKET-MOTOR AID TUBES, 4" X 1.5" - STEEL
	062401-01-000		CLAMP-HOSE, WORMGEAR .25" - 1"
	062401-04-000		CLAMP-HOSE, WORMGEAR .69"- 1.25"
	071015-13-000		GROMMET-5/5'ID, FITS 09' MATERIAL, RUBBER
	073194-02-000		CLAMP-HOSE, WORMGEAR 1.26"-1.97"
	080179-01-000		BRACKET-SUPPORT, HEATER HOSE - IN ENGINE COMPARTMENT
	088753-01-000	FT	TUBE-ALUMINIZED STEEL, 5/8° - 18 GAUGE
			•

A/C EVAPORATOR

KEY	PART NUMBER	U/M	DESCRIPTION
	088227-02-000	EA	EVAPORATOR-A/C, ARA 0508213
	088227-02-701	EA	BRACKET-BOWDEN CABLE MOUNTING, ARA 0409417
	068227-02-702	EA	DOOR ASM., F.A /RECYCLING - ARA 0321330
	088227-02-703	EA	SUCTION HOSE #10, ARA 0986712
	088227-02-705	EΛ	HOSE,LIQUID, ARA 0986713
	088227-01-700	EA	DOOR ASSEMBLY, ARA 0320516
	088227-01-701		CRANK-MIX, ROUND DOOR - ARA 0318225
	088227-01-703	EA	EVAPORATOR, CORE, ARA 0560571
	088227-01-704	EA	VALVE, EXPANSION BLOCK, ARA 1297022
	088227-01-707	EA	RESISTOR, FUSED A/C, ARA 0885515
	088227-01-708	EΑ	MOTOR BLOWER, ARA 1120060
	088227-01-709	EA	WHEEL REQUIRED BALANCING, ARA 0252084
	088227-01-711	EA	CRANK,MIXING DOOR, ARA 0320480
	077052-01-700	EA	COIL,EVAPORATOR, ARA 0560458
	072342-03-709		O'RING, #10 - ARA 0059607
	072342-03-707	EA	O'RING, #6 - ARA 0059605
	072341-01-708		SERVO- : ACUUM CONTROL, ARA 1120040
	075789-01-718		O'RING-AEROQUIP FITTING, ARA 0543513
	086782-02-705		PIN,RETAINER, ARA 1701767
	072341-01-707		THERMOSTAT, ARA 1247312
	088227-02-705		HOSE, LIQUID, ARA 0986713
			·

HEATING & AIR CONDITIONING GROUP (CONTINUED) CONTROL & PLENUM

REY PART NUMBER 0/M DESCRIPTION EA CONTROL/PLENUM ASM-ARA# 0508350 FROM: 00-00-00 THRU: 07-21-91 TABLE OF (072341-06-700 EA ROD, A/C-HEAT DOOR, ARA 0323485 INTRODUCTION 091902-02-701 EA ROD, A/C-HEAT DOOR, ARA 0321485 INTRODUCTION 091902-02-702 EA BRACKET, PLENUM MOUNT, ARA 0321501 ABBREVIATIONS ALPHABETICAL INDECASE OF 191902-01-700 EA DOOR, DEFROST/HEAT, ARA 0320579 ICA36R0 IFN36RA 091902-01-701 EA CRANK, MIXING DOOR, ARA 0320480 O72341-01-708 EA SERVO-VACUUM, ARA 1120042 O72341-01-708 EA SERVO-VACUUM, ARA 1120040 O72341-01-712 EA CONTROL HEAD ASM W/O DECAL, ARA 0884970 O72341-01-712 EA SWITCH-VACUUM, ARA 1298539 O91902-01-705 EA HARNESS & SOCKET JUMPER, ARA 0884635 O91902-01-706 EA CABLE, BOWDEN, ARA 0483152 O91902-01-707 EA HARNESS, WIRE, ARA 0885623 O91902-01-707 EA HARNESS, WIRE, ARA 0885623 O91902-01-707 EA HARNESS, WIRE, ARA 0885623 O91902-01-707 EA RELAY, ARA 1331142 O72341-08-700 EA GRILLE RETURN AIR, ARA 1701058 FROM: 07-22-91 THRU 99-99-99	A-01 - A-02 A-03
1991 IT	A-01 - A-02 A-03 (A-04 - A-06 A-07 - F-22
FROM: 00-00-00 THRU: 07-21-91 TABLE OF (091902-02-700 EA SWITCH-4 SPEED, FAN - ARA 0383502 091902-02-701 EA ROD, A/C-HEAT DOOR, ARA 0321485 091902-02-702 EA ROD, A/C-HEAT DOOR, ARA 0321485 091902-02-702 EA RANSITION ASSEM, HI-TEMP, ARA 076849B 091902-02-703 EA GRILLE, ARA 0483164 091902-01-700 EA DOOR, DEFROST/HEAT, ARA 0320579 088227-01-711 EA CRANK, MIXING DOOR, ARA 0320480 091902-01-701 EA MOTOR, VACUUM, ARA 1120040 072341-01-708 EA SERVO-VACUUM CONTROL, ARA 1120040 072341-01-712 EA CONTROL HEAD ASM W/O DECAL, ARA 0884970 072341-01-722 EA DECAL-ONLY F/CONTROL HEAD, ARA 1900101 072341-01-712 EA SWITCH-VACUUM, ARA 1298539 091902-01-705 EA HARNESS & SOCKET JUMPER, ARA 0884635 091902-01-706 EA CABLE, BOWDEN, ARA 0483152 091902-01-707 EA HARNESS, WIRE, ARA 0885623 091902-01-708 EA HARNESS, WIRE, ARA 0885503 091902-01-709 EA RELAY, ARA 1331142 072341-08-700 EA RELAY, ARA 1331142 072341-08-700 EA GRILLE RETURN AIR, ARA 1701058 103930-02-000 EA CONTROL/PLENUM ASSEMBLY, SCS 093-0031	A-01 - A-02 A-03 (A-04 - A-06 A-07 - F-22
072341-06-700 EA SWITCH-4 SPEED, FAN - ARA 0383502 091902-02-700 EA ROD_AC-HEAT DOOR, ARA 0321485 091902-02-701 EA TRANSITION ASSEM. HI-TEMP, ARA 076849B 091902-02-702 EA BRACKET, PLENUM MOUNT, ARA 0321501 091902-02-703 EA GRILLE, ARA 0483164 091902-01-700 EA DOOR, DEFROST/HEAT, ARA 0320579 088227-01-711 EA CRANK, MIXING DOOR, ARA 0320480 091902-01-701 EA MOTOR, VACUUM, ARA 1120042 072341-01-708 EA SERVO-VACUUM CONTROL, ARA 1120040 072341-01-710 EA CONTROL HEAD ASM WO DECAL, ARA 0884970 072341-01-712 EA SWITCH-VACUUM, ARA 1299539 091902-01-705 EA HARNESS & SOCKET JUMPER, ARA 0884635 091902-01-706 EA CABLE, BOWDEN, ARA 0483152 091902-01-707 EA HARNESS, WIRE, ARA 0885623 091902-01-708 EA HARNESS, WIRE, ARA 0885623 091902-01-708 EA HARNESS, WIRE, ARA 0885623 091902-01-709 EA RELAY, ARA 1331142 072341-08-700 EA GRILLE RETURN AIR, ARA 1701039 091902-01-709 EA GRILLE RETURN AIR, ARA 1701058 103930-02-000 EA CONTROL/PLENUM ASSEMBLY, SCS 093-0031	A-01 - A-02 A-03 (A-04 - A-06 A-07 - F-22
091902-02-700 EA ROD,A/C-HEAT DOOR, ARA 0321485 091902-02-701 EA TRANSITION ASSEM, HI-TEMP, ARA 076649B 091902-02-702 EA BRACKET,PLENUM MOUNT, ARA 0321501 091902-01-703 EA GRILLE, ARA 0483164 091902-01-700 EA DOOR, DEFROST/HEAT, ARA 0320579 088227-01-711 EA CRANK,MIXING DOOR, ARA 0320480 091902-01-701 EA MOTOR,VACUUM, ARA 1120042 072341-01-708 EA SERVO-VACUUM CONTROL, ARA 1120040 072341-01-710 EA CONTROL HEAD ASM W/O DECAL, ARA 0884970 072341-01-712 EA DECAL-ONLY F/CONTROL HEAD, ARA 1900101 072341-01-712 EA SWITCH-VACUUM, ARA 1298539 091902-01-705 EA HARNESS & SOCKET JUMPER, ARA 0884635 091902-01-706 EA CABLE,BOWDEN, ARA 0483152 091902-01-706 EA HARNESS,WIRE, ARA 0885623 091902-01-707 EA HARNESS,VACUUM, ARA 1000555 077052-01-701 EA GRILLE RETURN AIR, ARA 1701039 091902-01-709 EA GRILLE RETURN AIR, ARA 1701058 103930-02-000 EA CONTROL/PLENUM ASSEMBLY, SCS 093-0031	A-03 (A-04 - A-06 A-07 - F-22
091902-02-701 EA TRANSITION ASSEM. HI-TEMP, ARA 0766498 091902-02-702 EA BRACKET, PLENUM MOUNT, ARA 0321501 091902-01-700 EA GRILLE, ARA 0483164 091902-01-700 EA DOOR, DEFROST/HEAT, ARA 0320579 088227-01-711 EA CRANK, MIXING DOOR, ARA 0320480 091902-01-708 EA SERVO-VACUUM, ARA 1120042 072341-01-710 EA CONTROL HEAD ASM W/O DECAL, ARA 0884970 072341-01-722 EA DECAL-ONLY F/CONTROL HEAD, ARA 1900101 072341-01-712 EA SWITCH-VACUUM, ARA 1298539 091902-01-705 EA HARNESS & SOCKET JUMPER, ARA 0884635 091902-01-706 EA CABLE, BOWDEN, ARA 0483152 091902-01-707 EA HARNESS, WIRE, ARA 0885623 091902-01-708 EA HARNESS, VACUUM, ARA 1000555 077052-01-701 EA RELAY, ARA 1331142 072341-08-700 EA GRILLE RETURN AR, ARA 1701039 091902-01-709 EA GRILLE RETURN AR, ARA 1701058 103930-02-000 EA CONTROL/PLENUM ASSEMBLY, SCS 093-0031	A-03 (A-04 - A-06 A-07 - F-22
091902-02-702 EA BRACKET,PLENUM MOUNT, ARA 0321501 ALPHABETICAL INDECEDITIONS 091902-01-700 EA GRILLE, ARA 0483164 ICN36RQ 091902-01-701 EA CRANK,MIXING DOOR, ARA 0320480 091902-01-701 EA MOTOR, VACUUM, ARA 1120042 072341-01-708 EA SERVO-VACUUM CONTROL, ARA 1120040 072341-01-710 EA CONTROL HEAD ASM W/O DECAL, ARA 0884970 072341-01-712 EA SWITCH-VACUUM, ARA 1298539 091902-01-705 EA HARNESS & SOCKET JUMPER, ARA 0884635 091902-01-706 EA CABLE,BOWDEN, ARA 0483152 091902-01-707 EA HARNESS,WIRE, ARA 0885623 091902-01-708 EA HARNESS,VACUUM, ARA 1000555 077052-01-701 EA RELAY, ARA 1331142 072341-08-700 EA GRILLE RETURN AIR, ARA 1701038 103930-02-000 EA CONTROL/PLENUM ASSEMBLY, SCS 093-0031	A-04 - A-06 A-07 - F-22
091902-02-703 EA GRILLE, ARA 0483164 091902-01-700 EA DOOR, DEFROST/HEAT, ARA 0320579 088227-01-711 EA CRANK, MIXING DOOR, ARA 0320480 091902-01-701 EA MOTOR, VACUUM, ARA 1120042 072341-01-708 EA SERVO-VACUUM CONTROL, ARA 180040 072341-01-710 EA CONTROL HEAD ASM W/O DECAL, ARA 0884970 072341-01-722 EA DECAL-ONLY F/CONTROL HEAD, ARA 1900101 072341-01-712 EA SWITCH-VACUUM, ARA 1298539 091902-01-705 EA HARNESS & SOCKET JUMPER, ARA 0884635 091902-01-706 EA CABLE, BOWDEN, ARA 0483152 091902-01-707 EA HARNESS, WIRE, ARA 0885623 091902-01-708 EA HARNESS, WIRE, ARA 0885623 091902-01-708 EA HARNESS, VACUUM, ARA 1000555 077052-01-701 EA RELAY, ARA 1331142 072341-08-700 EA RESERVOIR-VACUUM, ARA 1701039 091902-01-709 EA GRILLE RETURN AIR, ARA 1701058 103930-02-000 EA CONTROL/PLENUM ASSEMBLY, SCS 093-0031	A-07 - F-22
091902-01-700 EA DOOR, DEFROST/HEAT, ARA 0320579 IFN36RA 091902-01-701 EA CRANK, MIXING DOOR, ARA 0320480 091902-01-701 EA MOTOR, VACUUM, ARA 1120042 072341-01-708 EA SERVO-VACUUM CONTROL, ARA 1120040 072341-01-710 EA CONTROL HEAD ASM WO DECAL, ARA 0884970 072341-01-722 EA DECAL-ONLY F/CONTROL HEAD, ARA 1900101 072341-01-712 EA SWITCH-VACUUM, ARA 1298539 091902-01-705 EA HARNESS & SOCKET JUMPER, ARA 0884635 091902-01-706 EA CABLE, BOWDEN, ARA 0483152 091902-01-707 EA HARNESS, WIRE, ARA 0885623 091902-01-708 EA HARNESS, VACUUM, ARA 1000555 077052-01-701 EA RELAY, ARA 1331142 072341-08-700 EA RELAY, ARA 1331142 072341-08-700 EA GRILLE RETURN AIR, ARA 1701039 091902-01-709 EA GRILLE RETURN AIR, ARA 1701058 103930-02-000 EA CONTROL/PLENUM ASSEMBLY, SCS 093-0031	
088227-01-711 EA CRANK,MIXING DOOR, ARA 0320480 091902-01-701 EA MOTOR, VACUUM, ARA 1120042 072341-01-708 EA SERVO-VACUUM CONTROL, ARA 1120040 072341-01-710 EA CONTROL HEAD ASM W/O DECAL, ARA 0884970 072341-01-712 EA DECAL-ONLY F/CONTROL HEAD, ARA 1900101 072341-01-712 EA SWITCH-VACUUM, ARA 1298539 091902-01-705 EA HARNESS & SOCKET JUMPER, ARA 0884635 091902-01-706 EA CABLE, BOWDEN, ARA 0483152 091902-01-707 EA HARNESS, WIRE, ARA 0885623 091902-01-708 EA HARNESS, VACUUM, ARA 1000555 077052-01-701 EA RELAY, ARA 1331142 072341-08-700 EA RESERVOIR-VACUUM, ARA 1701039 091902-01-709 EA GRILLE RETURN AIR, ARA 1701058 103930-02-000 EA CONTROL/PLENUM ASSEMBLY, SCS 093-0031	F-23 - L-04
091902-01-701 EA MOTOR, VACUUM, ARA 1120042 072341-01-708 EA SERVO-VACUUM CONTROL, ARA 1120040 072341-01-710 EA CONTROL HEAD ASM W/O DECAL, ARA 0884970 072341-01-722 EA DECAL-ONLY F/CONTROL HEAD, ARA 1900101 072341-01-712 EA SWITCH-VACUUM, ARA 1298539 091902-01-705 EA HARNESS & SOCKET JUMPER, ARA 0884635 091902-01-706 EA CABLE, BOWDEN, ARA 0483152 091902-01-707 EA HARNESS, WIRE, ARA 0885623 091902-01-708 EA HARNESS, VACUUM, ARA 1000555 077052-01-701 EA RELAY, ARA 1331142 072341-08-700 EA RESERVOIR-VACUUM, ARA 1701039 091902-01-709 EA GRILLE RETURN AIR, ARA 1701058 103930-02-000 EA CONTROL/PLENUM ASSEMBLY, SCS 093-0031	
072341-01-708 EA SERVO-VACUUM CONTROL, ARA 1120040 072341-01-710 EA CONTROL HEAD ASM W/O DECAL, ARA 0884970 072341-01-722 EA DECAL-ONLY F/CONTROL HEAD, ARA 1900101 072341-01-712 EA SWITCH-VACUUM, ARA 1298539 091902-01-705 EA HARNESS & SOCKET JUMPER, ARA 0884635 091902-01-706 EA CABLE, BOWDEN, ARA 0483152 091902-01-707 EA HARNESS, WIRE, ARA 0885623 091902-01-708 EA HARNESS, VACUUM, ARA 1000555 077052-01-701 EA RELAY, ARA 1331142 072341-08-700 EA RESERVOIR-VACUUM, ARA 1701039 091902-01-709 EA GRILLE RETURN AIR, ARA 1701058 103930-02-000 EA CONTROL/PLENUM ASSEMBLY, SCS 093-0031	
072341-01-710 EA CONTROL HEAD ASM W/O DECAL, ARA 0884970 072341-01-722 EA DECAL-ONLY F/CONTROL HEAD, ARA 1900101 072341-01-712 EA SWITCH-VACUUM, ARA 1298539 091902-01-705 EA HARNESS & SOCKET JUMPER, ARA 0884635 091902-01-706 EA CABLE, BOWDEN, ARA 0483152 091902-01-707 EA HARNESS, WIRE, ARA 0885623 091902-01-708 EA HARNESS, VACUUM, ARA 1000555 077052-01-701 EA RELAY, ARA 1331142 072341-08-700 EA RESERVOIR-VACUUM, ARA 1701039 091902-01-709 EA GRILLE RETURN AIR, ARA 1701058 103930-02-000 EA CONTROL/PLENUM ASSEMBLY, SCS 093-0031	
072341-01-722 EA DECAL-ONLY F/CONTROL HEAD, ARA 1900101 072341-01-712 EA SWITCH-VACUUM, ARA 1298539 091902-01-705 EA HARNESS & SOCKET JUMPER, ARA 0884635 091902-01-706 EA CABLE, BOWDEN, ARA 0483152 091902-01-707 EA HARNESS, WIRE, ARA 0885623 091902-01-708 EA HARNESS, VACUUM, ARA 1000555 077052-01-701 EA RELAY, ARA 1331142 072341-08-700 EA RESERVOIR-VACUUM, ARA 1701039 091902-01-709 EA GRILLE RETURN AIR, ARA 1701058 103930-02-000 EA CONTROL/PLENUM ASSEMBLY, SCS 093-0031	
072341-01-712 EA SWITCH-VACUUM, ARA 1298539 091902-01-705 EA HARNESS & SOCKET JUMPER, ARA 0884635 091902-01-706 EA CABLE, BOWDEN, ARA 0483152 091902-01-707 EA HARNESS, WIRE, ARA 0885623 091902-01-708 EA HARNESS, VACUUM, ARA 1000555 077052-01-701 EA RELAY, ARA 1331142 072341-08-700 EA RESERVOIR-VACUUM, ARA 1701039 091902-01-709 EA GRILLE RETURN AIR, ARA 1701058 103930-02-000 EA CONTROL/PLENUM ASSEMBLY, SCS 093-0031	
091902-01-705 EA HARNESS & SOCKET JUMPER, ARA 0884635 091902-01-706 EA CABLE, BOWDEN, ARA 0483152 091902-01-707 EA HARNESS, WIRE, ARA 0885623 091902-01-708 EA HARNESS, VACUUM, ARA 1000555 077052-01-701 EA RELAY, ARA 1331142 072341-08-700 EA RESERVOIR-VACUUM, ARA 1701039 091902-01-709 EA GRILLE RETURN AIR, ARA 1701058 103930-02-000 EA CONTROL/PLENUM ASSEMBLY, SCS 093-0031	
091902-01-706 EA CABLE,BOWDEN, ARA 0483152 091902-01-707 EA HARNESS,WIRE, ARA 0885623 091902-01-708 EA HARNESS,VACUUM, ARA 1000555 077052-01-701 EA RELAY, ARA 1331142 072341-08-700 EA RESERVOIR-VACUUM, ARA 1701039 091902-01-709 EA GRILLE RETURN AIR, ARA 1701058 103930-02-000 EA CONTROL/PLENUM ASSEMBLY, SCS 093-0031	
091902-01-707 EA HARNESS,WIRE, ARA 0885623 091902-01-708 EA HARNESS,VACUUM, ARA 1000555 077052-01-701 EA RELAY, ARA 1331142 072341-08-700 EA RESERVOIR-VACUUM, ARA 1701039 091902-01-709 EA GRILLE RETURN AIR, ARA 1701058 103930-02-000 EA CONTROL/PLENUM ASSEMBLY, SCS 093-0031	
091902-01-708 EA HARNESS, VACUUM, ARA 1000555 077052-01-701 EA RELAY, ARA 1331142 072341-08-700 EA RESERVOIR-VACUUM, ARA 1701039 091902-01-709 EA GRILLE RETURN AIR, ARA 1701058 103930-02-000 EA CONTROL/PLENUM ASSEMBLY, SCS 093-0031	
077052-01-701 EA RELAY, ARA 1331142 072341-08-700 EA RESERVOIR-VACUUM, ARA 1701039 091902-01-709 EA GRILLE RETURN AIR, ARA 1701058 103930-02-000 EA CONTROL/PLENUM ASSEMBLY, SCS 093-0031	
072341-08-700 EA RESERVOIR-VACUUM, ARA 1701039 091902-01-709 EA GRILLE RETURN AIR, ARA 1701058 103930-02-000 EA CONTROL/PLENUM ASSEMBLY, SCS 093-0031	
091902-01-709 EA GRILLE RETURN AIR, ARA 1701058 103930-02-000 EA CONTROL/PLENUM ASSEMBLY, SCS 093-0031	
103930-02-000 EA CONTROL/PLENUM ASSEMBLY, SCS 093-0031	
FROM: U7-22-91 TMHU 99-99-99	
103930-02-700 EA PANEL-CONTROL, SCS 032-0018	
103930-02-701 EA VALVE-CONTROL HEAD, SCS 034-0015	
072341-06-700 EA SWTCH-4 SPEED, FAN - ARA 0883502	
103930-02-702 EA DECAL-WINNEBAGO 'N', SCS 058-0008	
103930-02-703 EA HARNESS-WIRE CONTROL, SCS 036-0048	
103930-02-704 EA HARNESS-VACUUM CONTROL, SCS 036-0049	•
103930-02-705 EA CABLE-CONTROL, BOWDEN - SCS 074-0011 1991 ICN30	RO INDEX
103430-02-700 EA CLIF-CABLE, CONTROL - SCS 022-0017	,,,,,,,,,,,,,,,,,,,,,,,,,,,,,,,,,,,,,,
103930-02-707 EA RELAY, SCS 031-0001 103930-02-708 FA MOTOR-VACUUM SERVO A/C - SCS 030-0002 FLOOR PLAN	A-07 - A-08
100300 01 100 211 1100 2011 1100 200 200 200	A-09 - A-22
	A-23 - B-02
ingent of the Eu annihility suppositing and and	G-03 - B-08
	6-07 - B-16
40 indica and 11 miles indicated the detail inspectively 1211 and 442 and 442	B-19 - C-06
As 1805 60 650 S. Millio Continue i Individual 1.150	C-07 - C-08
	C-09 - C-16
	C-17 - C-24
THE MAN AND THE PARTY OF THE PA	D-01 - D-08
	D-09 - D-16
FROM. 04-02-91 THRU; 99-99-99 GALLEY	
FROM. 04-02-91 THRU: 99-99-99 GALLEY 000G11-08-08B EA SCREW, 8-18 X 1/2 PPH - ZN HEATING & A/C	D-17 - D-20
FROM. 04-02-91 THRU: 99-99-99 GALLEY 000G11-08-08B EA SCREW, 8-18 X 1/2 PPH - ZN 007076-01-700 FT HOSE-FLEXIBLE PVC - 2* ID FROM. 04-02-91 THRU: 99-99-99 HEATING & A/C INTERIOR FINISH	D-17 - D-20 D-21 - E-01
FROM. 04-02-91 THRU: 99-99-99 GALLEY 000G11-08-08B EA SCREW, 8-18 X 1/2 PPH - ZN 007076-01-700 FT HOSE-FLEXIBLE PVC - 2" ID 007108-01-000 FT HOSE-HEATER, 5/8" ID LABEL	D-17 - D-20 D-21 - E-01 E-02 - E-10
FROM. 04-02-91 THRU: 99-99-99 GALLEY 000G11-08-08B EA SCREW, B-18 X 1/2 PPH - ZN 007076-01-700 FT HOSE-FLEXIBLE PVC - 2* ID 007108-01-000 FT HOSE-HEATER, 5/8* ID 007281-01-000 EA HOSE-FLEXIBLE PVC, 2 5*ID X 50* FROM. 04-02-91 THRU: 99-99-99 HEATING & A/C INTERIOR FINISH LABEL LP	D-17 - D-20 D-21 - E-01 E-02 - E-10 E-11
FROM. 04-02-91 THRU: 99-99-99 GALLEY 000G:11-08-08B EA SCREW, 8-18 X 1/2 PPH - ZN 007076-01-700 FT HOSE-FLEXIBLE PVC - 2" ID 007108-01-000 FT HOSE-HEATER, 5/8" ID 007281-01-000 EA HOSE-FLEXIBLE PVC, 2.5" ID X 50" 007281-01-700 FT HOSE-FLEXIBLE PVC, 2.5" ID LOUNGE	D-17 - D-20 D-21 - E-01 E-02 - E-10 E-11 E-12 - E-13
FROM. 04-02-91 THRU: 99-99-99 GALLEY 000G11-08-08B EA SCREW, 8-18 X 1/2 PPH - ZN 007076-01-700 FT HOSE-FLEXIBLE PVC - 2" ID 007108-01-000 FT HOSE-HEATER, 5/8" ID 007281-01-000 EA HOSE-FLEXIBLE PVC, 2 5" ID X 50" 007281-01-700 FT HOSE-FLEXIBLE PVC, 2.5" ID 024990-01-000 EA OUTLET-DEFROSTER, WITH SWIVEL - 2" - TAN GALLEY HEATING & WC INTERIOR FINISH LABEL LP LOUNGE SEALANTS & FASTE	D-17 - D-20 D-21 - E-01 E-02 - E-10 E-11 E-12 - E-13 NERS E-14 - E-16
FROM. 04-02-91 THRU: 99-99-99 GALLEY 000G 11-08-08B EA SCREW, 8-18 X 1/2 PPH - ZN 007076-01-700 FT HOSE-FLEXIBLE PVC - 2° ID 007108-01-000 FT HOSE-HEATER, 5/8" ID 007281-01-000 EA HOSE-FLEXIBLE PVC, 2 5° ID X 50° 007281-01-700 FT HOSE-FLEXIBLE PVC, 2.5° ID 024990-01-000 EA OUTLET-DEFROSTER, WITH SWIVEL - 2° - TAN 055402-01-000 EA BRACKET-MOUNTING, ROUND HEAT VENT - METAL - TAN WATER & SEWAGE	D-17 - D-20 D-21 - E-01 E-02 - E-10 E-11 E-12 - E-13 NERS E-14 - E-16 E-17 - E-21
FROM. 04-02-91 THRU: 99-99-99 GALLEY 000G11-08-08B EA SCREW, 8-18 X 1/2 PPH - ZN 007076-01-700 FT HOSE-FLEXIBLE PVG - 2" ID 007108-01-000 FT HOSE-FLEXIBLE PVC, 2 5" ID X 50" 007281-01-700 FT HOSE-FLEXIBLE PVC, 2 5" ID X 50" 007281-01-700 FT HOSE-FLEXIBLE PVC, 2 5" ID X 50" 0024990-01-000 EA OUTLET-DEFROSTER, WITH SWIVEL - 2" - TAN 055402-01-000 EA BRACKET-MOUNTING, ROUND HEAT VENT - METAL - TAN WATER & SEWAGE 056402-02-000 EA BRACKET-MOUNTING, ROUND HEAT VENT - W/BEND - METAL - TA WINDOW, VENT ANI	D-17 - D-20 D-21 - E-01 E-02 - E-10 E-11 E-12 - E-13 NERS E-14 - E-16 E-17 - E-21
FROM. 04-02-91 THRU: 99-99-99 GALLEY 000G11-08-08B EA SCREW, 8-18 X 1/2 PPH - ZN 007076-01-700 FT HOSE-FLEXIBLE PVC - 2° ID 007108-01-000 FT HOSE-HEATER, 5/8" ID 007281-01-000 EA HOSE-FLEXIBLE PVC, 2 5° ID X 50° 007281-01-700 FT HOSE-FLEXIBLE PVC, 2 5° ID X 50° 024990-01-000 EA OUTLET-DEFROSTER, WITH SWIVEL - 2° - TAN 053402-01-000 EA BRACKET-MOUNTING, ROUND HEAT VENT - METAL - TAN 056402-02-000 EA BRACKET-MOUNTING, ROUND HEAT VENT - W/BEND - METAL - TA 062401-04-000 EA CLAMP-HOSE, WORMGEAR 59° - 1.25° GALLEY HEATING & A/C INTERIOR FINISH LABEL LOUNGE SEALANTS & FASTE WATER & SEWAGE WINDOW, VENT AND EXTERIOR DOOR	D-17 - D-20 D-21 - E-01 E-02 - E-10 E-11 E-12 - E-13 NERS E-14 - E-16 E-17 - E-21
FROM. 04-02-91 THRU: 99-99-99 GALLEY 000G11-08-08B EA SCREW, 8-18 X 1/2 PPH - ZN 007076-01-700 FT HOSE-FLEXIBLE PVG - 2* ID 007108-01-000 FT HOSE-HEATER, 5/8" ID 007281-01-000 EA HOSE-FLEXIBLE PVG, 2 5* ID X 50* 007281-01-700 FT HOSE-FLEXIBLE PVG, 2 5* ID X 50* 0024990-01-000 EA OUTLET-DEFROSTER, WITH SWIVEL - 2* - TAN 053402-01-000 EA BRACKET-MOUNTING, ROUND HEAT VENT - METAL - TAN 056402-02-000 EA BRACKET-MOUNTING, ROUND HEAT VENT - W/BEND - METAL - TA 062401-04-000 EA CLAMP-HOSE, WORMGEAR 59*-1.25* 091930-02-000 EA DUCT-DEFROSTER, W/O SIDE OUTLET - ARA# 0571020	D-17 - D-20 D-21 - E-01 E-02 - E-10 E-11 E-12 - E-13 NERS E-14 - E-16 E-17 - E-21
FROM. 04-02-91 THRU: 99-99-99 GALLEY 000G11-08-08B EA SCREW, 8-18 X 1/2 PPH - ZN 007076-01-700 FT HOSE-FLEXIBLE PVC - 2° ID 007108-01-000 FT HOSE-HEATER, 5/8° ID 007281-01-000 EA HOSE-FLEXIBLE PVC, 2 5° ID X 50° 007281-01-700 FT HOSE-FLEXIBLE PVC, 2 5° ID X 50° 1007281-0	D-17 - D-20 D-21 - E-01 E-02 - E-10 E-11 E-12 - E-13 NERS E-14 - E-16 E-17 - E-21
FROM. 04-02-91 THRU: 99-99-99 GALLEY 000G11-08-08B EA SCREW, 8-18 X 1/2 PPH - ZN 007076-01-700 FT HOSE-FLEXIBLE PVC - 2* ID 007108-01-000 FT HOSE-HEATER, 5/8* ID 007281-01-000 EA HOSE-FLEXIBLE PVC, 2 5*ID X 50* 007281-01-700 FT HOSE-FLEXIBLE PVC, 2 5*ID X 50* 007281-01-700 FT HOSE-FLEXIBLE PVC, 2 5*ID X 50* 1P 007281-01-700 FT HOSE-FLEXIBLE PVC, 2 5*ID X 50* 1P 007281-01-700 EA OUTLET-DEFROSTER, WITH SWIVEL - 2* - TAN 055402-01-000 EA BRACKET-MOUNTING, ROUND HEAT VENT - METAL - TAN 056402-02-000 EA BRACKET-MOUNTING, ROUND HEAT VENT - W/BEND - METAL - TA 056401-04-000 EA CLAMP-HOSE, WORMGEAR 59*- 1.25* 091930-02-000 EA DUCT-DEFROSTER, W/O SIDE OUTLET - ARA# 0571020 FROM: 0C-00-00 THRU- 07-22-90 091930-03-000 EA DUCT-DEFROSTER, W/O SIDE OUTLET - ARA# 0571109	D-17 - D-20 D-21 - E-01 E-02 - E-10 E-11 E-12 - E-13 NERS E-14 - E-16 E-17 - E-21
FROM. 04-02-91 THRU: 99-99-99 GALLEY 000G11-08-08B EA SCREW, 8-18 X 1/2 PPH - ZN 007076-01-700 FT HOSE-FLEXIBLE PVC - 2° ID 007108-01-000 FT HOSE-HEATER, 5/8° ID 007281-01-000 EA HOSE-FLEXIBLE PVC, 2 5° ID X 50° 007281-01-700 FT HOSE-FLEXIBLE PVC, 2 5° ID X 50° 1007281-0	D-17 - D-20 D-21 - E-01 E-02 - E-10 E-11 E-12 - E-13 NERS E-14 - E-16 E-17 - E-21

HEATING & AIR CONDITIONING GROUP (CONTINUED) SUBURBAN FURNACE & WALL THERMOSTAT

			•
KEÁ	PART NUMBER		DESCRIPTION
	093365-01-000		THERMOSTAT-WALL, FURNACE - SUBURBAN 0160302
	092300-03-000		FURNACE-SUBURBAN, 34,000 BTU - NT-34B
	092300-01-705	EA	ELECTRODE, SUBURBAN 230956
	069634-01-733	EA	RELAY, TIME DELAY 20&30 BTU, SUBURBAN 231202
	075696-01-700	EA	MOTOR ASM-SUBURBAN# 231208
	092300-01-720	EA	WHEEL-ROOM AIR, SUBURBAN 350113
	092300-02-702	EΑ	MICROSWITCH ASM, SUBURBAN# X230509
	092300-01-726		WHEEL-COMB AIR, SUBURBAN 350110
	075696-02-728	EA	GASKET-CROSSOVER TUBE, SUBURBAN 07/385
	092300-01-724		GASKET-MOTOR MOUNT, SUBURBAN 07/3/84
	092300-01-727		GASKET-COMBUSTION AIR HOUSING, SUBURBAN 070386
	092300-01-711		VENT CAP ASSEMBLY, SUBURBAN X260179
	069634-01-729		VALVE-GAS, JOHNSON - SUBURBAN 160532
	092300-01-701		CABINET FRONT, SUBURBAN 101172
	092300-01-708		SWITCH LIMIT, SUBURBAN 231440
	069634-01-720		ORIFICE-MAIN BURNER, SUBURDAN# 0180222
	092300-01-704		GASKET-ELECTRODE, SUBURBAN 07/)163
	069634-01-706		MODULE BOARD, SUBURBAN# 231427
	092300-01-718		ELBOW 90', SUBURBAN 170374
	069634-01-716		VALVE-MANUAL SHUTOFF, SUBURBAN 160740
	092300 01-717		WIRE ASSEMBLY (POWER SUPPLY) - SUBURBAN X231428
	092300-01-706		DOOR-BURNER ACCESS, SUBURBAN 030523
	069634-01-732		GASKET-BURNER ACCESS DOOR, SUBURBAN 070398
	075596-02-709		DISC-GLASS, SUBURBAN 310026
	092300-01-715		MANIFOLD ASSEMBLY, SUBURBAN 171034
	069634-01-712		GASKET-MANIFOLD, SUBURBAN 070408
	092300-01-712		BURNER ASM, SUBURBAN X010701
	092300-01-721		BLOWER HOUSING ASSEMBLY, SUBURBAN 390283
	075696-02-727		BRACKET-MOTOR MOUNT, SUBURBAN# 062138
	092300-03-702		HOUSING, COMB. AIR ASM NT-34BW - SUBURBAN X390417
	092300-01-728		HOUSING, COMB AIR (OUTSIDE) - SUBURBAN 390424
	092300-02-700		COMBUSTION. CHAMBER ASM. 30834 BW - SUBURBAN X021015
	069634-01-720		ORIFICE-MAIN BURNER, SUBURBAN 180222
	092300-03-701		MOTOR ASSEMBLY (NT-34BW)
	092300-01-700	EA	CABINET, SUBURBAN X101176
			HEATING SYSTEM COMPONENTS
			77 = 1 (RE 6 5 7 5) PRE () MRE () N PRE N

HEATING SYSTEM COMPONENTS

PART NUMBER	U/M I	DESCRIPTION
007076-01-000	FT I	HOSE-FLEXIBLE PVC - 2" ID
098342-01-000	EA 1	WYE-CONNECTOR, 2.5'- FLEXHOSE
092776-01-000	EA A	ADAPTER-DUCT, 2"
089325-01-000	EA (GRILLE-FLOOR, HEATING - 9.3" X 5,4" - BROWN
092321-01-000	FT I	INSULATION-FIBERGLASS, W/ALUMINUM FOIL
093614-01-01A	EA (GRILLE-RETURN AIR, FUHNACE - 15.6" X 7.6" - BROWN
094600-01-02A	EA I	REGISTER-HEAT, FLOOR-W/O D/MPER-3.6' X 10 5' X 1.4' - BROW
094600-02-02A	EA	REGISTER-HEAT, FLOOR - W/DAMPER - 3.6' X 10.5' X 1.4' BROW
024990-01-000	EA	OUTLET-DEFROSTER, WITH SWIVEL - 2" - TAN
024990-03-000	EA	OUTLET-LOUVERED, W/SWIVEL - 2" - GRAY
084077-03-000	EA	COVER-BLANK, ROOF NO - IVORY
	098342-01-000 092776-01-000 089325-01-000 092321-01-000 093614-01-01A 094600-01-02A 094600-02-02A 024990-01-000 024990-03-000	007076-01-000 FT 098342-01-000 EA 092776-01-000 EA 089325-01-000 FT 092321-01-000 FT 093614-01-01A EA 094600-01-02A EA 024990-01-000 EA 024990-01-000 EA 024990-03-000 EA

HEATING & AIR CONDITIONING GROUP (CONTINUED) ROOF A/C-13500 BTU

KEY	PART NUMBER	U/M	DESCRIPTION								
	008356-01-000	6-01-000 EA CONNECTOR-PLASTIC, 3/8" AVG 1991 ITASC/									
	074°83-01-000		LABEL-A/C SELECTOR	TABLE OF CONTENTS							
	093763-01-04A	EA	A/C-ROOF, 13500 BTU - OFF WHITE - COLEMAN 6759D708/6759-808	TABLE OF GO	11-11	•					
	093763-04-700	EA	SHROUD (IVORY/IVORY), COLEMAN# 6759-4581	INTRODUCTION A	·-O1 -	A -02					
	093306-01-701	EA	DECAL PKG. LEFT&RIGHT, COLEMAN 6798B3591	ABBREVIATIONS		A-03					
	093763-01-702	EA	OVERLOAD, COLEMAN# 6759-3931			A-06					
	093763-01-712	EA	FAN BLADE-CONDENSER, COLEMAN# 6733-3221		1-07 ·						
	076303-01-712	EA	MOTOR, COLEMAN# 8707A3119		-23 - I						
	093763-01-703	EA	IMPELLOR-7" DIA X 2.8" WIDE, COLEMAN# 6759-3271	II NOONA I	-23 - 1	L-U-					
	091225-01-709	EA	START RELAY, COLEMANN 1497-4131								
	091225-01-710	EA	START CAPACITOR, COLEMAN# 1497-0881								
	073742-02-704	EA	RUN CAPACITOR (COMPRESSOR), COLEMAN 14994661								
	093763-01-704		CAPACITOR-FAN, COLEMAN# 1499-3461								
	042204-01-709		THERMOSTAT IN-64, CUT-58, COLEMAN# 6701-3401								
	042205-01-702	EA	THERMOSTAT IN-89, OUT-58, COLEMAN# 5703-3401								
	093763-01-706	EA	HEAT ELEMENT-COLEMAN® 6798-3321								
	093763-01-708	EΑ	CONDENSER COIL-COLEMAN# 1452-1251								
	093763-01-714	EA	COMPRESSOR-TECUMSEH, COLEMAN 6746-3599								
	093763-01-707	EΑ	EVAPORATOR COIL-COLEMANN 1452-1351								
	073742-01-701	EA	SELECTOR SWITCH (5 TERMINAL), COLEMAN# 6759-3251								
	073742-01-702		DECAL COOL ONLY, COLEMAN# 6759C3431								
	073742-01-703		DECAL HEAT&COOL, COLEMAN# 8759-3491								
	081606-01-708		LIMIT SWITCH (OPEN 160,CLOSE 110), COLEMAN# 6703-3041								
	091225-01-713		KNOB (2 PER PACKAGE), COLEMAN# 6701-3351								
	076303-01-707		FILTER-6" X 14 3/4" X 1/2", 12 PER PKG - COLEMAN 6703A3151								
	093763-01-710		SINGLE PARTS PACKAGE, COLEMAN# 6759-5841								
	091225-01-717		DECAL (THERMOSTAT) COOL ONLY, COLEMAN# 6799A3441								
	093763-01-705		DECAL-HEAT/COOL THERMOSTAT, COLEMAN# 6799A3471								
	081606-01-712		CEILING SHROUD (IVORY), COLEMAN# 6769-5061								
	093763-01-711		GASKET PACKAGE, COLEMAN 67593281	4004 1011000	.						
				1991 ICN36R0	4 INDE	X					
			CEILING ASSEMBLY	71 d Am m							
	. •			FLOOR PLAN		• V-08					
KEY	PART NUMBER	ЦAV	I DESCRIPTION	ACCESSORIES	PO-A	- A-22					
	093764-01-000										
				BATH	A-23	- B-02					
		EA	CEILING ASM-A/C COOL ONLY, TSR - COLEMAN 6759D714	BATH BEDROOM	A-23 B-03	- B-06					
	073937-03-000	EA EA	CEILING ASM-A/C COOL ONLY, TSR - COLEMAN 6759D714 SWITCH-ROTARY SELECTOR, 3 DECK - A/C - CA20-USA892	BATH BEDROOM CHASSIS	A-23 B-03 B-07	- B-06 - B-18					
	073937-03-000 073937-01-700	EA EA	CEILING ASM-A/C COOL ONLY, TSR - COLEMAN 6759D714 SWITCH-ROTARY SELECTOR, 3 DECK - A/C - CA20-USA892 KNOB-ROTARY SWITCH, A/C SELECTOR - 145749	BATH BEDROOM CHASSIS C C & PAD	A-23 B-03 B-07 B-19	- B-06 - B-18 - C-06					
	073937-03-000	EA EA	CEILING ASM-A/C COOL ONLY, TSR - COLEMAN 6759D714 SWITCH-ROTARY SELECTOR, 3 DECK - A/C - CA20-USA892	BATH BEDROOM CHASSIS C C & PAD DINETTE	A-23 B-03 B-07 B-19 C-07	- 8-06 - 8-18 - C-06 - C-08					
	073937-03-000 073937-01-700	EA EA	CEILING ASM-A/C COOL ONLY, TSR - COLEMAN 6759D714 SWITCH-ROTARY SELECTOR, 3 DECK - A/C - CA20-USA892 KNOB-ROTARY SWITCH, A/C SELECTOR - 145749 SPRING-SCREW, ROOF A/C GASKET - COLEMAN 6757-150	BATH BEDROOM CHASSIS C C & PAD DINETTE DRIVERS	A-23 B-03 B-07 B-19 C-07 C-09	- B-06 - B-18 - C-06 - C-08 - C-16					
	073937-03-000 073937-01-700 102289-01-000	EA EA	CEILING ASM-A/C COOL ONLY, TSR - COLEMAN 6759D714 SWITCH-ROTARY SELECTOR, 3 DECK - A/C - CA20-USA892 KNOB-ROTARY SWITCH, A/C SELECTOR - 145749	BATH BEDROOM CHASSIS C C & PAD DINETTE DRIVERS ELECTRICAL	A-23 B-03 B-07 B-19 C-07 C-09 C-17	- B-06 - B-18 - C-06 - C-08 - C-16 - C-24					
K\$A	073937-03-000 073937-01-700 102289-01-000	EA EA EA	CEILING ASM-A/C COOL ONLY, TSR - COLEMAN 6759D714 SWITCH-ROTARY SELECTOR, 3 DECK - A/C - CA20-USA892 KNOB-ROTARY SWITCH, A/C SELECTOR - 145749 SPRING-SCREW, ROOF A/C GASKST - COLEMAN 6757-150 ROOF A/C-13500 BTU - TWO UNITS - EUROPEAN L29F	BATH BEDROOM CHASSIS C C & PAD DINETTE DRIVERS ELECTRICAL EXTERIOR BODY	A-23 B-03 B-07 B-19 C-07 C-09 C-17 D-01	- B-06 - B-18 - C-06 - C-08 - C-16 - C-24 - D-08					
KEY	073937-03-000 073937-01-700 102289-01-000 PART NUMBER	EA EA EA	CEILING ASM-A/C COOL ONLY, TSR - COLEMAN 6759D714 SWITCH-ROTARY SELECTOR, 3 DECK - A/C - CA20-USA892 KNOB-ROTARY SWITCH, A/C SELECTOR - 145749 SPRING-SCREW, ROOF A/C GASK®T - COLEMAN 6757-150 ROOF A/C-13500 BTU - TWO UNITS - EUROPEAN L29F	BATH BEDROOM CHASSIS C C & PAD DINETTE DRIVERS ELECTRICAL EXTERIOR BODY GALLEY	A-23 B-03 B-07 B-19 C-07 C-09 C-17 D-01 D-09	- B-06 - B-18 - C-06 - C-06 - C-16 - C-24 - D-08 - D-16					
KEY	073937-03-000 073937-01-700 102289-01-000 PART NUMBER 008356-01-000	EA EA EA U/N	CEILING ASM-A/C COOL ONLY, TSR - COLEMAN 6759D714 SWITCH-ROTARY SELECTOR, 3 DECK - A/C - CA20-USA892 KNOB-ROTARY SWITCH, A/C SELECTOR - 145749 SPRING-SCREW, ROOF A/C GASKET - COLEMAN 6757-150 ROOF A/C-13500 BTU - TWO UNITS - EUROPEAN L29F DESCRIPTION CONNECTOR-PLASTIC, 3/8" A/G	BATH BEDROOM CHASSIS C C & PAD DINETTE DRIVERS ELECTRICAL EXTERIOR BODY GALLEY HEATING & A/C	A-23 B-03 B-07 B-19 C-07 C-09 C-17 D-01 D-09 D-17	- B-06 - B-18 - C-06 - C-08 - C-16 - C-24 - D-08 - D-16 - D-20					
KEY	073937-03-000 073937-01-700 102289-01-000 PART NUMBER 008356-01-000 074983-01-000	EA EA EA UM EA EA	CEILING ASM-A/C COOL ONLY, TSR - COLEMAN 6759D714 SWITCH-ROTARY SELECTOR, 3 DECK - A/C - CA20-USA892 KNOB-ROTARY SWITCH, A/C SELECTOR - 145749 SPRING-SCREW, ROOF A/C GASKET - COLEMAN 6757-150 ROOF A/C-13500 BTU - TWO UNITS - EUROPEAN L29F DESCRIPTION CONNECTOR-PLASTIC, 3/8" A/G LABEL-A/C SELECTOR	BATH BEDROOM CHASSIS C C & PAD DINETTE DRIVERS ELECTRICAL EXTERIOR BODY GALLEY HEATING & A/C INTERIOR FINISH	A-23 B-03 B-07 B-19 C-07 C-09 C-17 D-01 D-09 D-17	- B-06 - B-18 - C-06 - C-08 - C-16 - C-24 - D-08 - D-16 - D-20 - E-01					
KEY	073937-03-000 073937-01-700 102289-01-000 PART NUMBER 008356-01-000 074983-01-000 092440-01-000	EA EA EA EA EA EA EA	CEILING ASM-A/C COOL ONLY, TSR - COLEMAN 6759D714 SWITCH-ROTARY SELECTOR, 3 DECK - A/C - CA20-USA892 KNOB-ROTARY SWITCH, A/C SELECTOR - 145749 SPRING-SCREW, ROOF A/C GASKET - COLEMAN 6757-150 ROOF A/C-13500 BTU - TWO UNITS - EUROPEAN L29F DESCRIPTION CONNECTOR-PLASTIC, 3/8" AVG LABEL-A/C SELECTOR A/C-ROOF, 13500 BTU - 220V - 50HZ - COLEMAN# 6713C750	BATH BEDROOM CHASSIS C C & PAD DINETTE DRIVERS ELECTRICAL EXTERIOR BODY GALLEY HEATING & A/C INTERIOR FINISH LABEL	A-23 B-03 B-07 B-19 C-07 C-09 C-17 D-01 D-09 D-17	- B-06 - B-18 - C-06 - C-08 - C-15 - C-24 - D-06 - D-16 - D-20 - E-01 - E-10					
KEY	073937-03-000 073937-01-700 102289-01-000 PART NUMBER 008356-01-000 074983-01-000 092440-01-000 092441-01-000	EA EA EA EA EA EA EA	CEILING ASM-A/C COOL ONLY, TSR - COLEMAN 6759D714 SWITCH-ROTARY SELECTOR, 3 DECK - A/C - CA20-USA892 KNOB-ROTARY SWITCH, A/C SELECTOR - 145749 SPRING-SCREW, ROOF A/C GASKST - COLEMAN 6757-150 ROOF A/C-13500 BTU - TWO UNITS - EUROPEAN L29F DESCRIPTION CONNECTOR-PLASTIC, 3/8" A/G LABEL-A/C SELECTOR A/C-ROOF, 13500 BTU - 220V - 50HZ - COLEMAN# 6713C750 CEILING ASM-A/C, 220V - 50HZ - COLEMAN# 6712ET16	BATH BEDROOM CHASSIS C C & PAD DINETTE DRIVERS ELECTRICAL EXTERIOR BODY GALLEY HEATING & A/C INTERIOR FINISH LABEL LP	A-23 B-03 B-07 B-19 C-07 C-09 C-17 D-01 D-09 D-17 D-21 E-02	- B-06 - B-18 - C-06 - C-08 - C-16 - C-24 - D-08 - D-16 - D-20 - E-01 - E-10 E-11					
KEY	073937-03-000 073937-01-700 102289-01-000 PART NUMBER 008356-01-000 074983-01-000 092440-01-000 092441-01-000 073937-03-000	EA EA EA UM EA EA EA EA	CEILING ASM-A/C COOL ONLY, TSR - COLEMAN 6759D714 SWITCH-ROTARY SELECTOR, 3 DECK - A/C - CA20-USA892 KNOB-ROTARY SWITCH, A/C SELECTOR - 145749 SPRING-SCREW, ROOF A/C GASK®T - COLEMAN 6757-150 ROOF A/C-13500 BTU - TWO UNITS - EUROPEAN L29F DESCRIPTION CONNECTOR-PLASTIC, 3/8" A/G LABEL-A/C SELECTOR A/C-ROOF, 13500 BTU - 220V - 50HZ - COLEMAN# 6713C750 CEILING ASM-A/C, 220V - 50HZ - COLEMAN# 6712ET16 SWITCH-ROTARY SELECTOR, 3 DECK - A/C - CA20-USA892	BATH BEDROOM CHASSIS C C & PAD DINETTE DRIVERS ELECTRICAL EXTERIOR BODY GALLEY HEATING & A/C INTERIOR FINISH LABEL LP LOUNGE	A-23 B-03 B-07 B-19 C-07 C-09 C-17 D-01 D-09 D-17 D-21 E-02	- B-06 - B-18 - C-06 - C-16 - C-24 - D-08 - D-16 - D-20 - E-01 - E-10 E-11					
KEY	073937-03-000 073937-01-700 102289-01-000 PART NUMBER 008356-01-000 074983-01-000 092440-01-000 073937-03-000 073937-01-700	EA EA EA EA EA EA EA EA	CEILING ASM-A/C COOL ONLY, TSR - COLEMAN 6759D714 SWITCH-ROTARY SELECTOR, 3 DECK - A/C - CA20-USA892 KNOB-ROTARY SWITCH, A/C SELECTOR - 145749 SPRING-SCREW, ROOF A/C GASK T - COLEMAN 6757-150 ROOF A/C-13500 BTU - TWO UNITS - EUROPEAN L29F DESCRIPTION CONNECTOR-PLASTIC, 3/8" A/G LABEL-A/C SELECTOR A/C-ROOF, 13500 BTU - 220V - 50HZ - COLEMAN# 6713C750 CEILING ASM-A/C, 220V - 50HZ - COLEMAN# 6712ET16 SWITCH-ROTARY SELECTOR, 3 DECK - A/C - CA20-USA892 KNOB-ROTARY SWITCH-A/C SEL	BATH BEDROOM CHASSIS C C & PAD DINETTE DRIVERS ELECTRICAL EXTERIOR BODY GALLEY HEATING & A/C INTERIOR FINISH LABEL LP LOUNGE SEALANTS & FASTENER	A-23 B-03 B-07 B-19 C-07 C-09 C-17 D-01 D-09 D-17 D-21 E-02	- B-06 - B-18 - C-06 - C-16 - C-24 - D-08 - D-16 - D-20 - E-01 - E-10 - E-13 - E-13					
KEY	073937-03-000 073937-01-700 102289-01-000 PART NUMBER 008356-01-000 074983-01-000 092440-01-000 073937-03-000 073937-01-700 008311-01-000	EA EA EA EA EA EA EA	CEILING ASM-A/C COOL ONLY, TSR - COLEMAN 6759D714 SWITCH-ROTARY SELECTOR, 3 DECK - A/C - CA20-USA892 KNOB-ROTARY SWITCH, A/C SELECTOR - 145749 SPRING-SCREW, ROOF A/C GASKET - COLEMAN 6757-150 ROOF A/C-13500 BTU - TWO UNITS - EUROPEAN L29F DESCRIPTION CONNECTOR-PLASTIC, 3/8" AVG LABEL-A/C SELECTOR A/C-ROOF, 13500 BTU - 220V - 50HZ - COLEMAN# 6713C750 CEILING ASM-A/C, 220V - 50HZ - COLEMAN# 6712ET16 SWITCH-ROTARY SELECTOR, 3 DECK - A/C - CA20-USA892 KNOB-ROTARY SWITCH-A/C SEL CONNECTOR-WIRE NUT, INSULATED - RED	BATH BEDROOM CHASSIS C C & PAD DINETTE DRIVERS ELECTRICAL EXTERIOR BODY GALLEY HEATING & A/C INTERIOR FINISH LABEL LP LOUNGE SEALANTS & FASTENER WATER & SEWAGE	A-23 B-03 B-07 B-19 C-07 C-09 C-17 D-01 D-09 D-17 D-21 E-02	- B-06 - B-18 - C-06 - C-16 - C-24 - D-08 - D-16 - D-20 - E-01 - E-10 E-11					
KEY	073937-03-000 073937-01-700 102289-01-000 PART NUMBER 008356-01-000 074983-01-000 092440-01-000 092441-01-000 073937-03-000 073937-01-700 008311-01-000	EA EA EA EA EA EA EA EA EA EA	CEILING ASM-AC COOL ONLY, TSR - COLEMAN 6759D714 SWITCH-ROTARY SELECTOR, 3 DECK - AC - CA20-USA892 KNOB-ROTARY SWITCH, AC SELECTOR - 145749 SPRING-SCREW, ROOF AC GASKET - COLEMAN 6757-150 ROOF AC-13500 BTU - TWO UNITS - EUROPEAN L29F DESCRIPTION CONNECTOR-PLASTIC, 3/8" AVG LABEL-AC SELECTOR AC-ROOF, 13500 BTU - 220V - 50HZ - COLEMAN# 6713C750 CEILING ASM-AC, 220V - 50HZ - COLEMAN# 6712ET16 SWITCH-ROTARY SELECTOR, 3 DECK - AC - CA20-USA892 KNOB-ROTARY SWITCH-AC SEL CONNECTOR-WIRE NUT, INSULATED - RED TERMINAL-RING, 12/10 WIRE - #10 STUD FIT	BATH BEDROOM CHASSIS C C & PAD DINETTE DRIVERS ELECTRICAL EXTERIOR BODY GALLEY HEATING & A/C INTERIOR FINISH LABEL LP LOUNGE SEALANTS & FASTENER WATER & SEWAGE WINDOW, VENT AND	A-23 B-03 B-07 B-19 C-07 C-09 C-17 D-01 D-09 D-17 D-21 E-02 E-12 E-14	- B-06 - B-18 - C-06 - C-08 - C-16 - D-08 - D-16 - D-20 - E-01 - E-10 - E-13 - E-13 - E-21					
KEY	073937-03-000 073937-01-700 102289-01-000 PART NUMBER 008356-01-000 074983-01-000 092440-01-000 092441-01-000 073937-03-000 073937-01-700 008311-01-000 008328-01-000	EA EA EA EA EA EA EA EA	CEILING ASM-A/C COOL ONLY, TSR - COLEMAN 6759D714 SWITCH-ROTARY SELECTOR, 3 DECK - A/C - CA20-USA892 KNOB-ROTARY SWITCH, A/C SELECTOR - 145749 SPRING-SCREW, ROOF A/C GASKET - COLEMAN 6757-150 ROOF A/C-13500 BTU - TWO UNITS - EUROPEAN L29F DEBCRIPTION CONNECTOR-PLASTIC, 3/8" A/G LABEL-A/C SELECTOR A/C-ROOF, 13500 BTU - 220V - 50HZ - COLEMAN# 6713C750 CEILING ASM-A/C, 220V - 50HZ - COLEMAN# 6712ET16 SWITCH-ROTARY SELECTOR, 3 DECK - A/C - CA20-USA892 KNOB-ROTARY SWITCH-A/C SEL CONNECTOR-WIRE NUT, INSULATED - RED TERMINAL-RING, 12/10 WIRE - #10 STUD FIT SCREW, 10-12 X .75 PPH - DARK BROWN	BATH BEDROOM CHASSIS C C & PAD DINETTE DRIVERS ELECTRICAL EXTERIOR BODY GALLEY HEATING & A/C INTERIOR FINISH LABEL LP LOUNGE SEALANTS & FASTENER WATER & SEWAGE	A-23 B-03 B-07 B-19 C-07 C-09 C-17 D-01 D-09 D-17 D-21 E-02 E-12 E-14	- B-06 - B-18 - C-06 - C-16 - C-24 - D-08 - D-16 - D-20 - E-01 - E-10 - E-13 - E-13					
KEY	073937-03-000 073937-01-700 102289-01-000 PART NUMBER 008356-01-000 074983-01-000 092440-01-000 092441-01-000 073937-03-000 073937-01-700 008328-01-000 000G67-10-12P 009439-07-000	EA EA EA EA EA EA EA EA	CEILING ASM-A/C COOL ONLY, TSR - COLEMAN 6759D714 SWTCH-ROTARY SELECTOR, 3 DECK - A/C - CA20-USA892 KNOB-ROTARY SWITCH, A/C SELECTOR - 145749 SPRING-SCREW, ROOF A/C GASKET - COLEMAN 6757-150 ROOF A/C-13500 BTU - TWO UNITS - EUROPEAN L29F DEBCRIPTION CONNECTOR-PLASTIC, 3/8" AVG LABEL-A/C SELECTOR A/C-ROOF, 13500 BTU - 220V - 50HZ - COLEMAN# 6713C750 CEILING ASM-A/C, 220V - 50HZ - COLEMAN# 6712ET16 SWITCH-ROTARY SELECTOR, 3 DECK - A/C - CA20-USA892 KNOB-ROTARY SWITCH-A/C SEL CONNECTOR-WIRE NUT, INSULATED - RED TERMINAL-RING, 12/10 WIRE - #10 STUD FIT SCREW, 10-12 X .75 PPH - DARK BROWN SCREW, 8-32 X 1 1/4 PGH - BLACK	BATH BEDROOM CHASSIS C C & PAD DINETTE DRIVERS ELECTRICAL EXTERIOR BODY GALLEY HEATING & A/C INTERIOR FINISH LABEL LP LOUNGE SEALANTS & FASTENER WATER & SEWAGE WINDOW, VENT AND	A-23 B-03 B-07 B-19 C-07 C-09 C-17 D-01 D-09 D-17 D-21 E-02 E-12 E-14	- B-06 - B-18 - C-06 - C-08 - C-16 - D-08 - D-16 - D-20 - E-01 - E-10 - E-13 - E-13 - E-21					
KEY	073937-03-000 073937-01-700 102289-01-000 PART NUMBER 008356-01-000 074983-01-000 092440-01-000 092441-01-000 073937-03-000 073937-01-700 008311-01-000 008328-01-000	EA EA EA EA EA EA EA EA EA	CEILING ASM-A/C COOL ONLY, TSR - COLEMAN 6759D714 SWITCH-ROTARY SELECTOR, 3 DECK - A/C - CA20-USA892 KNOB-ROTARY SWITCH, A/C SELECTOR - 145749 SPRING-SCREW, ROOF A/C GASKET - COLEMAN 6757-150 ROOF A/C-13500 BTU - TWO UNITS - EUROPEAN L29F DEBCRIPTION CONNECTOR-PLASTIC, 3/8" A/G LABEL-A/C SELECTOR A/C-ROOF, 13500 BTU - 220V - 50HZ - COLEMAN# 6713C750 CEILING ASM-A/C, 220V - 50HZ - COLEMAN# 6712ET16 SWITCH-ROTARY SELECTOR, 3 DECK - A/C - CA20-USA892 KNOB-ROTARY SWITCH-A/C SEL CONNECTOR-WIRE NUT, INSULATED - RED TERMINAL-RING, 12/10 WIRE - #10 STUD FIT SCREW, 10-12 X .75 PPH - DARK BROWN	BATH BEDROOM CHASSIS C C & PAD DINETTE DRIVERS ELECTRICAL EXTERIOR BODY GALLEY HEATING & A/C INTERIOR FINISH LABEL LP LOUNGE SEALANTS & FASTENER WATER & SEWAGE WINDOW, VENT AND	A-23 B-03 B-07 B-19 C-07 C-09 C-17 D-01 D-09 D-17 D-21 E-02 E-12 E-14	- B-06 - B-18 - C-06 - C-08 - C-16 - D-08 - D-16 - D-20 - E-01 - E-10 - E-13 - E-13 - E-21					

INTERIOR FINISH GROUP ASSIST HANDLE & ENTRY DOOR STRIKE COVER

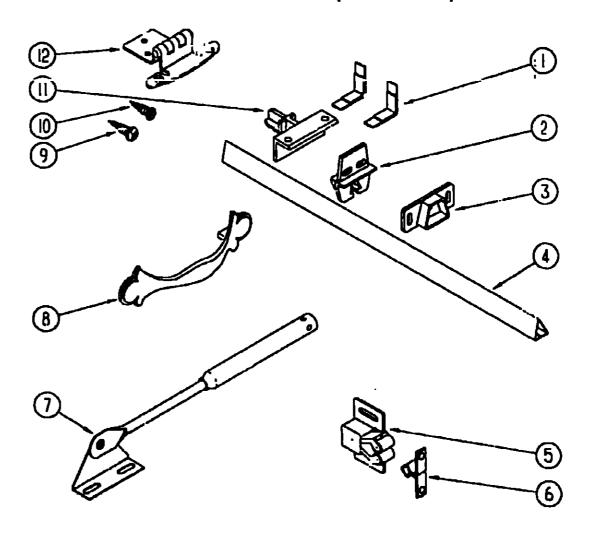
INTERIOR FINISH GROUP (CONTINUED) CABINET AND WALL MOLDINGS AND TRIMS

		1151 555 5615 FEB. 1		UPU PIDE		Acristica			
	PART NUMBER 077461-03-000	U/M DESCRIPTION EA COVER-STRIKE, ENTRY DOOR - 6.5' X 2.5' - 1	PI ASTIC . NEE WHITE	KEY PART NUMBER		SCRIPTION DUDING-WOOD, TABLE LEG - RAMBLING OAK	4544 17444		
		EA BRACKET-MOUNTING, ASSIST HANDLE	LEV2110 - OLL MULLE	092707-01-03A 100819-01-02A		DLDING-WOOD, TABLE LEG - HAMBLING OAK DLDING-VINYL WRAPPED, L-SHAPED - 1.5° X 1.5° X 7° - OAK	1991 ITASC	A	
	000C15-07-16B	EA BOLT-CARRIAGE, ASSIST HANDLE - 7/16" - 1	4 Y 1'7N	100019-01-027	EV Mr	FROM: 09-17-90 THRU: 99-99-99	TABLE OF CONT	TENTS	5
	000D20-07-00B	EA NUT-ACORN - ASSIST HANDLE - 7/16' X 14 Z		009767-12-000	FT MO	DI.DING-SIDEWALL TO CEILING/CABINET - WELTING - OFF WHITE			
	053552-02-AA8	EA HANDLE-ASSIST, INTERIOR - ENTRY DOOR		009812-25-000	-	OLDING-CORNER, OUTSIDE • .5" - PLASTIC - PECAN)-A - 1C	
	061604-01-000	EA SLIDE-BOLT, ANTIQUE BRASS		042357-15-000		DLDING-CORNER, RADIUS - 1.5" X 7" - PL/:STIC - WOODGRAIN	ABBREVIATIONS	A-C	
	093213-01-000	EA CATCH-ROLLER, NYLON PLASTIC - W/SPRIN	IG - WHITE	081521-02-007	EA MO	DUNT-METAL MOLDING, FOR RADIUS CORNER MOLDING - 12.5' EA	ALPHABETICAL INDEX A-0		
	009059-01-000	EA HINGE-DOOR 2"X 1.4" - BRASS		081294-02-000	_	DLDING-SHELF, NOTCHED WOOD - 8' LONG		07 - F-1	
			FROM: 00-00-00 THRU: 09-23-90	100041-04-000		OLDING-VINYL WRAPPED, .7" X 3.5" X 72" - RAMBLING OAK	IFN36RA F-2	23 - L-C	04
	009059-02-000	EA HINGE-2 IN-BRASS	FROM 60 00 00 TURN 00 00 00	080176-04-000	EA C	AP-CORNER, RADIUS - TOP - BROWN			
	102920-01-01A	EA HINGE-SPRING LOADED	FROM: 00-00-00 THRU: 09-23-90	000010 00 000	TA 14	FROM: 03-00-00 THRU: 06-25-90			
	105350-01-01W	EA HINGE-SPHING LOADED	FROM: 09-24-90 THRU: 99-99-99	009812-22-000 076325-30-000		OLDING-CORNER, OUTSIDE5" • PLASTIC - BROWN OLDING-EDGE BAND, 1 5/16" • RANDOM OFF WHITE			
	101430-01-01A	EA HINGE-2 IN-BRASS ,.060 IN	1110M. 03-21-30 11 10, 33-33-33	076325-30-000	ואו ויז	FROM: 00-00-00 THRU: 05-27-90			
	101-00-01-01K	EN THROCE IN SHADE LASS IN	FROM: 09-24-90 THRU: 99-99-99	076325-28-000	FT M	OLDING-EDGE BAND, 1 5/16" - SOLID OFF WHITE			
	093168-01-01A	EA TRIM-DOOR, BATH - 75.4" - HINGE SIDE - ME		0,0023 20 000		FROM: 05-28-90 THRU: 99-99-99			
			FROM: 00-00-00 THRU: 09-23-90	022992-11-000	FT M	OLDING-REVERSE COVE, T-SHAPED - VINYL - IVORY			
	093168-03-01A	EA TRIM-DOOR, BATH, 1904, TAN		083620-06-000	FT T-	MOLDING, END CAP EDGE - 3/4" - BIRCH			
		_	FROM: 09-24-90 THRU: 99-99-99			FROM: 00-00-00 THRU: 01-06-91			
	094485-01-01A	EA KNOB-DOOR, POLISHED BRASS		683620-07-000	FT T	MOLDING, END CAP EDGE - 3/4" - OAK			
	400755 04 044	EA WIOR 040040E	FROM: 00-00-00 THRU: 09-23-50			FROM: 01-07-91 THRU: 99-99-99			
	102755-01-01A	EA KNOB-PASSAGE	FROM. 0(1-24-90 Th:RU: 99-99-99	070504-01-000	_	RIM-PLASTIC U-CHANNEL, 1/16* - LIGHT BROWN			
	093586-04-000	EA STRIKE-SPRING STEEL	LUCIV. 0(1-54-90 10'40) 48-88-88	070504-19-000	רו ט	CHANNEL-PLASTIC, .815" WIDE - BROWN - INC OF 8' FROM: 00-00-00 THRU: 11-11-91			
	093300-04-000	ER STRIKE-STRINGSTELL		009778-12-000	ET 11	CHANNEL, 1' WIDE - PLASTIC - BROWN			
		. WALL CLOCK		003770-12-000	,, ,	FROM: 11-12-90 THRU: 99 99-99			
				094791-01-B29	EA T	RIM-CABINET TO BACKWALL COUNTERTOP - 1.5" X 4.25" - WOOD			
KEY	PART NUMBER	U/M DESCRIPTION				ASSENGER SIDE			
	100793-01-01A	EA CLOCK-WALL, OVAL -GOLDENAIRE;545121		094791-02-B29		RIM-CABINET TO BACKWALL COUNTERTOP - 1.5' X 4.25' - WOOD			
	101333-01-000	EA BACKPLATE-CLOCK, IN WALL SHIELD FOR (CLOCK			RIVER SIDE	4004 ICN26DO	INIDEY	,
		FLOOR COVERINGS & COMPONEN	7 0	076699-01-016	EA L	JMBER7" X 1.4" X 70.8", W/7 DEGREE BEVEL ON 1 FACE	1991 ICN36RQ	INDEV	•
		PLOON COVERINGS & COMPONER	19			BATT STRIPS	FLOOR PLAN	A-07 -	. 4.00
KEY	PART NUMBER	U/M DESCRIPTION				·	ACCESSORIES	A-09 -	
	093486-01-000	SY CARPET-COMPARTMENT, 54° WIDE - DARK	GRAY	KEY PART NUMBER	R U/M D	ESCRIPTION	BATH	A-23 -	
	096060-15-000	SY CARPET-12' ROLL, B29 - RANCH MINK - INC		086229-01-000		ETAINER-BATTEN, CEILING75' WIDE - 7.6' EA	DEDROOM	B-03 -	
	096060-18-000	SY CARPET-12 ROLL, B30 - SILVER FOX - INC!	REMENTS OF 4 SY	086229-04 000		ATTEN-CEILING, 1" WIDE - IVORY - 7.6" EA	CHASSIS	B-07 -	- B-18
	096060-20-000	SY CARPET-12 ROLL - B31 - HEATHER SHEDE	- INCREMENTS OF 4 SY	069733-70-000		ATT STRIP-WOODGRAIN, 8' EA - REGAL OAK	C C & PAD	B-19 -	
	075233-01-000	SY PAD-CARPET, 3/8' X 6' ROLL		085284-03-000		ATT STRIP-WOODGRAIN, ADHESIVE BACKED - REGAL OAK	DINETTE	C-07 ·	
	047034-02-000	SF PLASTIC-CARPET, 4'WIDE - CLEAR POLY		085284-41-000		ATT STRIP-DECORATIVE, W/BLOSSOMS - ADHESIVE BACKED	DRIVERS	C-09 -	
	100659-01-B25 085746-01-000	EA TRIM-FLOOR, 72" X 1" X 1/2" - WOOD FT TRIM-J, CARPET - 1.2" X .5" ANGLE - 10" LO	NO DUC BEIOE	088263-55-000		ATT STRIP-BATH PANELING, 8' EA	ELECTRICAL	C-17 -	
	076314-02-000	FT TAPE-CARPE I SEAM, HEAT BONCED	MG · PAC · DEIGE	088263-54-000 085284-42-000		ATT STRIP-DECORATIVE, MAIN - B' EA ATT STRIP-DECORATIVE, MAIN - ADHESIVE BACK	EXTERIOR BODY GALLEY	D-01 -	
	01031702000	TI TACE-ONDER DEAM, DEAT BOILED		069733-78-000		ATT STRIP-WOODGRAIN, 8' EA - RAMBLING OAK	HEATING & NC	D-17 -	
		FLOOR MATS		085284-32-000		ATT STRIP-WOODGRAIN, ADHESIVE BACK - RAMBLING OAK	INTERIOR FINISH	D-21 -	
		- 4-011			• • •		LABEL	E-02 -	
KEY	PART NUMBER	U/M DESCRIPTION					LP		- E-11
	081075-02-000	EA MAT-FLOOR, ENTRANCE					LOUNGE	E-12	
	081201-02-000	EA MAT-FLOOR, FRONT - DRIVER					SEALANTS & FASTENERS		
	081202-02-000	EA MAT-FLOOR, FRONT - PASSENGER					WATER & SEWAGE	E-17	- E-21
							WINDOW, VENT AND	-	
							- VICUIOR ROOD		ביני ב
		•					EXTERIOR DOOR	E-22	. L.22

INTERIOR FINISH GROUP (CONTINUED) CABINET HARDWARE

KEY	PART NUMBER	U/M	DESCRIPTION
	016604-01-000	EA	BRACE-CABINET, ANGLED METAL - 2.5"
	055740-01-000	EΛ	BRACE-CABINET CORNER, PLASTIC
	023320-01-000	EA	PAD-FELT, 3/8" DIAMETER - BROWN
	092082-02-01A	EA	MOUNT-OVERHEAD CABINET, 6.2" X 68.9" - METAL - BEIGE
	098979-01-000	EΛ	CLIP-ADJUSTABLE SHELF
	098980-02-000	EA	PILASTER-ADJUSTABLE SHELF, 12" LONG
	083125-03-000	EA	BRACE-COUCH, TAN
	072369-19-000	EA	MESH-EXPANDED, 15,5' X 6.5' - BRONZE
	100707-01-000	EA	SPACER
	100522-01-01A	EA	BRACKET-CABINET, TV - OFF WHITE
	100710-01-01A	EA	LOCK-TWIST TYPE
	100711-01-01A	EA	HINGE-DOOR, GLASS
	101272-01-000	EA	CATCH-GLASS DOOR
	101766-01-000	EA	PIN-SUPPORT, GLASS DOOR
	089076-03-000	EA	H-CHANNEL, BED SUPPORT - 1.96" X 72.7" - BEIGE
	057205-04-000		SUPPORT-BED, 20" - METAL - BEIGE
	091261-01-000	FT	
	089025-01-000		SUPPORT-SPRING, TO BED
	089024-01-000		SUPPORT-SPRING, TO FLOOR
	057460-02-000	EA	STUD-BALL, GAS SPRING - 10MM - 5/16" - 18
	057460-03-000		CLIP-SAFETY, WIREFORM TYPE - GAS SPRING
	057460-04-000		SPRING-GAS
	088199-02-Y12		HINGE-BED, TOP LIFT - METAL - BEIGE
	077252-01-000		PIN-HINGE
	057534-01-000		TIEBACK-CURTAIN, 6" - PLASTIC - CLEAR
	M97191-01-000		HANDLE-DOOR, TAMBOUR
	097141-02-700		TRACK-SPIRAL, TAMBOUR DOOR - DR. & PASS. SIDE - 24" LONG
	084466-06-000	EA	SLIDE-COMPLETE, 12°

INTERIOR FINISH GROUP (CONTINUED)



1991 ITASCA TABLE OF CONTENTS

INTRODUCTION A-01 - A-02
ABBREVIATIONS A-03
ALPHABETICAL INDEX A-04 - A-06
ICN36RQ A-07 - F-22
IFN36RA F-23 - L-04

CABINET HARDWARE

KEY	PART NUMBER	UA	DESCRIPTION
. 1	037688-02-000		L-CORNER GUIDE (DRAWERS)
· 2	037688-03-000		GLIDE-CENTER, DRAWER
3	037688-05-000		BRACKET-RAIL MOUNTING, REAR
4	037688-01-000		RAIL-V GUIDE, DRAWER
•	102827-02-009		BRACKET-ROLLER, DRAWER - REAR
•	102827-03-000		ROLLER-DRAWER, 1 PAIR - NYLON
•	102827-04-000		BRACKET-MOUNTING, DRAWER - REAR
•	102827-05-000		TRACK-DRAWER, 22.6' LONG
5	003586-03-000		CATCH-SPRING, ROLLER
			• • • •
6	093586-04-000		STRIKE-SPRING STEEL
7	074493-02-000		SUPPORT-OVERHEAD DOOR, SPRUNG
₽	100273-01-000	EΑ	PULL-CABINET, ANTIQUE BRASS
Ú	000G13-06-10G	EΑ	SCREW-6-20 X 5/8 PFH, ANTIQUE BRASS
10	000G11-08-12B	EΑ	SCREW 8 - 18 X 3/4 PPH - ZINC
11	037688-04-000	EΑ	BRACKET-RAIL MOUNTING, FRONT
12	059777-02-000		HINGE-CABINET DOOR, BURNISHED BRASS
•	THESE PARTS W		JSED FROM 01-07-91 ON.

A-07	- A-08
A-09	- A-22
A-23	- B-02
B-03	- B:08
B-07	- B-18
B-19	- C-06
C-07	- C-08
C-09	- C-16
C-17	- C-24
D-01	- D-08
D-09	- D-1G
D-17	D 20
D-21	• E-01
E-02	- E-10
	E-11
E-12	- E-13
E-14	- E-16
E-17	· E 21
E-22	- F-22
	A-09 A-23 B-03 B-07 B-19 C-07 C-09 C-17 D-01 D-09 D-17 D-21 E-02 E-14 E-17

INTERIOR FINISH GROUP (CONTINUED)

			PANELING AND LAMINATES
(EY	PART NUMBER	U/M	DESCRIPTION
	093743-01-02A	SF	PLASTIC-ARS, 11.5" WIDE - OFF WHITE
			FAON 07-09-90 THRU: 59-99-99
	074498-38-000	SF	LAMINATE-FLASTIC, 5' X 8' - RANE OM OFF WHITE - INCREMENTS OF 40 SF
	074497-17-000		PANELING-WOODGRAIN, 4' X 8' - INCREMENTS OF 32 SF
	068272-75-000		PANELING DECORATIVE, W/BLOSSOMS - 4' X 7' - INC. OF 28 SF
	C-66272-76-000	SF	PANELING-DECORATIVE, PLAIN - 4' X 7' - INC OF 28 SF
	076773-07-000		PANELING-WOODGRAIN, 2 SIDED - 4' X 8' - INCREMENTS OF 32SF
	000621-01-000	SF	VENEER-FLAT LUANA, 4" X 8" - INCREMENTS OF 32 SF
	057882-04-000	SF	TAMB DUR-DOOR, 4' X 8' SHEET
	089297-01-000	35	PLYWOOD-LUAN, OVERLAY GRADE - 4" X B" - INC OF 32 SF
	083618-02-000	SF	PLYWOOD-OAK, FINISHED ON 1 SIDE - 3/16" - 4" X B"-INC 28S
	000885-34-000	SI:	PARTICLE BOARD 3/8 X 49' X 97', 1 SIDE VINYL WOODGRAIN
			INCHEMENTS OF 33 SF
	000885-46-000	SF	PARTICLE BOARD-3/8 X 48" X 96", 1 SIDE VINYL WOODGRAIN
			INCREMENTS OF 32 SF
	000815-48-000	SF	PARTICLE BOARD-VINYL COVERED, 2 SIDED - 75" X 5" X 8" WOODGRAIN
			HIRROR
KEY	PART NUMBER	U/M	DESCRIPTION
	093446-03-Y15	EA	MIRROR-WOOD FRAMED
	058331-32-000	EA	MIRROR-GLASS, SAFETY 346MM X 702MM
			DRAWER AND SLIDES
KEY	PART NUMBER	U/N	DESCRIPTION
	084466-06-000	ΕA	SUDE-COMPLETE, 12"

C84466-06-0C0	EΑ	SLIDE-COMPLETE, 12"
084466-02-000	EΑ	SLIDE-DRAWER, FRONT
084466-03-000	E۸	SLIDE-DRAWER, REAR
084466-04-000	EA	SLIDE-CABINET, FRONT
084469-05-000	E.A	SLIDE-CABINET, REAR
037688-03-000	EA	GLIDE-CENTER, DRAWER
037688-01-000	FT	RAIL-V GUIDE, DRAWER
037688-04-000	EA	
037688-05-000	EA	BRACKET RAIL MOUNTING, REAF
102827-02-000	ĒA	BRACKET-ROLLER, DRAWER - REAR
102827-03-000	EA	ROLLERS-DRAWER - NYLON - PAIR
102827-04-000	EA	BRACKET-DRAWER, REAS
102827-05-000	EA	·
	4	,,,,,,,,,,,,,,,,,,,,,,,,,,,,,,,,,,,,,,,

LABEL GROUP

CALIFORNIA CHASSIS (OPT 37P)

	PART NUMBER 098641-01-000 074559-01-000	EA	DESCRIPTION LABEL-FUEL, UNLEADED DECAL-LOGO, LPG - RED - (CALIF CODE)	1991 ITA?C TABLE OF CON		'S
	091243-01-000		LABEL-NC COVER. CEILING			
	093236-05-000		LABEL-CIRCUIT BREAKER, MAIN	INTRODUCTION A-G) · /	A-02
	006195-01-000		LABEL-ELECTRICAL TEST	ABBREVIATIONS	1	CO-A
	006196-01-000		LABEL-GAS TEST	ALPHABETICAL INDEX A-0	14 - 1	A-06
	006197-01-000		LABEL-WATER TEST	ICN36P.Q A-0)7 · 1	F-22
	050225-01-000		LABEL-WARNING, STOVE VENT - US	IFN36RA F-2	23 · [L-04
	061606-01-000		LABEL-OVERLAY, VEHICLE CERTIFICATION - ADHESIVE BACKED			
	036259-01-000		LABEL-SAFETY CHECK LIST SUNVISOR			
	098641-01-000		LABEL-FUEL, UNLEADED - DASH			
	099689-01-000		LABEL - WARNING, CANCER/TOXICITY			
			CANADIAN EXPORT			
KEY	PART NUMBER		DESCRIPTION			
	006049-02-000		TAG-GAS REFUEL WARNING, CANADIAN			
	006019-01-000		TAG-RVI APPROVED, PLASTIC			
	006040-01-000		TAG-GAS REFUELING WARNING			
	006062-01-000		TAG-ELECTRIC 110V CONNECTION			
	091243-01-000	_	LABEL-A/C COVER - CANADIAN EXPORT			
	091224-02-000		LABEL-TRAILER LIGHTING			
	090342-01-000		LABEL-VAPOR RELIEF			
	087207-02-000		LABEL-FUEL CAP REMOVAL			
	087207-05-000		LABEL-FUEL CAP REMOVAL			
	077510-01-000		LABEL-GENERATOR PREP			
	075221-03-000		LABEL-TRAILER HITCH			
	075220-01-000		LABEL-WARNING, EXTERIOR LOAD			
	062043-01-000		LABEL-FUEL, UNLEADED	1991 ICN36RQ	HINE	Y
	061417-01-000		LABEL-FUEL	1331 101100114	1, 10L	.^
	054531-01-000		LABEL-LP GAS ONLY	ELOOD OLAN	4 07	
	006169-01-000		LABEL-WASTE WATER LAREL-SEWAGE	FLOOR PLAN	_	- A-08
	00010701000	C &		ACCECCODICC	4 56	A 00
	006187-01-000			ACCESSORIES		
	093236-05-000	EA	LABEL-CIRCUIT BREAKER, MAIN	BATH	A-23	- B-02
	093236-05-000 006135-01-000	EA EA	LABEL-CIRCUIT BREAKER, MAIN LABEL-ELECTRICAL TEST	BATH BEDROOM	A-23 B-03	- B-02 - B-06
	093236-05-000 006135-01-000 006196-01-000	EA EA	LABEL-CIRCUIT BREAKER, MAIN LABEL-ELECTRICAL TEST LABEL-GAS TEST	BATH BEDROOM CHASSIS	A-23 B-03 B-07	- B-02 - B-06 - B-18
	093236-05-000 006135-01-000 006196-01-000 006197-01-000	EA EA EA	LABEL-CIRCUIT BREAKER, MAIN LABEL-ELECTRICAL TEST LABEL-GAS TEST LABEL-WATER TEST	BATH BEDROOM CHASSIS C C & PAD	A-23 B-03 B-07 B-19	- B-02 - B-06 - B-18 - C-06
	093236-05-000 006195-01-000 006196-01-000 006197-01-000 050225-01-000	EA EA EA EA	LABEL-CIRCUIT BREAKER, MAIN LABEL-ELECTRICAL TEST LABEL-GAS TEST LABEL-WATER TEST LABEL-WARNING, STOVE VENT - US	BATH BEDROOM CHASSIS C C & PAD DINETTE	A-23 B-03 B-07 B-19 C-07	- B-02 - B-06 - B-18 - C-06 - C-08
	093236-05-000 006195-01-000 006196-01-000 006197-01-000 050225-01-000 056259-01-000	EA EA EA EA EA	LABEL-CIRCUIT BREAKER, MAIN LABEL-ELECTRICAL TEST LABEL-GAS TEST LABEL-WATER TEST LABEL-WARNING, STOVE VENT - US LABEL-SAFETY CHECK LIST	BATH BEDROOM CHASSIS C C & PAD DINETTE DRIVERS	A-23 B-03 B-07 B-19 C-07 C-09	- B-02 - B-06 - B-18 - C-06 - C-08
	093236-05-000 006195-01-000 006196-01-000 006197-01-000 050225-01-000 056259-01-000 061606-01-000	EA EA EA EA EA	LABEL-CIRCUIT BREAKER, MAIN LABEL-ELECTRICAL TEST LABEL-GAS TEST LABEL-WATER TEST LABEL-WARNING, STOVE VENT - US LABEL-SAFETY CHECK LIST LABEL-OVERLAY, VEHICLE CERTIFICATION - ACHESIVE BACK	BATH BEDROOM CHASSIS C C & PAD DINETTE DRIVERS ELECTRICAL	A-23 B-03 B-07 B-19 C-07 C-09 C-17	- B-02 - B-06 - B-18 - C-06 - C-08 - C-16
	093236-05-000 006195-01-000 006196-01-000 006197-01-000 050225-01-000 056259-01-000 061606-01-000	EA EA EA EA EA EA	LABEL-CIRCUIT BREAKER, MAIN LABEL-ELECTRICAL TEST LABEL-GAS TEST LABEL-WATER TEST LABEL-WARNING, STOVE VENT - US LABEL-SAFETY CHECK LIST LABEL-OVERLAY, VEHICLE CERTIFICATION - ACHESIVE BACK LABEL-EXIT, 'ESCAPE WINDOW'	BATH BEDROOM CHASSIS C C & PAD DINETTE DRIVERS ELECTRICAL EXTERIOR BODY	A-23 B-03 B-07 B-19 C-07 C-09 C-17 D-01	- B-02 - B-06 - B-18 - C-06 - C-08 - C-16 - C-24 - D-08
	093236-05-000 006135-01-000 006196-01-000 006197-01-000 050225-01-000 056259-01-000 061606-01-000 006199-01-000 047731-01-000	EA EA EA EA EA EA	LABEL-CIRCUIT BREAKER, MAIN LABEL-ELECTRICAL TEST LABEL-GAS TEST LABEL-WATER TEST LABEL-WARNING, STOVE VENT - US LABEL-SAFETY CHECK LIST LABEL-OVERLAY, VEHICLE CERTIFICATION - ACHESIVE BACK LABEL-EXIT, "ESCAPE WINDOW" LABEL-EMERGENCY EXIT	BATH BEDROOM CHASSIS C C & PAD DINETTE DRIVERS ELECTRICAL EXTERIOR BODY GALLEY	A-23 B-03 B-07 B-19 C-07 C-09 C-17 D-01 D-09	- B-02 - B-06 - B-18 - C-06 - C-16 - C-24 - D-08 - D-16
	093236-05-000 006135-01-000 006196-01-000 050197-01-000 050225-01-000 056259-01-000 061606-01-000 047731-01-000 050222-01-000	EA EA EA EA EA EA	LABEL-CIRCUIT BREAKER, MAIN LABEL-ELECTRICAL TEST LABEL-WATER TEST LABEL-WARNING, STOVE VENT - US LABEL-SAFETY CHECK LIST LABEL-OVERLAY, VEHICLE CERTIFICATION - ACHESIVE BACK LABEL-EXIT, "ESCAPE WINDOW" LABEL-EMERGENCY EXIT LABEL - STOVE VENT	BATH BEDROOM CHASSIS C C & PAD DINETTE DRIVERS ELECTRICAL EXTERIOR BODY GALLEY HEATING & AVC	A-23 B-03 B-07 B-19 C-07 C-09 C-17 D-01 D-09 D-17	- B-02 - B-06 - B-18 - C-06 - C-16 - C-24 - D-08 - D-16
	093236-05-000 006195-01-000 006197-01-000 050225-01-000 056259-01-000 061606-01-000 047731-01-000 050222-01-000 00604-02-000	EAAAAEA EAAAA EAAAA	LABEL-CIRCUIT BREAKER, MAIN LABEL-ELECTRICAL TEST LABEL-WATER TEST LABEL-WARNING, STOVE VENT - US LABEL-SAFETY CHECK LIST LABEL-OVERLAY, VEHICLE CERTIFICATION - ACHESIVE BACK LABEL-EXIT, 'ESCAPE WINDOW' LABEL-EMERGENCY EXIT LABEL - STOVE VENT LABEL - SEAT-WIO SEAT BELT	BATH BEDROOM CHASSIS C C & PAD DINETTE DRIVERS ELECTRICAL EXTERIOR BODY GALLEY HEATING & A/C INTERIOR FINISH	A-23 B-03 B-07 B-19 C-07 C-09 C-17 D-01 D-09 D-17 D-21	- B-02 - B-06 - B-18 - C-06 - C-16 - C-24 - D-08 - D-16 - D-20 - E-01
	093236-05-000 006135-01-000 006196-01-000 050197-01-000 050225-01-000 056259-01-000 061606-01-000 047731-01-000 050222-01-000	EAAAAEA EAAAA EAAAA	LABEL-CIRCUIT BREAKER, MAIN LABEL-ELECTRICAL TEST LABEL-WATER TEST LABEL-WARNING, STOVE VENT - US LABEL-SAFETY CHECK LIST LABEL-OVERLAY, VEHICLE CERTIFICATION - ACHESIVE BACK LABEL-EXIT, "ESCAPE WINDOW" LABEL-EMERGENCY EXIT LABEL - STOVE VENT	BATH BEDROOM CHASSIS C C & PAD DINETTE DRIVERS ELECTRICAL EXTERIOR BODY GALLEY HEATING & A/C INTERIOR FINISH LABEL	A-23 B-03 B-07 B-19 C-07 C-09 C-17 D-01 D-09 D-17 D-21	- B-02 - B-06 - B-18 - C-06 - C-16 - C-24 - D-20 - D-20 - E-01 - E-10
	093236-05-000 006195-01-000 006197-01-000 050225-01-000 056259-01-000 061606-01-000 047731-01-000 050222-01-000 00604-02-000	EAAAAEA EAAAA EAAAA	LABEL-CIRCUIT BREAKER, MAIN LABEL-ELECTRICAL TEST LABEL-WATER TEST LABEL-WARNING, STOVE VENT - US LABEL-SAFETY CHECK LIST LABEL-OVERLAY, VEHICLE CERTIFICATION - ACHESIVE BACK LABEL-EXIT, 'ESCAPE WINDOW' LABEL-EMERGENCY EXIT LABEL - STOVE VENT LABEL - SEAT-WIO SEAT BELT	BATH BEDROOM CHASSIS C C & PAD DINETTE DRIVERS ELECTRICAL EXTERIOR BODY GALLEY HEATING & A/C INTERIOR FINISH LABEL LP LOUNGE	A-23 B-03 B-07 B-19 C-07 C-09 C-17 D-01 D-09 D-17 D-21 E-02	- B-02 - B-06 - B-18 - C-06 - C-16 - C-24 - D-08 - D-16 - D-20 - E-01 - E-11
	093236-05-000 006195-01-000 006197-01-000 050225-01-000 056259-01-000 061606-01-000 047731-01-000 050222-01-000 00604-02-000	EAAAAEA EAAAA EAAAA	LABEL-CIRCUIT BREAKER, MAIN LABEL-ELECTRICAL TEST LABEL-WATER TEST LABEL-WARNING, STOVE VENT - US LABEL-SAFETY CHECK LIST LABEL-OVERLAY, VEHICLE CERTIFICATION - ACHESIVE BACK LABEL-EXIT, "ESCAPE WINDOW" LABEL-EMERGENCY EXIT LABEL - STOVE VENT LABEL - SEAT-W/O SEAT BELT LABEL - WARNING - LPG	BATH BEDROOM CHASSIS C C & PAD DINETTE DRIVERS ELECTRICAL EXTERIOR BODY GALLEY HEATING & A/C INTERIOR FINISH LABEL LP	A-23 B-03 B-07 B-19 C-07 C-09 C-17 D-01 D-09 D-17 D-21 E-02	- B-02 - B-06 - B-18 - C-06 - C-16 - C-24 - D-08 - D-16 - D-20 - E-01 - E-11
KEY	093236-05-000 006195-01-000 006197-01-000 050225-01-000 056259-01-000 061606-01-000 047731-01-000 050222-01-000 00604-02-000	E E A A A A E A E A A A A A A A A A A A	LABEL-CIRCUIT BREAKER, MAIN LABEL-ELECTRICAL TEST LABEL-WATER TEST LABEL-WARNING, STOVE VENT - US LABEL-SAFETY CHECK LIST LABEL-OVERLAY, VEHICLE CERTIFICATION - ACHESIVE BACK LABEL-EXIT, "ESCAPE WINDOW" LABEL-EMERGENCY EXIT LABEL - STOVE VENT LABEL - SEAT-W/O SEAT BELT LABEL - WARNING - LPG	BATH BEDROOM CHASSIS C C & PAD DINETTE DRIVERS ELECTRICAL EXTERIOR BODY GALLEY HEATING & A/C INTERIOR FINISH LABEL LP LOUNGE	A-23 B-03 B-07 B-19 C-07 C-09 C-17 D-01 D-09 D-17 D-21 E-02 E-12 E-14	- A-22 - B-06 - B-18 - C-06 - C-16 - C-24 - D-08 - D-16 - D-20 - E-11 - E-13 - E-16 - E-21
KEY	093236-05-000 006195-01-000 006197-01-000 050225-01-000 056259-01-000 061606-01-000 047731-01-000 050222-01-000 006064-02-000 023769-01-000	EAAA EAA EAA U/N	LABEL-CIRCUIT BREAKER, MAIN LABEL-ELECTRICAL TEST LABEL-WATER TEST LABEL-WARNING, STOVE VENT - US LABEL-SAFETY CHECK LIST LABEL-OVERLAY, VEHICLE CERTIFICATION - ACHESIVE BACK LABEL-EXIT, 'ESCAPE WINDOW' LABEL-EMERGENCY EXIT LABEL - STOVE VENT LABEL - SEAT-W/O SEAT BELT LABEL - WARNING - LPG AIR RIDE SUSPENSION OPTION LSOB	BATH BEDROOM CHASSIS C C & PAD DINETTE DRIVERS ELECTRICAL EXTERIOR BODY GALLEY HEATING & A/C INTERIOR FINISH LABEL LP LOUNGE SEALANTS & FASTENERS	A-23 B-03 B-07 B-19 C-07 C-09 C-17 D-01 D-09 D-17 D-21 E-02 E-12 E-14 E-17	- B-02 - B-18 - C-06 - C-16 - C-24 - D-08 - D-16 - D-20 - E-11 - E-13 - E-16

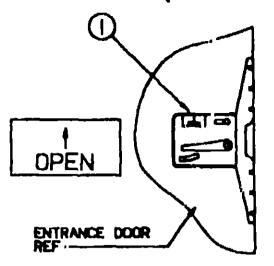
KEY PART NUMBER U/M DESCRIPTION

EA LABEL-CIRCL'IT BREAKER, FRONT - POWER SEAT

093237-G2-000

KEY	PART NUMBER	UM	DESCRIPTION
	093236-01-000		LABEL-CIRCUIT BREAKER, MAIN
	093237-01-000		LABEL-CIRCUIT BREAKER, FRONT - BATTERY CONDITION/RADIO
	093237-03-000		LABEL-CIRCUIT BREAKER, FRONT - POWER SEAT (LIFT)
	093237-06-000		LABEL-CIRCUIT BREAKER, FRONT - REAR PANEL
	093237-07-000		LABEL-GIRCUIT BREAKER, ONT - REAR PNL/CONV
	093237-09-000		LABEL-CIRCUIT BREAKER, FRONT - INVERTER
	096506-01-000	EA	LABEL-COMPARTMENT NOT SEALED
	050225-01-000	EΑ	LABEL-WARNING, STOVE VENT - US
	087235-01-000	EA	LABEL-CABLE,INPUT
	087236-02-000	EA	LABEL-TV,OUTLET
	006031-01-000	ĒΑ	LABEL-POTABLE WATER ONLY
	06160 8 -01-000	EA	LABEL-OVERLAY, VEHICLE CERTIFICATION - ADHESIVE BACKED
	079966-01-000	EA	LABEL-WARNING, STOWED, MOTION
	088757-01-000	EA	LABEL-RETAIL, 8 5/8" X 12 7/8"
	090342-01-000	ΕA	LABEL-VAPOR HELIEF
	099509-01-000	EΑ	LABEL-AWNING INSTALLATION
	061417-01-000	EA	LABEL-FUEL,ON FUEL FILL DOOR
	073998-01-000	EA	LABEL-LPG ODOR WARNING
	094675-01-000	EΑ	LABEL-EXTERIOR LIGHT, SERVICE
	006195-01-000	EA	LABEL-ELECTRICAL TEST
	006196-01-000	EA	LABEL-GAS TEST
	006197-01-000	EA	LABEL-WATER TEST
	006054-01-000	EA	LABEL-SEAT W/O SEATBELT'NOT INTENDED FOR USE WHILE COACH IN MOTION'

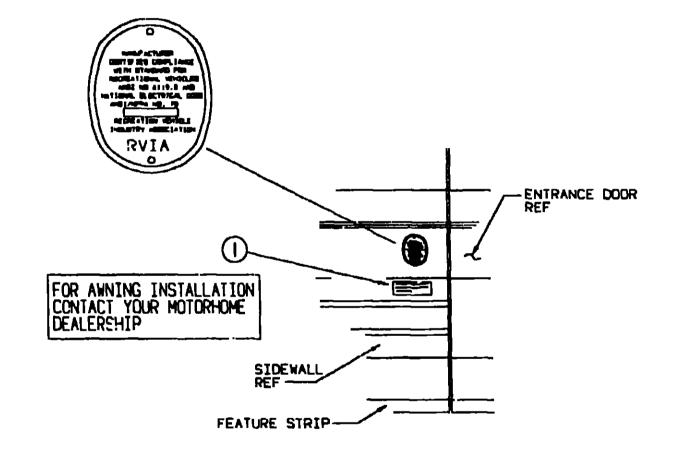
LABEL GROUP (CONTINUED)



KEY PART NUMBER

U/M DESCRIPTION

040944-01-000 EA LABEL-ENTRANCE DOOR, "OPEN"



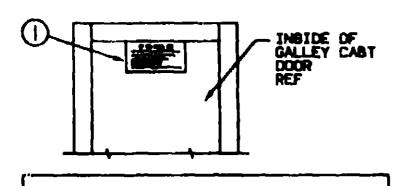
KEY PART NUMBER

U/M DESCRIPTION

099509-01-000 EA LABEL-AWNING INSTALLATION

1991 ITASCA TABLE OF CONTENTS

FLOOR PLAN	A-07	- A-08
ACCESSORIES	A-09	· A-22
BATH	A-23	- B-02
BEDROOM	B-03	- B-06
CHASSIS	B-07	- B-18
CC&PAD	B-19	- C-06
DINETTE	C-07	- C-08
DRIVERS	C-09	- C-16
ELECTRICAL	C-17	- C-24
EXTERIOR BODY	D-01	- D-08
GALLEY	D-09	- D-16
HEATING & A/C	D-17	- D-20
INTERIOR FINISH	D-21	- E-01
LABEL	E-02	- E-10
LP.		E-11
LOUNGE	E-12	- E-13
SEALANTS & FASTENERS	E-14	- E-16
WATER & SEWAGE	E-17	- E-21
WINDOW, VENT AND		
EXTERIOR DOOR	E-22	- F-22



IF YOU SMELL GAS

- 9. DAY OF THE SM SEPTLY AT THE THAT WATEL OF A SEPTLY CONSCIENT. 3. O'M SEED AS STORY VOTE AT THE SPECIES. 4. SO NOT TRAIN SECTION. SECTION.

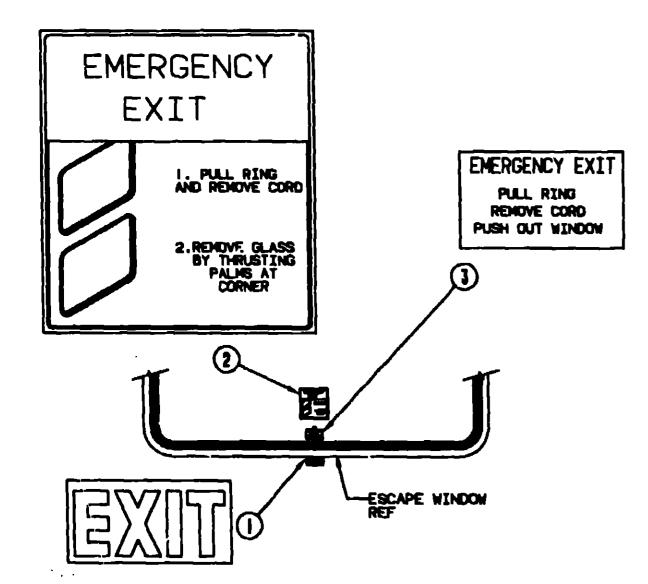
- S. LAME THE MEA WITH, 1982 GLEMB.

KEY PART NUMBER

U/M DESCRIPTION

073998-01-000

EA LABEL-LPG ODOR WARNING



KEY PART NUMBER UM DESCRIPTION

039290-01-000

047731-01-000

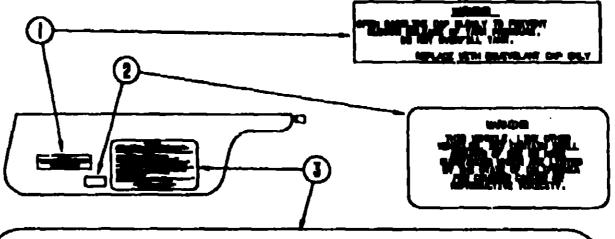
006199-01-000

EA LABEL-WARNING-EXIT

EA LABEL-EMERGENCY EXIT - ESCAPE WINDOW

EA LABEL-EXIT-ESCAPE WINDOW

LABEL GROUP (CONTINUED)




THE MINE HAVE HAS THE RECEPCION. CHAPTETHER AND THRIBE METH CHAPTER FOR THE PROTECTION OF STYLE BECAPTURE. HE RECORDED THE PROTECTION THE PROLETTION FOR THE SAFETY OF THE PROCESSION SERVICE STAFFER THE VEHICLE.

- DOFFET FOR SHARE MG CHECK US HATO FOR THEMS

YOUR HOTEL HIS QUALITY CHART'S HATCH FOR PLETTER PRESENTING

KEY PART NUMBER UM DESCRIPTION

087207-05-000 EA LABEL-FUEL CAP REMOVAL EA LABEL-WARNING, CANCER/TOXICITY 099689-01-000 056259-01-000



KEY PART NUMBER

U/M DESCRIPTION

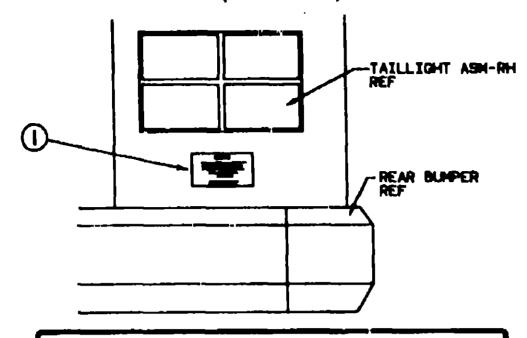
077956-01-000 EA LABEL-WARNING, SMOKE DETECTOR

TABLE OF CONTENTS

1991 ITASCA

INTRODUCTION	A-01 -	A-O
ABBREVIATIONS		A-0
ALPHABETICAL INDEX	A-04 -	A-0
ICN36RQ	A-07 -	F-2
IFN36RA	F-23 -	L-04

•		
FLOOR PLAN	A-07	- A-08
ACCESSORIES	A-09	- A-22
BATH	A-23	- H-02
BEDROOM	B-03	- B-06
CHASSIS	B-07	- B-18
C C & PAD	B-19	· C-06
DINETTE	C-07	- C-08
DRIVERS	C-09	- C-16
ELECTRICAL	C-17	- C-24
EXTERIOR BODY	D-01	- D-08
GALLEY	D-09	- D-16
HEATING & A/C	D-17	- D-20
INTERIOR FINISH	D-21	- E-01
LABEL	E-02	- E-10
LP		E-11
LOUNGE	E-12	- E-13
SEALANTS & FASTENERS	E-14	- E-16
WATER & SEWAGE	E-17	- E-21
WINDOW, VENT AND		
EXTERIOR DOOR	E-22	- F-22



WARNING

DO NOT EXCEED THE VEHICLE WEIGHT RATINGS OR LOADING RECOMENDATIONS (E.G., CRYSS VEHILLE, GROSS ANLE, UROSS COMBINED) OF THE CHASSIS NANUFACTURER OR WINNEBACO IND.

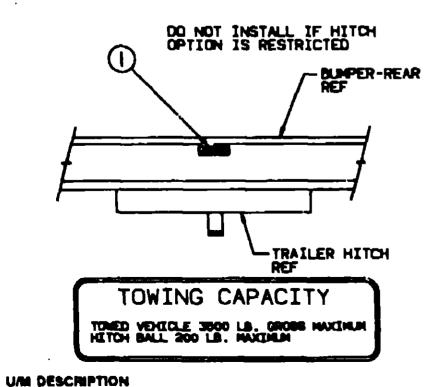
> REFER TO YOUR OWNERS MANUAL. BEFORE LOADING OR TOWING.

KEY PART NUMBER

075220-01-000

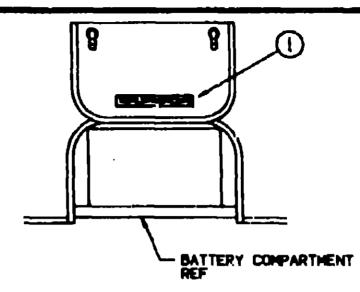
U/M DESCRIPTION

EA LABEL-WARNING, EXTERIOR LOAD



LABEL GROUP (CONTINUED)

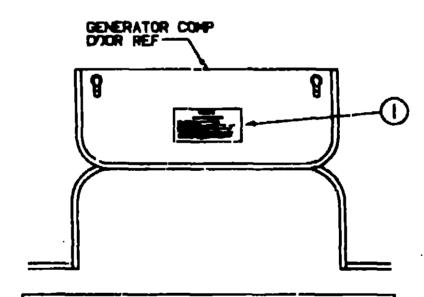
WATERIG DISCONNECT BATTERIES BEFORE CONNECTING EXTERNAL CHARGING EQUIPMENT.



KEY PART NUMBER 065748-01-000

U/M DESCRIPTION

EA LABEL-CAUTION, BATTERY CHARGING



WARNING

WEN ACCORD A CENERATOR SET.

HEM VILTAGE-LAS GETTERS CONTEM SEEN VERICES ON ELECTREPAL CONTEMPORATE, DETALLATION PERSONAL ON A BINLEYER LESSON BACT RESTALL RESIDENCE SET APPROPRIES FOR R.V. APPLEATION. HAVE BACTALLES OF GRALLES TO TEMPORATE AN ARRANTE AND SUPPLY TO MESS HOW RELEASE TO THE DETALLATION RETRIEVED. THE CONTEMPORATE CONTEMPORATE AND PARTIES. TO SUPPLY THE CONTEMPORATE CONTEMPORATE STRUCK AND HAST HER TEMPORATE UNION THE VOICELE-CETOWINE CONTEMPORATE AND THEN WORKELD.

KEY PART NUMBER 077510-01-000

U/M DESCRIPTION

EA LABEL-GENERATOR PREP

1991 ITASCA **TABLE OF CONTENTS**

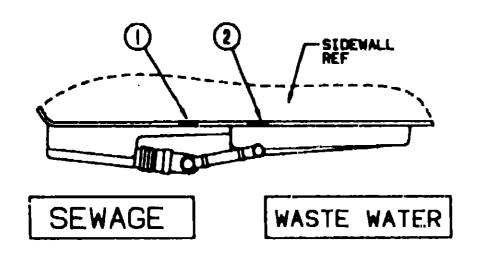
INTRODUCTION	A-01 -	A 02
ABBREVIATIONS		A-03
ALPHABETICAL INDEX	A-04 ·	A-06
ICN36RQ	A-07 -	F-22
IFN36/3A	F-23 -	L-04

1991 ICN36RQ INDEX

A 07

ELOOP PLAN

FLOOR PLAN	A-U/	- A-08
ACCESSORIES	A-09	- A-22
BATH	A-23	- B-02
BEDFIOOM	B-03	· B-06
CHASSIS	B-07	- B-18
C C & PAD	B-19	- C-06
DINETTE	C-07	- C-08
DRIVERS	C-09	- C-16
ELECTRICAL	C-17	- C-24
EXTERIOR BODY	D-01	- D-08
GALLEY	D-09	- D-16
HEATING & A/C	D-17	- D-20
INTERIOR FINISH	D-21	- E-01
LABEL	E-02	- E-10
L P		E-11
LOUNGE	Ę-12	- E-13
SEALANTS & FASTENERS	E-14	- E-16
WATER & SEWAGE	E-17	- E-21
WINDOW, VENT AND		
EXTERIOR DOOR	E-22	- F-22



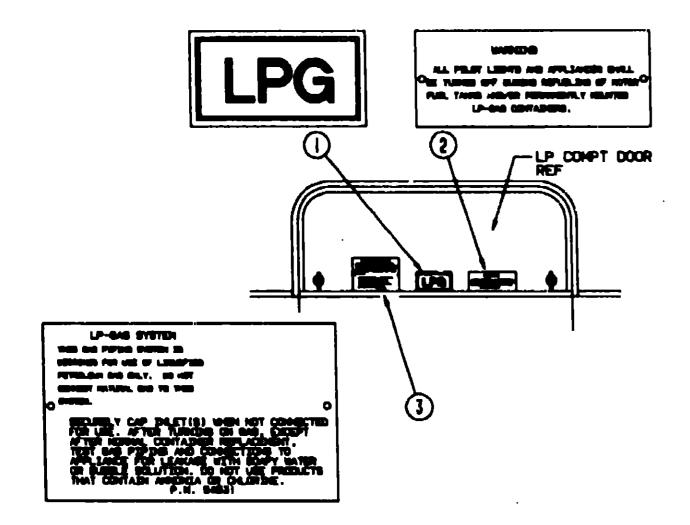
KEY PART NUMBER

UM DESCRIPTION 006187-01-000

006188-01-000

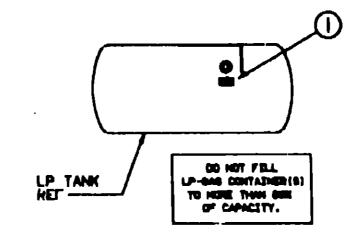
EA LABEL-SEWAGE

EA LABEL-WASTE WATER



KEY	PART NUMBER	U/M DESCRIPTION
1	074559-01-000	EA DECAL-LOGO, LPG - RED - (CALIF CODE)
2	006040-01-000	EA TAG-GAS REFUELING WARNING
2	006040-02-000	EA TAG-GAS REFUEL WARNING, CANADIAN
3	054531-01-000	EA LABEL-LP GAS ONLY
3	023769-01-000	EA LABEL-WARNING, LPG - CANADIAN

LABEL GROUP (CONTINUED)

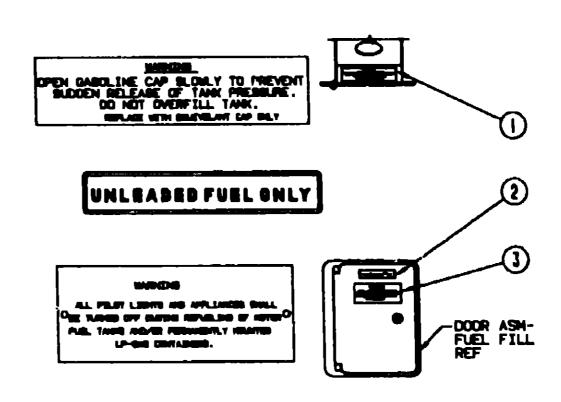


KEY PART NUMBER

UM DESCRIPTION

079965-01-000

EA LABEL-LPG 80 CAPACITY



KEY PART NUMBER

U/M DESCRIPTION

087207-05-000

EA LABEL-FUEL CAP REMOVAL

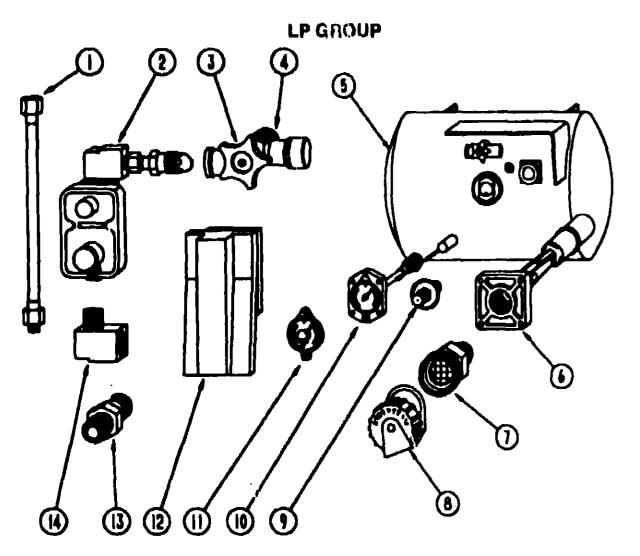
EA LABEL-FUEL, UNLEADED 062043-01-000

006040-01-000 006040-02-000 EA TAG-GAS REFUELING WARNING EA TAG-GAS REFUEL WARNING, CANADIAN

1991 ITASCA TABLE OF CONTENTS

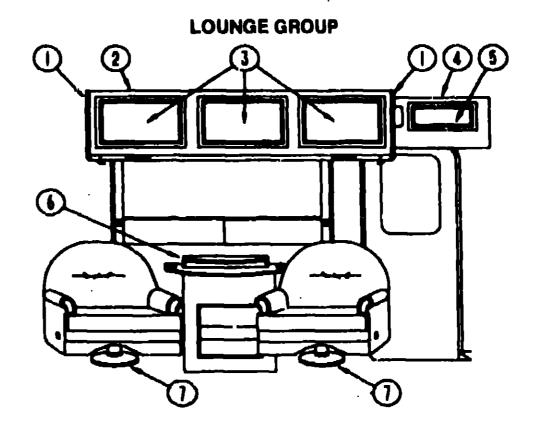
INTRODUCTION A-01 - A-02 A-03 ABBREVIATIONS ALPHABETICAL INDEX A-04 - A-06 ICN36RQ A-07 · F-22 IFN36RA F-23 · L-04

LOOR PLAN	A-07	- A-08
CCESSORIES	A-09	
ATH	A-23	- B-02
EDROOM	B-03	- B-06
CHASSIS	B-07	- B-18
C & PAD	B-19	- C-06
INETTE	C-07	- C-08
RIVERS	C-09	- C-16
LECTRICAL	C-17	- C-24
XTERIOR BODY	D-01	- D-08
GALLEY	D-09	- D-16
HEATING & A/C	D-17	- D-20
NTERIOR FINISH	D-21	- E-01
ABEL	E-02	- E-10
_P		E-11
OUNGE	E-12	- E-13
SEALANTS & FASTENERS	E-14	- E-16
WATER & SEWAGE	E-17	- E-21
WINDOW, VENT AND		
EXTERIOR DOOR	E-22	- F-22



LP TANK & COMPONENTS

	•		·
KEY	PART NUMBER	U/M	DESCRIPTION
1	045703-01-000	EA	HOSE-L/P, 3/8' ID X 24' US - 3/8 MPT X 1/2 F SWIVEL
1	045703-02-000	EΑ	HOSE-LP, 3/8'ID X 24' - 3/8'MPT X 1/2'F SWIVEL - CANADA
2	078301-01-000	E۸	REGULATOR-LPG, TWO STAGE
3	040421-01-708	EA	HANDWHEEL-VAPOR RELIEF VALVE, BRUNNER G-1015-A
4	040421-01-703	EA	VALVE-SERVICE W/HANDWHEEL W/VAPOR RELIEF (REGO9106CO) BRUNNER G-1015
5	088253-04-000	EA	TANK-LP, 16" X 36"
6	040421-01-711	EA	VALVE-80% W/FLOAT, PLATE, BOLTS & GASKET - BRUNNER
7	040421-01-701	EA	VALVE-SHORT LP FILLER W/YELLOW CAP - BRUNNER 75478
В	040421-01-702	EA	CAP-LP FILLER VALVE, PLASTIC - YELLOW - BRUNNER G-1014-A
9	040421-01-700	EA	GAUGE-LIQUID LEVEL, 20% LP - BRUNNER G-1013
10	040421-01-707	EA	GAUGE-FLOAT W/VISIBLE DIAL - BRUNNER MA-9 6244-4
11	040440-01-000	EA	TRANSMITTER-DIAL, 90 OHM
12	081938-01-000	EA	COVER-COMPARTMENT - LP REGULATOR - BLACK
13	010329-01-000	EA	ADAFTER-BRASS-1/2' F X 1/2' MPT
14	065318-02-000	EA	ELBOW-90 DEGREE, 3/8" MPT TO 3/8" FPT
	010285-01-000	EA	CROSS, 3/8"F X 3/8"F X 3/8"F X 1/2"FPT - BRASS
	010377-01-000	EA	NUT- 3/8'F - BRASS
			FROM: 00-00-00 THRU: 04-29-90
	010377-02-000	EA	NUT-BRASS, 3/B FEMALE - FORGED
			FROM: 04-30-90 THRU: 99-99-99
	010380-02-000	EA	NUT-BRASS, 1/2' FEMALE - FORGED
			FROM: 04-30-90 THRU: 99-99-99
	016188-03-000	EA	GROMMET-GAS LINE, FLOOR - 3/8" HOLE X 2 1/8" DIAMETER RUBBER
	081642-01-000	EA	TEE, 1/2'MPT X 1/2'FL X 3/8'FL - BRASS
	010497-05-000	EA	CLAMP-CLOSED, .50° ID
	075148-02-000	EA	CLAMP-GROUNDING, BRONZE SCREWS
	008380-01-000	EA	GROMMET-RUBBER, 5/8° HOLE X 1 1/2° DIAMETER - BLACK
	010326-01-000	EA	ADAPTER-FLARE, W/CONE GASKET 3/8" FEMALE FL X 1/2" MALE F
	065741-01-000	EA	GAUGE-DIAPHRAGM PRESSURE - MARSHALLTOWN MFG
	097395-01-000	EA	DETECTOR-LP GAS-NEWTEC



CABINET & COMPONENTS

KEY	PART NUMBER	U/M	DESCRIPTION
1	092747-01-B29	EΑ	END CAP-CABINET, OVERHEAD
2	MQ4165-21-B29	EA	CAPINET-OVERHEAD, LOUNGE - W/O DOORS OR HARDWARE
3	P00523-01-B29	EA	DOOR-CABINET, W/O HARDWARE - 14.4" X 21.9"
4	M04165-05-B29	EA	CABINET-OVERHEAD, ENTRANCE DOOR - W/O DOORS OR HARDWARE
5	P00523-08-B29	EΑ	DOOR-CABINET, W/O HARDWARE - 8.26" X 19.5"
6	096928-U2-B29	EA	TABLE ASM-PULLOUT
	09692B-11-B05	EA	PANEL ASM-PULLOUT TOP
	079921-01-000	EA	ROLLER-NYLON, W/SHAFT
	009018-01-000	EA	CATCH-ASM-SINGLE ROLLER
	080728-01-000	EΑ	PU'.L-RECESSED,OAK 1 1/4X4
	097208-02-AB6	EA	RACK ASM-MAGAZINE
	064781-06-000	EA	HOLDER-CUP,TWO STEP
7	093482-01-000	EΑ	SHROUD-PEDESTAL, 13" - BLACK PLASTIC

,	093481-02-000	EA BASE-PEDESTAL, SWIVEL CHAIR - 6' EXTENSION		C-07 C-09	•
		SEAT BELT		C-17 D-01	1
KEY	PART NUMBER 007021-01-000 057759-01-000 000D44-07-00B	U/M DESCRIPTION EA BELT-SEAT, 2° X 90° - BLACK EA WASHER - BRACKET - SEAT BELT - 4° DIA EA NUT-HEX, SER FLG LK · 7/16 - 20ZN	HEATING & A/C INTERIOR FINISH LABEL LP	D-09 D-17 D-21 E-02	
			SEALANTS & FASTENERS	E-12 E-14 E-17	

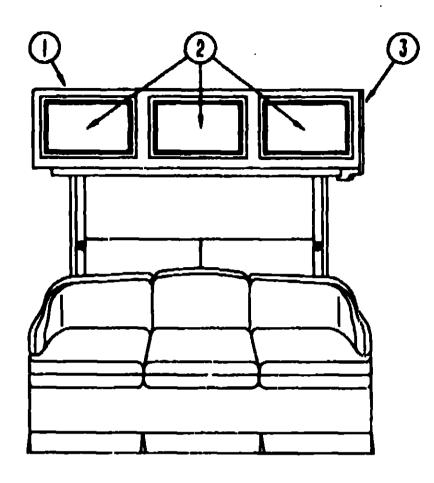
1991 ITASCA **TABLE OF CONTENTS**

INTRODUCTION ABBREVIATIONS	A-01 -	A-0
ALI:HABETICAL INDEX	A-04 -	A-0
ICNII6RQ	A-07 -	F-2
HEN 16DA	E-23 .	1.04

1991 ICN36RQ INDEX

•		
FLOOR PLAN	A-07	- A-08
ACCESSORIES	A-09	- A-22
BATH	A-23	- B-02
BEDROOM	_	- B-06
CHASSIS		- B-18
CCAPAD	_	- C-06
DINETTE		- C-08
DRIVERS		- C-16
ELECTRICAL		C-24
EXTERIOR BODY		- D-06
GALLEY		- D-16
HEATING & A/C		D-20
INTERIOR FINISH		- E-01
LABEL	E-02	
LP	LVE	E-1
LOUNGE ·	E-10	• E-1
SEALANTS & FASTENERS		
WATER & SEWAGE		- E-2
	E-17	- E.S
WINDOW, VENT AND	E 00	E 04
EXTERIOR DOOR	C-22	- F-22

LOUNGE GROUP (CONTINUED)



DRIVER SIDE CABINETS

KEY	PART NUMBER	UM	DESCRIPTION
1	M04165-15-B29	EA	CABINET ASM-OVHD, FRONT, COUCH - W/O DOORS OR HARDWARE
2	P00523-01-B29		DOOR-CABINET, W/O HARDWARE - 14.4° X 21.9°
3	092747-01-B29	EΑ	END CAP-CABINET, OVERHEAD - FRONT
	079386-01-000	EA	FRAME-COUCH, CONTINENTAL
	079386-02-000	EA	HARDWARE-KIT, COUCH, CONTINENTAL
			. ,

SEAT BELT

KEY	PART NUMBER 056271-02-000 057759-01-000	UM DESCRIPTION EA BELT-SEAT, 2" X 72" - BLACK EA WASHER - BRACKET - SEAT BELT - 4" DIA
	057759-01-000	EA WASHER - BRACKET - SEAT BELT - 4" DIA

SEALANTS & FASTENERS GROUP NUTS, BOLTS & WASHERS

EA SILICONE-TUBE, 300 ML - CLEAR

		-		•		
KEY	PART NUMBER	UM	DESCRIPTION			
	072893-01-000		NUTSERT-M5 X 0, 8	1991 ITAS	CA	
	077049-01-000		NUT-ACORN, 10-32 ALUMINUM	CODAL 40 DD ALLIANAUIA		ITA
	095094-01-000		NUT-ACORN, 1/4 - 20 ALUMINUM	TABLE OF COI	41 EM	112
	000D14-05-00B		NUT-HEX, 5/18-18 - 2N 5			
	000D34-04-00B		NUT-HEX, LK 1/4 - 20 ZN		-01 -	
	000D39-04-00B		NUT-HEX, SER FLG LK 1/4 - 20 ZN	ABBREVIATIONS		A-03
	000039-08-00B		NUT-HEX, SER FLG LK - 1/2-13 ZN	ALPHABETICAL INDEX	-04 -	A-06
	000D39-06-00B		NUT-HEX, SER FLG LK - 3/8-16 ZN		1-07 -	F-22
	000039-05-078		NUT-HEX, SER FLG LK - 5/16 - 18 2N	IFN36RA F	-23 -	L-04
	000D44-07-00B		NUT-HEX. SER FLG LK - 7/18-20 ZN			
	000D24-10-00B		NUT-HEX, SF/LK - 10-32 ZN			
	000D34-06-00B		NUT-HEX LK-3/8-19 GRADE C ZN			
	075467-01-000		NUT-INVERTED FLARE, 1/4"	•		
	088497-02-000		NUT-INVERTED FLARE, 1/4"			
	063253-07-000		NUT-J, #8A .120130 PNL THK			
	044364-02-000		NUT-SPEED, FLAT - ROUND			
	040921-06-000		NUT-SPEED, U TYPE - NO. 8			
	040921-04-000		NUT-SPEED, U TYPE - NO. 8			
	040921-05-000		· · · · · · · · · · · · · · · · · · ·			
			NUT-SPEED, U TYPE - NO.B			•
	044364-01-000		NUT-SPEED,FLAT			
	064081-01-000		NUT-WING, 3/8" X 16 THREAD			
	005200-01-000		BOLT-BUMPER, ROUND HEAD-SQUARE NECK-W/SST CAP 7/16- 14 X 1 1/4			
	102333-01-01A		BOLT-CARRIAGE, 7/16 - 14 - STAINLESS STEEL CAP PEIGE			
	051387-06-000		BOLT-CARRIAGE, W/O HOLE - 5/16-18 X 9.5 ZN			
	000C12-08-24B		BOLT-HEX, 1/2-13 X 1 1/2 - ZN 5			
	000C12-05-16B		BOLT-HEX, 5/16-18 X 1 - ZINC 5			
	000C12-10-24B		BOLT-HEX, 5/8-11 X 1 1/2 ZN - 5			
	000C12-07-20B		BOLT-HEX, 7/16 - 14 X 1 1/4" - ZNS			
	000C13-07-48E		BOLT-HEX, 7/16 - 20 X 3 - ZN 5			
	000C26-04-10B		BOLT-HEX, SER FLG - 1/4-20 X 5/8 ZINC	1991 ICN36RC	IND	EV
	000C26-05-20B		BOLT-HEX,SER FLG 5/16-18 X 1 1/4" - ZINC	1991 ICHSONG	IINU	EX
	000C12-05-24B		BOLT-HEX-5/16-18X11/2 ZN 5			
	077071-01-000		WASHER-FENDER, 3/16" ID X 1" OD	FLOOR PLAN		7 - A-00
	000E13-14-00B		WASHER-FL, 1/4" WIDE ZN	ACCESSORIES		- A-22
	000E13-11-00B		WASHER-FL, 3/16' WIDE ZN	BATH		B-02
	000E13-17-00B	EA	WASHER-FL-3/8 AR ZN	BEDROOM		B-06
				CHASSIS		7 - B-18
			Adhesive a sealers	CCEPAD		- C-06
				DINETTE		7 - C-08
KEY	PART NUMBER	U/N	I DESCRIPTION -	DRIVERS		9 - C-16
	072893-01-000		NUTSERT-M5 X 0, 8	ELECTRICAL		7 - C·24
	004020-01-000	QT	ADHESIVE-ABS CEMENT, QUART	EXTERIOR BODY		1 - D-08
	081377-01-700	·EA	ADHESIVE-CYANOACRYLATE, 10 GRAM TUBE	GALLEY		9 - D-16
	004006-04-700	EA	ADHESIVE-PIERCE, 1 GAL - J9270-X-1	HEATING & A/C		7 - D-20
	087211-01-000	GL	ADHESIVE-PROMOTER	INTERIOR FINISH		1 - E-01
	004005-02-000	EA	ADHESIVE-SWIFTS, 1 GAL - W1333	LABEL	E-0	2 · E·10
	099039-01-000	EA	ADHESIVE-WEATHERSTRIP, 8 OZ.	LP .		E-11
	053766-02-000	EA	BEDDING COMPOUND-TUBE, WHITE	LOUNGE	E-12	2 - E·13
	069640-02-000	FT	SEALER-RIBBON, 1/2" X 1/8"- INCREMENTS OF 30"	SEALANTS & FASTENER	S E-1	4 - E-16
	069640-09-000		SEALER-RIBBON, 1/32" X 2 1/2"	WATER & SEWAGE	E-1	7 - E-21
	069640-01-000		SEALER-RIBBON, 1/4" DIAMETER - INCREMENTS OF 20'	WINDOW, VENT AND		
	069640-03-000		SEALER-RIBBON, 3/4" X 1/8" - INCREMENTS OF 60'	EXTERIOR DOOR	E-2	2 - F-22
	069640-06-000		SEALER-RIBBON, 5/16" DIAMETER - INCREMENTS OF 25'			
	091255-03-000		SEAL-FOAM, 1/4 X 3/16 ROLL			
	091255-01-000		SEAL-FOAM, 3.2MM, X 4.8MM			
	090340-01-000		SEAL-FOAM, CLOSED CELL - 1/4" X 1/2" X 50'			
	053752-01-000		SEAM SEALER-5 GAL, ALUMINUM			
	034552-04-000		SILICONE-TUBE, 300 ML - BEIGE			
	034552-02-000		SILICONE-TUBE 300 ML - CLEAR			

034552-02-000

SEALANTS & FASTENERS GROUP (CONTINUED)

000G11-10-12R EA SCREW, 10-16 X 3/4 PPH - BEIGE

SEALANTS & FASTENERS GROUP (CONTINUED) SCREWS (CONTINUED)

EY	PART NUMBER	U/M DESCRIPTION	KEY PART HUMBER	U/M DESCRIPTION	
	100028-01-000	FT TAPE-ADHESIVE, .031" X .75" WIDE	00QG11-10-12D	EA SCREW, 10-16 X 3/4 PPH BLACK	1991 ITASCA
	034363-01-00C	FT TAPE-ADHESIVE FOAM, 1 SIDE - 3/16" X 1/2" - GRAY	000G6R-06-10G	EA SCREW, 6-18 X 5/8 POH - ANTIQUE BRASS	TABLE OF CONTENTS
	01/3071-01-000	FT TAPE-BONDING, DOUBLE SIDED - 1/64" X 2"	076790-01-000	EA SCREW, 6-20 X 1 1/4 PPH - BLACK	INDLE OF CONTENTS
	993071-01-000	FT TAPE-BONDING, DOUBLE SIDED - 1/64" X 2"	000G13-06-16R	EA SCREW, 6-20 X 1 PFH - BEIDE	DITEMPLICATION ASS. ASS.
	(17/3322-03-000	FT TAPE-FOAM, DOUBLE COATED045" X 5"	00UG13-06-08B	EA SCREW, 6-20 X 1/2 PFH ZN	INTRODUCTION A-01 - A-02
	CBU244-01-000	FT TAPE-FOAM, VINYL COATED . 2" WIDE . INCREMENTS OF 108 FT	000Q13-06-10G	EA SCREW, 6-20 X 5/9 PFH - ANTIQUE BRASS	ABBREVIATIONS A-03
	(.75200-01-000	EA TAPE-FURNACE, 1 1/2"	000G11-06-1DB	EA SCREW, 6-20 X 5/8 PPH 2N	ALPHABETICAL INDEX A-04 · A-06
	0:17:591-01-000	EA TAPE-MASKING, WEATHER RESISTANT	000G11-06-10J	EA SCREW, 6-20 X 5-8 PPH - BRASS	ICN36RQ A-07 · F-22
	0.11.751 01 000		000G11-07-08B	EA SCREW, 7-19 X 1/2 PPH - ZN	IFN36FIA F-23 L-04
		CLAMPS, GROMMETS & MISCELLANEOUS FASTENERS	000G13-07-12B	EA SCREW, 7-19 X 3/4 PFH 7N	
	• •		000G13-08-16B	EA SCREW, 8-18 X 1 PTH - ZN	
(FY	PAR' NUMBER	U/M DESCRIPTION	000011-08-081	EA SCREW, 8-18 X 1/2 PPH	
	016364-01-000	EA BRACE-CABINET, ANGLED METAL - 25°	0000311-08-0813	EA SCREW, 8-18 X 1/2 FPH ZN	
	010-195-01-000	EA CLAMP-CABLE, 9/16'	000G11-08-128	EA SCREW, 8-18 X 3/4 PPH 2N	
	010497-06-000	EA CLAMP-CLOSED, 11/16' iD	000G11-08-12R	EA SCREW, 8-18 X 3/4 PPH - BEIGE	
	010497-03-000	EA CLAMP-CLOSED, 1'ID - CUSHIONED	000G11-08-12D	EA SCREW, 8-18 X 3/4 PPH - BLACK	
	010439-01-000	EA CLAMP-CLOSED, 3/8' ID	000G11-08-16R	EA SCREW, 8-18X1 00 PPH - BEIGE	
		EA CLAMP-CLOSED, 5/8'ID	000G67-10-32B	EA SCREW, NO. 10 - 12 X 2 PPH ZN	
	010407-01-000	•	000G55-08-12W	EA SCREW, SF/DR-8-18X 75 PWH	
	010497-08-000	EA CLAMP-CLOSED, .125°	000G67-10-12R	EA SCREW-10-12X 75 PPH DEIGE	
	075149-02-000	EA CLAMP-GROUNDING, BRONZE SCREWS	000G57-10-120	EA SCREW-10-12X 75 PPH TAN	
	062401-02-000	EA CLAMP-HOSE, WORMGEAR, 1.56° - 2.5°	049465-03-000	EA SCREW-10-16X1 POH W/WASHER	
	062401-10-000	EA CLAMP-HOSE, WORMGEAR 1.06°- 2°	000G11-10-125	EA SCREW-10-16X 75 PPH OFF WHITE	
	073194-0:2-000	EA CLAMP-HOSE, WORMGEAR 32-50 MM	000G54-04-20B	EA SCREW-1/4-20X1 1/4 PTH TYP 23	
	062401-07-000	EA CLAMP-HOSE, WORMGEAR 5'- 7"	000G57-05-16J	EA SCREW-5-20X1 PFH BRASS	
	062401-06-000	EA CLAMP-HOSE, WORMGEAR .22'- 62'	000G12-06-08T	EA SCREW-6-20 X 50 POH - BLACK	
	062401-01-000	EA CLAMP-HOSE, WORMGEAR 25'- 1"	000G13-06-16J	EA SCREW-6-20X1.00 PFH BRASS	
	062401-04-000	EA CLAMP-HOSE, WORMGEARI 69'- 1 25'	000G11-08-12P	EA SCREW-6- 18X 75 DARK BROWN	
	062401-03-000	EA CLAMP-HOSE WORMGEAR, .22'- 1"	085318 01-000	EA SCREW-8-09BX1/2,CRIMPTITE HD	
	083609-01-000	EA CLAMP-WIRE, DUAL - EQUAL 5/8" DIAMETER	000G67-08-32B	EA SCREW-8-15X2 PPH ZN	
	094362-02-000	EA CLIP-CHRISTMAS TREE, FLAT HEAD	000G12-08-165	EA SCREW-8-18 X 1" POH - OFF WHITE	1991 ICN36RQ INDEX
	077953-01-000	EA GROMMET-EDGE LINER, FITS 1"	000G11-08-16S	EA SCREW-8-18X1 00 PPH OFF WHITE	
	023942-01-000	EA GROMMET-RUBBER, 2° OD	009439-07-000	EA SCREW-8-32X1 1/4 POH,BLACK	FLOOR PLAN A-07 - A-08
	071015-21-303	EA GROMMET-:50°ID, FITS . 19° MATERIAL, RUBBER- SPLIT			FEOOR FEAR AO AO
		T	(M(//214)14(XX)	ra olorewirial prati lattrinto illa illa illa di	ACCESCAPIES A.M. A.22
	009066-01-(:0()	EA HINGE-ALUMINUM, NO HOLES - 11/16" X 72" - UNPAINTED	087721-01-000 086763-01-000	EA SCREW-FLAT HEAD, TAPPING - 1/4 X 1 1/4 LG ZN EA SCREW-MACH 10 - 32 X 1/4 PTH	ACCESSORIES A-09 - A-22
	056134-02-000	EA HOLDER-RING, 1.5" ID PIPE SIZE - STEEL	086763-01-000	EA SCREW-MACH, 10 - 32 X 1/4 PTH	BATH A-23 - B-02
	056134-02-000 092321-01-000	EA HOLDER-RING, 1.5" ID PIPE SIZE - STEEL FT INSULATION-FIBERGLASS, W/ALUMINUM FOIL	086763-01-000 000G19-10-08B	EA SCREW-MACH, 10 - 32 X 1/4 PTH EA SCREW-MACH, 10-32 X 1/2 PPH ZN	BATH A-23 - B-02 BEDROOM B-03 - B-06
	056134-02-000 092321-01-000 077955-01-000	EA HOLDER-RING, 1.5" ID PIPE SIZE - STEEL FT INSULATION-FIBERGLASS, W/ALUMINUM FOIL EA J CLIP-VINYL COATED, 3/8" USED I"/ WIRING TO CLEARANCE LIGHTS	086763-01-000 000G 19-10-08B 000G 19-10-10B	EA SCREW-MACH, 10 - 32 X 1/4 PTH EA SCREW-MACH, 10-32 X 1/2 PPH ZN EA SCREW-MACH, 10-32 X 5/8 - PPH - ZINC	BATH A-23 - B-02 BEDROOM B-03 - B-06 CHASSIS B-07 - B-18
	056134-02-000 092321-01-000 077955-01-000 084884-01-000	EA HOLDER-RING, 1.5" ID PIPE SIZE - STEEL FT INSULATION-FIBERGLASS, W/ALUMINUM FOIL EA J CLIP-VINYL COATED, 3/8" USED I'V WIRING TO CLEARANCE LIGHTS EA PLUG-BRASS, 3/8"	086763-01-000 000G19-10-08B 000G19-10-10B 000G50-04-12B	EA SCREW-MACH, 10 - 32 X 1/4 PTH EA SCREW-MACH, 10-32 X 1/2 PPH ZN EA SCREW-MACH, 10-32 X 5/8 - PPH - ZINC EA SCREW-MACH, 1/4-20 X 3/4 PPH ZN	BATH A-23 - B-02 BEDROOM B-03 - B-06 CHASSIS B-07 - B-18 C C & PAD B-19 - C-06
	056!34-02-000 092321-01-040 077955-01-000 084884-01-000 000H16-04-069	EA HOLDER-RING, 1.5° ID PIPE SIZE - STEEL FT INSULATION-FIBERGLASS, W/ALUMINUM FOIL EA J CLIP-VINYL COATED, 3/8° USED I'V WIRING TO CLEARANCE LIGHTS EA PLUG-BRASS, 3/8° EA RIVET-POP, AL 1/8 X 313-375	086763-01-000 000G19-10-08B 000G19-10-10B 000G50-04-12B 081908-01-000	EA SCREW-MACH, 10 - 32 X 1/4 PTH EA SCREW-MACH, 10-32 X 1/2 PPH ZN EA SCREW-MACH, 10-32 X 5/8 - PPH - ZINC EA SCREW-MACH, 1/4-20 X 3/4 PPH ZN EA SCREW-MACH 6-32X 62 W/NYLOCK	BATH A-23 - B-02 BEDROOM B-03 - B-06 CHASSIS B-07 - B-18 C C & PAD B-19 - C-06 DINETTE C-07 - C-08
	056!34-02-000 092321-01-0/0 077955-01-000 084884-01-000 000H16-04-069 069592-02-000	EA HOLDER-RING, 1.5" ID PIPE SIZE - STEEL FT INSULATION-FIBERGLASS, W/ALUMINUM FOIL EA J CLIP-VINYL COATED, 3/8" USED I'V WIRING TO CLEARANCE LIGHTS EA PLUG-BRASS, 3/8" EA RIVET-POP, AL 1/8 X 313-375 EA RIVET-T (POP) 1/4X 093-156	086763-01-000 000G19-10-08B 000G19-10-10B 000G50-04-12B 081908-01-000 089371-01-000	EA SCREW-MACH, 10 - 32 X 1/4 PTH EA SCREW-MACH, 10-32 X 1/2 PPH ZN EA SCREW-MACH, 10-32 X 5/8 - PPH - ZINC EA SCREW-MACH, 1/4-20 X 3/4 PPH ZN EA SCREW-MACH, 1/4-20 X 3/4 PPH ZN EA SCREW-MACH 6-32X 62 W/NYLOCK EA SCREW-MACH 8-32X3 5/16 ZN	BATH A-23 - B-02 BEDROOM B-03 - B-06 CHASSIS B-07 - B-18 C C & PAD B-19 - C-06 DINETTE C-07 - C-08 DRIVERS C-09 - C-16
	056 (34-02-000) 092321-01-0(00) 077955-01-0(00) 084884-01-0(00) 000H16-04-06(00) 069592-02-00(00) 063729-04-000	EA HOLDER-RING, 1.5" ID PIPE SIZE - STEEL FT INSULATION-FIBERGLASS, W/ALUMINUM FOIL EA J CLIP-VINYL COATED, 3/8" USED I'V WIRING TO CLEARANCE LIGHTS EA PLUG-BRASS, 3/8" EA RIVET-POP, AL 1/8 X 313-375 EA RIVET-T (POP) 1/4X 093-156 EA RIVNUT, 10-32 UNF - 010-080	086763-01-000 000G19-10-08B 000G19-10-10B 000G50-04-12B 081908-01-000 089371-01-000 000G19-10-20B	EA SCREW-MACH, 10 - 32 X 1/4 PTH EA SCREW-MACH, 10-32 X 1/2 PPH ZN EA SCREW-MACH, 10-32 X 5/8 - PPH - ZINC EA SCREW-MACH, 1/4-20 X 3/4 PPH ZN EA SCREW-MACH 6-32X 62 W/NYLOCK EA SCREW-MACH 6-32X 5/16 ZN EA SCREW-MACHINE, 10-32 X 1 1/14 PPH ZINK	BATH A-23 - B-02 BEDROOM B-03 - B-06 CHASSIS B-07 - B-18 C C & PAD B-19 - C-06 DINETTE C-07 - C-08 DRIVERS C-09 - C-16 ELECTRICAL C-17 - C-24
	056 ! 34-02-000 092321-01-000 077955-01-000 084884-01-000 000H16-04-069 069592-02-000 063729-04-000 063729-01-000	EA HOLDER-RING, 1.5" ID PIPE SIZE - STEEL FT INSULATION-FIBERGLASS, W/ALUMINUM FOIL EA J CLIP-VINYL COATED, 3/8" USED I'V WIRING TO CLEARANCE LIGHTS EA PLUG-BRASS, 3/8" EA RIVET-POP, AL 1/8 X 313-375 EA RIVET-T (POP) 1/4X 093-156 EA RIVNUT, 10-32 UNF - 010-,080 EA RIVNUT, 1/4 X 20 UNC - 030-125	086763-01-000 000G19-10-08B 000G19-10-10B 000G50-04-12B 081908-01-000 089371-01-000 000G19-10-20B 000G18-08-16B	EA SCREW-MACH, 10 - 32 X 1/4 PTH EA SCREW-MACH, 10-32 X 1/2 PPH ZN EA SCREW-MACH, 10-32 X 5/8 - PPH - ZINC EA SCREW-MACH, 1/4-20 X 3/4 PPH ZN EA SCREW-MACH 6-32 X 62 W/NYLOCK EA SCREW-MACH 8-32 X 5/16 ZN EA SCREW-MACHINE, 10-32 X 1 1/14 PPH ZINK EA SCREW-MACHINE, 8 X 32 X 1, PPH ZN	BATH A-23 - B-02 BEDROOM B-03 - B-06 CHASSIS B-07 - B-18 C C & PAD B-19 - C-06 DINETTE C-07 - C-08 DRIVERS C-09 - C-16 ELECTRICAL C-17 - C-24 EXTERICA BODY D-01 - D-08
	056134-02-000 092321-01-000 077955-01-000 084884-01-000 000H16-04-069 069592-02-000 063729-04-000 063729-01-000 008401-01-000	EA HOLDER-RING, 1.5" ID PIPE SIZE - STEEL FT INSULATION-FIBERGLASS, W/ALUMINUM FOIL EA J CLIP-VINYL COATED, 3/8" USED I'V WIRING TO CLEARANCE LIGHTS EA PLUG-BRASS, 3/8" EA RIVET-POP, AL 1/8 X 313-375 EA RIVET-T (POP) 1/4X 093-156 EA RIVNUT, 10-32 UNF - 010-080 EA RIVNUT, 1/4 X 20 UNC - 030-125 EA STRAP-CONDUIT, 3/4" - 1 HOLE - GALVANIZED STEEL	086763-01-000 000G19-10-08B 000G19-10-10B 000G50-04-12B 081908-01-000 089371-01-000 000G19-10-20B 000G18-08-16B 075908-01-000	EA SCREW-MACH, 10 - 32 X 1/4 PTH EA SCREW-MACH, 10-32 X 1/2 PPH ZN EA SCREW-MACH, 10-32 X 5/8 - PPH - ZINC EA SCREW-MACH, 1/4-20 X 3/4 PPH ZN EA SCREW-MACH 6-32X 62 W/NYLOCK EA SCREW-MACH 8-32X3 5/16 ZN EA SCREW-MACHINE, 10-32 X 1 1/14 PPH ZINK EA SCREW-MACHINE, 8 X 32 X 1, PPH ZN EA SCREW-MACHINE, 8 X 32 X 1, PPH ZN EA SCREW-MACH-10-32X 56PTH(SEMS	BATH A-23 - B-02 BEDROOM B-03 - B-06 CHASSIS B-07 - B-18 C C & PAD B-19 - C-06 DINETTE C-07 - C-08 DRIVERS C-09 - C-16 ELECTRICAL C-17 - C-24 EXTERICA BODY D-01 - D-08 GALLEY C-09 - D-16
	056134-02-000 092321-01-000 077955-01-000 084884-01-000 000H16-04-069 069592-02-000 063729-04-000 063729-01-000 008401-01-000 008343-02-000	EA HOLDER-RING, 1.5" ID PIPE SIZE - STEEL FT INSULATION-FIBERGLASS, W/ALUMINUM FOIL EA J CLIP-VINYL COATED, 3/8" USED I'V WIRING TO CLEARANCE LIGHTS EA PLUG-BRASS, 3/8" EA RIVET-POP, AL 1/8 X 313-375 EA RIVET-T (POP) 1/4X 093-156 EA RIVNUT, 10-32 UNF - 010-080 EA RIVNUT, 1/4 X 20 UNC - 030-125 EA STRAP-CONDUIT, 3/4" - 1 HOLE - GALVANIZED STEEL EA TIE-WIRE, 14"	086763-01-000 000G19-10-08B 000G19-10-10B 000G50-04-12B 081908-01-000 089371-01-000 000G19-10-20B 000G18-08-16B 075908-01-000 000G53-04-06B	EA SCREW-MACH, 10 - 32 X 1/4 PTH EA SCREW-MACH, 10-32 X 1/2 PPH ZN EA SCREW-MACH, 10-32 X 5/8 - PPH - ZINC EA SCREW-MACH, 1/4-20 X 3/4 PPH ZN EA SCREW-MACH 6-32X 62 W/NYLOCK EA SCREW-MACH 8-32X3 5/16 ZN EA SCREW-MACHINE, 10-32 X 1 1/14 PPH ZINK EA SCREW-MACHINE, 8 X 32 X 1, PPH ZN EA SCREW-MACH-10-32X 56PTH(SEMS EA SCREW-MACH-1/4-20X3/8 PPH 2N	BATH A-23 - B-02 BEDROOM B-03 - B-06 CHASSIS B-07 - B-18 C C & PAD B-19 - C-06 DINETTE C-07 - C-08 DRIVERS C-09 - C-16 ELECTRICAL C-17 - C-24 EXTERICA BODY D-01 - D-08 GALLEY C-09 - D-16 HEATING & A/C D-17 - D-20
	056134-02-000 092321-01-000 077955-01-000 084884-01-000 000H16-04-069 069592-02-000 063729-04-000 063729-01-000 008401-01-000	EA HOLDER-RING, 1.5" ID PIPE SIZE - STEEL FT INSULATION-FIBERGLASS, W/ALUMINUM FOIL EA J CLIP-VINYL COATED, 3/8" USED I'V WIRING TO CLEARANCE LIGHTS EA PLUG-BRASS, 3/8" EA RIVET-POP, AL 1/8 X 313-375 EA RIVET-T (POP) 1/4X 093-156 EA RIVNUT, 10-32 UNF - 010-080 EA RIVNUT, 1/4 X 20 UNC - 030-125 EA STRAP-CONDUIT, 3/4" - 1 HOLE - GALVANIZED STEEL	086763-01-000 000G19-10-08B 000G19-10-10B 000G50-04-12B 081908-01-000 089371-01-000 000G19-10-20B 000G18-08-16B 075908-01-000 000G53-04-06B 000G18-08-22B	EA SCREW-MACH, 10 - 32 X 1/4 PTH EA SCREW-MACH, 10-32 X 5/8 - PPH ZN EA SCREW-MACH, 10-32 X 5/8 - PPH - ZINC EA SCREW-MACH, 1/4-20 X 3/4 PPH ZN EA SCREW-MACH 6-32X 62 W/NYLOCK EA SCREW-MACH 8-32X3 5/16 ZN EA SCREW-MACHINE, 10-32 X 1 1/14 PPH ZINK EA SCREW-MACHINE, 8 X 32 X 1, PPH ZN EA SCREW-MACH-10-32X 56PTH(SEMS EA SCREW-MACH-1/4-20X3/8 PPH 2N EA SCREW-MACH-8-32X1 3/8 PPH ZN	BATH A-23 - B-02 BEDROOM B-03 - B-06 CHASSIS B-07 - B-18 C C & PAD B-19 - C-06 DINETTE C-07 - C-08 DRIVERS C-09 - C-16 ELECTRICAL C-17 - C-24 EXTERICR BODY D-01 - D-08 GALLEY D-09 - D-16 HEATING & A/C D-17 - D-20 INTERIOR FINISH D-21 - E-01
	056134-02-000 092321-01-000 077955-01-000 084884-01-000 000H16-04-069 069592-02-000 063729-04-000 063729-01-000 008401-01-000 008343-02-000	HOLDER-RING, 1.5" ID PIPE SIZE - STEEL INSULATION-FIBERGLASS, W/ALUMINUM FOIL J CLIP-VINYL COATED, 3/8" USED I'V WIRING TO CLEARANCE LIGHTS EA PLUG-BRASS, 3/8" EA RIVET-POP, AL 1/8 X 313-375 EA RIVET-T (POP) 1/4X 093-156 EA RIVNUT, 10-32 UNF - 010-080 EA RIVNUT, 1/4 X 20 UNC - 030-125 EA STRAP-CONDUIT, 3/4" - 1 HOLE - GALVANIZED STEEL EA TIE-WIRE, 14" EA TIE-WIRE, 6"	086763-01-000 000G19-10-08B 000G19-10-10B 000G50-04-12B 081908-01-000 089371-01-000 000G19-10-20B 000G18-08-16B 075908-01-000 000G53-04-06B 000G18-08-22B 000G39-10-20B	EA SCREW-MACH, 10 - 32 X 1/4 PTH EA SCREW-MACH, 10-32 X 5/8 - PPH - ZINC EA SCREW-MACH, 10-32 X 5/8 - PPH - ZINC EA SCREW-MACH, 1/4-20 X 3/4 PPH ZN EA SCREW-MACH 6-32X 62 W/NYLOCK EA SCREW-MACH 8-32X3 5/16 ZN EA SCREW-MACHINE, 10-32 X 1 1/14 PPH ZINK EA SCREW-MACHINE, 8 X 32 X 1, PPH ZN EA SCREW-MACH-10-32X 56PTH(SEMS EA SCREW-MACH-1/4-20X3/8 PPH 2N EA SCREW-MACH-8-32X1 3/8 PPH ZN EA SCREW-MACH-8-32X1 3/8 PPH ZN	BATH A-23 - B-02 BEDROOM B-03 - B-06 CHASSIS B-07 - B-18 C C & PAD B-19 - C-06 DINETTE C-07 - C-08 DRIVERS C-09 - C-16 ELECTRICAL C-17 - C-24 EXTERICR BODY D-01 - D-08 GALLEY C-09 - D-16 HEATING & A/C D-17 - D-20 INTERIOR FINISH D-21 - E-01 LABEL E-02 - E-10
	056134-02-000 092321-01-000 077955-01-000 084884-01-000 000H16-04-069 069592-02-000 063729-04-000 063729-01-000 008401-01-000 008343-02-000	HOLDER-RING, 1.5" ID PIPE SIZE - STEEL INSULATION-FIBERGLASS, W/ALUMINUM FOIL J CLIP-VINYL COATED, 3/8" USED I'V WIRING TO CLEARANCE LIGHTS PLUG-BRASS, 3/8" EA RIVET-POP, AL 1/8 X 313-375 EA RIVET-T (POP) 1/4X 093-156 EA RIVNUT, 10-32 UNF - 010-080 EA RIVNUT, 1/4 X 20 UNC - 030-125 EA STRAP-CONDUIT, 3/4" - 1 HOLE - GALVANIZED STEEL EA TIE-WIRE, 14" EA TIE-WIRE, 6"	086763-01-000 000G19-10-08B 000G19-10-10B 000G50-04-12B 081908-01-000 089371-01-000 000G19-10-20B 000G18-08-16B 075908-01-000 000G53-04-06B 000G18-08-22B 000G39-10-20B	EA SCREW-MACH, 10 - 32 X 1/4 PTH EA SCREW-MACH, 10-32 X 5/8 - PPH - ZINC EA SCREW-MACH, 10-32 X 5/8 - PPH - ZINC EA SCREW-MACH, 1/4-20 X 3/4 PPH ZN EA SCREW-MACH 6-32X 62 W/NYLOCK EA SCREW-MACH 8-32X3 5/16 ZN EA SCREW-MACHINE, 10-32 X 1 1/14 PPH ZINK EA SCREW-MACHINE, 8 X 32 X 1, PPH ZN EA SCREW-MACH-10-32X 56PTH(SEMS EA SCREW-MACH-1/4-20X3/8 PPH 2N EA SCREW-MACH-8-32X1 3/8 PPH ZN EA SCREW-MACH-8-32X1 3/8 PPH ZN EA SCREW-SF/DR, 10-16 X 1 1/4 PPH ZN EA SCREW-SF/DR, 10-16 X 3/4 PPH - BEIGE	BATH A-23 - B-02 BEDROOM B-03 - B-06 CHASSIS B-07 - B-18 C C & PAD B-19 - C-06 DINETTE C-07 - C-08 DRIVERS C-09 - C-16 ELECTRICAL C-17 - C-24 EXTERICR BODY D-01 - D-08 GALLEY D-09 - D-16 HEATING & A/C D-17 - D-20 INTERIOR FINISH D-21 - E-01 LABEL E-02 - E-10 LP E-11
	056134-02-000 092321-01-000 077955-01-000 084884-01-000 000H16-04-069 069592-02-000 063729-04-000 063729-01-000 008401-01-000 008343-01-000	HOLDER-RING, 1.5" ID PIPE SIZE - STEEL INSULATION-FIBERGLASS, W/ALUMINUM FOIL J CLIP-VINYL COATED, 3/8" USED I'V WIRING TO CLEARANCE LIGHTS PLUG-BRASS, 3/8" EA RIVET-POP, AL 1/8 X 313-375 EA RIVET-T (POP) 1/4X 093-156 EA RIVNUT, 10-32 UNF - 010-080 EA RIVNUT, 1/4 X 20 UNC - 030-125 EA STRAP-CONDUIT, 3/4" - 1 HOLE - GALVANIZED STEEL EA TIE-WIRE, 14" EA TIE-WIRE, 6" SCREWS	086763-01-000 000G19-10-08B 000G19-10-10B 000G50-04-12B 081908-01-000 089371-01-000 000G19-10-20B 000G18-08-16B 075908-01-000 000G53-04-06B 000G18-08-22B 000G39-10-20B 000G39-10-12R	EA SCREW-MACH, 10 - 32 X 1/4 PTH EA SCREW-MACH, 10-32 X 5/8 - PPH - ZINC EA SCREW-MACH, 10-32 X 5/8 - PPH - ZINC EA SCREW-MACH, 1/4-20 X 3/4 PPH ZN EA SCREW-MACH 6-32X 62 W/NYLOCK EA SCREW-MACH 8-32X3 5/16 ZN EA SCREW-MACHINE, 10-32 X 1 1/14 PPH ZINK EA SCREW-MACHINE, 8 X 32 X 1, PPH ZN EA SCREW-MACH-10-32X 56PTH(SEMS EA SCREW-MACH-1/4-20X3/8 PPH 2N EA SCREW-MACH-8-32X1 3/8 PPH ZN EA SCREW-MACH-8-32X1 3/8 PPH ZN EA SCREW-SF/DR, 10-16 X 1 1/4 PPH ZN EA SCREW-SF/DR, 10-16 X 3/4 PPH - BEIGE EA SCREW-SF/DR, 10-16 X 3/4 PPH - BLACK	BATH A-23 - B-02 BEDROOM B-03 - B-06 CHASSIS B-07 - B-18 C C & PAD B-19 - C-06 DINETTE C-07 - C-08 DRIVERS C-09 - C-16 ELECTRICAL C-17 - C-24 EXTERICR BODY D-01 - D-08 GALLEY D-09 - D-16 HEATING & A/C D-17 - D-20 INTERIOR FINISH D-21 - E-01 LABEL E-02 - E-10 LP E-11 LOUNGE E-12 - E-13
KEY	056:134-02-000 092321-01-000 077955-01-000 084884-01-000 000H16-04-069 069592-02-000 063729-04-000 063729-01-000 008401-01-000 008343-02-000 008343-01-000	EA HOLDER-RING, 1.5' ID PIPE SIZE - STEEL FT INSULATION-FIBERGLASS, W/ALUMINUM FOIL EA J CLIP-VINYL COATED, 3/8' USED I'V WIRING TO CLEARANCE LIGHTS EA PLUG-BRASS, 3/8' EA RIVET-POP, AL 1/8 X 313-375 EA RIVET-T (POP) 1/4X 093-156 EA RIVNUT, 10-32 UNF - 010-080 EA RIVNUT, 1/4 X 20 UNC - 030-125 EA STRAP-CONDUIT, 3/4' - 1 HOLE - GALVANIZED STEEL EA TIE-WIRE, 14' EA TIE-WIRE, 6' SCREWS UM DESCRIPTION	086763-01-000 000G19-10-08B 000G19-10-10B 000G50-04-12B 081908-01-000 089371-01-000 000G19-10-20B 000G18-08-16B 075908-01-000 000G53-04-06B 000G18-08-22B 000G39-10-20B 000G39-10-12R 000G39-10-12D	EA SCREW-MACH, 10 - 32 X 1/4 PTH EA SCREW-MACH, 10-32 X 5/8 - PPH - ZINC EA SCREW-MACH, 10-32 X 5/8 - PPH - ZINC EA SCREW-MACH, 1/4-20 X 3/4 PPH ZN EA SCREW-MACH 6-32X 62 W/NYLOCK EA SCREW-MACH 8-32X3 5/16 ZN EA SCREW-MACHINE, 10-32 X 1 1/14 PPH ZINK EA SCREW-MACHINE, 8 X 32 X 1, PPH ZN EA SCREW-MACH-10-32X 56PTH(SEMS EA SCREW-MACH-1/4-20X3/8 PPH 2N EA SCREW-MACH-8-32X1 3/8 PPH ZN EA SCREW-MACH-8-32X1 3/8 PPH ZN EA SCREW-SF/DR, 10-16 X 1 1/4 PPH ZN EA SCREW-SF/DR, 10-16 X 3/4 PPH - BEIGE EA SCREW-SF/DR, 10-16 X 3/4 PPH - BLACK EA SCREW-SF/DR, 6-20 X 1 PPH - BLACK	BATH A-23 - B-02 BEDROOM B-03 - B-06 CHASSIS B-07 - B-18 C C & PAD B-19 - C-06 DINETTE C-07 - C-08 DRIVERS C-09 - C-16 ELECTRICAL C-17 - C-24 EXTERICA BODY D-01 - D-08 GALLEY D-09 - D-16 HEATING & A/C D-17 - D-20 INTERIOR FINISH D-21 - E-01 LABEL E-02 - E-10 LP E-11 LOUNGE E-12 - E-13 SEALANTS & FASTENERS E-14 - E-16
KEY	056134-02-000 092321-01-010 077955-01-000 084884-01-000 000H16-04-069 063729-04-000 063729-01-000 008401-01-000 008343-02-000 008343-01-000	EA HOLDER-RING, 1.5° ID PIPE SIZE - STEEL FT INSULATION-FIBERGLASS, WALUMINUM FOIL EA J CLIP-VINYL COATED, 3/8° USED I'V WIRING TO CLEARANCE LIGHTS EA PLUG-BRASS, 3/8° EA RIVET-POP, AL 1/8 X 313- 375 EA RIVET-T (POP) 1/4X 093- 156 EA RIVNUT, 10-32 UNF - 010- 080 EA RIVNUT, 1/4 X 20 UNC - 030- 125 EA STRAP-CONDUIT, 3/4° - 1 HOLE - GALVANIZED STEEL EA TIE-WIRE, 14° EA TIE-WIRE, 6° SCREWS UM DESCRIPTION EA SCREW, 10-12 X 1 1/2 PPH - ZN	086763-01-000 000G19-10-08B 000G19-10-10B 000G50-04-12B 081908-01-000 089371-01-000 000G19-10-20B 000G18-08-16B 075908-01-000 000G53-04-06B 000G18-08-22B 000G39-10-20B 000G39-10-12D 000G39-06-16T	EA SCREW-MACH, 10 - 32 X 1/4 PTH EA SCREW-MACH, 10-32 X 5/8 - PPH - ZINC EA SCREW-MACH, 10-32 X 5/8 - PPH - ZINC EA SCREW-MACH, 1/4-20 X 3/4 PPH ZN EA SCREW-MACH 6-32X 62 W/NYLOCK EA SCREW-MACH 8-32X3 5/16 ZN EA SCREW-MACHINE, 10-32 X 1 1/14 PPH ZINK EA SCREW-MACHINE, 8 X 32 X 1, PPH ZN EA SCREW-MACH-10-32X 56PTH(SEMS EA SCREW-MACH-1/4-20X3/8 PPH 2N EA SCREW-MACH-8-32X1 3/8 PPH ZN EA SCREW-SF/DR, 10-16 X 1 1/4 PPH ZN EA SCREW-SF/DR, 10-16 X 3/4 PPH - BEIGE EA SCREW-SF/DR, 10-16 X 3/4 PPH - BLACK EA SCREW-SF/DR, 6-20 X 1 PPH - BLACK EA SCREW-SF/DR, 6-20 X 1 PPH - BLACK	BATH A-23 - B-02 BEDROOM B-03 - B-06 CHASSIS B-07 - B-18 C C & PAD B-19 - C-06 DINETTE C-07 - C-08 DRIVERS C-09 - C-16 ELECTRICAL C-17 - C-24 EXTERICR BODY D-01 - D-08 GALLEY D-09 - D-16 HEATING & A/C D-17 - D-20 INTERIOR FINISH D-21 - E-01 LABEL E-02 - E-10 LP E-11 LOUNGE E-12 - E-13 SEALANTS & FASTENERS E-14 - E-16 WATER & SEWAGE E-17 - E-21
KEY	056!34-02-000: 092321-01-000 077955-01-000 084884-01-06:) 000H16-04-06: 069592-02-000: 063729-04-000 063729-01-000 008401-01-000 008343-02-000 008343-01-000	EA HOLDER-RING, 1.5" ID PIPE SIZE - STEEL FT INSULATION-FIBERGLASS, WALUMINUM FOIL EA J CLIP-VINYL COATED, 3/8" USED I'V WIRING TO CLEARANCE LIGHTS EA PLUG-BRASS, 3/8" EA RIVET-POP, AL 1/8 X 313-375 EA RIVET-T (POP) 1/4X 093-156 EA RIVNUT, 10-32 UNF - 010-080 EA RIVNUT, 1/4 X 20 UNC - 030-125 EA STRAP-CONDUIT 3/4" - 1 HOLE - GALVANIZED STEEL EA TIE-WIRE, 14" EA TIE-WIRE, 6" SCREWS J/M DESCRIPTION EA SCREW, 10-12 X 1 1/2 PPH - ZN EA SCREW, 10-12 X 1 PPH - DARK BROWN	086763-01-000 000G19-10-08B 000G19-10-10B 000G50-04-12B 081908-01-000 089371-01-000 000G19-10-20B 000G18-08-16B 075908-01-000 000G53-04-06B 000G18-08-22B 000G39-10-20B 000G39-10-12P 000G39-06-16T 000G39-06-10T	EA SCREW-MACH, 10-32 X 1/4 PTH EA SCREW-MACH, 10-32 X 5/8 - PPH - ZINC EA SCREW-MACH, 10-32 X 5/8 - PPH - ZINC EA SCREW-MACH, 1/4-20 X 3/4 PPH ZN EA SCREW-MACH 6-32X 62 W/NYLOCK EA SCREW-MACH 8-32X3 5/16 ZN EA SCREW-MACHINE, 10-32 X 1 1/14 PPH ZINK EA SCREW-MACHINE, 8 X 32 X 1, PPH ZN EA SCREW-MACH-10-32X 56PTH(SEMS EA SCREW-MACH-1/4-20X3/8 PPH 2N EA SCREW-MACH-8-32X1 3/8 PPH ZN EA SCREW-SF/DR, 10-16 X 1 1/4 PPH ZN EA SCREW-SF/DR, 10-16 X 3/4 PPH - BEIGE EA SCREW-SF/DR, 10-16 X 3/4 PPH - BLACK EA SCREW-SF/DR, 6-20 X 1 PPH - BLACK EA SCREW-SF/DR, 6-20 X 5/8 PPH - BLACK	BATH A-23 - B-02 BEDROOM B-03 - B-06 CHASSIS B-07 - B-18 C C & PAD B-19 - C-06 DINETTE C-07 - C-08 DRIVERS C-09 - C-16 ELECTRICAL C-17 - C-24 EXTERICR BODY D-01 - D-08 GALLEY D-09 - D-16 HEATING & A/C D-17 - D-20 INTERIOR FINISH D-21 - E-01 LABEL E-02 - E-10 LP E-11 LOUNGE E-12 - E-13 SEALANTS & FASTENERS E-14 - E-16 WATER & SEWAGE E-17 - E-21 WINDOW, VENT AND
KEY	056:134-02-000-092321-01-000-077955-01-000-084884-01-000-063729-04-000-063729-04-000-008343-02-000-008343-01-000-000667-10-248-000G67-10-168-000G67-10-168-000-000-000-00-00-00-00-00-00-00-00-00	EA HOLDER-RING, 1.5' ID PIPE SIZE - STEEL FT INSULATION-FIBERGLASS, W/ALUMINUM FOIL EA J CLIP-VINYL COATED, 3/8' USED I'V WIRING TO CLEARANCE LIGHTS EA PLUG-BRASS, 3/8' EA RIVET-POP, AL 1/8 X 313-375 EA RIVET-T (POP) 1/4X 093-156 EA RIVNUT, 10-32 UNF - 010080 EA RIVNUT, 1/4 X 20 UNC - 030-125 EA STRAP-CONDUIT, 3/4' - 1 HOLE - GALVANIZED STEEL EA TIE-WIRE, 14' EA TIE-WIRE, 6' SCREWS UM DESCRIPTION EA SCREW, 10-12 X 1 1/2 PPH - ZN EA SCREW, 10-12 X 1 PPH - DARK BROWN EA SCREW, 10-12 X 1 PPH - ZN	086763-01-000 000G19-10-08B 000G19-10-10B 000G50-04-12B 081908-01-000 089371-01-000 000G19-10-20B 000G18-08-16B 075908-01-000 000G53-04-06B 000G39-10-20B 000G39-10-12R 000G39-10-12D 000G39-06-10T 000G39-08-24B 000G39-08-16E	EA SCREW-MACH, 10-32 X 1/4 PTH EA SCREW-MACH, 10-32 X 5/8 - PPH - ZINC EA SCREW-MACH, 10-32 X 5/8 - PPH - ZINC EA SCREW-MACH, 1/4-20 X 3/4 PPH ZN EA SCREW-MACH 6-32X 62 W/NYLOCK EA SCREW-MACH 8-32X3 5/16 ZN EA SCREW-MACHINE, 10-32 X 1 1/14 PPH ZINK EA SCREW-MACHINE, 8 X 32 X 1, PPH ZN EA SCREW-MACH-10-32X 56PTH(SEMS EA SCREW-MACH-1/4-20X3/8 PPH 2N EA SCREW-MACH-8-32X1 3/8 PPH ZN EA SCREW-SF/DR, 10-16 X 1 1/4 PPH ZN EA SCREW-SF/DR, 10-16 X 3/4 PPH - BEIGE EA SCREW-SF/DR, 10-16 X 3/4 PPH - BLACK EA SCREW-SF/DR, 6-20 X 1 PPH - BLACK EA SCREW-SF/DR, 6-20 X 5/8 PPH - BLACK EA SCREW-SF/DR, 6-20 X 5/8 PPH - BLACK EA SCREW-SF/DR, 8-18 X 1 1/2 PPH ZN EA SCREW-SF/DR, 8-18 X 1 1/2 PPH ZN EA SCREW-SF/DR, 8-18 X 1 PPH CHROME	BATH A-23 - B-02 BEDROOM B-03 - B-06 CHASSIS B-07 - B-18 C C & PAD B-19 - C-06 DINETTE C-07 - C-08 DRIVERS C-09 - C-16 ELECTRICAL C-17 - C-24 EXTERICR BODY D-01 - D-08 GALLEY D-09 - D-16 HEATING & A/C D-17 - D-20 INTERIOR FINISH D-21 - E-01 LABEL E-02 - E-10 LP E-11 LOUNGE E-12 - E-13 SEALANTS & FASTENERS E-14 - E-16 WATER & SEWAGE E-17 - E-21
KEY	056:134-02-000 092321-01-010 077955-01-000 084884-01-000 000H16-04-069 063729-04-000 063729-01-000 008401-01-000 008343-01-000 008343-01-000 PART NUMBER 000G67-10-16P 000G67-10-16B 000G67-10-08B	EA HOLDER-RING, 1.5" ID PIPE SIZE - STEEL FT INSULATION-FIBERGLASS, W/ALUMINUM FOIL EA J CLIP-VINYL COATED, 3/8" USED I'V WIRING TO CLEARANCE LIGHTS EA PLUG-BRASS, 3/8" EA RIVET-POP, AL 1/8 X 313-375 EA RIVET-T (POP) 1/4X 093-156 EA RIVNUT, 10-32 UNF - 010-080 EA RIVNUT, 10-4 X 20 UNC - 030-125 EA STRAP-CONDUIT, 3/4" - 1 HOLE - GALVANIZED STEEL EA TIE-WIRE, 14" EA TIE-WIRE, 6" SCREWS J/M DESCRIPTION EA SCREW, 10-12 X 1 1/2 PPH - ZN EA SCREW, 10-12 X 1 PPH - DARK BROWN EA SCREW, 10-12 X 1 PPH - ZN	086763-01-000 000G19-10-08B 000G19-10-10B 000G50-04-12B 081908-01-000 089371-01-000 000G19-10-20B 000G18-08-16B 075908-01-000 000G53-04-06B 000G39-10-12B 000G39-10-12B 000G39-10-12B 000G39-06-16T 000G39-08-24B 000G39-08-16E	EA SCREW-MACH, 10 - 32 X 1/4 PTH EA SCREW-MACH, 10-32 X 5/8 - PPH - ZINC EA SCREW-MACH, 10-32 X 5/8 - PPH - ZINC EA SCREW-MACH, 1/4-20 X 3/4 PPH ZN EA SCREW-MACH 6-32X 62 W/NYLOCK EA SCREW-MACH 8-32X3 5/16 ZN EA SCREW-MACHINE, 10-32 X 1 1/14 PPH ZINK EA SCREW-MACHINE, 8 X 32 X 1, PPH ZN EA SCREW-MACH-10-32X 56PTH(SEMS EA SCREW-MACH-1/4-20X3/8 PPH 2N EA SCREW-MACH-8-32X1 3/8 PPH ZN EA SCREW-SF/DR, 10-16 X 1 1/4 PPH ZN EA SCREW-SF/DR, 10-16 X 3/4 PPH - BEIGE EA SCREW-SF/DR, 10-16 X 3/4 PPH - BLACK EA SCREW-SF/DR, 6-20 X 1 PPH - BLACK EA SCREW-SF/DR, 6-20 X 5/8 PPH - BLACK EA SCREW-SF/DR, 8-18 X 1 1/2 PPH ZN EA SCREW-SF/DR, 8-18 X 1 PPH CHROME EA SCREW-SF/DR, 8-18 X 1 PPH CHROME EA SCREW-SF/DR, 8-18 X 1 PPH CHROME	BATH A-23 - B-02 BEDROOM B-03 - B-06 CHASSIS B-07 - B-18 C C & PAD B-19 - C-06 DINETTE C-07 - C-08 DRIVERS C-09 - C-16 ELECTRICAL C-17 - C-24 EXTERICR BODY D-01 - D-08 GALLEY D-09 - D-16 HEATING & A/C D-17 - D-20 INTERIOR FINISH D-21 - E-01 LABEL E-02 - E-10 LP E-11 LOUNGE E-12 - E-13 SEALANTS & FASTENERS E-14 - E-16 WATER & SEWAGE E-17 - E-21 WINDOW, VENT AND
KEY	056:134-02-COC 092321-01-0/10 077955-01-0(-0 084884-01-0C-) 000H16-04-06-R 069592-02-00(-) 063729-04-000 063729-01-000 008401-01-000 008343-01-000 PART NUMBER 000G67-10-16-P 000G67-10-16-B 000G67-10-08-B 000G67-10-08-R	EA HOLDER-RING, 1.5" ID PIPE SIZE - STEEL FT INSULATION-FIBERGLASS, WALUMINUM FOIL EA J CLIP-VINYL COATED, 3/8" USED I'V WIRING TO CLEARANCE LIGHTS EA PLUG-BRASS, 3/8" EA RIVET-POP, AL 1/8 X 313-375 EA RIVET-T (POP) 1/4X 093-156 EA RIVNUT, 10-32 UNF - 010-080 EA RIVNUT, 1/4 X 20 UNC - 030-125 EA STRAP-CONDUIT, 3/4" - 1 HOLE - GALVANIZED STEEL EA TIE-WIRE, 14" EA TIE-WIRE, 6" SCREWS UMM DESCRIPTION EA SCREW, 10-12 X 1 1/2 PPH - ZN EA SCREW, 10-12 X 1 PPH - DARK BROWN EA SCREW, 10-12 X 1 PPH - ZN EA SCREW, 10-12 X 1/2 PPH - ZN EA SCREW, 10-12 X 1/2 PPH - BEIGE - TYPE A	086763-01-000 000G19-10-08B 000G19-10-10B 000G50-04-12B 081908-01-000 089371-01-000 000G19-10-20B 000G18-08-16B 075908-01-000 000G53-04-06B 000G39-10-20B 000G39-10-12P 000G39-10-12P 000G39-06-16T 000G39-08-16E 000G39-08-16E	EA SCREW-MACH, 10 - 32 X 1/4 PTH EA SCREW-MACH, 10-32 X 5/8 - PPH - ZINC EA SCREW-MACH, 10-32 X 5/8 - PPH - ZINC EA SCREW-MACH, 1/4-20 X 3/4 PPH ZN EA SCREW-MACH 6-32X 62 W/NYLOCK EA SCREW-MACH 8-32X3 5/16 ZN EA SCREW-MACHINE, 10-32 X 1 1/14 PPH ZINK EA SCREW-MACHINE, 8 X 32 X 1, PPH ZN EA SCREW-MACH-10-32X 56PTH(SEMS EA SCREW-MACH-1/4-20X3/8 PPH 2N EA SCREW-MACH-8-32X1 3/8 PPH ZN EA SCREW-SF/DR, 10-16 X 1 1/4 PPH ZN EA SCREW-SF/DR, 10-16 X 3/4 PPH - BLACK EA SCREW-SF/DR, 6-20 X 1 PPH - BLACK EA SCREW-SF/DR, 6-20 X 1 PPH - BLACK EA SCREW-SF/DR, 8-18 X 1 1/2 PPH ZN EA SCREW-SF/DR, 8-18 X 1 PPH CHROME EA SCREW-SF/DR, 8-18 X 1 PPH ZN	BATH A-23 - B-02 BEDROOM B-03 - B-06 CHASSIS B-07 - B-18 C C & PAD B-19 - C-06 DINETTE C-07 - C-08 DRIVERS C-09 - C-16 ELECTRICAL C-17 - C-24 EXTERICR BODY D-01 - D-08 GALLEY C-09 - D-16 HEATING & A/C D-17 - D-20 INTERIOR FINISH D-21 - E-01 LABEL E-02 - E-10 LP E-11 LOUNGE E-12 - E-13 SEALANTS & FASTENERS E-14 - E-16 WATER & SEWAGE E-17 - E-21 WINDOW, VENT AND
KEY	056:34-02-COC 092321-01-0:00 077955-01-0:00 084884-01-0:00 000H16-04-06:R 069592-02-000 063729-04-000 063729-01-000 008401-01-000 008343-02-000 008343-01-000 PART NUMBER 000G67-10-16:P 000G67-10-16:B 000G67-10-08:R 000G67-10-08:R	EA HOLDER-RING, 1.5' ID PIPE SIZE - STEEL FT INSULATION-FIBERGLASS, W/ALUMINUM FOIL EA J CLIP-VINYL COATED, 3/8' USED I'V WIRING TO CLEARANCE LIGHTS EA PLUG-BRASS, 3/8' EA RIVET-POP, AL 1/8 X 313-375 EA RIVET-T (POP) 1/4X 093-156 EA RIVNUT, 10-32 UNF - 010-080 EA RIVNUT, 1/4 X 20 UNC - 030-125 EA STRAP-CONDUIT 3/4' - 1 HOLE - GALVANIZED STEEL EA TIE-WIRE, 14' EA TIE-WIRE, 6' SCREWS UM DESCRIPTION EA SCREW, 10-12 X 1 1/2 PPH - ZN EA SCREW, 10-12 X 1 PPH - DARK BROWN EA SCREW, 10-12 X 1 PPH - ZN EA SCREW, 10-12 X 1/2 PPH ZN EA SCREW, 10-12 X 1/2 PPH BEIGE - TYPE A EA SCREW, 10-12 X 3/4 - PPH ZN	086763-01-000 000G19-10-08B 000G19-10-10B 000G50-04-12B 081908-01-000 089371-01-000 000G19-10-20B 000G18-08-16B 075908-01-000 000G53-04-06B 000G39-10-12B 000G39-10-12B 000G39-06-16T 000G39-08-16B 000G39-08-16B 000G39-08-16B	EA SCREW-MACH, 10 - 32 X 1/4 PTH EA SCREW-MACH, 10-32 X 1/2 PPH ZN EA SCREW-MACH, 10-32 X 5/8 - PPH - ZINC EA SCREW-MACH, 1/4-20 X 3/4 PPH ZN EA SCREW-MACH 6-32X 62 W/NYLOCK EA SCREW-MACH 8-32X3 5/16 ZN EA SCREW-MACHINE, 10-32 X 1 1/14 PPH ZINK EA SCREW-MACHINE, 8 X 32 X 1, PPH ZN EA SCREW-MACH-10-32X 56PTH(SEMS EA SCREW-MACH-1/4-20X3/8 PPH 2N EA SCREW-MACH-8-32X1 3/8 PPH ZN EA SCREW-SF/DR, 10-16 X 1 1/4 PPH ZN EA SCREW-SF/DR, 10-16 X 3/4 PPH - BLACK EA SCREW-SF/DR, 6-20 X 1 PPH - BLACK EA SCREW-SF/DR, 6-20 X 5/8 PPH - BLACK EA SCREW-SF/DR, 8-18 X 1 PPH CHROME EA SCREW-SF/DR, 8-18 X 1 PPH CHROME EA SCREW-SF/DR, 8-18 X 1 PPH - BLACK	BATH A-23 - B-02 BEDROOM B-03 - B-06 CHASSIS B-07 - B-18 C C & PAD B-19 - C-06 DINETTE C-07 - C-08 DRIVERS C-09 - C-16 ELECTRICAL C-17 - C-24 EXTERICR BODY D-01 - D-08 GALLEY D-09 - D-16 HEATING & A/C D-17 - D-20 INTERIOR FINISH D-21 - E-01 LABEL E-02 - E-10 LP E-11 LOUNGE E-12 - E-13 SEALANTS & FASTENERS E-14 - E-16 WATER & SEWAGE E-17 - E-21 WINDOW, VENT AND
KEY	056:134-02-COC 092321-01-0/10 077955-01-0(-0 084884-01-0C-) 000H16-04-06-R 069592-02-00(-063729-04-000 063729-04-000 063729-01-000 008401-01-000 008343-02-000 008343-01-000 PART NUMBER 000G67-10-16-P 000G67-10-16-B 000G67-10-08-R 000G67-10-08-R 000G67-10-10-B	EA HOLDER-RING, 1.5' ID PIPE SIZE - STEEL FT INSULATION-FIBERGLASS, W/ALUMINUM FOIL EA J CLIP-VINYL COATED, 3/8' USED I'V WIRING TO CLEARANCE LIGHTS EA PLUG-BRASS, 3/8' EA RIVET-POP, AL 1/8 X 313- 375 EA RIVET-T (POP) 1/4X 093- 156 EA RIVNUT, 10-32 UNF - 010- 080 EA RIVNUT, 1/4 X 20 UNC - 030- 125 EA STRAP-CONDUIT, 3/4' - 1 HOLE - GALVANIZED STEEL EA TIE-WIRE, 14" EA TIE-WIRE, 6' SCREWS UM DESCRIPTION EA SCREW, 10-12 X 1 1/2 PPH - ZN EA SCREW, 10-12 X 1 PPH - DARK BROWN EA SCREW, 10-12 X 1 PPH - ZN EA SCREW, 10-12 X 1/2 PPH ZN EA SCREW, 10-12 X 1/2 PPH BEIGE - TYPE A EA SCREW, 10-12 X 3/4 - PPH ZN EA SCREW, 10-12 X 5/8 PPH ZN - TYPE A	086763-01-000 000G19-10-08B 000G19-10-10B 000G50-04-12B 081908-01-000 089371-01-000 000G19-10-20B 000G18-08-16B 075908-01-000 000G53-04-06B 000G39-10-20B 000G39-10-12P 000G39-10-12D 000G39-06-16T 000G39-08-16E 000G39-08-16B 000G39-08-16B 000G39-08-16B	EA SCREW-MACH, 10-32 X 1/4 PTH EA SCREW-MACH, 10-32 X 1/2 PPH ZN EA SCREW-MACH, 10-32 X 5/8 - PPH - ZINC EA SCREW-MACH, 1/4-20 X 3/4 PPH ZN EA SCREW-MACH 6-32X 62 W/NYLOCK EA SCREW-MACH 8-32X3 5/16 ZN EA SCREW-MACHINE, 10-32 X 1 1/14 PPH ZINK EA SCREW-MACHINE, 8 X 32 X 1, PPH ZN EA SCREW-MACH-10-32X 56PTH(SEMS EA SCREW-MACH-1/4-20X3/8 PPH 2N EA SCREW-MACH-8-32X1 3/8 PPH ZN EA SCREW-SF/DR, 10-16 X 1 1/4 PPH ZN EA SCREW-SF/DR, 10-16 X 3/4 PPH - BLACK EA SCREW-SF/DR, 6-20 X 1 PPH - BLACK EA SCREW-SF/DR, 6-20 X 5/8 PPH - BLACK EA SCREW-SF/DR, 8-18 X 1 1/2 PPH ZN EA SCREW-SF/DR, 8-18 X 1 PPH CHROME EA SCREW-SF/DR, 8-18 X 1 PPH ZN EA SCREW-SF/DR, 8-18 X 1 PPH - BLACK EA SCREW-SF/DR, 8-18 X 1 PPH - BLACK EA SCREW-SF/DR, 8-18 X 1 PPH ZN EA SCREW-SF/DR, 8-18 X 1 PPH - BLACK	BATH A-23 - B-02 BEDROOM B-03 - B-06 CHASSIS B-07 - B-18 C C & PAD B-19 - C-06 DINETTE C-07 - C-08 DRIVERS C-09 - C-16 ELECTRICAL C-17 - C-24 EXTERICR BODY D-01 - D-08 GALLEY D-09 - D-16 HEATING & A/C D-17 - D-20 INTERIOR FINISH D-21 - E-01 LABEL E-02 - E-10 LP E-11 LOUNGE E-12 - E-13 SEALANTS & FASTENERS E-14 - E-16 WATER & SEWAGE E-17 - E-21 WINDOW, VENT AND
KEY	056!34-02-COC 092321-01-0/10 077955-01-0CU 084884-01-0C:) 000H16-04-06:R 069592-02-0OC: 063729-04-000 063729-01-000 008401-01-000 008343-02-000 008343-01-000 PART NUMBER 000G67-10-16B 000G67-10-16B 000G67-10-08R 000G67-10-12B 000G67-10-10B	EA HOLDER-RING, 1.5' ID PIPE SIZE - STEEL FT INSULATION-FIBERGLASS, W/ALUMINUM FOIL EA J CLIP-VINYL COATED, 3/8' USED I'V WIRING TO CLEARANCE LIGHTS EA PLUG-BRASS, 3/8' EA RIVET-POP, AL 1/8 X 313- 375 EA RIVET-T (POP) 1/4X 093- 156 EA RIVNUT, 10-32 UNF - 010- 080 EA RIVNUT, 1/4 X 20 UNC - 030- 125 EA STRAP-CONDUIT, 3/4' - 1 HOLE - GALVANIZED STEEL EA TIE-WIRE, 14' EA TIE-WIRE, 6' SCREWS UM DESCRIPTION EA SCREW, 10-12 X 1 1/2 PPH - ZN EA SCREW, 10-12 X 1 PPH - DARK BROWN EA SCREW, 10-12 X 1 PPH - DARK BROWN EA SCREW, 10-12 X 1/2 PPH ZN EA SCREW, 10-12 X 1/2 PPH BEIGE - TYPE A EA SCREW, 10-12 X 3/4 - PPH ZN EA SCREW, 10-12 X 3/4 - PPH ZN EA SCREW, 10-12 X 3/4 - PPH ZN EA SCREW, 10-12 X 5/8 PPH ZN - TYPE A EA SCREW, 10-12 X 5/8 PPH ZN - TYPE A EA SCREW, 10-12 X 5/8 PPH ZN - TYPE A	086763-01-000 000G19-10-08B 000G19-10-10B 000G50-04-12B 081908-01-000 089371-01-000 000G19-10-20B 000G18-08-16B 075908-01-000 000G53-04-06B 000G39-10-20B 000G39-10-12P 000G39-10-12P 000G39-06-16T 000G39-08-16E 000G39-08-16E 000G39-08-16E 000G39-08-16T 000G39-08-16T 000G39-08-16T	EA SCREW-MACH, 10 - 32 X 1/4 PTH EA SCREW-MACH, 10-32 X 1/2 PPH ZN EA SCREW-MACH, 10-32 X 5/8 - PPH - ZINC EA SCREW-MACH, 1/4-20 X 3/4 PPH ZN EA SCREW-MACH 6-32X 62 W/NYLOCK EA SCREW-MACH 8-32X3 5/16 ZN EA SCREW-MACHINE, 10-32 X 1 1/14 PPH ZINK EA SCREW-MACHINE, 8 X 32 X 1, PPH ZN EA SCREW-MACH-10-32X 56PTH(SEMS EA SCREW-MACH-1/4-20X3/8 PPH 2N EA SCREW-MACH-8-32X1 3/8 PPH ZN EA SCREW-SF/DR, 10-16 X 1 1/4 PPH ZN EA SCREW-SF/DR, 10-16 X 3/4 PPH - BLACK EA SCREW-SF/DR, 6-20 X 1 PPH - BLACK EA SCREW-SF/DR, 6-20 X 1 PPH - BLACK EA SCREW-SF/DR, 8-18 X 1 1/2 PPH ZN EA SCREW-SF/DR, 8-18 X 1 PPH CHROME EA SCREW-SF/DR, 8-18 X 1 PPH - BLACK EA SCREW-SF/DR, 8-18 X 1 PPH - BLACK EA SCREW-SF/DR, 8-18 X 1 PPH ZN EA SCREW-SF/DR, 8-18 X 1 PPH - BLACK	BATH A-23 - B-02 BEDROOM B-03 - B-06 CHASSIS B-07 - B-18 C C & PAD B-19 - C-06 DINETTE C-07 - C-08 DRIVERS C-09 - C-16 ELECTRICAL C-17 - C-24 EXTERICR BODY D-01 - D-08 GALLEY D-09 - D-16 HEATING & A/C D-17 - D-20 INTERIOR FINISH D-21 - E-01 LABEL E-02 - E-10 LP E-11 LOUNGE E-12 - E-13 SEALANTS & FASTENERS E-14 - E-16 WATER & SEWAGE E-17 - E-21 WINDOW, VENT AND
KEY	056 ! 34-02-COC 092321-01-0'10 077955-01-0CU 084884-01-0C-) 000H16-04-06R 069592-02-00C- 063729-04-000 063729-01-000 008401-01-000 008343-02-000 008343-01-000 PART NUMBER 000G67-10-16P 000G67-10-16B 000G67-10-16B 000G67-10-10B 000G67-10-10B 000G67-10-10B	HOLDER-RING, 1.5" ID PIPE SIZE - STEEL FT INSULATION-FIBERGLASS, W/ALUMINUM FOIL EA J CLIP-VINYL COATED, 3/8" USED I'V WIRING TO CLEARANCE LIGHTS EA PLUG-BRASS, 3/8" EA RIVET-POP, AL 1/8 X 313- 375 EA RIVET-T (POP) 1/4X 093-156 EA RIVNUT, 10-32 UNF - 010-080 EA RIVNUT, 1/4 X 20 UNC - 030- 12S EA STRAP-CONDUIT, 3/4" - 1 HOLE - GALVANIZED STEEL EA TIE-WIRE, 14" EA TIE-WIRE, 6" SCREWS UM DESCRIPTION EA SCREW, 10-12 X 1 1/2 PPH - ZN EA SCREW, 10-12 X 1 1/2 PPH - ZN EA SCREW, 10-12 X 1 PPH - DARK BROWN EA SCREW, 10-12 X 1 7 PPH - ZN EA SCREW, 10-12 X 1/2 PPH - BEIGE - TYPE A EA SCREW, 10-12 X 1/2 PPH - BEIGE - TYPE A EA SCREW, 10-12 X 5/8 PPH ZN - TYPE A EA SCREW, 10-12 X 5/8 PPH - TYPE A - BEIGE EA SCREW, 10-12 X 5/8 PPH - TYPE A - BEIGE EA SCREW, 10-12 X 5/5 PPH - DARK BROWN	086763-01-000 000G19-10-08B 000G19-10-10B 000G50-04-12B 081908-01-000 089371-01-000 000G19-10-20B 000G18-08-16B 075908-01-000 000G53-04-06B 000G39-10-12B 000G39-10-12B 000G39-06-16T 000G39-08-16E 000G39-08-16B 000G39-08-16B 000G39-08-16B 000G39-08-16B 000G39-08-16B 000G39-08-16B 000G39-08-16B 000G39-08-16B	EA SCREW-MACH, 10-32 X 1/4 PTH EA SCREW-MACH, 10-32 X 1/2 PPH ZN EA SCREW-MACH, 10-32 X 5/8 - PPH - ZINC EA SCREW-MACH, 1/4-20 X 3/4 PPH ZN EA SCREW-MACH 6-32X 62 W/NYLOCK EA SCREW-MACH 8-32X3 5/16 ZN EA SCREW-MACHINE, 10-32 X 1 1/14 PPH ZINK EA SCREW-MACHINE, 8 X 32 X 1, PPH ZN EA SCREW-MACH-10-32X 56PTH(SEMS EA SCREW-MACH-1/4-20X3/8 PPH 2N EA SCREW-MACH-1/4-20X3/8 PPH ZN EA SCREW-MACH-8-32X1 3/8 PPH ZN EA SCREW-SF/DR, 10-16 X 1 1/4 PPH ZN EA SCREW-SF/DR, 10-16 X 3/4 PPH - BEIGE EA SCREW-SF/DR, 6-20 X 1 PPH - BLACK EA SCREW-SF/DR, 6-20 X 1 PPH - BLACK EA SCREW-SF/DR, 8-18 X 1 1/2 PPH ZN EA SCREW-SF/DR, 8-18 X 1 PPH CHROME EA SCREW-SF/DR, 8-18 X 1 PPH BLACK EA SCREW-SF/DR, 8-18 X 1 PPH BLACK EA SCREW-SF/DR, 8-18 X 1 PPH - ZINC EA SCREW-SF/DR, 8-18 X 2 PPH - ZINC	BATH A-23 - B-02 BEDROOM B-03 - B-06 CHASSIS B-07 - B-18 C C & PAD B-19 - C-06 DINETTE C-07 - C-08 DRIVERS C-09 - C-16 ELECTRICAL C-17 - C-24 EXTERICR BODY D-01 - D-08 GALLEY D-09 - D-16 HEATING & A/C D-17 - D-20 INTERIOR FINISH D-21 - E-01 LABEL E-02 - E-10 LP E-11 LOUNGE E-12 - E-13 SEALANTS & FASTENERS E-14 - E-16 WATER & SEWAGE E-17 - E-21 WINDOW, VENT AND
KEY	056:134-02-COC 092321-01-0/10 077955-01-0CU 084884-01-0C-) 000H16-04-06-R 069592-02-00C- 063729-04-000 063729-01-000 008401-01-000 008343-01-000 PART NUMBER 000G67-10-16-P 000G67-10-16-B 000G67-10-16-B 000G67-10-10-R 000G67-10-10-R 000G67-10-10-R 000G67-10-10-R 000G67-10-10-R 000G67-10-10-R 000G67-10-10-R	EA HOLDER-RING, 1.5" ID PIPE SIZE - STEEL FT INSULATION-FIBERGLASS, WALUMINUM FOIL EA J CLIP-VINYL COATED, 3/8" USED I'V WIRING TO CLEARANCE LIGHTS EA PLUG-BRASS, 3/8" EA RIVET-POP, AL 1/8 X 313-375 EA RIVET-T (POP) 1/4X 093-156 EA RIVNUT, 10-32 UNF - 010-080 EA RIVNUT, 1/4 X 20 UNC - 030-125 EA STRAP-CONDUIT, 3/4" - 1 HOLE - GALVANIZED STEEL EA TIE-WIRE, 14" EA TIE-WIRE, 6" SCREWS UM DESCRIPTION EA SCREW, 10-12 X 1 1/2 PPH - ZN EA SCREW, 10-12 X 1 PPH - DARK BROWN EA SCREW, 10-12 X 1 PPH - ZN EA SCREW, 10-12 X 1/2 PPH ZN EA SCREW, 10-12 X 1/2 PPH BEIGE - TYPE A EA SCREW, 10-12 X 3/4 - PPH ZN EA SCREW, 10-12 X 5/8 PPH ZN - TYPE A EA SCREW, 10-12 X 5/8 PPH - TYPE B EA SCREW, 10-12 X 5/8 PPH - TYPE B EA SCREW, 10-12 X 5/8 PPH - TYPE B EA SCREW, 10-12 X 5/8 PPH - TYPE B EA SCREW, 10-12 X 5/8 PPH - TYPE B EA SCREW, 10-12 X 5/8 PPH - TYPE B EA SCREW, 10-12 X 5/8 PPH - TYPE B EA SCREW, 10-12 X 5/8 PPH - TYPE B EA SCREW, 10-12 X 5/8 PPH - TYPE B EA SCREW, 10-12 X 5/8 PPH - TYPE B EA SCREW, 10-12 X 5/8 PPH - TYPE B EA SCR	086763-01-000 000G19-10-08B 000G19-10-10B 000G50-04-12B 081908-01-000 089371-01-000 000G19-10-20B 000G18-08-16B 075908-01-000 000G53-04-06B 000G39-10-20B 000G39-10-12P 000G39-10-12P 000G39-06-16T 000G39-08-16E 000G39-08-16E 000G39-08-16E 000G39-08-16B 000G39-08-16T 000G39-08-16T 000G39-08-16B 000G39-08-16B 000G39-08-16B	EA SCREW-MACH, 10-32 X 1/4 PTH EA SCREW-MACH, 10-32 X 1/2 PPH ZN EA SCREW-MACH, 10-32 X 5/8 - PPH - ZINC EA SCREW-MACH, 1/4-20 X 3/4 PPH ZN EA SCREW-MACH 6-32X 62 W/NYLOCK EA SCREW-MACH 8-32X3 5/16 ZN EA SCREW-MACHINE, 10-32 X 1 1/14 PPH ZINK EA SCREW-MACHINE, 8 X 32 X 1, PPH ZN EA SCREW-MACH-10-32X 56PTH(SEMS EA SCREW-MACH-1/4-20X3/8 PPH 2N EA SCREW-MACH-1/4-20X3/8 PPH ZN EA SCREW-MACH-8-32X1 3/8 PPH ZN EA SCREW-SF/DR, 10-16 X 1 1/4 PPH ZN EA SCREW-SF/DR, 10-16 X 3/4 PPH - BEIGE EA SCREW-SF/DR, 6-20 X 1 PPH - BLACK EA SCREW-SF/DR, 6-20 X 1 PPH - BLACK EA SCREW-SF/DR, 8-18 X 1 1/2 PPH ZN EA SCREW-SF/DR, 8-18 X 1 PPH CHROME EA SCREW-SF/DR, 8-18 X 1 PPH - BLACK	BATH A-23 - B-02 BEDROOM B-03 - B-06 CHASSIS B-07 - B-18 C C & PAD B-19 - C-06 DINETTE C-07 - C-08 DRIVERS C-09 - C-16 ELECTRICAL C-17 - C-24 EXTERICR BODY D-01 - D-08 GALLEY D-09 - D-16 HEATING & A/C D-17 - D-20 INTERIOR FINISH D-21 - E-01 LABEL E-02 - E-10 LP E-11 LOUNGE E-12 - E-13 SEALANTS & FASTENERS E-14 - E-16 WATER & SEWAGE E-17 - E-21 WINDOW, VENT AND
KEY	056 ! 34-02-COC 092321-01-0'10 077955-01-0CU 084884-01-0C-) 000H16-04-06R 069592-02-00C- 063729-04-000 063729-01-000 008401-01-000 008343-02-000 008343-01-000 PART NUMBER 000G67-10-16P 000G67-10-16B 000G67-10-16B 000G67-10-10B 000G67-10-10B 000G67-10-10B	HOLDER-RING, 1.5" ID PIPE SIZE - STEEL FT INSULATION-FIBERGLASS, W/ALUMINUM FOIL EA J CLIP-VINYL COATED, 3/8" USED I'V WIRING TO CLEARANCE LIGHTS EA PLUG-BRASS, 3/8" EA RIVET-POP, AL 1/8 X 313- 375 EA RIVET-T (POP) 1/4X 093-156 EA RIVNUT, 10-32 UNF - 010-080 EA RIVNUT, 1/4 X 20 UNC - 030- 12S EA STRAP-CONDUIT, 3/4" - 1 HOLE - GALVANIZED STEEL EA TIE-WIRE, 14" EA TIE-WIRE, 6" SCREWS UM DESCRIPTION EA SCREW, 10-12 X 1 1/2 PPH - ZN EA SCREW, 10-12 X 1 1/2 PPH - ZN EA SCREW, 10-12 X 1 PPH - DARK BROWN EA SCREW, 10-12 X 1 7 PPH - ZN EA SCREW, 10-12 X 1/2 PPH - BEIGE - TYPE A EA SCREW, 10-12 X 1/2 PPH - BEIGE - TYPE A EA SCREW, 10-12 X 5/8 PPH ZN - TYPE A EA SCREW, 10-12 X 5/8 PPH - TYPE A - BEIGE EA SCREW, 10-12 X 5/8 PPH - TYPE A - BEIGE EA SCREW, 10-12 X 5/5 PPH - DARK BROWN	086763-01-000 000G19-10-08B 000G19-10-10B 000G50-04-12B 081908-01-000 089371-01-000 000G19-10-20B 000G18-08-16B 075908-01-000 000G53-04-06B 000G39-10-12B 000G39-10-12B 000G39-06-16T 000G39-08-16E 000G39-08-16B 000G39-08-16B 000G39-08-16B 000G39-08-16B 000G39-08-16B 000G39-08-16B 000G39-08-16B 000G39-08-16B	EA SCREW-MACH, 10-32 X 1/4 PTH EA SCREW-MACH, 10-32 X 1/2 PPH ZN EA SCREW-MACH, 10-32 X 5/8 - PPH - ZINC EA SCREW-MACH, 1/4-20 X 3/4 PPH ZN EA SCREW-MACH 6-32X 62 W/NYLOCK EA SCREW-MACH 8-32X3 5/16 ZN EA SCREW-MACHINE, 10-32 X 1 1/14 PPH ZINK EA SCREW-MACHINE, 8 X 32 X 1, PPH ZN EA SCREW-MACH-10-32X 56PTH(SEMS EA SCREW-MACH-1/4-20X3/8 PPH 2N EA SCREW-MACH-1/4-20X3/8 PPH ZN EA SCREW-MACH-8-32X1 3/8 PPH ZN EA SCREW-SF/DR, 10-16 X 1 1/4 PPH ZN EA SCREW-SF/DR, 10-16 X 3/4 PPH - BEIGE EA SCREW-SF/DR, 6-20 X 1 PPH - BLACK EA SCREW-SF/DR, 6-20 X 1 PPH - BLACK EA SCREW-SF/DR, 8-18 X 1 1/2 PPH ZN EA SCREW-SF/DR, 8-18 X 1 PPH CHROME EA SCREW-SF/DR, 8-18 X 1 PPH - BLACK	BATH A-23 - B-02 BEDROOM B-03 - B-06 CHASSIS B-07 - B-18 C C & PAD B-19 - C-06 DINETTE C-07 - C-08 DRIVERS C-09 - C-16 ELECTRICAL C-17 - C-24 EXTERICR BODY D-01 - D-08 GALLEY D-09 - D-16 HEATING & A/C D-17 - D-20 INTERIOR FINISH D-21 - E-01 LABEL E-02 - E-10 LP E-11 LOUNGE E-12 - E-13 SEALANTS & FASTENERS E-14 - E-16 WATER & SEWAGE E-17 - E-21 WINDOW, VENT AND

000G39-08-16R

000G39-08-08R

079382-01-000

EA SCREW-SF/DR 8-18X1.00 PPH BEIGE

EA SCREW-SOCKET, 8-18 X 1" - BLACK

EA SCREW-SF/DR-8-18X1/2 PPH

WATER & SEWAGE GROUP WATER SYSTEM

KEY	PART NUMBER	U/M	DESCRIPTION
	036522-02-000	EA	CAP-BRASS, 1/2" FLARE
	052959-02-000	EA	CONNECTOR, 1/2' F X 1/2' MPT - PLASTIC - GRAY
	093193-02-000	EA	DRAIN VALVE-IN LINE, HEADER - 1/2' MPT X 1/2' F X 1/2' M
	052957-02-000	EA	ELBOW-MALE, 1/2" F X 1/2" MPT - PLASTIC - GRAY
	065120-01-000	EΑ	ELBOW-SWIVEL, 1/2" FPT X 1/2" FLARE - PLASTIC - GRAY
	091246-02-000	EA	FAUCET-EXTERNAL WATER 90 DEG
			FROM 00-00-00 THRU. 09-30-90
	103106-01-000	EA	FAUCET-EXTERNAL WATER 90 DEG
			FROM 10-01-90 THRU 99-99-99
	007659-04-000	EA	FILL-WATER, CITY - OFF WHITE
	071015-08-000	EA	QROMMET-1.75'ID, FITS 06' MATERIAL, RUBBER
	052952-01-000	EΑ	NUT-PLASTIC, 1/2" F X 1/2" TUBE - PLASTIC - GRAY
	052956-01-000	EA	TEE-1/2" F X 1/2" MPT X 1/2" F - PLASTIC
	039800 01-000	FŤ	TUBING-POLYBUTYL, 1/2" OD - INCREMENTS OF 20" - BLACK
	096941-01-000	EA	VACUUM BREAKER-3/4 FPT X 3/4 MPT
	046126-01-000	EA	VALVE-DRAIN, PLASTIC - 1/2" FPT

FRESH WATER TANK - 48 GALLON

			•
KEY	PART NUMBER	UM	DESCRIPTION
	094507-02-000	EA	TANK-WATER, 48 GALLON - W/FITTINGS - 14" X 26 7" X 35"
	034507-01-000	EA	TANK-WATER, 48 GALLON - W/O FITTINGS - 14" X 26.7" X 35"
	052957-04-000	EA	ELBOW-5/8" F X 3/4" MPT
	052957-02-000	EA	FLBOW-MALE, 1/2" F X 1/2" MPT - PLASTIC - GRAY
	077954-02-000	EA	FILTER-WATER TANK, SCREEN IN TANK
	042989-06-000	EA	FITTING-SPINWELD, PLASTIC - 3/4 FPT
	042989-05-000	EA	FITTING-WATER TANK, SPINWELD - 1/2' FPT - PLASTIC - WHITE
	049032-01-000	EA	PATCH-SPINWELD, 3/8" - PLASTIC
	039861-01-000	EA	SENDING UNIT W/SCREW, WASHER, WELL NUT AND TERMINAL RING
	052955-01-000	EA	TEE-WATER, 1/2'F X 1/2'F X 1/2'MPT - PLASTIC - GRAY

WATER SYSTEM

ŒY	PART NUMBER	U/M	DESCRIPTION
	045729-01-701		BASEPLATE-KIT, SHURFLOW# 94-052
	098607-01-705		CHECK VALVE-KIT, SHURFLOW# 94-237-00
	045729-01-702		DIAPHRAGM-KIT, SHURFLOW# 94-213-00
	098607-01-702		DIAPHRAGM-KIT, SHURFLOW# 94-233-10
	098607-01-701		DRIVE ASM, SHURFLOW# 94-234-03
	075241-05-000		FAUCET-SHOWER, BONE
	098607-01-704		HOUSING-UPPER, SHURFLOW# 94-231-01
	045729-01-707		LOWER-HOUSING, SHURFLO 94-017-01
	045729-01-700		MOTOR, SHURFLO 11-021
	098607-01-707	EA	MOTOR/BASEPLATE REPLACEMENT, SHURFLOW# 94-234-03
	098607-01-700		PUMPHEAD-REPLACEMENT, SHURFLOW# 94-236-08
	045729-01-706	EA	PUMPHEAD-SHURFLOW# 94-058-11
	098607-01-000	EA	PUMP-WATER, 2.8 GPM - SHUR FLO
	098607-02-000	EA	PUMP-WATER, 2 8 GPM - W/1/2" MPT FITTINGS - CANADIAN
	011048-05-000	EΑ	SHOWER HEAD-W/60" HOSE, W/O VACUUM BREAKER - CANADIAN
	098607-01-706	EA	SWITCH ASM-COMPLETE, SHURFLOW# 94-230-00
	045729-01-705	EA	SWITCH CAP KIT W/SWITCH-SHURFLOW# 94-255-01
	045729-01-704	EA	UPPER HOUSING-SHURFLOW# 94-025-00
	098607-01-703	EA	VALVE ASM, SHURFLOW# 94-232-00
	045729-01-703		VALVE ASM-KIT, SHURFLOW# 94-110

WATER & SEWAGE GROUP (CONTINUED) WATER PURIFICATION OPTION L200

			WATER PURIFICATION OPTION L298							
KEY	PART NUMBER		DESCRIPTION		_					
	079317-01-000		ADAPTER-SWIVEL, 1/2" TUBE X 1/2" FPT - PLASTIC - GRAY							
	^ 7200-02-00 0		CARTRIDGE-WATER FILTER, FVERPURE 9601-11	TABLE OF CON	TENT	S				
	359-02-000		CONNECTOR, 1/2" F X 1/2" MPT - PLASTIC - GRAY		• =	_				
	~<957-01-000		ELBOW-PLASTIC, 1/2' F X 3/B' MPT	INTRODUCTION A	01 - 📝	A-02				
	065120-01-000		ELBOW-SWIVEL, 1/2" FPT X 1/2" FLARE - PLASTIC - GRAY	ABBREVIATIONS		A-03				
	087200-01-000		FILTER-WATER PURIFICATION, EVERPURE QC2-AC	ALPHABETICAL INDEX A-						
	052952-01-000		NUT-PLASTIC, 1/2" F X 1/2" TUBE - PLASTIC - GRAY		D7 - F					
	039800-01-000		TUBING-POLYBUTYL, 1/2° OD - INCREMENTS OF 20' - BLACK		23 - L					
	091208-01-000	EA	WASHER-RUBBER, 06" X .75" X .5"							
			WATER HEATER BYPASS VALVE OPTION L53J							
KEY	PART NUMBER		DESCRIPTION							
	039800-01-000		TUBING-POLYBUTYL, 1/2" OD - INCREMENTS OF 20" - BLACK							
	052952-01-000		NUT-PLASTIC, 1/2" F X 1/2" TUBE - PLASTIC - GRAY							
	052957-02-000		ELBOW-MALE, 1/2" F X 1/2" MPT - PLASTIC - GRAY							
	052958-01-000		TEE, 1/2" F X 1/2" F X 1/2" F - PLASTIC - GRAY							
	099729-01-000		BYPASS KIT-WATER HEATER							
	052955-01-000		TEE, 1/2" F X 1/2" F X 1/2" MPT (QUEEN BED ONLY)							
	052956-01-000		TEE, 1/2" F X 1/2" MPT X 1/2" F (TWIN BED ONLY)							
	052959-01-000	EA	CONNECTOR-1/2" F X 1/2" MPT (QUEEN BED ONLY)							
		WAT	rer heater wimgtor aid & rear heater option LG11							
KEY	PART NUMBER		DESCRIPTION							
	0\$1393-01-000		WATER HEATER-WIMOTOR AID, PILOTLESS IGNITION ATWOOD GH6-4E / GH6-6E							
	051393-01-700		TANK-INNER, 3E FRONT MOUNT - ATWOOD# 91023							
	051393-01-701		SWITCH PACKAGE-ATWOOD# 91959							
	051393-01-702		SWITCH-ENERGY CUT-OFF, ATWOOD# 91951							
	051393-01-703		THERMOSTAT-REAR MOUNT, ATWOOD# 91952	1991 ICN36RQ	INDE	Y				
	051393-01-704		CIRCUIT BOARD-W/BLACK BOX, ATWOOD# 91420	1381 101130112	HADE					
	051393-01-705	_	ORIFICE HOLDER-ATWOOD# 91925	CLOOP BLAN	4 07					
	051393-01-716		PROBE & SPARK ASM, ATWOOD# 91606	FLOOR PLAN	_	- A-Q				
	051391-01-708		BURNER-MAIN, 3E ONLY - ATWOOD# 92615	ACCESSORIES		- A-2				
	051393-01-718		VALVE-DUAL SOLENOID, ATWOOD# 91605	BATH		- B-0				
	051393-01-713		BRACKET-CORNER, PACKAGE OF 4 - ATWOOD# 91838	BEDROOM		- B-0				
	051393-01-714		TANK-INNER (GH6-3E), REAR MOUNT - ATWOOD# 91408	CHASSIS C C & PAD		- B-16				
	051393-01-716		SPARK & PROBE ASM, ATWOOD# 91606	DINETTE		- C-0				
	051393-01-718		VALVE-DUAL SOLENOID, ATWCOD# 91505			- C-1				
	051393-01-704		CIRCUIT BOARD	DRIVERS SLECTRICAL		- C-2				
	051393-01-720		KNOB-TEMPERATURE, ATWOOD# 92310	ELECTRICAL EXTERIOR BODY		- D-0				
	051393-01-721		ECOATHERMOSTAT ASM-FRONT MOUNT, 140 DEGREE - ATWOOD# 91447	GALLEY		- D-1				
	051393-01-722		GAS IGNITION FIELD TESTER-MODEL 05-080224-001	HEATING & A/C		- D-2				
	062401-01-000		CLAMP-HOSE, WORMGEAR .25'- 1"	INTERIOR FINISH	_	- E-0				
	079059-01-000		HOSE-90 DEGREE, .61'ID X 4' X 36'	LABEL		- E-1				
	083081-01-000		HOSE-FORMED	LADEL LADEL	LVZ	E-1				
	088753-01-000		TUBE-ALUMINIZED STEEL, 5/8° - 18 GAUGE	LOUNGE	F.12	- E-1				
	010227-01-000		TEE-PLASTIC, BARB 5/8" OR 3/4" HOSE	SEALANTS & FASTENERS						
	062401-01-000 062401-04-000		CLAMP-HOSE, WORMGEAR .25"- 1" CLAMP-HOSE, WORMGEAR .69"- 1 25"	WATER & SEWAGE		- E-2				
	V324V1-V4-VUU		OLAMI-NOSE, WONMICKIN 03 * 1 23	WINDOW, VENT AND						
				EVICEIOD DOOD	E 00	E 04				

EXTERIOR DOOR

E-22 - F-22

WATER & SEWAGE GROUP (CONTINUED) WATER PUMPS

FT TUBING-POLYBUTYL, 1/2" OD - INCREMENTS OF 20" - BLACK

EA WASHER-RUBBER, .06" X .75" X .5"

039600-01-000

091208-01-000

WATER & SEWAGE GROUP (CONTINUED) DRAINAGE SYSTEM WASTE WATER HOLDING TANK

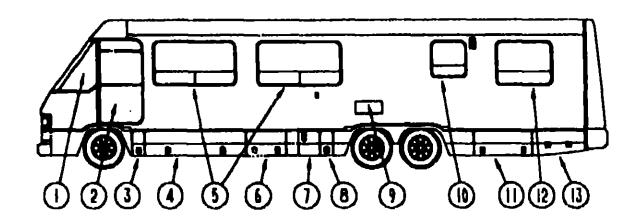
	•			WASTE WATER HOLDING TANK	
KEY	PART NUMBER	U/M DESCRIPTION			
	045729-01-000	EA PUMP-WATER, W/.5MFT FITTINGS - FLOW 2.8 GPM - SHURFLOW PUMP HAS BEEN REPLACED BY 098607-01-000	KEY PART NUMBER 092271-01-000	U/M DESCRIPTION EA TANK-HOLDING, W/O GROMMETS - 30 GL - 18.6" X 59.9" X 9.7"	1991 ITASCA TABLE OF CONTENTS
		FROM: 00-00-00 THRU: 09-17-90		FROM: 00-00-00 THRU: 10-21-90	1,7042 01 0011121110
	045729-01-700	EA MOTOR, SHURFLO 11-021	101787-01-000	EA TANK-HOLDING, W/Q GROMMETS - 42 GL - 24 6" X 59.9" X 8.8"	INTRODUCTION A-01 - A-02
	045729-01-701	EA BASEPLATE-KIT, SHURFLOW# 94-052		FROM: 10-22-90 THRU; 99-99-99	ABBREVIATIONS A-03
	045729-01-702	EA DIAPHRAGM-KIT, SHURFLOWN 04-213-00	061007-01-000	EA GROMMET-HOLDING TANK, 1 1/2' NPS	ALPHABETICAL INDEX A-04 - A-06
	045729-01-703	EA VALVE ASM-KIT, SHURFLOW# 94-110	039861-01-000	EA SENDING UNIT WISCREW, WASHER, WELL NUT AND TERMINAL RING	ICN36RQ A-07 · F-22
	045729-01-704	EA UPPER HOUSING-SHURFLOW# 94-725-70			1FN36RA F-23 - L-04
	045729-01-705	EA SWITCH CAP KIT W/SWITCH-SHURF).OW# 94-255-01		SEWAGE HOLDING TANK	
	045729-01-706	EA PUMPHEAD-SHURFLOW# 94-058-11			
	045729-01-707	EA LOWER-HOUSING, SHURFLO 94-017-01	KEY PART NUMBER	U/M DESCRIPTION	
	098607-01-000	EA PUMP-WATER, W/.5'MPT FITTING - FLOW 2.8 GPM - UL	092272-01-000	EA TANK-HOLDING, W/O GROMMETS - 50 GL - 25.8° X 59.9° X 18.6°	
	098607-01-700	EA PUMPHEAD-REPLACEMENT, SHURFLOWN 94-236-08	101706 01 000	FROM: 00-00-00 THRU: 10-21-90	
	098607-01-701	EA DRIVE ASM, SHURFLOW# 94-234-03	101786-01-000	EA TANK-HOLDING, W/O GROMMETS - 38 GL - 21.6" X 59.9" X 8.7"	
	098607-01-702 098607-01-703	EA DIAPHRAGM-KIT, SHURFLOW# 94-233-10 EA VALVE ASM, SHURFLOW# 94-232-00	061607-01-000	FROM: 10-22-90 THRU: 99-99-99 EA GROMMET-HOLDING TANK, 1 1/2° NPS	
	098607-01-704	EA HOUSING-UPPER, SHURFLOWN 94-231-01	061607-02-000	EA GROMMET-HOLDING TANK, 1 1/2 NPS	
	098607-01-705	EA CHECK VALVE-KIT, SHURFLOWN 94-237-00	039861-01-000	EA SENDING UNIT WISCREW, WASHER, WELL NUT AND TERMINAL RING	
	098607-01-707	EA MOTOR/BASEPLATE REPLACEMENT, SHURFLOW# 94-234-03	039001-01-000	EN BENDING DALL WISCHEM, WASHEN, WELL NOT AND LENMING LING	•
	030007-01-707			DRAINAGE VALVES & HOSE	
		WATER HEATER	WPW		
~=4	SAST WILLSES	HAL BEARINGAL	KEY PART NUMBER	U/M DESCRIPTION	
KET	PART NUMBER	U/M DESCRIPTION	062422-01-000	EA ADAPTER-OFFSET REDUCER, 3' X 1 1/2' - PLASTIC - SLACK	•
	051391-03-000	E A HEATER-WATER, WIELECTRIC IGNITION - ATWOOD G6A-3E	093592-01-000	EA ADAPTER-PLASTIC, SEWER HOSE - 45 DEGREE	
	051391-01-700	EA HINGE KIT-W/CLIP, ATWOOD # 92568 & 92559	089330-01-000	EA ADAPTER-SEWER HOSE END	
	051393-03-700 051391-01-704	EA TANK-INNER (G6A-3E), REAR MT - ATWOOD# 91409	062415-01-000	EA CAP-SEWER, 3" DIAMETER	
	051391-01-705	EA VALVE-RELIEF, 1/2" FITTING - ATWOOD# 91604	078408-01-000	EA COUPLER-RUBBER, W/CLAMPS - 3" X 3"	
	051391-01-706	EA FASTENER-CAMLOC, ATWOOD# 92609	060355.01.000	FROM: 00-00-00 THPU: 09-30-90	
	051391-01-708	EA GRILLE-EXHAUST, ATWOOD# 92787 - 3E ONLY EA BURNER-MAIN, 3E ONLY - ATWOOD# 92615	089355-01-000	EA COUPLER-RUBBER, W/CI.AMPS - 1,5" X 1.5" FROM: 10-01-90 THRU: 99-99-99	
	051391-01-710	EA ORIFICE-MAIN BURNER, ATWOOD# 92742	062419-02-700	EA HANDLE ONLY - FOR EXTENSION ROD	1991 ICN36RQ INDEX
	051391-04-701	EA THERMOSTAT 12 VDC-120 PRESET, ATWOOD# 91470 - FRONT MOUNT ONLY	010201-02-000	EA HOSE-SEWER, 3 ID X 20 FEET	·
	051391-01-715	EA DRAIN PLUG, ATWOOD# 91561	070916-01-701	EA VALVE ONLY, 1 1/2'	FLOOR PLAN A-07 - A-08
	052009-02-000	EA DOOR-WATER HEATER, ATWOOD 5576-27 - BEIGE	070916-01-700	EA VALVE ONLY, 1 1/2 EA VALVE ONLY, 3°	ACCESSORIES A-09 - A-22
	03£003-0E-000	EA DOOM-WATER HEATER, AT WOOD 3370-27 - BEIGE	070916-01-000	EA VALVE-DUAL DUMP, W/CAP - 3' X 1 1/2' - PLASTIC - BLACK	BATH A-23 - B-02
	_	WATER BYSTEM COMPONENTS CONTINUED TO FAUCETS	083558-01-000	EA VENT-PLUMBING PIPE ROOF, W/COVER - BEIGE	BEDROOM B-03 - B-06
	• .	ANIELIOLOUGH BONG GLEBALD GELLINGEL, JOL MORELO	00000011000	EX VENT-1 COMBING I'II E NOOF, WOOVEN BEIGE	CHASSIS B-07 - B-18
KEY	PART NUMBER	U/M DESCRIPTION		SINK	C C & PAD B-19 · C-06
	079317-01-000	EA ADAPTER-SWIVEL, 1/2" TUBE X 1/2" FPT - PLASTIC - GRAY		SHAU	DINETTE C-07 - C-08
	062401-03-000	EA CLAMP-HOSE WORMGEAR, .22'- 1"	KEY PART NUMBER	U/M DESCRIPTION	DRIVERS C-09 - C-16
	052959-03-000	EA CONNECTOR, 1/2" F X 3/8" MPT - PLASTIC - GRAY	057671-01-000	EA COVER-SCREW, #8 - PLASTIC - OFF WHITE	ELECTRICAL C-17 - C-24
	052959-03-000	EA CONNECTOR, 1/2° F X 3/8° MPT - PLASTIC - GRAY	093526-01-000	EA SINK-DOUBLE, STAINLESS STEEL - 19' X 25'	EXTERIOR BODY D-01 - D-08
	052960-01-000	EA DRAIN VALVE-IN LINE, HEADER - 1/2" F X 1/2" F - GRAY PLASTIC	096927-01-01A	EA SINK-LAVATORY, RECTANGULAR - PLASTIC - BONE	GALLEY D-09 - D-16
	052957-02-000	EA ELBOW-MALE, 1/2" F X 1/2" MPT - PLASTIC - GRAY	096927-01-700	EA SINK-STOPPER	HEATING & AC D-17 - D-20
	052957-01-000	EA ELBOW-PLASTIC, 1/2" F X 3/8" MPT	092303-01-000	EA STRAINER-SINK	INTERIOR FINISH D-21 - E-01
	065120-01-000	EA ELBOW-SWIVEL, 1/2" FPT X 1/2" FLARE - PLASTIC - GRAY	096927-01-701	EA TAILPIECE-SINK	LABEL E-02 - E-10
	057457-01-000	EA ELBOW-UNION, 1/2" X 1/2" FLARE	030321-01-101	EN THE TESE SHALL	LP E-11
	064952-01-000	EA FAUCET-GALLEY			LOUNGE E-12 - E-13
	075240-05-000	EA FAUCET-LAVATORY, BRASS		•	SEALANTS & FASTENERS E-14 - E-16
	075241-04-000	EA FAUCET-SHOWER, BRASS			WATER & SEWAGE E-17 - E-21
	091253-01-000	EA GASKET-FAUCET, LAVATORY/GALLEY			WINDOW, VENT AND
	011048-02-000	EA HEAD-SHOWER, W/60" HOSE			EXTERIOR DOOR E-22 - F-22
	052953-01-000	EA NUT-FAUCET, 1/2" TUBE X 1/2" FPT - PLASTIC - GRAY			
	052952-01-000	EA NUT-PLASTIC, 1/2' F X 1/2' TUBE - PLASTIC - GRAY			
	052952-02-000	EA NUT-PLASTIC, 5/8° FLARE			
	052958-01-000	EA TEE, 1/2' F X 1/2' F X 1/2' F - PLASTIC - GRAY			
	093217-01-000	EA TEE-SWIVEL, 1/2" - PLASTIC			
	052955-01-000	EA TEE-WATER, 1/2'F X 1/2'F X 1/2'MPT - PLASTIC - GRAY			
	039800-02-000	FT TUBING-POLYBUTY, 5/8' OD - INCREMENTS OF 20' - BLACK			

WATER & SEWAGE GROUP (CONTINUED) SHOWER PAN

KEY	PART NUMBER	UM	DESCRIPTION
,	M02630-18-807		PAN-SHOWER, W/B TRAINER
	066729-01-000		STRAINER-TUB/SHOWER DRAIN
	089840-01-000		SEALER-RIBBON, 1/4' DIAMETER - INCREMENTS OF 20'
	069735-01-000		WASHER-STRAINER TO TAILPIECE PLASTIC, 1.5'
	011069-04-000		TAILPIECE, 1 1/2 X 1 1/4 X 8 - BRASS
	068438-01-000	EA	NUT-SLIP, TAILPIECE - 1.5'
	011091-02-000	EA	PIPE-DRAIN, DOUBLE SINK - BAFFLE TEE - 1 1/2*
			ONE PIPE W/TEE TO DRAIN BOTH SIDES OF SINK
	011066-03-000	EA	P-TRAP, 1 1/2" TRAP X 1 1/4" SOCKET - PLASTIC
	079968-01-000	EA	VENT-MECH, TRAP ARM, ANTI-SIPHON - 2" DIA: X 7.3" - PLASTIC
	D10166-01-000	EA	PLUG-THREADED, 1 1/4" DIAMETER - PLASTIC - BLACK
	031111-01-000	EA	ELBOW-00 DEGREE, 1/4" BEND - 1 1/4" - PLASTIC
	010122-01-000	EA	BUSHING-REDUCER, 1 1/2'SMOOTH X 1 1/4'THREAD - BLACK PLASTIC
	010121-01-000	ΈA	BUSHING-REDUCER, 1 1/2"SMOOTH 1 1/4"HUB - PLASTIC - BLACK
	010115-01-000	EΑ	COUPLING-11/2" HUB X HUB, PLASTIC
	010079-01-000	EA	TEE-SANITARY, 1 1/2"H X 1 1/2"H X 1 1/4"H + PLASTIC - BLACK
	010073-01-000	EA	WYE-45 DEGREE, 1 1/2" HUB X HUB X HUB - PLASTIC - BLACK
	033761-01-000	EA	ELBOW-TURN, .25'BEND X 1.5'HUB X 1.5'SPIGOT - BLACK PLASTIC
	034250-01-000		ELBOW-90 DEGREE, LONG TURN - 11/2" HUB X HUB- ABS
	010072-01-000		TEE-SANITARY, 1 1/2" H X 1 1/4" H X 1 1/2" H - PLASTIC
	010071-01-000		TEE-SANITARY, 1 1/2" HUB X HUB X HUB - PLASTIC - BLACK
	004020-01-000		ADHESIVE ABS CEMENT
	010006-01-000		ELBOW-45 DEG, 1/8" BEND - 1 1/2" HUB X HUB - BLACK PLASTIC
	010008-01-000		ELBOW-90 DEG, 1/4' BEND - 1 1/2' HUB X HUB - BLACK PLASTIC
	010051-01-000		ELBOW-45 DEG BEND, 1 1/2" SPIGOT AND HUB - PLASTIC - BLACK
	010061-01-000	EA	ELBOW-45 DEGREE, STREET - 1/8" BEND - 3" S X H - PLASTIC

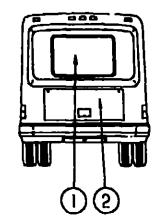
WINDOW, VENT & EXTERIOR DOOR GROUP VENTILATOR FAN OPTION LAIM

		VENTILATOR FAN OPTION L41M					
KEY	PART NUMBER 084079-08-000 084079-01-700 084079-01-701	U/M DESCRIPTION EA VENT-EXHAUST, POWERED - OFF WHITE - FANTASTIC VENT EA VENT COVER - FANTASTIC 1020-19 EA SCREEN ASM WHITE - FANTASTIC 1030-80		1991 ITASCA TABLE OF CONTENTS			
	084079-01-701 084079-01-702 084079-01-703 084079-01-704 084079-01-705 084079-01-707 084079-01-708 084079-01-710 084079-01-711	EA ARM LIFT ASM EA CRANK.EXTERIOR EA FAN BLADE EA MOTOR EA 12 VOLT PLUG EA SAFETY SWITCH · FANTASTIC 1120.0 EA REVERSE SWITCH · FANTASTIC 1130-09 EA SWITCH ON & OFF (MAIN POWER) · FANTASTIC - 1100 00 EA THERMOSTAT · FANTASTIC 1140.00 EA H-MOLDING (MOTOR MOUNT)	INTRODUCTION AC ABBREVIATIONS ALPHABETICAL INDEX AC ICN36RQ AC	01 - A-02 A-03			
		CANADIAN OPTION L265					
KEY	PART NUMBER 064469-08 000 064469-03-702 064469-03-706 048648-01-000 048649-01-000 064469-03-705 009439-01-000	UNA DESCRIPTION EA VENT-ROOF, POWERED - 14' X 14' - 12V - CANADIAN EA LID-VENT WHITE EA LIFT MECHANISM EA MOTOR-ROOF VENT, 1/B SHAFT - 12V EA FAN-ROOF VENT, 6 BLADES - 6' EA GARNISH-VENT TRIM EA CRANK HANDLE-ROOF VENT					
		ENGINE COMPARTMENT					
KEY	PART NUMBER 098527-01-000 098196-01-000 098527-02-000 093674-01-000 090604-03-000 087201-01-000	U/M DESCRIPTION EA DOOR-CIRCUIT BREAKERS, UNDER HOOD - METAL - BLACK EA LATCH-1/4 TURN, T-BAR EA DOOR-FUSES, UNDER HOOD - METAL - BLACK EA PLATE-CIRCUIT BREAKER. HOUSE EA TRAY - BATTERY - AUTO - W/ TWO HEX NUTS - CHEVY EA LIGHT	1991 ICN36RQ FLOUR PLAN ACCESSORIES	INDEX A-07 - A-08 A-09 - A-22			
		·	BATH	A-23 - B-02			
KEY	PART NUMBER 077902-01-000 080910-01-000 G81171-01-000	U/M DESCRIPTION EA COLLAR-SKYLITE, INSIDE - 22.5' X 15.6' - PLASTIC EA COVER-SKYLITE, OUTER - 15.25'X 22.25' - PLASTIC EA TRIM-SKYLITE, OUTER - MILL FINISHED	BEDROOM CHASSIS C C & PAD DINETTE DRIVERS ELECTRICAL EXTERIOR BODY GALLEY HEATING & A/C INTERIOR FINISH LABEL LP LOUNGE SEALANTS & FASTENERS WATER & SEWAGE WINDOW, VENT AND EXTERIOR DOOR	B-03 - B-06 B-07 - B-18 B-19 - C-06 C-07 - C-08 C-09 - C-16 C-17 - C-24 D-01 - D-08 D-09 - D-16 D-17 - D-20 D-21 - E-01 E-02 - E-10 E-11 E-12 - E-13 E-14 - E-18 E-17 - E-21			



DRIVER SIDE WINDOWS & DOORS

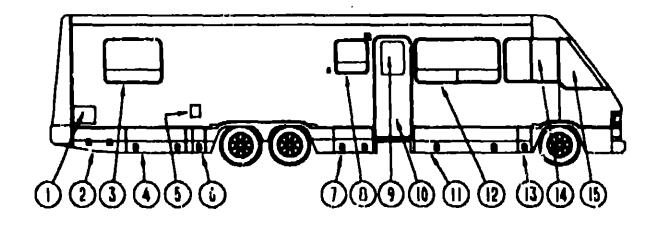
KEY	PART NUMBER	UM	DESCRIPTION
1	091953-04-000	EA	GLASS-CORNER VENT, DRIVER
2	M97816-02-AE6	EA	DOUR-DRIVER
3	M05032-02-AE0	EA	DOOR-STORAGE/BATTERY, W/LATCHES - 19.4" X 9.5
4	092482-01-Y35	EA	DOOR-STORAGE, W/LATCHES - 19.4' X 78.3' - OFF WHITE
5	092234-03-Y12	EA	WINDOW-TIPOUT, DOUBLE - W/O INSIDE FRAME - 31.5" X 60.9"
6	092482-04-Y33	EA	DOOR-STORAGE, W/LATCHES - 19.4" X 29.5"
7	093029-06-AE6	EΑ	DOOR-FURNACE VENT, 19.4° X 15.8°
			FROM: 00-00-00 THRU: 09-02-90
7	093029-07-AE6	EA	DOOR-FURNACE VENT, 19.4" X 15.8"
			FROM: 09-03-90 THRIJ: 99-99-99
8	092482-03-Y33	EΑ	DOOR-STORAGE/WATER CENTER, W/LATCHES - 19.4" X 9.5
9	084103-03-000	EA	DOOR-REFRIGERATOR, VENTED W/O JAMB - OFF WHITE
	084104-01-700	EA	LOCK-MALE, FASTENER - REFRIGERATOR DOOR
	084104-01-701	EA	LOCK-FEMALE, FASTENER - RETRIGERATOR DOOR
	084104-03-000	EA	JAMB-DOOR, VENTED REFRIGERATOR - OFF WHITE
10	092235-10-Y12	EA	WINDOW-TIPOUT, W/O INSIDE FRAME - 15.8" X 25.5"
11	092482-08-AE6	ΕA	DOOR-STORAGE/SEWAGE TANK, W/LATCHES - 19.4" X 43.7" - OFF WHITE
12	092234-01-Y12	EA	WINDOW-TIPOUT, DOUBLE - W/O INSIDE FRAME - 31.5" X 60.9"
13	092631-02-Y35	EA	DOOR-STORAGE/GENERATOR, W/LATCHES - 40° TAPERED - OFF WHITE



BACKWALL ESCAPE WINDOW AND DOORS

	· .	
KEY	PART NUMBER	U/M DESCRIPTION
1	087985-04-Y12	EA WINDOW-ESCAPE, W/O INSIDE FRAME - 30.2" X 46.8"
2	09719-01-AE6	EA DOOR-STORAGE - TRUNK - OFF WHITE
	077408-02-000	EA LOCK ASM-KEY TYPE .70 OFFSET
	082684-01-700	EA KEY-SINGLE

WINDOW, VENT & EXTERIOR DOOR GROUP (CONTINUED)



1991 ITASCA TABLE OF CONTENTS

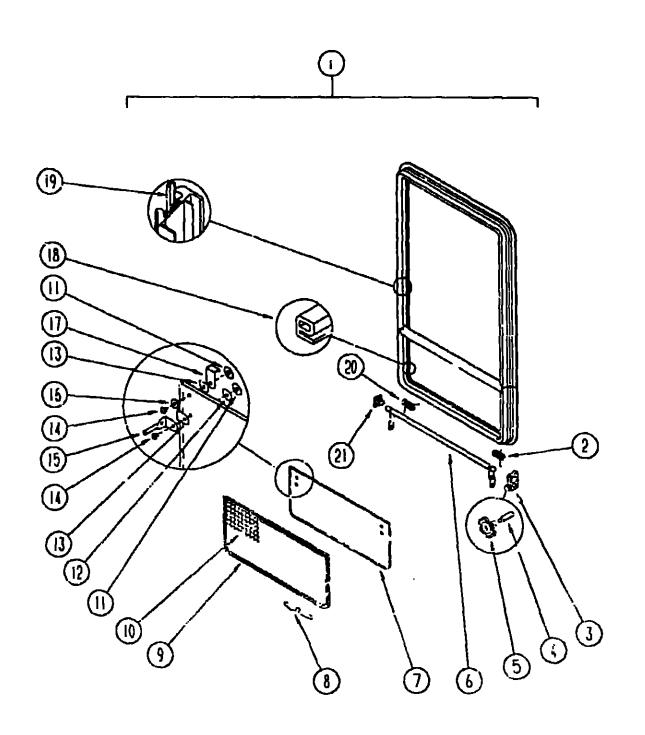
INTRODUCTION	A-01 -	A-02
ABBREVIATIONS	,,	A-03
ALPHABETICAL INDEX	A-04 -	A-06
ICN36RQ	A-07 -	F-22
IFN36RA	F-23 -	L-04

PASSENGER SIDE WINDOWS & DOORS

KEY	PART NUMBER	U/M	DESCRIPTION
1	052009-01-000	EΑ	DOOR-WATER HEATER, ATWOOD 5576-27 - OFF WHITE
2	092631-01-Y33		
3	092234-01-Y12	EA	WINDOW-TIPOUT, DOUBLE - W/O INSIDE FRAME - 31.5" X 60.0"
4	092482-02-Y33		DOOR-STORAGE/SEWAGE TANK, W/LATCHES - 19.4" X 43.7" - OFF WHITE
			FROM: 00-00-00 THRU: 10-07-90
4	092482-D8-AE6	EA	DOOR-STORAGE/SEWAGE TANK, W/LATCHES - 19.4" X 43.7" - OFF WHITE
			FROM: 10-08-90 THRU: 95-09-99
5	078010-03-000	EA	DOOR-FUEL FILL W/JAMB - OFF WHITE
6	092482-03-Y33	EA	DOOR-STORAGE, W/LATCHES - 19.4" X 9.5
7	092482-05-Y35	EA	DOOR-STORAGE/SEWAGE, W/LATCHES - 19.4" X 29.5" - OFF WHITE
8	092235-09-Y12	EA	WINDOW-TIPOUT, W/O INSIDE FRAME - 25.5" X 25.4"
9	079733-04-T03	EA	WINDOW-PICTURE, W/O INSIDE FRAME - 17' X 25'
10	M01870-50-B29	EA	DOOR-ENTRY, W/JAMB AND SCREEN DOOR
11	092472-01-Y35	EA	DOOR-STORAGE, W/LATCHES - 19.4" X 29.5" - OFF WHITE
12	092234-03-Y12	EA	WINDOW-TIPOUT, DOUBLE - W/O INSIDE FRAME
13	M05032-01-AE6	EA	DOOR-STORAGE/BATTERY/, W/LATCHES - 19.4" X 9.5
14	093703-01-Y10	EΛ	WINDOW-SLIDING, W/O INSIDE FRAME
15	091953-03-000	EA	GLASS-CORNER VENT, PASSENGER
	1 2 3 4 4 5 6 7 8 9 10 11 12 13 14	1 052009-01-000 2 092631-01-Y33 3 092234-01-Y12 4 092482-02-Y33 4 092482-08-AE6 5 078010-03-000 6 092482-03-Y33 7 092482-05-Y35 8 092235-09-Y12- 9 079733-04-T03 10 M01870-50-B29 11 09243-2-01-Y35 12 092234-03-Y12 13 M05032-01-AE6 14 093703-01-Y10	1 052009-01-000 EA 2 092631-01-Y33 &A 3 092234-01-Y12 EA 4 092482-02-Y33 EA 4 092482-08-AE6 EA 5 078010-03-000 EA 6 092482-03-Y33 EA 7 092482-05-Y35 EA 8 092235-09-Y12 EA 9 079733-04-T03 EA 10 M01870-50-B29 EA 11 092432-01-Y35 EA 12 092234-03-Y12 EA 13 M05032-01-AE6 EA 14 093703-01-Y10 EA

F	LOOR PLAN	A-07	- A-08
A	CCESSORIES	A-09	- A-22
8	ATH	A-23	- B-02
B	EDROOM	B-03	- B-08
C	HASSIS	B-07	- B-18
C	C & PAD	B-19	- C-06
D	INETTE	C-07	- C-06
D	RIVERS	C-09	- C-16
E	LECTRICAL	C-17	- C-24
Ε	XTERIOR BODY	D-Q1	- D-0
G	ALLEY	D-09	- D-10
Н	IEATING & A/C	D-17	- D-2
18	NTERIOR FINISH	D-21	- E-0
L	ABEL	E-02	- E-10
L	P		E-1
L	OUNGE	E-12	- E-1
S	SEALANTS & FASTENERS	E-14	- E-1
٧	VATER & SEWAGE	E-17	- E-2
٧	MINDOW, VENT AND		
E	XTERIOR DOOR	E-22	- F-2

GALLEY WINDOW



KEY	PART NUMBER 090693-02-01A		PRAME-WINDOW, INSIDE - 25.3" X 25.5" - BLACK	1991 ITAS	:CA		
1	092235-09-Y12		WINDOW-TIPOUT, WO INSIDE FRAME - 25.5" X 25.4"				
•	01220003-112	CA	STATIONARY GLASS IS NA - ORDER ENTIRE ASSEMBLY	TABLE OF CONTENTS			
	000G39-08-16T	FA	SCREW-SF/DR 6-20 X 1 PPH - BLACK				
2	080918-01-000		SPRING-TORQUE TUBE, RIGHT	-	A-01 -		
3	035302-02-000		OPERATOR-TORQUE, TIPOUT WINDOW - LEFT	ABUREVIATIONS		A-O3	
4	009439-06-000		EXTENSION-CRANK HANDLE, WINDOW/ROOF VENT9" - BLACK	ALPHABETICAL INDEX			
5	009433-05-000		KNOB-OPERATOR, TIPOUT WINDOW - BLACK		A-07 -		
_	009-139-07-000		SCREW, 8-32 X 1 1/4 POH - BLACK	IFN3SRA I	F-23 -	L-04	
5	083150-10-000		TUBE ASM TORQUE, WINDOW				
7	08406C-15-000		GLASS-TIPOUT, 9.2' X 24 5'				
3	100168-01-000		CLIP-SPRING, SCREEN				
3	100235-02-B07		SCREEN-SINGLE TIPOUT WINDOW				
10	060218-03-000		SCREEN-FIBERGLASS,12' WIDE				
	100240-01-003		SPLINE-SCREEN, T-SHAPED				
11	096762-01-000		T NUT 10-32				
	∪68927-03-00C		SEAL-WINDOW, RUBBER - ROUND80° DIA BLACK				
13	084473-01-000		SEAL-RUPBER, TIPOUT WINDOW				
14	086763-01-000		SCREW-MACH, 10 - 32 X 1/4 PTH				
15	097578-01-000		LINKAGE-TIPOUT WINDOW				
	081649-01-000	EA	RING - SNAP, 7/32 SHAFT DIA.				
	084453-01-000		WASHER060 X .50 X .135 - PLASTIC				
	085315-01-000		RIVET-SHOULDER, TIPOUT WINDOW				
16	084453-02-000		WASHER060 X .50 X 250 - PLASTIC				
17	089913-01-000		HINGE-TIPOUT WINDOW, BLACK				
18	CB4067-02-000		SEAL-E SHAPED, SPONGE - TIPOUT WINDOW - 4" X .4" - BLACK				
19	069640-11-000		SEALER-TAPE,3/16'X3/8' BLACK				
20	080918-02-000		SPRING-TORQUE TUBE, LEFT				
21	081354-01-000	EA	SLEEVE-TORQUE TUBE, TIPOUT WINDOW - 1.3° X 1.2° X .7°				
			BATH WINDOW	1991 ICN36R0	DAI C	EX	
KEY	PART NUMBER	U/M	BESCRIPTION	FLOOR PLAN	A-07	- A-0	
	090893-15-01A	ĒΑ	FRAME-WINDOW, INSIDE - 25 5" X 15.9" - BLACK	ACCESSOHIES	A-09	- A-2	
1	092235-10-Y12	EA	WINDOW-TIPOUT, W/O INSIDE FRAME - 15 8" X 25 5"	BATH	A-23	3 - B-0	
			STATIONARY GLASS IS N/A - ORDER ENTIRE ASSEMBLY	BEDROOM	B-03	- B-(
	000G39-06-16T	EA	SCREW-SF/DR, 6-20 X 1 PPH - BLACK	CHASSIS	B-07	7 - B-1	
2	080918-01-000	EΑ	SPP!:WC-TORQUE TUBE, RIGHT	C C & PAD	B-19	3 - C-1	
3	035302-02-000	EΑ	CPERATOR-TORQUE, TIPOUT WINDOW - LEFT	DINETTE	C-0.	7 - C-	
4	050025-01-000	EΑ	EXTENSION-WINDOW CONTROL	DRIVERS	C-0	9 - C-	
5	101290-01-01A	EΑ	KNOB-OPERATOR, TIPOUT WINDOW - BRASS	ELECTRICAL	C-17	7 - C-	
	101289-01-01A	E۸	SCREW-MACHILE, 8:32 X 4 - POH - BRASS - FOR EXTENDED KNOB	EXTERIOR BODY	D-O	1 - D-1	
F	083150-09-000	EA	TUBE ASM TORQUE, WINDOW	GALLEY	D-0	9 · D·	
7	054068-14-000	EΑ	GLASS-TIPOUT, 9' X 15'	HEATING & A/C	D-1	7 - D-2	
В	100168-01-000	EΑ	CLIP-SPRING, SCREEN	INTERIOR FINISH	D-2	1 - E-	
ā	100235-02-B07		SCREEN-SINGLE TIPOUT WINDOW	LABEL	E-0	2 - E-	
10	080218-03-000	SF	SCREEN-FIBERGLASS, 12" WIDE	LΡ		E٠	
	100240-D1-000	FT	SPLINE-SCREEN, T-SHAPED	LOUNGE	E-1:	2 - E-	
11	035762-01-000	EΑ	T NUT 10-32	SEALANTS & FASTENE	3S E-1-	1 - E.	
12	068927-03-000	EΑ	SEAL-WINDOW, RUBBER - ROUND90° DIA - BLACK	WATER & SEWAGE	E-1	7 - E-	
13	084473-01-000		SEAL-RUBBER, TIPOUT WINDOW	WINDOW, VENT AND			
14	086763-01-000		SCREW-MACH, 10 - 32 X 1/4 PTH	EXTERIOR Los OR	E-2	2 · F-	
15	097578-01-0 00		LINKAGE-TIPOUT WINDOW				
	081649-01-000		RING - SNAP, 7/32 SHAFT DIA				
	084453-01-000		WASHERC60 X .50 X .135 - PLASTIC				
	CB5315-01-000		RIVET-SHOULDER TIPOUT WINDOW				
16	084453-02-600		WASHER060 X 50 X .250 - PLASTIC				
17	039913-01-000	EΑ	HINGE-TIPOUT WINDOW, BLACK				
410	084067-01-00A	ST	SEAL E SHAPED SPONGE TIPOUT MANDOW AS Y AS GLACK				

EA SEALER-TAPE,3/16"X3/8" BLACK

EA SPRING-TORQUE TUBE, LEFT

0B4067-01-000

059640-11-000

080918-02-000

081354-01-000

11

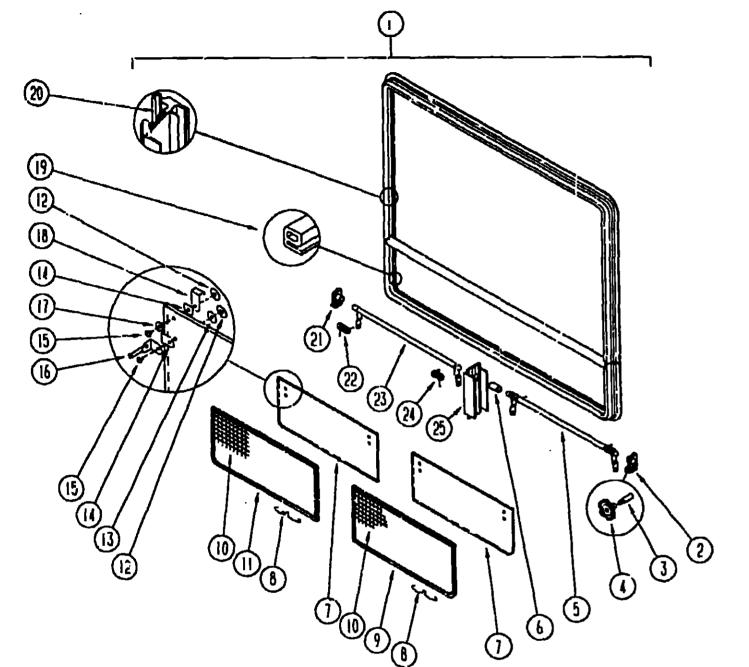
10

F-01

FT SEAL-E SHAPED, SPONGE - TIPOUT WINDOW - 4" X .4" - BLACK

EA SLEEVE TORQUE TUBE, TIPOUT WINDOW- 13' X 12' X 7"

WINDOW, VENT & EXTERIOR DOOR GROUP (CONTINUED) DINETTE & LOUNGE ANDOWS



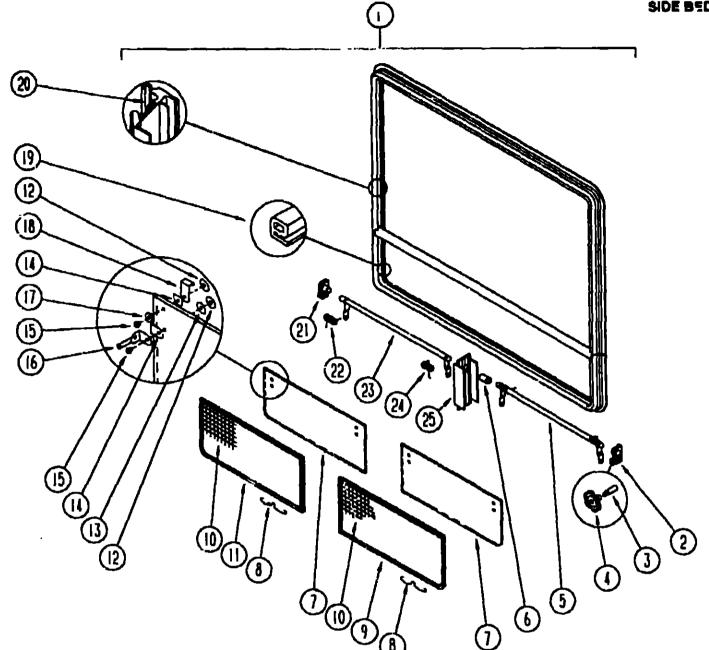
	- 48-11111888		
KEY	PART NUMBER		DESCRIPTION
_	090893-09-01A	_	FRAME-WINDOW, INSIDE - 31.4" X 60.9" - BLACK
1	092234-03-Y12	EA	WINDOW-TIPOUT, DOUBLE - W/O INSIDE FRAME - 31.5' X 60.9'
			STATIONARY GLASS IS NOT AVAILABLE - ORDER ENTIRE ASSEMBLY
_	000G39-06-16T	_	SCREW-SF/DR, 6-20 X 1 PPH - BLACK
2	035302-02-000		OPERATOR-TORQUE, TIPOUT WINDOW - LEFT
3	090025-01-000		EXTENSION-WINDOW CONTROL
4	101290-01-01A		KNCB-OPERATOR, TIPOUT WINDOW - BRASS
5	083227-08-000		TUBE-TORQUE, WINDOW - RIGHT
6	088816-51-001		TUBE-EXTRUDED, .02'ID X .035'OD X 1.2' LONG - ALUMINUM
7	084065-22-000		GLASS-TIPOUT, 9.2" X 29.9"
8	100168-01-000		CLIP-SPRING, SCREEN
9	100234-02-B07		SCREEN-DOUBLE TIPOUT WINDOW, FRONT DR SIDE/REAR PASS SIDE
10	080218-03-000	_	SCREEN-FIBERGLASS,12" WIDE
	100240-01-000		SPUNE-SCREEN, T-SHAPED
	081377-01-700		ADHESIVE-CYANOACRYLATE, 10 GRAM TUBE
11	100234-01-B07		SCREEN-DOUBLE TIPOUT WINDOW, REAR DR SIDE/FRONT PASS SIDE
12	085762-01-000		T NUT 10-32
13	068927-03-000	_	SEAL-WINDOW, RUBBER - ROUND80° DIA BLACK
14	084473-01-000	EA	SEAL-RUBBER, TIPOUT WINDOW
15	086763-01-000	EA	SCREW-MACH, 10 - 32 X 1/4 PTH
16	097578-01-000	EA	LINKAGE-TIPOUT WINDOW
	084453-01-000	EA	WASHER060 X .50 X .135 - PLASTIC
	085315-01-000	EA	RIVET-SHOULDER, TIPOUT WINDOW
	081649-01-000		RING-SNAP, 7/32 SHAFT DIAMETER
	101289-01-01A	EA	SCREW-MACHINE, 8-32 X 4 - POH - BRASS - FOR EXTENDED KNOB
17	084453-02-000	ĒΑ	WASHER-,060 X .50 X .135 - PLASTIC
18	089913-01-000	EΑ	HINGE-TIPOUT WINDOW, BLACK
19	084067-02-000	FT	SEAL-E SHAPED, SPONGE - TIPOUT WINDOW4" X .4" - BLACK
20	069640-11-000	ΞA	SEALER-TAPE,3/16"X3/8" BLACK
21	035302-01-000	EA	OPERATOR-TORQUE, TIPOUT WINDOW - RIGHT
	038886-01-000	EA	TAPE-BUTYL, .31" X .31" X 148" LONG
22	080918-02-000	EA	SPRING-TORQUE TUBE, LEFT
23	083228-08-000	EA	TUBE-TORQUE, WINDOW - LEFT
24	080918-01-000	EA	SPRING-TORQUE TUBE, RIGHT
25	088803-01-01A	ΞA	MULLION-VERTICAL, 9.5° LONG - ALUMINUM - BLACK
			-

1991 ITASCA TABLE OF CONTENTS

INTRODUCTION A-01 - A-02
ABBREVIATIONS A-03
ALPHABETICAL INDEX A-04 - A-06
ICN36RQ A-07 - F-22
IFN36RA F-23 - L-04

FLOOR PLAN	A-07	- A-08
ACCESSORIES	A-09	- A-22
BATH	A-23	- B-02
BEDROOM	B-03	- B-06
CHASSIS	B-07	- B-18
C C & PAD	B-19	- C-06
DINETTE	C-07	- C-08
DRIVERS	C-09	- C-1E
ELECTRICAL	C-17	- C-24
EXTERIOR BODY	D-01	- D-08
GALLEY	D-09	- D-16
HEATING & A/C	D-17	- D-20
INTERIOR FINISH	D-21	- E-01
LABEL	E-02	- E-10
LP		E-11
LOUNGE	E-12	- E-13
SEALANTS & FASTENERS	E-14	· E-16
WATER & SEWAGE	E-17	- E-21
WINDOW, VENT AND		
EXTERIOR DOOR	E-22	- F-22

WINDOW, VENT & EXTERIOR DOOR GROUP (CONTINUED) SIDE BEDROOM WINDOW



KEY	PART NUMBER	UM	DESCRIPTION .
	090893-07-01A		FRAME-WINDOW, INSIDE - 31.4" X 60.9" - BLACK
1	092234-01-Y12		WINDOW-TIPOUT, DOUBLE - W/O INSIDE FRAME - 31.5° X 60.9°
			STATIONARY GLASS IS NOT AVAILABLE - ORDER ENTIRE ASSEMBLY
	000G39-06-16T	EA	SCREW-SF/DR, 6-20 X 1 PPH - BLACK
2	035302-02-000	EA	OPERATOR-TORQUE, TIPOUT WINDOW - LEFT
3	090025-01-000	EA	EXTENSION-WINDOW CONTROL
4	101290-01-01A	EA	KNOB-OPERATOR, TIPOUT WINDOW - BRASS
5	083227-06-000	EA	TUBE-TORQUE, WINDOW - RIGHT
6	088816-51-001	EΛ	TUBE-EXTRUDED, .02'ID X .035'OD X 1.2' LONG - ALUMINUM
7	084068-20-000	EA	GLASS-TIPOUT, 9.2' X 20.4'
8	100168-01-000		CLIP-SPRING, SCREEN
9	100234-02-B07	EΑ	SCREEN-DOUBLE TIPOUT WINDOW, FRONT DR SIDE/REAR PASS SIDE
10	080218-03-000		SCREEN-FIBERGLASS, 12° WIDE
	100240-01-000		SPLINE-SCREEN, T-SHAPED
	081377-01-700		ADHESIVE-CYANOACRYLATE, 10 GRAM TUBE
11	100234-01-B07		SCREEN-DOUBLE TIPOUT WINDOW, REAR DR SIDE/FRONT PASS SIDE
12	086762-01-000		T NUT 10-32
13	068927-03-000	_	SEAL-WINDOW, RUBBER - ROUND80° DIA BLACK
14	084473-01-000		SEAL-RUBBER, TIPOUT WINDOW
15	086763-01-000		SCREW-MACH, 10 - 32 X 1/4 PTH
16	097578-01-000		LINKAGE-TIPOUT WINDOW
	084453-01-000		WASHER060 X .50 X .135 - PLASTIC
	085315-01-000		RIVET-SHOULDER, TIPOUT WINDOW
	081649-01-000		RING-SNAP, 7/32 SHAFT DIAMETER
	101283-01-01A		SCREW-MACHINE, 8-32 X 4 - POH - BRASS - FOR EXTENDED KNOB
17	084453-02-000		WASHER060 X .50 X .135 - PLASTIC
1B	089913-01-000		HINGE-TIPOUT WINDOW, BLACK
19	084067-02-000		SEAL-E SHAPED, SPONGE - TIPOUT WINDOW4" X .4" - BLACK
20	069640-11-000		SEALER-TAPE,3/16'X3/8' BLACK
21	035302-01-000		OPERATOR-TORQUE, TIPOUT WINDOW - RIGHT
_	038886-01-000		TAPE-BUTYL, .31° X .31° X 148° LONG
22	080918-02-000	_	SPRING-TORQUE TUBE, LEFT
23	083228-06-000		TUBE-TORQUE, WNDOW - REAR
24	08091B-01-000		SPRING-TORQUE TUBE, RIGHT
25	088803-01-01A	EA	MULLION-VERTICAL, 9.5' LONG - ALUMINUM - BLACK

1991 ITASCA TABLE OF CONTENTS

INTRODUCTION ABBREVIATIONS	A-01 -	A-03
ALPHABETICAL INDEX	A-04 -	A-06
ICN36RQ	A-07 -	F-22
IFN36RA	F-23 -	L-04

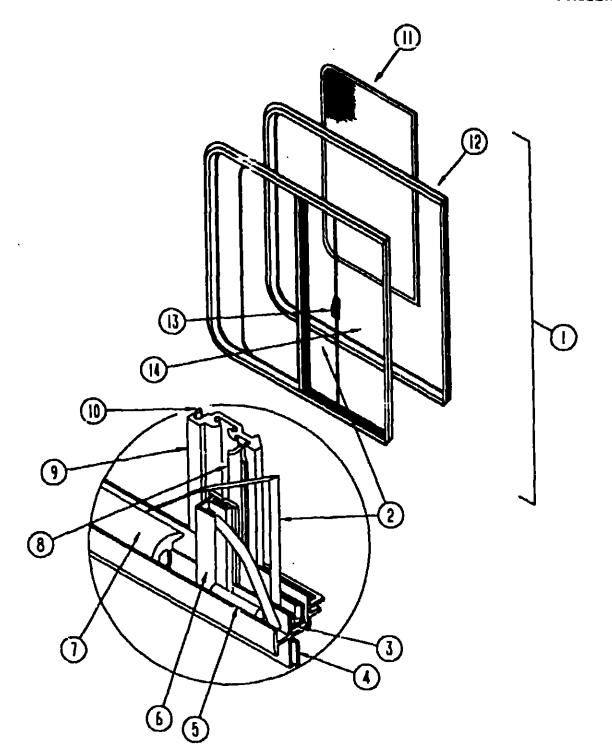
1991 ICN36RQ INDEX

Λ-07 - A-08

FLOOR PLAN

ACCESSORIES	A-09	- A-22
BATH	A-23	- B-02
BEDROOM	B-03	- B-06
CHASSIS	B-07	- B-18
C C & PAD	B-19	- C-05
DINETTE	C-07	- C-08
DRIVERS	C-09	- C-16
ELECTRICAL	C-17	- C-24
EXTERIOR BODY	D-01	- D-08
GALLEY	D-09	- D-16
HEATING & A/C	D-17	- D-20
INTERIOR FINISH	D-21	- E-01
LABEL	E-02	- E-10
LP		E-11
LOUNGE	E-12	- E-13
SEALANTS & FASTENERS	E-14	- E-16
WATER & SEWAGE	E-17	- E-21
WINDOW, VENT AND		
EXTERIOR DOOR	E-22	· F-22

WINDOW, VENT & EXTERIOR DOOR GROUP (CONTINUED) PASSENGER CAB SLIDING WINDOW



	•		
KEY	PART NUMBER	U/M	DESCRIPTION
1	093703-01-Y10	EA	WINDOW ASM-SINGLE SLIDER - W/O INSIDE FRAME
2	081980-11-000	EA	GLASS-SLIDER 3 2X772.9X420 6
3	042077-01-000	FT	CHANNEL-WDO-GLASS RUN 3/16
4	069540-11-000	FT	SEALER-TAPE,3/16"X3/8" BLACK
5	050216-02-000	FT	SPLINE-VINYL GLASS 19 BLK
	050778-01-000	EA	SCREW-1/4-14X3/8 HWH BLK
6	002389-03-209	EA	EXTR-PDR BLK.GLS HLDR.29 57
	023320-01-000	EA	PAD-FELT-3/8 DIA
7	041928-02-000	FT	SEAL-WOO-CHANNEL USE 3/16 GL
8	073740-01-000	FT	SEAL-FIN. 460 PILE HEIGHT
	079824-01-000	FT	SEA!WEATHER,C-FOLD .500
9	084170-09-000	EΑ	MULLION-SLIDER, WINDOW BLACK
10	092665-01-Y10	EΑ	FRAME ASM-WDO, INSIDE, SCREEN
	000G39-06-16T	EA	SCREW-SF/DR-6-20X1.00 PPH
	002328-01-000	EA	BLOCK-WINDOW-1/8X3/16X1
11	092664-01-Y10	EA	SCREEN ASSEMBLY
	002291-02-000	FT	SCREENING-ROOF VENT/MINDOW, 16" - BLACK
	002298-02-000	FT	SPLINE-VENT/WINDOW SCREEN, 128 DIAMETER - BLACK
	078364-01-000	EA	HOLDER-UPPER SCREEN, EXTRUDED PLASTIC - 9 5" - BLACK
	078365-01-000	EA	HOLDER-LOWER SCREEN, EXTRUDED PLASTIC - 95° - BLACK
12	092538-01-Y10	EA	FRAME-WINDOW, INSIDE
13	047369-01-700	EA	LATCH KIT-WINDOW, PLASTIC
14	057656-12-000	EA	GLASS19X30 43X15 70

1991 ITASCA TABLE OF CONTENTS

INTRODUCTION ABBREVIATIONS	A-01 -	A-02 A-03
ALPHABETICAL INDEX	A-04 -	A-06
ICN36RQ	A-07 -	F-22
IFN36RA	F-23 -	L-04

FLOOR PLAN	A-07	- A-08
ACCESSORIES	A-09	- A-22
BATH	A-23	- B-02
BEDROOM	B-03	- B-06
CHASSIS	B-07	- B-18
C C & PAD	B-19	- C-05
DINETTE	C-07	- C-08
DRIVERS	C-09	- C-16
ELECTRICAL	C-17	- C-24
EXTERIOR BODY	D-01	- D-08
GALLEY	D-09	- D-16
HEATING & A/C	D-17	- D-50
INTERIOR FINISH	D-21	- E-01
LABEL	E-02	- E-10
LP		E-11
LOUNGE	E-12	- E-13
SEALANTS & FASTENERS	E-14	· E-16
WATER & SEWAGE	E-17	- E-21
WINDOW, VENT AND		
EXTERIOR DOOR	E-22	- F-22

WINDOW, VENT & EXTERIOR DOOR GROUP (CONTINUED) POWERED ROOF VENT

Y	PART NUMBER	UM	DESCRIPTION
	090393-01-Y12	EA	VENT-ROOF, POWERED W/O SCREEN
	002825-01-000	EA	WEATHER STRIP-ROOF VENT, GRAY
	008195-01-000	EA	SWITCH-ROOF VENT, PUSH BUTTON, 12V
	008386-01-000	EA	GROMMET-SNAP, 3/8"
	009440-01-000	EA	GEAR/ARM-VENT COVER, LIFT
	015911-01-000	EA	TRACK-LIFT ARM, SLIDE - ROOF VENT
	048648-01-000	EA	MOTOR-ROOF VENT, 1/8 SHAFT - 12V
	048649-01-000	EA	FAN-ROOF VENT, 6 BLADES - 6'
	055218-01-000	EA	COVER-ROOF VENT
	061603-01-000	EA	GROMMET-SNAP, 3/16 ID - 3/8 HOLE - PLASTIC - BLACK
	052639-01-200	EA	HINGE-EXTRUSION, ROOF VENT 7°
	052639-01-001	EA	HINGE-VENT COVER, 192"
	078785-01-Y12	EA	SCREEN-ROOF VENT, POWERED
	002291-02-000	SF	SCREENING-ROOF VENT/MINDOW, 16" - BLACK
	002298-02-000	FT	SPLINE-VENT/WINDOW SCREEN, 128 DIAMETER - BLACK
	009439-01-000	EA	CRANK HANDLE-ROOF VENT
	009439-03-000	EA	EXTENSION-CRANK HANDLE, ROOF VENT - 9°
	009439-05-000	EA	KNOB-CRANK, WINDOW AND ROOF VENT - BLACK
	009439-07-000	EA	SCREW-8-32X1 1/4 POH BLACK

NON POWERED ROOF VENT

Y	PART NUMBER	U/M	DESCRIPTION
	090392-01-Y12	EA	VENT-ROOF, NON POWERED
	002825-01-000	EA	WEATHER STRIP-ROOF VENT, GRAY
	009440-01-000	EA	GEAR/ARM-VENT COVER, LIFT
	015911-01-000	EA	TRACK-LIFT ARM, SLIDE - ROOF VENT
	055218-01-000	EA	COVER-ROOF VENT
	052639-01-001	EA	HINGE-VENT COVER, 192"
	009439-01-000	EA	CRANK HANDLE-ROOF VENT
	009439-03-000	EA	EXTENSION-CRANK HANDLE, ROOF VENT9"
	078785-01-Y12	EA	SCREEN-ROOF VENT, NON POWERED
	002291-02-000	SF	SCREENING-ROOF VENT/WINDOW, 16" - BLACK
	002298-02-000	FT	SPLINE-VENTWINDOW SCREEN, 128 DIAMETER - BLACK

ROOF VENTS

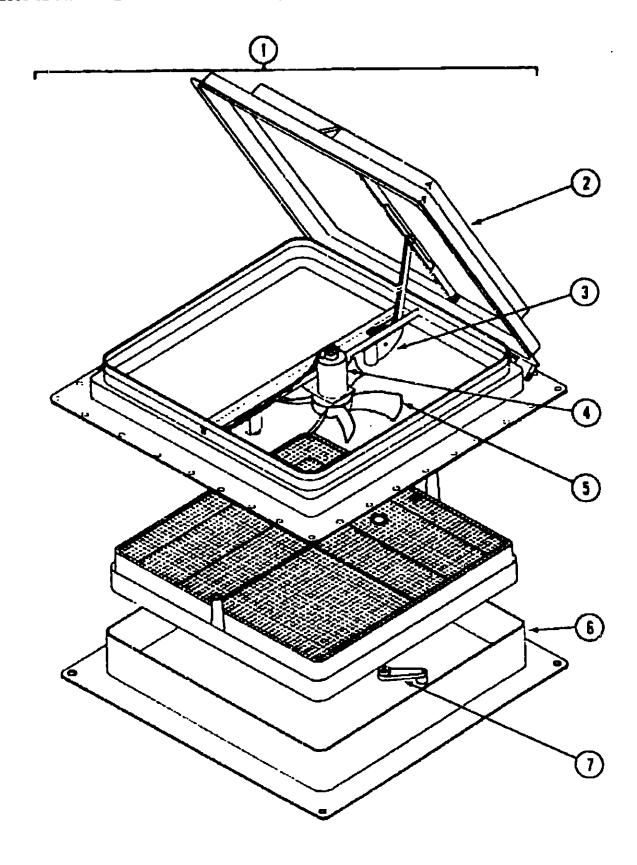
KEY	PART NUMBER	U/M DESCRIPTION	
	083558-03-000	EA VENT-PLUMBING PIPE ROOF, W/COVER - OFF WHITE	
	084073-03-000	EA COVER-ROOF VENT, NORCOLD REFRIGERATOR - OFF WH	4ITE
	084073-04-000	EA BASE-ROOF VENT, NORCOLD REFRIGERATOR - BLACK	

WINDOW, VENT & EXTERIOR DOOR GROUP (CONTINUED)

SIDEWALL VENT

KEY PART NUMBER 092698-02-01A

U/M DESCRIPTION
EA VENT-RANGE HOOD, W/DOOR - OFF WHITE



CANADIAN EXPORT

	KEY	PART NUMBER	U/M DESCRIPTION
	1	964469-CB-099	EA VENT-ROOF, POWERED - 14" X 14" - 12V - CANADIAN
	2	054459-03-702	EA LID-VENT WHITE
	3	C54459 03-705	EA LIFT MECHANISM
	4	048548-01-500	EA MOTOR-ROOF VENT, 1/3 SHAFT - 12V
	5	040549-01-000	EA FAN-ROOF VENT, 6 BLADES - 6"
	į.	064469-03-705	EA GARNISH VENT 25 IN WIDE
F-U-	7	609439-01-000	EA CRANK HANDLE-ROOF VENT

1991 ITASCA **TABLE OF CONTENTS**

INTRODUCTION ABBREVIATIONS	A-01 -	A-0
ALPHABETICAL INDEX	A-04 -	A-0
ICN36RQ	A-07 -	F-2
IENISCOA	E-23 .	1.04

1991 ICN36RQ INDEX

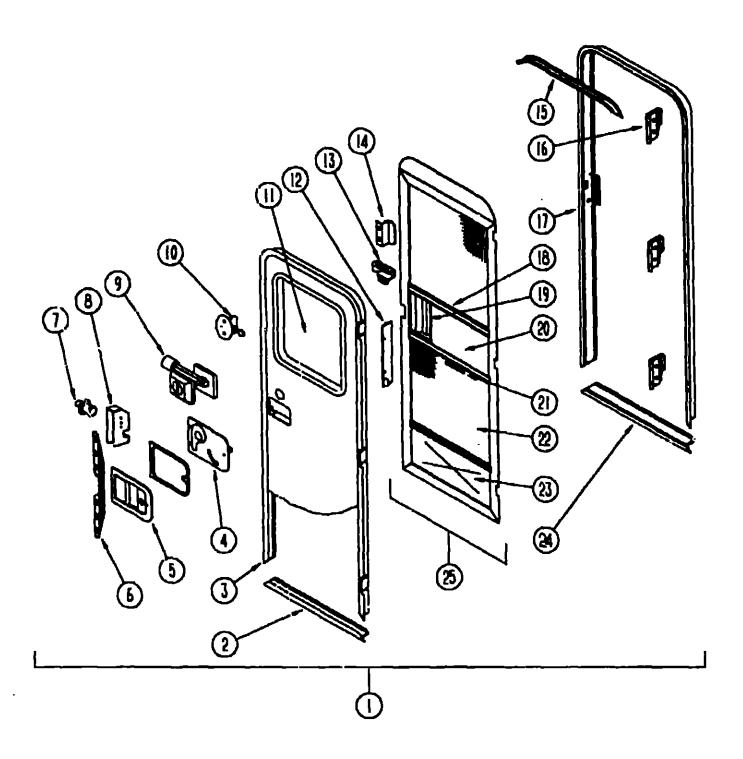
FLOOR PLAN

A-07 - A-08

CCESSORIES	A-09	- A-22
BATH	A-23	- B-02
SEDROOM	B-03	- B-06
CHASSIS	B-07	- B-18
C & PAD	B-19	- C-06
DINETTE	C-07	- C-08
DRIVERS	C-09	- C-16
ELECTRICAL	C-17	- C-24
EXTERIOR BODY	D-01	- D-08
GALLEY	D-09	- D-16
HEATING & A/C	D-17	- D-20
NTERIOR FINISH	D-21	- E-0
ABEL	E-02	- E-10
LP		E-1
LOUNGE	E-12	- E-1
SEALANTS & FASTENERS	E-14	- E-10
WATER & SEWAGE	E-17	- E-2
WINDOW, VENT AND		
EXTERIOR DOOR	E-22	- F-2

F-10

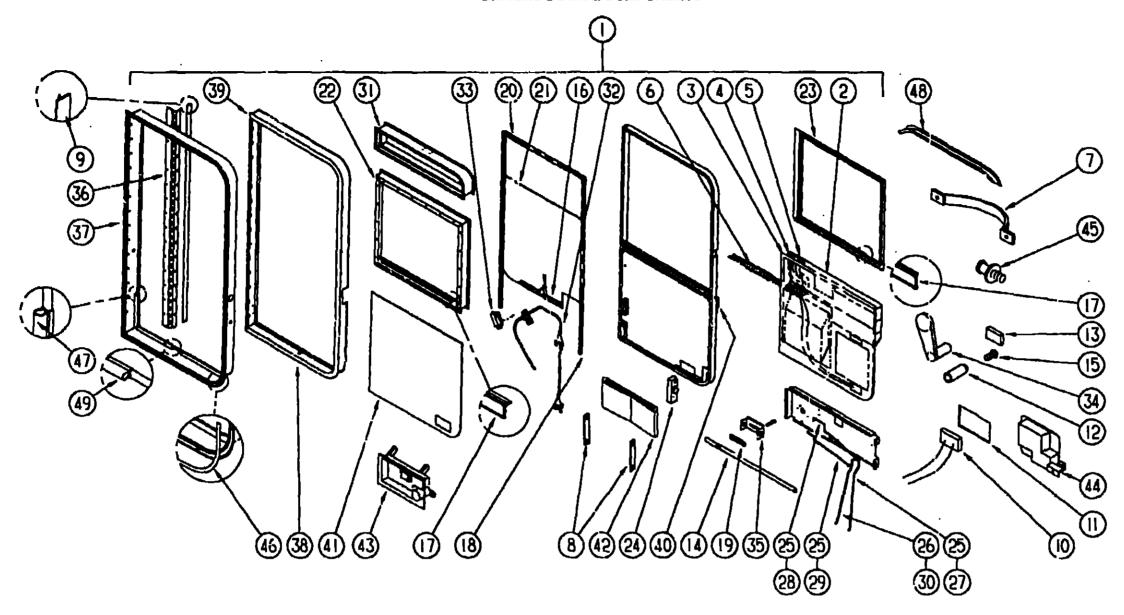
WINDOW, VENT & EXTERIOR DOOR GROUP (CONTINUED) ENTRANCE DOOR



KEY	PART NUMBER	U/M	DESCRIPTION
1	MO1870-50-B29	EA	DOOR-ENTRY, W/JAMB AND SCREEN DOOR
	041546-03-000	EA	BRACKET-DOOR ANGLE, 5" X 1.9" - OFF WHITE - METAL
	093966-01-02A	EΑ	GARNISH-RADIUS, ENTRY DOOR - 1 3' WIDE CHANNEL - OFF WHITE
			FROM: 00-00-00 THRU: 09-23-90
	093956-02-02A	EA	GARNISH-RADIUS, ENTRY DOOR - 1 3' WIDE CHANNEL - OFF WHITE
			FROM: 09-24-90 THRU: 99-99-99
	093673-01-D1A	EA	TRIM-ENTRANCE DOOR, 1.3' WIDE - OFF WHITE
	002748-01-000	EA	CORNER KEY-DOOR
2	089748-01-000	EA	FRAME-BOTTOM ENTRY DOOR, OFF WHITE
3	095276-01-01A	EA	FRAME-ENTRY DOOR, W/O BOTTOM - OFF WHITE
4	039979-03-000	EA	COVER-INTERIOR LATCH, W/TRIP ARM - BLACK
			FROM, 00-00-00 THRU 08-07-90
4	039979-04-000	EA	COVER-INTERIOR LATCH, W/TRIP ARM - RIGHT - BLACK
			FROM: 08-08-90 THRU: 99-99-99

	PART NUMBER	U/M	DESCRIPTION LATCH-PADDLE, MECHANISM W/LOCK CYLINDER & KEY - BLACK	1991 ITASC	: A:	
5	045017-11-000	EA	LATCH-PADDLE, MECHANISM W/LOCK CYLINDER & KEY - BLACK	7401 F 05 001		_
	045017-11-700		MASTER KEY, F SERIES	TABLE OF CON	IFNI	5
	045017-11-701		KEY BLANK, F1 SERIES			
6	098173-01-04A		STIFFENER-ENTRY DOOR, SUPPORTS LATCH/STRIKE AREA - MILL	INTRODUCTION A-	D1 - 🖋	\-02
7	039539-01-000	EA	STRIKE-ENTRANCE DOOR LOCK	ABBREVIATIONS		\-03
	077461-03-000		COVER-STRIKE, ENTRY DOOR - 6.5" X 2.56" - PLASTIC - OFF WHITE	ALPHABETICAL INDEX A		
8	039540-01-000		LATCH MECHANISM-HOOK, ENTRY DOOR - INTERIOR		07 - F	
	039540-01-701		KEY-MASTER-ATWOOD-DOOR-LOCK		23 - L	
	039715-01-000		NUT-SERT, 1/4' DIAMETER - 20 THREADS	IFNSONA F	43 - L	
	039984-01-000	EA	CAP-ROUND DEADBOLT, VINYL28" ID X .62" LONG - BLACK			
	040944-01-000		LASEL-ENTRANCE DOOR, 'OPEN'			
	058806-01-000	EA	PLUG-TAPERED, FOR DEADBOLT - PLASTIC66" DIAMETER - RED			
	039738-01-000	EA	DEADBOLT-ROUND, J-SHAPED - INTERIOR USE ONLY			
9	095229-01-01A	EA	DEADBOLT ASM-BLACK			
			FROM: 00-00-00 THRU: 05-06-90			
	095229-01-701	EA	DEADBOLT ASM-BLACK W/SCREWS			
9	101145-01-01A	EA	DEADBOLT-ENTRY DOOR, BLACK			
			FROM: 05-07-90 THRU: 99-99-99			
	101145-01-700	EA	KEY ONLY-BLANK			
	081067-01-000		SEAL-LOCK, FLAT W/SLIT			
	101147-01-000		BOLT-SECURITY, 4.12' BACKSET			
	039800-03-000		TUBING-POLYBUTYLENE, 3/8" OD			
	081914-01-000		BUMPER-RUBBER, ROUND - BLACK			
10	100412-01-000		CATCH-SCREEN DOOR			
11	079733-04-T03		WINDOW-PICTURE, W/O INSIDE FRAME - 17" X 25"			
	067609-27-000		FRAME-WINDOW, INSIDE PICTURE - BLACK			
	002181-06-000		GLASS-PICTURE WINDOW, .115' X 16.25' X24'			
	087561-01-000		SPLINE-GLASS, EXTERIOR - VINYL - BLACK			
12	079087-02-000	FA	STRIKE-SLIDER, W/LIP FOR ELBOW CATCH - 1.5' X 8.6'OFF WHITE			
13	00901B-01-000		CATCH-SCREEN DOOR ROLLER			
	009016-01-000		CATCH-ELBOW, SPRING LOADED - SCREEN DOOR CATCH			
	058025-02-000		CLIP-ROLLER LATCH CATCH	4004 10110400		
	063729-04-000		RIVNUT, 10-32 UNF010080	1991 ICN36RQ	INDE	X
	072893-01-000		NUTSERT-M5 X 0, 8			
			ACAL ACAMAC LATATALIACE WEATHERATOR ON CHITDY DOOR			4 00
	11/55/14/14/14/	FT	SPALISHONGE LAZY LSMAPE I WEATHERSTRIP ON ENTRY DOOR	FLOOR PLAN	A-07	- A-U6
	075671-01-000		SEAL-SPONGE, LAZY T SHAPE - WEATHERSTRIP ON ENTRY DOOR	FLOOR PLAN ACCESSORIES	A-07 A-09	
	075673-01-000	FŤ	SEAL-PILE, ADHESIVE BACK - GRAY	ACCESSORIES	A-09	- A-22
14	075673-01-000 075908-01-000	FT EA	SEAL-PILE, ADHESIVE BACK - GRAY SCREW-MACH-10-32X.56PTH(SEMS	ACCESSORIES BATH	A-09 A-23	- A-22 - B-02
14 15	075673-01-000 075908-01-000 050712-03-000	FT EA EA	SEAL-PILE, ADHESIVE BACK - GRAY SCREW-MACH-10-32X.56PTH(SEMS HANDLE-SCREEN DOOR, UNPAINTED	ACCESSORIES BATH BEDROOM	A-09 A-23 B-03	- A-22 - B-02 - B-06
15	075673-01-000 075908-01-000 050712-03-000 044582-02-000	FT EA EA EA	SEAL-PILE, ADHESIVE BACK - GRAY SCREW-MACH-10-32X.56PTH(SEMS HANDLE-SCREEN DOOR, UNPAINTED CAP-DRIP,ENTRY DOOR,ALUMINUM,OFF WHITE	ACCESSORIES BATH BEDROOM CHASSIS	A-09 A-23 B-03 B-07	- A-22 - B-02 - B-06 - B-18
	075673-01-000 075908-01-000 050712-03-000 044582-02-000 097724-01-04A	FT EA EA EA	SEAL-PILE, ADHESIVE BACK - GRAY SCREW-MACH-10-32X.56PTH(SEMS HANDLE-SCREEN DOOR, UNPAINTED CAP-DRIP,ENTRY DOOR,ALUMINUM,OFF WHITE HINGE-ENTRY DOOR, UNPAINTED	ACCESSORIES BATH BEDROOM CHASSIS C C & PAD	A-09 A-23 B-03 B-07 B-19	- A-22 - B-02 - B-06 - B-18 - C-06
15	075673-01-000 075908-01-000 050712-03-000 044582-02-000 097724-01-04A 076725-01-000	FT EA EA EA EA	SEAL-PILE, ADHESIVE BACK - GRAY SCREW-MACH-10-32X.56PTH(SEMS HANDLE-SCREEN DOOR, UNPAINTED CAP-DRIP,ENTRY DOOR,ALUMINUM,OFF WHITE HINGE-ENTRY DOOR, UNPAINTED COVER-ACCESS,HINGE,DR LT OAK	ACCESSORIES BATH BEDROOM CHASSIS C C & PAD DINETTE	A-09 A-23 B-03 B-07 B-19 C-07	- A-22 - B-02 - B-06 - B-18 - C-06 - C-08
15 16	075673-01-000 075908-01-000 050712-03-000 044582-02-000 097724-01-04A 076725-01-000 095277-02-01A	EA EA EA EA	SEAL-PILE, ADHESIVE BACK - GRAY SCREW-MACH-10-32X.56PTH(SEMS HANDLE-SCREEN DOOR, UNPAINTED CAP-DRIP,ENTRY DOOR,ALUMINUM,OFF WHITE HINGE-ENTRY DOOR, UNPAINTED COVER-ACCESS,HINGE,DR LT OAK JAMB-ENTRY DOOR, W/BOTTOM & ROLLER CATCH STRIKER - OFF WHITE	ACCESSORIES BATH BEDROOM CHASSIS C C & PAD DINETTE DRIVERS	A-09 A-23 B-03 B-07 B-19 C-07 C-03	- A-22 - B-02 - B-06 - B-18 - C-06 - C-08 - C-16
15	075673-01-000 075908-01-000 050712-03-000 044582-02-000 097724-01-04A 076725-01-000 095277-02-01A 095278-01-01A	FT EA EA EA EA EA	SEAL-PILE, ADHESIVE BACK - GRAY SCREW-MACH-10-32X.56PTH(SEMS HANDLE-SCREEN DOOR, UNPAINTED CAP-DRIP,ENTRY DOOR, ALUMINUM,OFF WHITE HINGE-ENTRY DOOR, UNPAINTED COVER-ACCESS,HINGE,DR LT OAK JAMB-ENTRY DOOR, W/BOTTOM & ROLLER CATCH STRIKER - OFF WHITE JAMB-DOOR, ENTRANCE - UNPAINTED (COMES W/#095277-02-02A)	ACCESSORIES BATH BEDROOM CHASSIS C C & PAD DINETTE DRIVERS ELECTRICAL	A-09 A-23 B-03 B-07 B-19 C-07 C-02 C-17	- A-22 - B-02 - B-06 - B-18 - C-06 - C-08 - C-16 - C-24
15 16	075673-01-000 075908-01-000 050712-03-000 044582-02-000 097724-01-04A 076725-01-000 095277-02-01A 095278-01-01A 079207-01-000	FT EA EA EA EA EA EA	SEAL-PILE, ADHESIVE BACK - GRAY SCREW-MACH-10-32X.56PTH(SEMS HANDLE-SCREEN DOOR, UNPAINTED CAP-DRIP,ENTRY DOOR,ALUMINUM,OFF WHITE HINGE-ENTRY DOOR, UNPAINTED COVER-ACCESS,HINGE,DR LT OAK JAMB-ENTRY DOOR, W/BOTTOM & ROLLER CATCH STRIKER - OFF WHITE JAMB-DOOR, ENTRANCE - UNPAINTED (COMES W/#095277-02-02A) STRIKER-ROLLER CATCH, WELDED TO DOOR JAMB - 4" X 1.15"	ACCESSORIES BATH BEDROOM CHASSIS C C & PAD DINETTE DRIVERS	A-09 A-23 B-03 B-07 B-19 C-07 C-03 C-17 D-01	- A-22 - B-02 - B-06 - B-18 - C-06 - C-08 - C-16 - C-24 - D-08
15 16 17 18	075673-01-000 075908-01-000 050712-03-000 044582-02-000 097724-01-04A 076725-01-000 095277-02-01A 095278-01-01A 079207-01-000	FT EA EA EA EA EA EA EA	SEAL-PILE, ADHESIVE BACK - GRAY SCREW-MACH-10-32X.56PTH(SEMS HANDLE-SCREEN DOOR, UNPAINTED CAP-DRIP,ENTRY DOOR, ALUMINUM,OFF WHITE HINGE-ENTRY DOOR, UNPAINTED COVER-ACCESS,HINGE,DR LT OAK JAMB-ENTRY DOOR, W/BOTTOM & ROLLER CATCH STRIKER - OFF WHITE JAMB-DOOR, ENTRANCE - UNPAINTED (COMES W/#095277-02-02A) STRIKER-ROLLER CATCH, WELDED TO DOOR JAMB - 4" X 1.15" CHANNEL-SLIDE, SCREEN DOOR CENTER SLIDER COVER	ACCESSORIES BATH BEDROOM CHASSIS C C & PAD DINETTE DRIVERS ELECTRICAL	A-09 A-23 B-03 B-07 B-19 C-07 C-03 C-17 D-01	- A-22 - B-02 - B-06 - B-18 - C-06 - C-08 - C-16 - C-24
15 16	075673-01-000 075908-01-000 050712-03-000 044582-02-000 097724-01-04A 076725-01-000 095277-02-01A 095278-01-01A 079207-01-000 078777-01-000	FT EA EA EA EA EA EA EA	SEAL-PILE, ADHESIVE BACK - GRAY SCREW-MACH-10-32X.56PTH(SEMS HANDLE-SCREEN DOOR, UNPAINTED CAP-DRIP,ENTRY DOOR, ALUMINUM,OFF WHITE HINGE-ENTRY DOOR, UNPAINTED COVER-ACCESS,HINGE,DR LT OAK JAMB-ENTRY DOOR, W/BOTTOM & ROLLER CATCH STRIKER - OFF WHITE JAMB-DOOR, ENTRANCE - UNPAINTED (COMES W/#095277-02-02A) STRIKER-ROLLER CATCH, WELDED TO DOOR JAMB - 4" X 1.15" CHANNEL-SLIDE, SCREEN DOOR CENTER SLIDER COVER SLIDER-SCREEN DOOR, OFF WHITE	ACCESSORIES BATH BEDROOM CHASSIS C C & PAD DINETTE DRIVERS ELECTRICAL EXTERIOR BODY	A-09 A-23 B-03 B-07 B-19 C-07 C-03 C-17 D-01	- A-22 - B-02 - B-06 - B-18 - C-06 - C-08 - C-16 - C-24 - D-08
15 16 17 18 19	075673-01-000 075908-01-000 050712-03-000 044582-02-000 097724-01-04A 076725-01-000 095277-02-01A 095278-01-01A 079207-01-000 078777-01-000 078595-01-000	FT EA EA EA EA EA EA EA EA	SEAL-PILE, ADHESIVE BACK - GRAY SCREW-MACH-10-32X.56PTH(SEMS HANDLE-SCREEN DOOR, UNPAINTED CAP-DRIP,ENTRY DOOR, ALUMINUM,OFF WHITE HINGE-ENTRY DOOR, UNPAINTED COVER-ACCESS,HINGE,DR LT OAK JAMB-ENTRY DOOR, W/BOTTOM & ROLLER CATCH STRIKER - OFF WHITE JAMB-DOOR, ENTRANCE - UNPAINTED (COMES W/#095277-02-02A) STRIKER-ROLLER CATCH, WELDED TO DOOR JAMB - 4" X 1.15" CHANNEL-SLIDE, SCREEN DOOR CENTER SLIDER COVER SLIDER-SCREEN DOOR, OFF WHITE TOP PLATE-SCREEN DOOR, CURVED TOP - 4.7" X 25.35"	ACCESSORIES BATH BEDROOM CHASSIS C C & PAD DINETTE DRIVERS ELECTRICAL EXTERIOR BODY GALLEY HEATING & A/C	A-09 A-23 B-03 B-07 B-19 C-07 C-07 C-07 D-01 D-09	- A-22 - B-02 - B-06 - B-18 - C-06 - C-08 - C-16 - C-24 - D-08 - C-15
15 16 17 18 19 20	075673-01-000 075908-01-000 050712-03-000 044582-02-000 097724-01-04A 076725-01-000 095277-02-01A 095278-01-01A 079207-01-000 078777-01-000 079086-01-000 078595-01-000	FT EAA EAA EAA EAA EAA	SEAL-PILE, ADHESIVE BACK - GRAY SCREW-MACH-10-32X.56PTH(SEMS HANDLE-SCREEN DOOR, UNPAINTED CAP-DRIP,ENTRY DOOR, ALUMINUM,OFF WHITE HINGE-ENTRY DOOR, UNPAINTED COVER-ACCESS,HINGE,DR LT OAK JAMB-ENTRY DOOR, W/BOTTOM & ROLLER CATCH STRIKER - OFF WHITE JAMB-DOOR, ENTRANCE - UNPAINTED (COMES W/#095277-02-02A) STRIKER-ROLLER CATCH, WELDED TO DOOR JAMB - 4" X 1.15" CHANNEL-SLIDE, SCREEN DOOR CENTER SLIDER COVER SLIDER-SCREEN DOOR, OFF WHITE TOP PLATE-SCREEN DOOR, CURVED TOP - 4.7" X 25.35" INSERT-SCREEN DOOR, CENTER - LEATHER GRAIN ALUMINUM - BEIG	ACCESSORIES BATH BEDROOM CHASSIS C C & PAD DINETTE DRIVERS ELECTRICAL EXTERIOR BODY GALLEY HEATING & A/C INTERIOR FINISH	A-09 A-23 B-03 B-07 B-19 C-07 C-02 C-17 D-01 D-09 D-17 D-21	- A-22 - B-02 - B-06 - B-18 - C-06 - C-08 - C-16 - C-24 - D-08 - C-15 - C0 - C0
15 16 17 18 19 20 21	075673-01-000 075908-01-000 050712-03-000 044582-02-000 097724-01-04A 076725-01-000 095277-02-01A 095278-01-01A 079207-01-000 078777-01-000 078595-01-000 016454-01-000	FT EAA EAA EAA EAA EAA EAA EAA EAA EAA EA	SEAL-PILE, ADHESIVE BACK - GRAY SCREW-MACH-10-32X.56PTH(SEMS HANDLE-SCREEN DOOR, UNPAINTED CAP-DRIP,ENTRY DOOR, ALUMINUM,OFF WHITE HINGE-ENTRY DOOR, UNPAINTED COVER-ACCESS,HINGE,DR LT OAK JAMB-ENTRY DOOR, W/BOTTOM & ROLLER CATCH STRIKER - OFF WHITE JAMB-DOOR, ENTRANCE - UNPAINTED (COMES W/#095277-02-02A) STRIKER-ROLLER CATCH, WELDED TO DOOR JAMB - 4" X 1.15" CHANNEL-SLIDE, SCREEN DOOR CENTER SLIDER COVER SLIDER-SCREEN DOOR, OFF WHITE TOP PLATE-SCREEN DOOR, CURVED TOP - 4.7" X 25.35" INSERT-SCREEN DOOP, CENTER - LEATHER GRAIN ALUMINUM - BEIG SPLINE-SCREENING, .135" X .138" - BLACK	ACCESSORIES BATH BEDROOM CHASSIS C C & PAD DINETTE DRIVERS ELECTRICAL EXTERIOR BODY GALLEY HEATING & A/C INTERIOR FINISH LABEL	A-09 A-23 B-03 B-07 B-19 C-07 C-02 C-17 D-01 D-09 D-17 D-21	- A-22 - B-02 - B-06 - B-18 - C-08 - C-16 - C-24 - D-08 - C-15 - C0 - C0 - C0 - C0 - C0 - C0 - C0 - C0
15 16 17 18 19 20 21 22	075673-01-000 075908-01-000 050712-03-000 044582-02-000 097724-01-04A 076725-01-000 095277-02-01A 095278-01-01A 079207-01-000 078777-01-000 078595-01-000 016454-01-000 002294-01-000	FT EAA AAA AAA EAAA EAAA EAAA EAAA EAAA	SEAL-PILE, ADHESIVE BACK - GRAY SCREW-MACH-10-32X.56PTH(SEMS HANDLE-SCREEN DOOR, UNPAINTED CAP-DRIP,ENTRY DOOR, ALUMINUM,OFF WHITE HINGE-ENTRY DOOR, UNPAINTED COVER-ACCESS,HINGE,DR LT OAK JAMB-ENTRY DOOR, W/BOTTOM & ROLLER CATCH STRIKER - OFF WHITE JAMB-DOOR, ENTRANCE - UNPAINTED (COMES W/#095277-02-02A) STRIKER-ROLLER CATCH, WELDED TO DOOR JAMB - 4" X 1.15" CHANNEL-SLIDE, SCREEN DOOR CENTER SLIDER COVER SLIDER-SCREEN DOOR, OFF WHITE TOP PLATE-SCREEN DOOR, CURVED TOP - 4.7" X 25.35" INSERT-SCREEN DOOR, CENTER - LEATHER GRAIN ALUMINUM - BEIG SPLINE-SCREENING, .135" X .138" - BLACK SCREENING-WINDOW/DOOR, 26" - CHARCOAL	ACCESSORIES BATH BEDROOM CHASSIS C C & PAD DINETTE DRIVERS ELECTRICAL EXTERIOR BODY GALLEY HEATING & A/C INTERIOR FINISH LABEL LP	A-09 A-23 B-03 B-07 B-19 C-07 C-07 C-17 D-01 D-09 D-17 D-21 E-02	- A-22 - B-02 - B-06 - B-18 - C-06 - C-08 - C-16 - C-24 - D-08 - C-15 - C-01 - C-01 - C-10 E-11
15 16 17 18 19 20 21 22 23	075673-01-000 075908-01-000 050712-03-000 044582-02-000 097724-01-04A 076725-01-000 095277-02-01A 095278-01-01A 079207-01-000 078777-01-000 078595-01-000 016454-01-000 002294-01-000 078552-03-000	FT EAAAAAAAAAAAAAAAAAAAAAAAAAAAAAAAAAAAA	SEAL-PILE, ADHESIVE BACK - GRAY SCREW-MACH-10-32X.56PTH(SEMS HANDLE-SCREEN DOOR, UNPAINTED CAP-DRIP,ENTRY DOOR, ALUMINUM,OFF WHITE HINGE-ENTRY DOOR, UNPAINTED COVER-ACCESS,HINGE,DR LT OAK JAMB-ENTRY DOOR, W/BOTTOM & ROLLER CATCH STRIKER - OFF WHITE JAMB-DOOR, ENTRANCE - UNPAINTED (COMES W/#095277-02-02A) STRIKER-ROLLER CATCH, WELDED TO DOOR JAMB - 4" X 1.15" CHANNEL-SLIDE, SCREEN DOOR CENTER SLIDER COVER SLIDER-SCREEN DOOR, OFF WHITE TOP PLATE-SCREEN DOOR, CURVED TOP - 4.7" X 25.35" INSERT-SCREEN DOOR, CENTER - LEATHER GRAIN ALUMINUM - BEIG SPLINE-SCREENING, .135" X .138" - BLACK SCREENING-WINDOW/DOOR, 26" - CHARCOAL KICK PANEL-SCREEN DOOR, LOWER INSERT - UNPAINTED	ACCESSORIES BATH BEDROOM CHASSIS C C & PAD DINETTE DRIVERS ELECTRICAL EXTERIOR BODY GALLEY HEATING & A/C INTERIOR FINISH LABEL LP LOUNGE	A-09 A-23 B-03 B-07 B-19 C-07 C-07 C-07 D-01 D-09 D-17 D-21 E-02	- A-22 - B-02 - B-06 - B-18 - C-06 - C-08 - C-16 - C-24 - D-08 - C-15 - C-15 - C-10 - E-11 - E-13
15 16 17 18 19 20 21 22 23 24	075673-01-000 075908-01-000 050712-03-000 044582-02-000 097724-01-04A 076725-01-000 095277-02-01A 095278-01-01A 079207-01-000 078777-01-000 078595-01-000 016454-01-000 002294-01-000 078552-03-000 051049-01-000	FT EAA EAA EAA EAA EAA EAA EAA EAA EAA EA	SEAL-PILE, ADHESIVE BACK - GRAY SCREW-MACH-10-32X.56PTH(SEMS HANDLE-SCREEN DOOR, UNPAINTED CAP-DRIP,ENTRY DOOR, UNPAINTED COVER-ACCESS,HINGE,DR LT OAK JAMB-ENTRY DOOR, W/BOTTOM & ROLLER CATCH STRIKER - OFF WHITE JAMB-DOOR, ENTRANCE - UNPAINTED (COMES W/#095277-02-02A) STRIKER-ROLLER CATCH, WELDED TO DOOR JAMB - 4" X 1.15" CHANNEL-SLIDE, SCREEN DOOR CENTER SLIDER COVER SLIDER-SCREEN DOOR, OFF WHITE TOP PLATE-SCREEN DOOR, CURVED TOP - 4.7" X 25.35" INSERT-SCREEN DOOR, CENTER - LEATHER GRAIN ALUMINUM - BEIG SPLINE-SCREENING, .135" X .138" - BLACK SCREENING-WINDOW/DOOR, 26" - CHARCOAL KICK PANEL-SCREEN DOOR, LOWER INSERT - UNPAINTED JAMB BOTTOM-ENTRY DOOR, OFF WHITE (COMES W/#095277-02-02-1)	ACCESSORIES BATH BEDROOM CHASSIS C C & PAD DINETTE DRIVERS ELECTRICAL EXTERIOR SODY GALLEY HEATING & A/C INTERIOR FINISH LABEL LP LOUNGE SEALANTS & FASTENERS	A-09 A-23 B-03 B-07 B-19 C-07 C-07 C-07 D-01 D-09 D-17 D-21 E-02 E-12 S E-14	- A-22 - B-02 - B-06 - B-18 - C-06 - C-08 - C-16 - C-24 - D-08 - C-15 - C-15 - C-15 - C-15 - C-15 - C-15 - C-16
15 16 17 18 19 20 21 22 23	075673-01-000 075908-01-000 050712-03-000 044582-02-000 097724-01-04A 076725-01-000 095277-02-01A 095278-01-01A 079207-01-000 078777-01-000 078595-01-000 016454-01-000 002294-01-000 078552-03-000 078552-03-000 051049-01-000	FT AAAAAAAAAAAAAAAAAAAAAAAAAAAAAAAAAAAA	SEAL-PILE, ADHESIVE BACK - GRAY SCREW-MACH-10-32X.56PTH(SEMS HANDLE-SCREEN DOOR, UNPAINTED CAP-DRIP,ENTRY DOOR, ALUMINUM,OFF WHITE HINGE-ENTRY DOOR, UNPAINTED COVER-ACCESS,HINGE,DR LT OAK JAMB-ENTRY DOOR, W/BOTTOM & ROLLER CATCH STRIKER - OFF WHITE JAMB-DOOR, ENTRANCE - UNPAINTED (COMES W/#095277-02-02A) STRIKER-ROLLER CATCH, WELDED TO DOOR JAMB - 4" X 1.15" CHANNEL-SLIDE, SCREEN DOOR CENTER SLIDER COVER SLIDER-SCREEN DOOR, OFF WHITE TOP PLATE-SCREEN DOOR, CURVED TOP - 4.7" X 25.35" INSERT-SCREEN DOOR, CENTER - LEATHER GRAIN ALUMINUM - BEIG SPLINE-SCREENING, .135" X .138" - BLACK SCREENING-WINDOW/DOOR, 26" - CHARCOAL KICK PANEL-SCREEN DOOR, LOWER INSERT - UNPAINTED JAMB BOTTOM-ENTRY DOOR, OFF WHITE (COMES W/#095277-02-02 \(\) DOOR-SCREEN	ACCESSORIES BATH BEDROOM CHASSIS C C & PAD DINETTE DRIVERS ELECTRICAL EXTERIOR BODY GALLEY HEATING & A/C INTERIOR FINISH LABEL LP LOUNGE SEALANTS & FASTENERS WATER & SEWAGE	A-09 A-23 B-03 B-07 B-19 C-07 C-07 C-07 D-01 D-09 D-17 D-21 E-02 E-12 S E-14	- A-22 - B-02 - B-06 - B-18 - C-06 - C-08 - C-16 - C-24 - D-08 - C-15 - C-15 - C-10 - E-11 - E-13
15 16 17 18 19 20 21 22 23 24	075673-01-000 075908-01-000 050712-03-000 044582-02-000 097724-01-04A 076725-01-000 095277-02-01A 095278-01-01A 079207-01-000 078777-01-000 078595-01-000 078595-01-000 002294-01-000 078552-03-000 078552-03-000 079012-01-703	FTAAAAAAAAAAAAAAAAAAAAAAAAAAAAAAAAAAAA	SEAL-PILE, ADHESIVE BACK - GRAY SCREW-MACH-10-32X.56PTH(SEMS HANDLE-SCREEN DOOR, UNPAINTED CAP-DRIP,ENTRY DOOR, UNPAINTED COVER-ACCESS,HINGE, DR LT OAK JAMB-ENTRY DOOR, W/BOTTOM & ROLLER CATCH STRIKER - OFF WHITE JAMB-DOOR, ENTRANCE - UNPAINTED (COMES W/#095277-02-02A) STRIKER-ROLLER CATCH, WELDED TO DOOR JAMB - 4" X 1.15" CHANNEL-SLIDE, SCREEN DOOR CENTER SLIDER COVER SLIDER-SCREEN DOOR, OFF WHITE TOP PLATE-SCREEN DOOR, CURVED TOP - 4.7" X 25.35" INSERT-SCREEN DOOR, CENTER - LEATHER GRAIN ALUMINUM - BEIG SPLINE-SCREENING, .135" X .138" - BLACK SCREENING-WINDOW/DOOR, 26" - CHARCOAL KICK PANEL-SCREEN DOOR, LOWER INSERT - UNPAINTED JAMB BOTTOM-ENTRY DOOR, OFF WHITE (COMES W/#095277-02-02 -) DOOR-SCREEN SEAL-SCREEN DOOR	ACCESSORIES BATH BEDROOM CHASSIS C C & PAD DINETTE DRIVERS ELECTRICAL EXTERIOR BODY GALLEY HEATING & A/C INTERIOR FINISH LABEL LP LOUNGE SEALANTS & FASTENERS WATER & SEWAGE WINDOW, VENT AND	A-09 A-23 B-03 B-07 B-19 C-07 C-07 C-07 D-01 D-09 D-17 D-21 E-02 E-14 E-17	- A-22 - B-02 - B-06 - B-18 - C-08 - C-16 - C-24 - D-08 - C-15 - C-15 - C-15 - C-10 - E-13 - E-16 - E-21
15 16 17 18 19 20 21 22 23 24	075673-01-000 075908-01-000 050712-03-000 044582-02-000 097724-01-04A 076725-01-000 095277-02-01A 095278-01-01A 079207-01-000 078777-01-000 078595-01-000 078595-01-000 002294-01-000 078552-03-000 078552-03-000 079012-01-703 100128-01-000	FTAAAAAAAAAAA EAAAAAAAAAAAAAAAAAAAAAAAAA	SEAL-PILE, ADHESIVE BACK - GRAY SCREW-MACH-10-32X.56PTH(SEMS HANDLE-SCREEN DOOR, UNPAINTED CAP-DRIP,ENTRY DOOR, LUMINUM,OFF WHITE HINGE-ENTRY DOOR, UNPAINTED COVER-ACCESS,HINGE,DR LT OAK JAMB-ENTRY DOOR, W/BOTTOM & ROLLER CATCH STRIKER - OFF WHITE JAMB-DOOR, ENTRANCE - UNPAINTED (COMES W/#095277-02-02A) STRIKER-ROLLER CATCH, WELDED TO DOOR JAMB - 4" X 1.15" CHANNEL-SLIDE, SCREEN DOOR CENTER SLIDER COVER SLIDER-SCREEN DOOR, OFF WHITE TOP PLATE-SCREEN DOOR, CURVED TOP - 4.7" X 25.35" INSERT-SCREEN DOOR, CENTER - LEATHER GRAIN ALUMINUM - BEIG SPLINE-SCREENING, .135" X .138" - BLACK SCREENING-WINDOW/DOOR, 26" - CHARCOAL KICK PANEL-SCREEN DOOR, LOWER INSERT - UNPAINTED JAMB BOTTOM-ENTRY DOOR, OFF WHITE (COMES W/#095277-02-02 -) DOOR-SCREEN SEAL-SCREEN DOOR FASTENER - DUEL LOCK, 1" WIDE	ACCESSORIES BATH BEDROOM CHASSIS C C & PAD DINETTE DRIVERS ELECTRICAL EXTERIOR BODY GALLEY HEATING & A/C INTERIOR FINISH LABEL LP LOUNGE SEALANTS & FASTENERS WATER & SEWAGE	A-09 A-23 B-03 B-07 B-19 C-07 C-07 C-07 D-01 D-09 D-17 D-21 E-02 E-14 E-17	- A-22 - B-02 - B-06 - B-18 - C-06 - C-08 - C-16 - C-24 - D-08 - C-15 - C-15 - C-15 - C-15 - C-15 - C-15 - C-16
15 16 17 18 19 20 21 22 23 24	075673-01-000 075908-01-000 050712-03-000 044582-02-000 097724-01-04A 076725-01-000 095277-02-01A 095278-01-01A 079207-01-000 078595-01-000 078595-01-000 078595-01-000 002294-01-000 078552-03-000 051049-01-000 079012-01-703 100128-01-000 085774-01-000	FTAAAAAAAAAAA EAAAAAAAAAAAAAAAAAAAAAAAAA	SEAL-PILE, ADHESIVE BACK - GRAY SCREW-MACH-10-32X.56PTH(SEMS HANDLE-SCREEN DOOR, UNPAINTED CAP-DRIP,ENTRY DOOR, ALUMINUM,OFF WHITE HINGE-ENTRY DOOR, UNPAINTED COVER-ACCESS,HINGE,DR LT OAK JAMB-ENTRY DOOR, W/BOTTOM & ROLLER CATCH STRIKER - OFF WHITE JAMB-DOOR, ENTRANCE - UNPAINTED (COMES W/#095277-02-02A) STRIKER-ROLLER CATCH, WELDED TO DOOR JAMB - 4" X 1.15" CHANNEL-SLIDE, SCREEN DOOR CENTER SLIDER COVER SLIDER-SCREEN DOOR, OFF WHITE TOP PLATE-SCREEN DOOR, CURVED TOP - 4.7" X 25.35" INSERT-SCREEN DOOR, CENTER - LEATHER GRAIN ALUMINUM - BEIG SPLINE-SCREENING, .135" X .138" - BLACK SCREENING-WINDOW/DOOR, 26" - CHARCOAL KICK PANEL-SCREEN DOOR, LOWER INSERT - UNPAINTED JAMB BOTTOM-ENTRY DOOR, OFF WHITE (COMES W/#095277-02-02 -) DOOR-SCREEN SEAL-SCREEN DOOR FASTENER - DUEL LOCK, 1" WIDE	ACCESSORIES BATH BEDROOM CHASSIS C C & PAD DINETTE DRIVERS ELECTRICAL EXTERIOR BODY GALLEY HEATING & A/C INTERIOR FINISH LABEL LP LOUNGE SEALANTS & FASTENERS WATER & SEWAGE WINDOW, VENT AND	A-09 A-23 B-03 B-07 B-19 C-07 C-07 C-07 D-01 D-09 D-17 D-21 E-02 E-14 E-17	- A-22 - B-02 - B-06 - B-18 - C-08 - C-16 - C-24 - D-08 - C-15 - C-15 - C-15 - C-10 - E-13 - E-16 - E-21
15 16 17 18 19 20 21 22 23 24	075673-01-000 075908-01-000 050712-03-000 044582-02-000 097724-01-04A 076725-01-000 095277-02-01A 095278-01-01A 079207-01-000 0785777-01-000 078595-01-000 078595-01-000 002294-01-000 002293-02-000 078552-03-000 051049-01-000 079012-01-703 100128-01-000 085774-01-000 090340-01-000	FTAAAAAAAAAAA EAAAAAAAAAAAAAAAAAAAAAAAAA	SEAL-PILE, ADHESIVE BACK - GRAY SCREW-MACH-10-32X.56PTH(SEMS HANDLE-SCREEN DOOR, UNPAINTED CAP-DRIP,ENTRY DOOR, ALUMINUM,OFF WHITE HINGE-ENTRY DOOR, UNPAINTED COVER-ACCESS,HINGE,DR LT OAK JAMB-ENTRY DOOR, WBOTTOM & ROLLER CATCH STRIKER - OFF WHITE JAMB-DOOR, ENTRANCE - UNPAINTED (COMES W/#095277-02-02A) STRIKER-ROLLER CATCH, WELDED TO DOOR JAMB - 4" X 1.15" CHANNEL-SLIDE, SCREEN DOOR CENTER SLIDER COVER SLIDER-SCREEN DOOR, OFF WHITE TOP PLATE-SCREEN DOOR, CENVED TOP - 4.7" X 25.35" INSERT-SCREEN DOOR, CENTER - LEATHER GRAIN ALUMINUM - BEIG SPLINE-SCREENING, .135" X .138" - BLACK SCREENING-WINDOW/DOOR, 26" - CHARCOAL KICK PANEL-SCREEN DOOR, LOWER INSERT - UNPAINTED JAMB BOTTOM-ENTRY DOOR, OFF WHITE (COMES W/#095277-02-02 A) DOOR-SCREEN SEAL-SCREEN DOOR FASTENER - DUEL LOCK, 1" WIDE FASTENER - DUEL LOCK, 1" WIDE SEAL-FOAM, CLOSED CELL - 1/4" X 1/2" X 50"	ACCESSORIES BATH BEDROOM CHASSIS C C & PAD DINETTE DRIVERS ELECTRICAL EXTERIOR BODY GALLEY HEATING & A/C INTERIOR FINISH LABEL LP LOUNGE SEALANTS & FASTENERS WATER & SEWAGE WINDOW, VENT AND	A-09 A-23 B-03 B-07 B-19 C-07 C-07 C-07 D-01 D-09 D-17 D-21 E-02 E-14 E-17	- A-22 - B-02 - B-06 - B-18 - C-08 - C-16 - C-24 - D-08 - C-15 - C-15 - C-15 - C-10 - E-13 - E-16 - E-21
15 16 17 18 19 20 21 22 23 24	075673-01-000 075908-01-000 050712-03-000 044582-02-000 097724-01-04A 076725-01-000 095277-02-01A 095278-01-01A 079207-01-000 0785777-01-000 078595-01-000 078595-01-000 002294-01-000 002293-02-000 078552-03-000 079012-01-T03 100128-01-000 085774-01-000 085774-01-000 090340-01-000	FT AAAAAAAAAA EAAAAAAAAAAAAAAAAAAAAAAAAA	SEAL-PILE, ADHESIVE BACK - GRAY SCREW-MACH-10-32X.56PTH(SEMS HANDLE-SCREEN DOOR, UNPAINTED CAP-DRIP,ENTRY DOOR, ALUMINUM,OFF WHITE HINGE-ENTRY DOOR, UNPAINTED COVER-ACCESS,HINGE,DR LT OAK JAMB-ENTRY DOOR, WBOTTOM & ROLLER CATCH STRIKER - OFF WHITE JAMB-DOOR, ENTRANCE - UNPAINTED (COMES W/#095277-02-02A) STRIKER-ROLLER CATCH, WELDED TO DOOR JAMB - 4" X 1.15" CHANNEL-SLIDE, SCREEN DOOR CENTER SLIDER COVER SLIDER-SCREEN DOOR, OFF WHITE TOP PLATE-SCREEN DOOR, CURVED TOP - 4.7" X 25.35" INSERT-SCREEN DOOR, CENTER - LEATHER GRAIN ALUMINUM - BEIG SPLINE-SCREENING, .135" X .138" - BLACK SCREENING-WINDOW/DOOR, 26" - CHARCOAL KICK PANEL-SCREEN DOOR, LOWER INSERT - UNPAINTED JAMB BOTTOM-ENTRY DOOR, OFF WHITE (COMES W/#095277-02-02 -)) DOOR-SCREEN SEAL-SCREEN DOOR FASTENER - DUEL LOCK, 1" WIDE FASTENER - DUEL LOCK, 1" WIDE SEAL-FOAM, CLOSED CELL - 1/4" X 1/2" X 50" SEAL-DOOR, HOLLOW W/2 STRAIGHT SIDES & 1 CURVED5" WIDE	ACCESSORIES BATH BEDROOM CHASSIS C C & PAD DINETTE DRIVERS ELECTRICAL EXTERIOR BODY GALLEY HEATING & A/C INTERIOR FINISH LABEL LP LOUNGE SEALANTS & FASTENERS WATER & SEWAGE WINDOW, VENT AND	A-09 A-23 B-03 B-07 B-19 C-07 C-07 C-07 D-01 D-09 D-17 D-21 E-02 E-14 E-17	- A-22 - B-02 - B-06 - B-18 - C-08 - C-16 - C-24 - D-08 - C-15 - C-15 - C-15 - C-10 - E-13 - E-16 - E-21
15 16 17 18 19 20 21 22 23 24	075673-01-000 075908-01-000 050712-03-000 044582-02-000 097724-01-04A 076725-01-000 095277-02-01A 095278-01-01A 079207-01-000 0785777-01-000 078595-01-000 078595-01-000 002294-01-000 002293-02-000 078552-03-000 079012-01-T03 100128-01-000 085774-01-000 085774-01-000 090340-01-000 073090-03-000 091968-03-000	FT A A A A A A A A A A A A A A A A A A A	SEAL-PILE, ADHESIVE BACK - GRAY SCREW-MACH-10-32X.56PTH(SEMS HANDLE-SCREEN DOOR, UNPAINTED CAP-DRIP,ENTRY DOOR, ALUMINUM,OFF WHITE HINGE-ENTRY DOOR, UNPAINTED COVER-ACCESS,HINGE,DR LT OAK JAMB-ENTRY DOOR, WBOTTOM & ROLLER CATCH STRIKER - OFF WHITE JAMB-DOOR, ENTRANCE - UNPAINTED (COMES W/#095277-02-02A) STRIKER-ROLLER CATCH, WELDED TO DOOR JAMB - 4" X 1.15" CHANNEL-SLIDE, SCREEN DOOR CENTER SLIDER COVER SLIDER-SCREEN DOOR, OFF WHITE TOP PLATE-SCREEN DOOR, CURVED TOP - 4.7" X 25.35" INSERT-SCREEN DOOR, CENTER - LEATHER GRAIN ALUMINUM - BEIG SPLINE-SCREENING, 135" X 138" - BLACK SCREENING-WINDOW/DOOR, 26" - CHARCOAL KICK PANEL-SCREEN DOOR, LOWER INSERT - UNPAINTED JAMB BOTTOM-ENTRY DOOR, OFF WHITE (COMES W/#095277-02-02 -) DOOR-SCREEN SEAL-SCREEN DOOR FASTENER - DUEL LOCK, 1" WIDE FASTENER - DUEL LOCK, 1" WIDE SEAL-FOAM, CLOSED CELL - 1/4" X 1/2" X 50" SEAL-DOOR, HOLLOW W/2 STRAIGHT SIDES & 1 CURVED5" WIDE TAPE-ADHESIVE04" X 1" WIDE	ACCESSORIES BATH BEDROOM CHASSIS C C & PAD DINETTE DRIVERS ELECTRICAL EXTERIOR BODY GALLEY HEATING & A/C INTERIOR FINISH LABEL LP LOUNGE SEALANTS & FASTENERS WATER & SEWAGE WINDOW, VENT AND	A-09 A-23 B-03 B-07 B-19 C-07 C-07 C-07 D-01 D-09 D-17 D-21 E-02 E-14 E-17	- A-22 - B-02 - B-06 - B-18 - C-08 - C-16 - C-24 - D-08 - C-15 - C-15 - C-15 - C-10 - E-13 - E-16 - E-21
15 16 17 18 19 20 21 22 23 24	075673-01-000 075908-01-000 050712-03-000 044582-02-000 097724-01-04A 076725-01-000 095277-02-01A 095278-01-01A 079207-01-000 078777-01-000 078595-01-000 078595-01-000 016454-01-000 002294-01-000 002294-01-000 078552-03-000 051049-01-000 079012-01-T03 100128-01-000 085774-02-000 090340-01-000 073090-03-000 091968-03-000 091968-03-000	FT AAAAAAAAAAA EAAAAAAAAAAAAAAAAAAAAAAAA	SEAL-PILE, ADHESIVE BACK - GRAY SCREW-MACH-10-32X.56PTH(SEMS HANDLE-SCREEN DOOR, UNPAINTED CAP-DRIP, ENTRY DOOR, ALUMINUM, OFF WHITE HINGE-ENTRY DOOR, UNPAINTED COVER-ACCESS, HINGE, DR LT OAK JAMB-ENTRY DOOR, WBOTTOM & ROLLER CATCH STRIKER - OFF WHITE JAMB-DOOR, ENTRANCE - UNPAINTED (COMES W#095277-02-02A) STRIKER-ROLLER CATCH, WELDED TO DOOR JAMB - 4" X 1.15" CHANNEL-SLIDE, SCREEN DOOR CENTER SLIDER COVER SLIDER-SCREEN DOOR, OFF WHITE TOP PLATE-SCREEN DOOR, CURVED TOP - 4.7" X 25.35" INSERT-SCREEN DOOR, CENTER - LEATHER GRAIN ALUMINUM - BEIG SPLINE-SCREENING, .135" X .138" - BLACK SCREENING-WINDOW/DOOR, 26" - CHARCOAL KICK PANEL-SCREEN DOOR, LOWER INSERT - UNPAINTED JAMB BOTTOM-ENTRY DOOR, OFF WHITE (COMES W/#095277-02-02 -) DOOR-SCREEN SEAL-SCREEN DOOR FASTENER - DUEL LOCK, 1" WIDE FASTENER - DUEL LOCK, 1" WIDE SEAL-FOAM, CLOSED CELL - 1/4" X 1/2" X 50' SEAL-FOAM, CLOSED CELL - 1/4" X 1/2" X 50' SEAL-DOOR, HOLLOW W/2 STRAIGHT SIDES & 1 CURVED5" WIDE TAPE-ADHESIVE, .04" X 1" WIDE	ACCESSORIES BATH BEDROOM CHASSIS C C & PAD DINETTE DRIVERS ELECTRICAL EXTERIOR BODY GALLEY HEATING & A/C INTERIOR FINISH LABEL LP LOUNGE SEALANTS & FASTENERS WATER & SEWAGE WINDOW, VENT AND	A-09 A-23 B-03 B-07 B-19 C-07 C-07 C-07 D-01 D-09 D-17 D-21 E-02 E-14 E-17	- A-22 - B-02 - B-06 - B-18 - C-08 - C-16 - C-24 - D-08 - C-15 - C-15 - C-15 - C-10 - E-13 - E-16 - E-21
15 16 17 18 19 20 21 22 23 24	075673-01-000 075908-01-000 050712-03-000 044582-02-000 097724-01-04A 076725-01-000 095277-02-01A 095278-01-01A 079207-01-000 078777-01-000 078595-01-000 078595-01-000 002294-01-000 002293-02-000 078552-03-000 051049-01-000 079012-01-T03 100128-01-000 085774-01-000 085774-01-000 090340-01-000 073090-03-000 091968-03-000 091968-03-000 093145-01-000	FT AAAAAAAAAAAAAAAAAAAAAAAAAAAAAAAAAAAA	SEAL-PILE, ADHESIVE BACK - GRAY SCREW-MACH-10-32X.56PTH(SEMS HANDLE-SCREEN DOOR, UNPAINTED CAP-DRIP, ENTRY DOOR, ALUMINUM, OFF WHITE HINGE-ENTRY DOOR, UNPAINTED COVER-ACCESS, HINGE, DR LT OAK JAMB-ENTRY DOOR, WBOTTOM & ROLLER CATCH STRIKER - OFF WHITE JAMB-DOOR, ENTRANCE - UNPAINTED (COMES W/#095277-02-02A) STRIKER-ROLLER CATCH, WELDED TO DOOR JAMB - 4" X 1.15" CHANNEL-SLIDE, SCREEN DOOR CENTER SLIDER COVER SLIDER-SCREEN DOOR, OFF WHITE TOP PLATE-SCREEN DOOR, CURVED TOP - 4.7" X 25.35" INSERT-SCREEN DOOR, CENTER - LEATHER GRAIN ALUMINUM - BEIG SPLINE-SCREENING, .135" X .138" - BLACK SCREENING-WINDOW/DOOR, 26" - CHARCOAL KICK PANEL-SCREEN DOOR, LOWER INSERT - UNPAINTED JAMB BOTTOM-ENTRY DOOR, OFF WHITE (COMES W/#095277-02-02 -) DOOR-SCREEN SEAL-SCREEN DOOR FASTENER - DUEL LOCK, 1" WIDE FASTENER - DUEL LOCK, 1" WIDE SEAL-FOAM, CLOSED CELL - 1/4" X 1/2" X 50" SEAL-DOOR, HOLLOW W/2 STRAIGHT SIDES & 1 CURVED5" WIDE TAPE-ADHESIVE, .04" X 15" WIDE TAPE-ADHESIVE, .04" X 15" WIDE TAPE-ADHESIVE, .04" X 5" WIDE - UNIROYAL M6247 SLEEVE-WIRE, 10" LONG - PLASTIC - BLACK - GM #15590724	ACCESSORIES BATH BEDROOM CHASSIS C C & PAD DINETTE DRIVERS ELECTRICAL EXTERIOR BODY GALLEY HEATING & A/C INTERIOR FINISH LABEL LP LOUNGE SEALANTS & FASTENERS WATER & SEWAGE WINDOW, VENT AND	A-09 A-23 B-03 B-07 B-19 C-07 C-07 C-07 D-01 D-09 D-17 D-21 E-02 E-14 E-17	- A-22 - B-02 - B-06 - B-18 - C-08 - C-16 - C-24 - D-08 - C-15 - C-15 - C-15 - C-10 - E-13 - E-16 - E-21
15 16 17 18 19 20 21 22 23 24	075673-01-000 075908-01-000 050712-03-000 044582-02-000 097724-01-04A 076725-01-000 095277-02-01A 095278-01-01A 079207-01-000 078777-01-000 078595-01-000 078595-01-000 002294-01-000 002293-02-000 078552-03-000 078552-03-000 079012-01-703 100128-01-000 085774-01-000 085774-01-000 095340-01-000 090340-01-000 091968-03-000 091968-03-000 093145-01-000	FT AAAAAAAAAAAAAAAAAAAAAAAAAAAAAAAAAAAA	SEAL-PILE, ADHESIVE BACK - GRAY SCREW-MACH-10-32X.56PTH(SEMS HANDLE-SCREEN DOOR, UNPAINTED CAP-DRIP,ENTRY DOOR, ALUMINUM, OFF WHITE HINGE-ENTRY DOOR, UNPAINTED COVER-ACCESS, HINGE, DR LT OAK JAMB-ENTRY DOOR, W/BOTTOM & ROLLER CATCH STRIKER - OFF WHITE JAMB-DOOR, ENTRANCE - UNPAINTED (COMES W/#095277-02-02A) STRIKER-ROLLER CATCH, WELDED TO DOOR JAMB - 4" X 1.15" CHANNEL-SLIDE, SCREEN DOOR CENTER SLIDER COVER SLIDER-SCREEN DOOR, OFF WHITE TOP PLATE-SCREEN DOOR, CURVED TOP - 4.7" X 25.35" INSERT-SCREEN DOOR, CURVED TOP - 4.7" X 25.35" INSERT-SCREEN DOOR, CENTER - LEATHER GRAIN ALUMINUM - BEIG SPLINE-SCREENING, .135" X .138" - BLACK SCREENING-WINDOW/DOOR, 26" - CHARCOAL KICK PANEL-SCREEN DOOR, LOWER INSERT - UNPAINTED JAMB BOTTOM-ENTRY DOOR, OFF WHITE (COMES W/#095277-02-02 -) DOOR-SCREEN SEAL-SCREEN DOOR FASTENER - DUEL LOCK, 1" WIDE FASTENER - DUEL LOCK, 1" WIDE SEAL-FOAM, CLOSED CELL - 1/4" X 1/2" X 50" SEAL-DOOR, HOLLOW W/2 STRAIGHT SIDES & 1 CURVED5" WIDE TAPE-ADHESIVE04" X 1.5" WIDE TAPE-ADHESIVE04" X 1.5" WIDE TAPE-ADHESIVE04" X 5.5" WIDE - UNIROYAL M6247 SLEEVE-WIRE, 10" LONG - PLASTIC - BLACK - GM #15590724 GROMM-T-WIRE, 1.7" X 3.1" - OVAL SHAPED - PLASTIC - BLK	ACCESSORIES BATH BEDROOM CHASSIS C C & PAD DINETTE DRIVERS ELECTRICAL EXTERIOR BODY GALLEY HEATING & A/C INTERIOR FINISH LABEL LP LOUNGE SEALANTS & FASTENERS WATER & SEWAGE WINDOW, VENT AND	A-09 A-23 B-03 B-07 B-19 C-07 C-07 C-07 D-01 D-09 D-17 D-21 E-02 E-14 E-17	- A-22 - B-02 - B-06 - B-18 - C-08 - C-16 - C-24 - D-08 - C-15 - C-15 - C-15 - C-10 - E-13 - E-16 - E-21
15 16 17 18 19 20 21 22 23 24	075673-01-000 075908-01-000 050712-03-000 044582-02-000 097724-01-04A 076725-01-000 095277-02-01A 095278-01-01A 079207-01-000 078777-01-000 078595-01-000 078595-01-000 002294-01-000 002293-02-000 078552-03-000 051049-01-000 079012-01-T03 100128-01-000 085774-01-000 085774-01-000 090340-01-000 073090-03-000 091968-03-000 091968-03-000 093145-01-000	FT AAAAAAAAAAAAAAAAAAAAAAAAAAAAAAAAAAAA	SEAL-PILE, ADHESIVE BACK - GRAY SCREW-MACH-10-32X.56PTH(SEMS HANDLE-SCREEN DOOR, UNPAINTED CAP-DRIP, ENTRY DOOR, ALUMINUM, OFF WHITE HINGE-ENTRY DOOR, UNPAINTED COVER-ACCESS, HINGE, DR LT OAK JAMB-ENTRY DOOR, WBOTTOM & ROLLER CATCH STRIKER - OFF WHITE JAMB-DOOR, ENTRANCE - UNPAINTED (COMES W/#095277-02-02A) STRIKER-ROLLER CATCH, WELDED TO DOOR JAMB - 4" X 1.15" CHANNEL-SLIDE, SCREEN DOOR CENTER SLIDER COVER SLIDER-SCREEN DOOR, OFF WHITE TOP PLATE-SCREEN DOOR, CURVED TOP - 4.7" X 25.35" INSERT-SCREEN DOOR, CENTER - LEATHER GRAIN ALUMINUM - BEIG SPLINE-SCREENING, .135" X .138" - BLACK SCREENING-WINDOW/DOOR, 26" - CHARCOAL KICK PANEL-SCREEN DOOR, LOWER INSERT - UNPAINTED JAMB BOTTOM-ENTRY DOOR, OFF WHITE (COMES W/#095277-02-02 -) DOOR-SCREEN SEAL-SCREEN DOOR FASTENER - DUEL LOCK, 1" WIDE FASTENER - DUEL LOCK, 1" WIDE SEAL-FOAM, CLOSED CELL - 1/4" X 1/2" X 50" SEAL-DOOR, HOLLOW W/2 STRAIGHT SIDES & 1 CURVED5" WIDE TAPE-ADHESIVE, .04" X 15" WIDE TAPE-ADHESIVE, .04" X 15" WIDE TAPE-ADHESIVE, .04" X 5" WIDE - UNIROYAL M6247 SLEEVE-WIRE, 10" LONG - PLASTIC - BLACK - GM #15590724	ACCESSORIES BATH BEDROOM CHASSIS C C & PAD DINETTE DRIVERS ELECTRICAL EXTERIOR BODY GALLEY HEATING & A/C INTERIOR FINISH LABEL LP LOUNGE SEALANTS & FASTENERS WATER & SEWAGE WINDOW, VENT AND	A-09 A-23 B-03 B-07 B-19 C-07 C-07 C-07 D-01 D-09 D-17 D-21 E-02 E-14 E-17	- A-22 - B-02 - B-06 - B-18 - C-08 - C-16 - C-24 - D-08 - C-15 - C-15 - C-15 - C-10 - E-13 - E-16 - E-21

WINDOW, VENT & EXTERIOR DOOR GROUP (CONTINUED) DRIVERS DOOR & COMPONENTS



			. -
KEY	PART NUMBER	U/M	DESCRIPTION
1	M97816-01-AE6	ĒΑ	DOOR-DRIVER, W/TIPOUT - NON POWERED - USE WITH OVHD BUNK ONLY
1	M97816-02-AE6		DOOR-DRIVER, W/O TIPOUT - NON POWERED
1	M97B16-03-AE6	EA	DOOR-DRIVER, W/TIPOUT - POWERED - USE WITH OVHD BUNK ONLY
1	M97816-04-AE6	EA	DOOR-DRIVER, W/O TIFOUT - POWERED
2	M97748-01-02A	EA	PANEL-DOOR, INTERIOR - PLASTIC - GRAY
	09730B-01-02A	EA	COVER-MAP POCKET, GRAY
3	087695-01-000	EA	SWITCH-HEATER, EXTERIOR MIRROR
4	088246-01-000	EA	SWTCH-REMOTE, EXT. MIRROR - SQUARE PUSH - VELVAC 7471290
5	093132-01-000	EΑ	SWITCH-ROCKER, 5 TERMINAL W/ARROW GRAPHICS - TORRIX 1737
	092845-01-000	ΞA	WIRE ASSEMBLY-DRIVER DOOR CONTROL PANEL
			FROM: 00-00-00 THRU: 03-03-91
	092845-01-000	EA	WIRE ASSEMBLY-DRIVER DOOR CONTROL PANEL
			FROM. 03-04-91 THRU: 99-39-99
6	093144-01-000		CONDUIT-WIRE, GM# 15592046
7	061400-04-000	EA	STRAP-ASSIST, 12" - BLACK W/WOODGRAIN SCREW COVERS
			FROM: 00-00-00 THRU: 05-04-91
	061400-15-000	EA	STRAP-ASSIST, 12" - BLACK W/SILVER SCREW COVERS
			FROM: 05-05-91 THRU: 99-99-99
_	063729-01-000		RIVNUT, 1/4 X 20 UNC - 030-125
8	054219-01-000		RETAINER-CHECK STRAP, DRIVER DOOR
9	075671-01-000	FT	
10	077000-01-000		SOCKET ASM-W/8" PIGTAIL LEADS
11	077026-01-000		LENS-COURTESY LIGHT, CLEAR
	080734-02-000		CLIP-WIRE, NYLON
12	081903-02-000		SHAFT-MOUNTING, KNOB
13	081905-02-000	EA	KNOB-SLIDE BOLT, BLACK

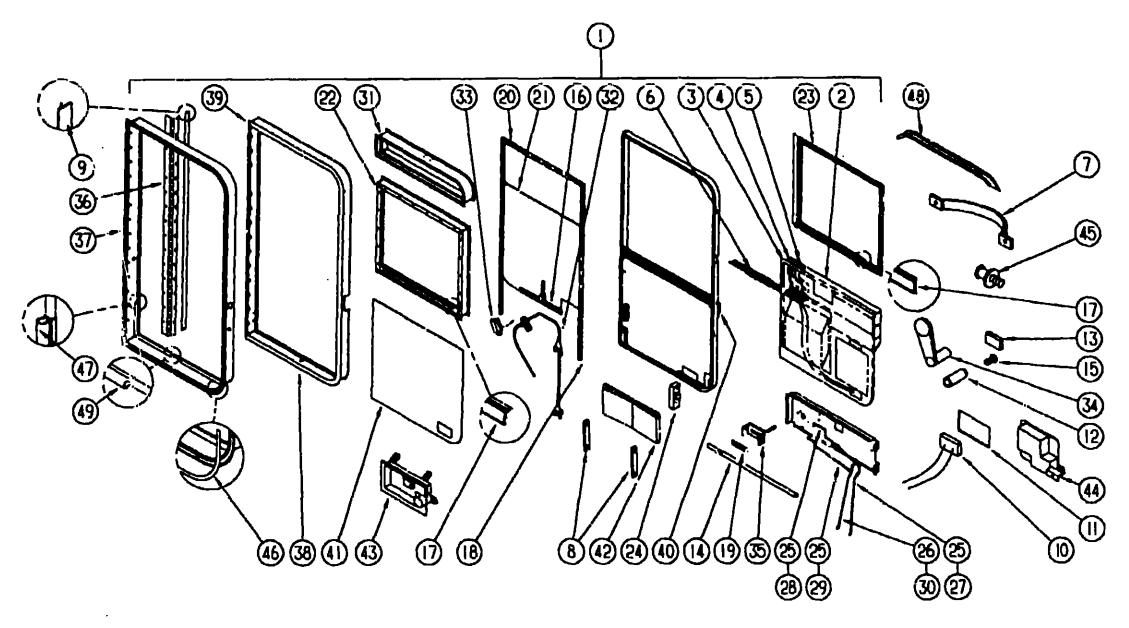
KEY	PART NUMBER	U/M	DESCRIPTION
14	081906-02-000	ĒΑ	BOLT-SLIDE
15	081908-01-000	EA	SCREW-MACHINE, 6-32 X .62 W/NYLOCK
16	081911-01-000	FT	TAPE-GLASS SETTING, 1/16" X 1.5"
17	081912-02-000	EA	WEATHERSTRIP-RIGID
18	082240-03-000	EA	CHANNEL-GLASS RUN, BLACK
19	086284-01-C ₂ 00	EA	SPRING-COMPRESSION, .44" LONG X .36"OD
20	089454-02-000	EΑ	CHANNEL-GLASS RUN, TOP - BLACK
	090340-01-000	FT	SEAL-FOAM, CLOSED CELL - 1/4° X 1/2° X 50°
21	092446-02-000	EΑ	GLASS-DOOR, ROLL UP - 27.5" X 26.3"
22	092752-01-Y10	EΑ	FRAME-WINDOW, INNER - 23 6" X 28"
23	092753-01-Y10	ĘΑ	FRAME-WINDOW, OUTER
24	(192927-04-000	EA	LATCH-DRIVER DOOR, MECHANISM
25	C92927-05-000	EΑ	CLIP-ROD END - RIGHT
26	092927-06-000	EΑ	CLIP-ROD END - LEFT
27	092928-01-000	EA	ROD-LOCK, OUTSIDE
28	092928-03-000	EΑ	ROD-RELEASE, INSIDE:
29	092928-04-000	EA	ROD-LOCK, INSIDE
30	092928-05-000	EΑ	ROD-RELEASE, OUTSIDE - 19.9' LONG
31	093043-01-Y12	EΑ	WINDOW ASM - UPPER STATIONARY - 4.6" X 28" GLASS
31	092974-01-Y12	EA	WINDOW ASMUPPER TIPOUT - 4 5" X 27.9" GLASS - OVHD BUNK ONLY
32	092634-01-000	ĿΑ	REGULATOR-WINDOW, DRIVER - NON POWERED
32	092996-01-000	EΑ	REGULATOR-POWER WINDOW
			FROM 00-00-00 THRU 03-03-91
32	103:192-02-000	ĒΑ	REGULATOR-POWER WINDOW
			FROM: 03-04-91 THRU 99-99-99

1991 ITASCA TABLE OF CONTENTS

INTRODUCTION	A-01 -	A-02
ABBREVIATIONS		A-03
ALPHABETICAL INDEX	A-04 -	A-06
ICN36RQ	A-07 -	F-22
IFN36RA	F-23 ·	1-04

FLOOR PLAN	A-07	- A-08
ACCESSORIES	A-09	A-22
BATH	A-23	- B-03
SEDROOM	B-03	- B-06
CHASSIS	B-07	- B-18
C C & PAD	B-19	- C-06
DINETTE	C-07	- C-08
DRIVERS	C-09	- C-16
ELECTRICAL	C-17	- C-24
EXTERIOR BODY	D-01	- D-08
GALLEY	D-09	- D-16
HEATING & A/C	D-17	- D-20
INTERIOR FINISH	D-21	- E-01
LABEL	E-02	- E-10
LP		E-11
LOUNGE	E-12	- E-13
SEALANTS & FASTENERS	E-14	- E-16
WATER & SEWAGE	E-17	- E-21
WINDOW, VENT AND		
EXTERIOR DOOR	E-22	- F-22

WINDOW, VENT & EXTERIOR DOOR GROUP (CONTINUED) DRIVERS DOOR & COMPONENTS



KEY	PART NUMBER	U/M	DESCRIPTION
33	092996-01-710	EA	MOTOR-POWER WINDOW, DRIVER DOOR
34	094575-01-000	EA	CRANK-HAND, GLASS LIFT
35	096809-01-000	EA	BRACKET-DEADBOLT
36	097207-01-03A	EΑ	HINGE-CONTINUOUS OFF WHITE
37	097278-01-AE6	EA	JAMB-DOOR
3B	097279-01-02A	EA	FRAME-DOOR, REAF; OUTER - OFF WHITE
39	097280-01-02A	EΑ	FRAME-DOOR, FRONT OUTER - OFF WHITE
	055278-01-001	FT	TUBING-STEEL, 75' > 1 5' X 288'
40	097367-01-000	EA	BRACKET-SUPPORT, DOOR LOCK
41	077517-52-000	EΑ	FIBERGLASS-SHEET, 29 7" X 27 9" - OFF WHITE - FLAT
42	098030-01-000	EA	STRAP-CHECK, DRIVEI'I DOOR - BLACK
43	102235-01-01A	EA	LATCH-DUTSIDE, DRIVER DOOR - BLACK
			BLANK KEY# 045017-11-701
44	102237-01-01A	EA	LATCH-INSIDE, DRIVER DOOR - BLACK
45	092927-03-000	ĒΑ	STRIKER-ROUND, JAMB MOUNTED - TRIMARK 10335-16
	093899-02-000	EA	PLATE-STRIKER BOLT
46	097315-01-01A	FT	TRIM-INSERT, DRIVER DOOR - 43' WICE - VINYL - OFF WHITE
47	081632-01-000	FT	SEAL-BULB WIMIRE CARRIER - DOOR - 8" WIDE - RUBBER
48	064184-05-000	EA	CAP-DRIP, DRIVER DOOR - OFF WHITE
49	064075-07-000	FT	SEAL-BULB, W/WIRED U CHANNEL - 3" X 5" CHANNEL - BLACK
	103413-01-01A	EA	GARNISH-DRIVERS DOOR, OFF WHITE
	091255-02-000	FΤ	SEAL-ADHESIVE BACKED FOAM, 18" THICK X 1 5" WIDE
	100028-01-000	FT	TAPE-ADHESIVE, 031' X 75' WIDE
	091968-03-000	FT	TAPE-ADHESIVE, G4"X 1" YAIDE
	092893-02-01A	EΑ	LINER-STEP BCX, ENTRANCE DOGR - 5" - BLACK

1991 ITASCA TABLE OF CONTENTS

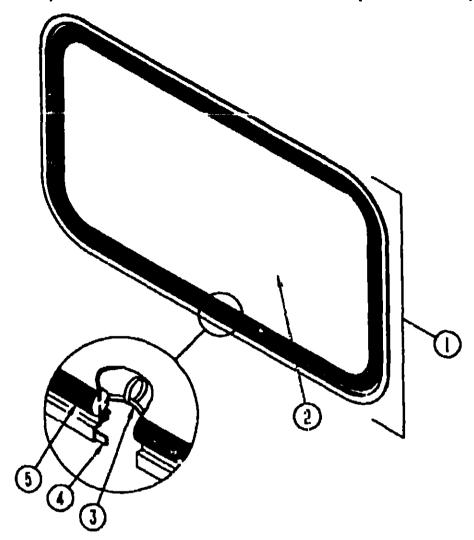
INTRODUCTION	A-01 -	A-0
ABBREVIATIONS		A-0
ALPHABETICAL INDEX	A-04 -	A-C
ICN36RQ	A-07 -	F-2
IENRERA	F.27 .	1.04

1991 ICN36RQ INDEX

A-07 - A-08

FLOOR PLAN

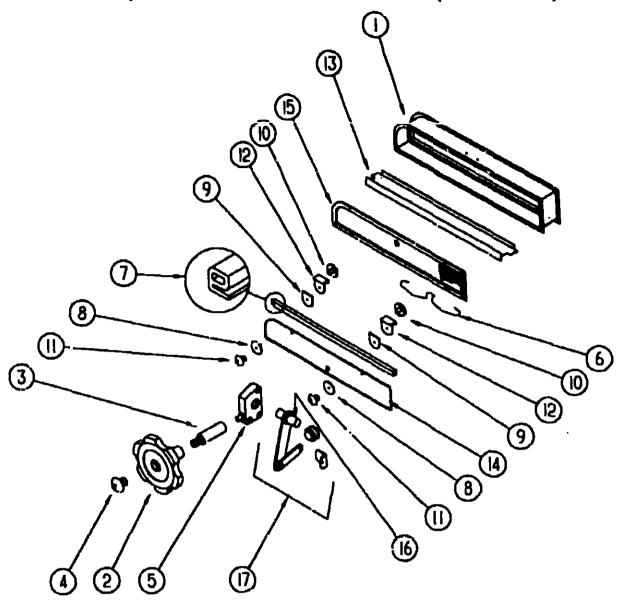
ACCESSORIES	A-09	- A-22
BATH	A-23	- B-02
BEDROOM	B-03	- B-06
CHASSIS	B-07	- B-18
C C & PAD	B-19	- C-06
DINETTE	C-07	- C-08
DRIVERS	C-09	- C-16
ELECTRICAL	C-17	- C-24
EXTERIOR BODY	D-01	- D-08
GALLEY	D-09	- D-16
HEATING & A/C	D-17	- D-20
INTERIOR FINISH	D-21	- E-01
LABEL	E-02	- E-10
LP		E-11
LOUNGE	E-12	- E-13
SEALANTS & FASTENERS	E-14	- E-16
WATER & SEWAGE	E-17	· E-21
WINDOW, VENT AND		
EXTERIOR DOOR	E-22	- F-22



BACKWALL ESCAPE WINDOW

KEY	PART NUMBER	U/M	DESCRIPTION
1	087985-04-Y12	EΑ	WINDOW: ESCAPE, W/O INSIDE FRAME - 30 2' X 46.8'
	076650-04-000	EA	FRAME-WINDOW, INSIDE - BLACK
2	076337-06-000	EA	GLASS-ESCAPE, - 44 8' X 28' -
3	002285-01-000	FT	FILLER-WEATHER STRIP, RUBBER - BLACK
4	069540-07-000	FT	SEALER-RIBBON, 2" X 3/32" - INCREMENTS OF 30"
5	002282-01-000	FT	WEATHER STRIP-WINDOW, RUBBER125" - BLACK
	006199-01-000	EA	LABEL-EXIT, "ESCAPE WINDOW"
	047731-01-000	EA	LABEL-EMERGENCY EXIT
	077066-01-702	FΤ	TAPE ASM-ESCAPE WINDOW

WINDOW, VENT & EXTERIOR DOOR GROUP (CONTINUED)



DRIVER DOOR UPPER TIPOUT WINDOW

KEY	PART NUMBER	U/M	DESCRIPTION
1	092974-01-Y12	ĒΑ	WINDOW ASMUPPER TIPOUT - 4 5' X 27.9' GLASS - GVHD BUNK ONLY
2	009439-05-000	EA	KNOB-CRANK, TIPOUT WINDOW - METAL - BLACK
	009439-06-000	EA	EXTENSION-CRANK KNOB, .9' - METAL - BLACK
4	009439-07-000		SCREW-B 32 X 1 1/4 POH - BLACK
5	035302-01-000		OPERATOR-TORQUE, TIPOUT WINDOW
6	081243-02-000		CLIP-SCREEN, PLASTIC - BLACK
	081649-01-000		RING-SNAP, 7/32 SHAFT DIAMETER 7
	084067-01-000	FΤ	SEAL-E SHAPED, SPONGE - TIPOUT WINDOW42" X .44" - BLACK
			FROM: 00-00-00 THRU: 03-03-91
7	084067-02-000	FT	SEAL-E SHAPED, SPONGE - TIPOUT WINDOW42" X .38"-BLACK
			FROM: 03-04-91 THRU: 99-99-99
	084453-01-000	_	WASHER- 06" X .5" X .135" - PLASTIC
8	084453-02-000		WASHER- 06' X 5' X 25' - PLASTIC
9	084473-01-000		SEAL-FLAT, W/CENTER HOLE & ADHESIVE SIDE - 8" X 9" - BLK
	085315-01-000		RIVET-SKOULDER, TIPCUT WINDOW
10	086762-01-000	_	T NUT 10-32
11	036763-01-000		SCREW-MACH, 10 - 32 X 1/4 PTH
12	089913-01-000		HINGE-TIPOUT WINDOW, BLACK
13	092628-01-01A		MULLION-WINDOW, DOOR - BLACK
14	092970-01-000		GLASS-TIPOUT, 4 5" X 27 9"
15	095954-01-Y12		SCREEN-SINGLE TIPOUT, 1 RADIUS CORNER - 6" X 29 2"
	002291-02-000		SCREENING-ROOF VENTAVINDOW, 16" - BLACK
	100240-01-000		SPUNE-SCREEN, T-SHAPED
16	096294-01-000		TUBE ASM-TORQUE
17	097578-02-000	EA	LINKAGE ASM-TIPOUT

1991 ITASCA TABLE OF CONTENTS

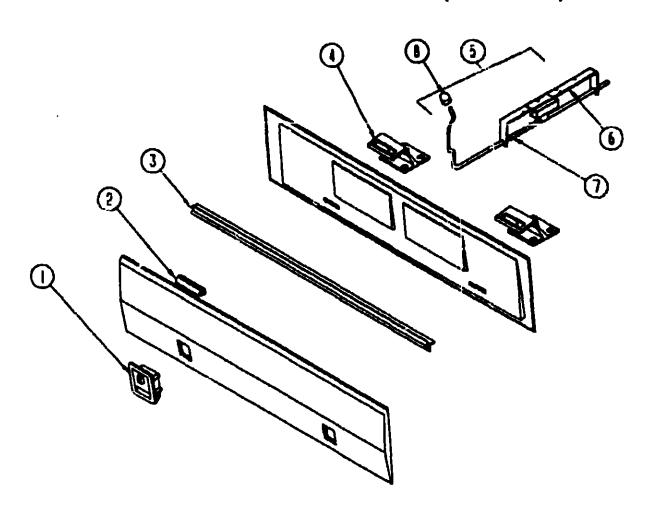
INTRODUCTION A-01 - A-02
ABBREVIATIONS A-03
ALPHABETICAL INDEX A-04 - A-06
ICN36RO A-07 - F-22
IFN36RA F-23 - L-04

1991 ICN36RQ INDEX

FLOCA PLAN	A-07	80-A -
ACCESSORIES	A-09	- A 22
BATH	A-23	- B-02
BEDROOM	B-03	- B-05
CHASSIS	B-07	- B·18
C C & PAD	B-19	- C-06
DINETTE	C-07	- C-08
DRIVERS	C-09	- C-16
ELECTRICAL	C-17	- C-24
EXTERIOR BODY	D-01	- D-08
GALLEY	D-09	- D-16
HEATING & A/C	D-17	- D-20
INTERIOR FINISH	D-21	- E-01
LABEL	E-02	- E-10
LP		E-1:
LOUNGE	E-12	- E-13
SEALANTS & FASTENERS	E-14	- E-16
WATER & SEWAGE	E-17	· E-21
WINDOW, VENT AND		
EXTERIOR DOOR	E-22	- F-22

F-18

F-17

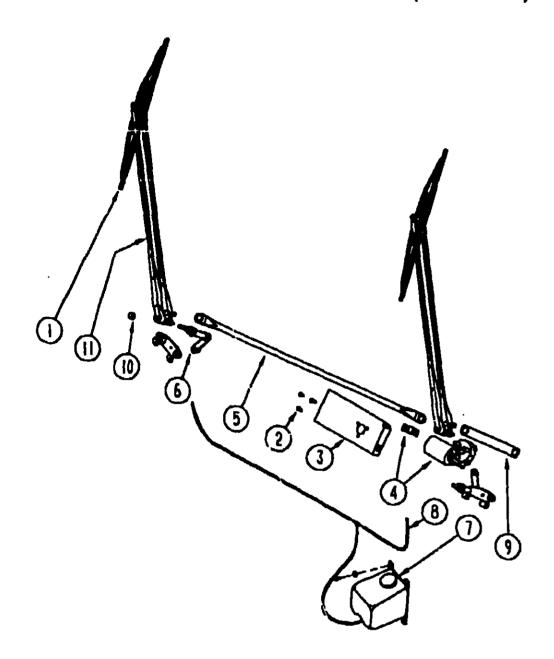


COMPARTMENT DOOR HARDWARE & SEALS

KEY	PART NUMBER	LI/M	DESCRIPTION
1	025730-11-000		LATCH-PADDLE, W/KEY LOCK - PLASTIC
•	079366-04-000		LOCK-DOOR, KEY TYPE W/O KEYS - 1.9 OFF SET
	0626B4-01-700	EA	
1	085730-14-000		
•			LATCH-PADDLE, W/O KEY LOCK - PLASTIC - OFF WHITE
	077408-02-000		LCCK-KEY TYPE (GENERATOR/SPARE TIRE)
_	079927-03-000		LOCK-TWIST TYPE (SEWER HOSE)
2	079369-01-000	FT	
3	092357-01-01A		HINGE-COMPARTMENT DOOR, 76"
	034007-40-600		HINGE-PIANO, 1.5" X 96" - ALUMINUM - OFF WHITE
	79235?-02-02A		HINGE-DOOR, COMPARTMENT - 43 5" - OFF WHITE
	0090ნ:5-01-000	EΛ	HINGE-COMPARTMENT DOOR, 15' WIDE X6' - UNPAINTED
4	093051-01-02A		STRIKER-DOOR, LUGGAGE, BLACK
	094387-02-000	EΑ	STRIKER-DOOR, GENERATOR
	093718-01-000		PLATE-STRIKE, COMPARTMENT - 3.4" X 2.5" FLAT - STEEL - BLK
5	092644-02-Y12	EA.	PROP ROD-COMPARTMENT DOOR, W/SPRING & BRACKET
6	092639-01-000	ĒΑ	BRACKET-DOOR PROP
7	092469-01-000		SPRING-#020-050 COMP
B	039984-01-000		CAP-ROUND, VINYL - 28" ID X 62" LONG - BLACK
_	094376-02-000		ROD-PROP (GENERATOR/LP)
	094376-01-000		ROD-PROP (HOLDING TANK)
	090340-01-000	FT	
	160128-01-000		SEAL-PILE, ADHESIVE BACK - GRAY
	081113-01-000		
	=		BUSHING-FLANGE, PLASTIC - WHITE
	093305-01-01A		TRIM-EDGE, C-TYPE - WIRE CARRIER - 35' X 24' - VINYL
	076757-06-000	EA	CABLE-SUPPORT, 25 6" - STAINLESS STEEL

WINDOW, VENT & EXTERIOR DOOR GROUP (CONTINUED) ACCESS DOOR HARDWARE

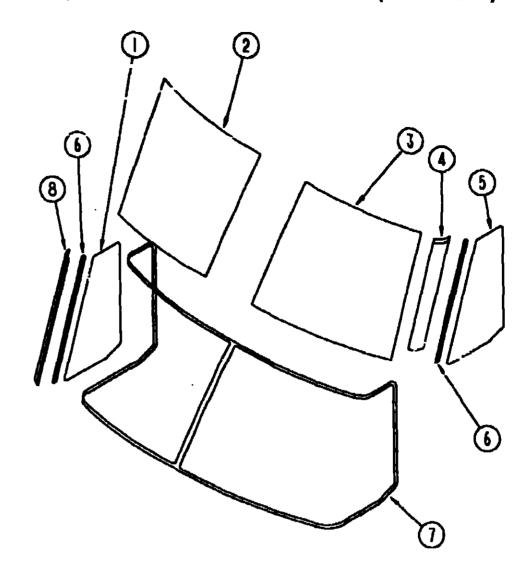
KEY	PART NUMBER		DESCRIPTION			
	093668-01-02A		POCKET-LATCH	1991 ITAS	CA	
	092357-01-02A		HINGE-COMPARTMENT DOOR, 76" - OFF WHITE	TABLE OF CO		re
	092482-04-Y33	EA	DOOR-STORAGE, W/LATCHES - 19.4" X 29.5"	INDLE OF COI	416.14	. 5
	093029-06-AE6	EA	DOOR-FURNACE VENT, 19.4" X 15.8" - OFF WHITE	MITPARIJATION :		
	•		FROM: 00-00-00 THRU- 09-02-90			A-02
	093029-07-AE6	EA	DOOR-FURNACE VENT, 19.4" X 15.8" - OFF WHITE	ABBREVIATIONS		A-03
			FROM: 09-03-90 THRU: 99-99-99	ALPHABETICAL INDEX		
	092263-01-000	EA	PANEL-EXHAUST, FURNACE - 14" X 14.6" - GALVANIZED		\-C7 -	
	M05032-02-AE6	EA	DOOR-STORAGE/WATER CENTER, W/LATCHES - 19.4" X 9.5	IFN36RA F	-23 -	L-64
	092482-08-AE6		DOOR-STORAGE/SEWAGE TANK, W/LATCHES - 19.4" X 43.7" - CFF WHITE			
	085730-06-000	EA	LATCH-PADDLE, W/O KEY LOCK - PLASTIC - OFF WHITE			
	092631-02-Y35		DOOR-STORAGE/GENERATOR, W/LATCHES - 40' TAPERED			
	092610-01-02A		POCKET-LATCH	_		
	092357-05-02A	EA	HINGE-VALANCE DOOR,OFF WHITE	·		
	097198-01-AE6	EA	DOOR-STORAGE TRUNK, W/LOCKS - 26.8" X 41.3"			
	090340-01-000	Fī	SEAL-FOAM, CLOSED CELL - 1/4" X 1/2" X 50"			
	100128-01-000	FT	SEAL-PILE, ADHESIVE BACK - GRAY			
	077408-02-000	EA	LOCK-KEY TYPE			
	009066-01-00 0	EA	HINGE-ALUMINUM, NO HOLES - 11/16" X 72" - UNPAINTED			
	084103-03-000	EA	DOOR-REFRIGERATOR, VENTED W/O JAMB - OFF WHITE			
	084104-03-000	EA	JAMB-DOOR, VENTED REFRIGERATOR - OFF WHITE			
	084104-01-700	EA	LOCK-MALE, FASTENER - REFRIGERATOR DOOR			
	084104-01-701	EA	LOCK-FEMALE, FASTENER - HEFRIGERATOR DOOR			
	092357-02-02A	EΑ	HINGE-COMPARTMENT DOOR, 43.5"			
	078010-03-000	EA	DOOR-FUEL FILL W/JAMB - OFF WHITE			
	078200-01-000	EA	GASKET-DOOR, FUEL FILL - 3.5'OD X 2'ID			
	072447-04-000	EΑ	SHROUD-FUEL FILL			
	083578-01-000	EA	BOOT-FUEL FILL			
	084235-01-000	EA	SUPPORT-FLANGE, FUEL FILL BOOT			
	093658-01-02A	EA	POCKET-LATCH, PLASTIC - OFF WHITE		_	_
	076322-03-000	FT	TAPE-FOAM, DOUBLE COATED045' X .5'	1991 ICN36R0	3 INDE	EX
	077404-02-000	EA	DRAWER-PLASTIC, 20" X 12.7" - BEIGE			
	094067-01-01A	EA	DIVIDER-DRAWER, PLASTIC - LIGHT OAK	FLOOR PLAN	A-07	- A-08
	096765-01-000	EA	RAIL-DRAWER, 3.1" HIGH X 2.1" WIDE X 20.5 LONG - PLASTI	ACCESSORIES		- A-22
	091270-01-000	EA	HOSE-REEL, 50 FCOT	BATH		- B-02
	093300-01-000	EA	BOX-TOOL, W/TRAY - 16" X 7" X 7.5"	BEDROOM		- B-06
	000G11-08-16S	EA	SCREW, 8-18 X 1.00 PPH - OFF WHITE	CHASSIS		- B-18
	085730-14-000	EA	LATCH-PADDLE, W/O KEY LOCK - PLASTIC - OFF WHITE	C C & PAD	B-19	- C-06
	092357-02-02A	EA	HINGE-DOOR, COMPARTMENT - 43.5" - OFF WHITE	DINETTE		- C-08
	077381-01-000	EA	PLATE-PIVOT	DRIVERS		- C-16
	077408-02-000	EA	LOCK-KEY TYPE - KEY #082684-01-700	ELECTRICAL		- C-24
	077955-01-000	EA	J CLIP-VINYL COATED, 3/8"	EXTERIOR BODY		- D-08
	067789-02-000		SOCKET-LAMP	GALLEY	_	- D-16
	079090-01-000		CONNECTOR-MOLDED, 12/2 LEAD	HEATING & A/C		- D-20
	090340-01-000		SEAL-FOAM, CLOSED CELL - 1/4" X 1/2" X 50"	INTERIOR FINISH		• E-01
	076767-02-000		CABLE-1/16" X 16.5" - STAINLESS STEEL	LABEL		- E-10
	092985-01-000		BRACKET-POWER CORD	LP		E-11
	050506-01-000		LABEL-'COMPARTMENT NOT SEALED'	LOUNGE	E-12	- E-13
			· - -	SEALANTS & FASTENER		
				WATER & SEWAGE		- E-21
				WINDOW, VENT AND		
				EXTERIOR DOOR	F.22	- F-22



WIPER COMPONENTS

KEY	PART NUMBER	U/M	DESCRIPTION
1	095964-01-000	EA	BLADE ASM -WIPER, 24"
	095964-01-700	EA	BLADE-REFILL, WIPER - PAIR - 24"
2	096526-01-000		SCREW-HEX, 1/4 - 28 UNF
3	092334-01-000		BRACKET-WIPER,MOTOR
4	104355-02-000		MOTOR ASM., WIDRIVE ARM
	067188-01-000		STUD-CRANK, WIPER
5	067192-01-000		LINK-CONNECTING, W/BLACK BUSHING - 37.85°
6	096505-01-000		PIVOT SHAFT
7	056000-02-000		WASHER-WINDSHIELD, BOTTLE & PUMP
	055000-01-700		VACUUM HOSE 7/64 - 5/32
8	045794-01-000		HOSE-WASHER, WINDSHIELD - 5/32" ID - BLACK
9	067193-02-000		LINK-CONNECTING, W/BLACK BUSHING - 9 2"
1C	077049-01-000		NUT-ACORN, 10-32 ALUMINUM
11	095963-01-000		ARM-WIPER, PANTOGRAPH - 28'
•	096931-01-700	FT	
	096931-01-701		NOZZLE HDWRE KIT
	096931-01-702	EA	
	096931-01-703	EA	
	096931-01-704		LONG SCREW
	096931-01-705		
	096931-01-706		
	0770-18-01-000		SHAFT-ADAPTER, WINDSHIELD PANTOGRAPH ARM
	_	·	

WINDOW, VENT & EXTERIOR DOOR GROUP (CONTINUED)



WINDSHIELDS, TRIMS & MOLDINGS

PART NUMBER	U/M	DESCRIPTION
091953-03-000	EA	GLASS-CORNER VENT, PASSENGER
091215-01-000	ĒΑ	GLASS-WINDSHIELD, PASSENGER
091215-02-000	EA	GLASS-WINDSHIELD, DRIVER
091901-02-000	EA	TRIM-A'PILLAR, DR - BETWEEN WINDSHIELD & VENT GLASS - BLK
091953-04-000		GLASS-CORNER VENT, DRIVER
098788-01-000		CHANNEL-RIGID, WINDSHIELD - 38" - PVC
091986-01-000		MOLDING-REVEAL, WINDSHIELD - SURROUNDS BOTH WINDSHIELDS
091901-01-000		TRIM-A'PILLAR, PASS - BETWEEN WINDSHIELD & VENT GLASS - BLK
002328-02-000		BLOCK-WINDSHIELD, .062' X .5' X .98'
091969-01-000	ĒΑ	FRAME-WINDSHIELD, LOWER - INNER - PASSENGER
091969-02-000		FRAME-WINDSHIELD, LOWER - INNER - DRIVER
040921-04-000	EA	NUT-SPEED, U TYPE - NO. 859' LENGTH X 44' WIDTH
040921-05-000		NUT-SPEED, U TYPE - NO. 867" LENGTH X .44" WIDTH
040921-06-000		NUT-SPEED, U TYPE - NO. B57" LENGTH X .63" WIDTH
	091953-03-000 091215-01-000 091215-02-000 091901-02-000 091953-04-000 091986-01-000 091986-01-000 091969-01-000 091969-02-000 040921-04-000 040921-05-000	091953-03-000 EA 091215-01-000 EA 091215-02-000 EA 091901-02-000 EA 091953-04-000 EA 091986-01-000 EA 091986-01-000 EA 091901-01-000 EA 091969-01-000 EA 091969-01-000 EA 091969-02-000 EA 040921-04-000 EA

1991 ITASCA TABLE OF CONTENTS

INTRODUCTION	A-01 -	A-0
ABBREVIATIONS		A-C
ALPHABETICAL INDEX	A-04 -	A-0
ICN36RQ	A-07 -	F-2
IFN36RA	F-23 -	L-04

FLOOR PLAN	A-07	- A-08
ACCESSORIES	A-09	- A-22
BATH	A-23	- B-02
BEDROOM	B-03	- B-06
CHASSIS	B-07	- B-18
C C & PAD	B-19	- C-06
DINETTE	C-07	- C-08
DRIVERS	C-09	- C-16
ELECTRICAL	C-17	- C-24
EXTERIOR BODY	D-01	- D-08
GALLEY	D-09	- D-16
HEATING & A/C	D-17	- D-20
INTERIOR FINISH	D-21	- E-01
LABEL	E-02	- E-10
LP		E-11
LOUNGE	E-12	- E-13
SEALANTS & FASTENERS	E-14	- E-16
WATER & SEWAGE	E-17	- E-21
WINDOW, VENT AND		
EXTERIOR DOOR	E-22	- F-22