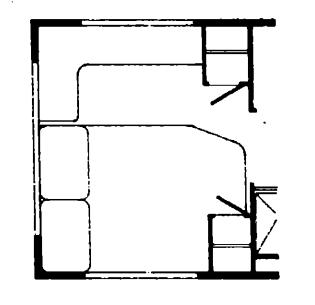
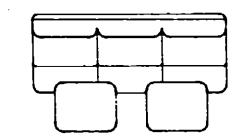
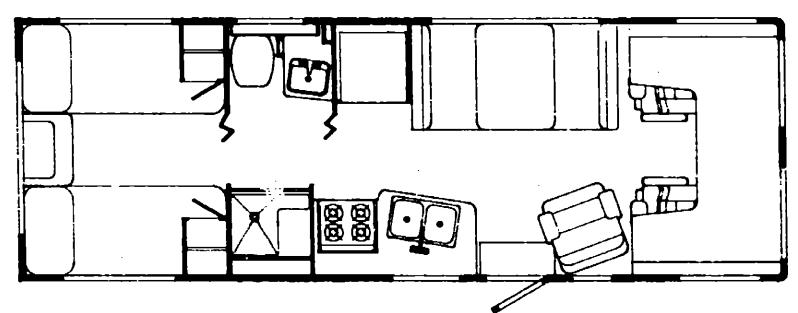


# 1990 WF426RT





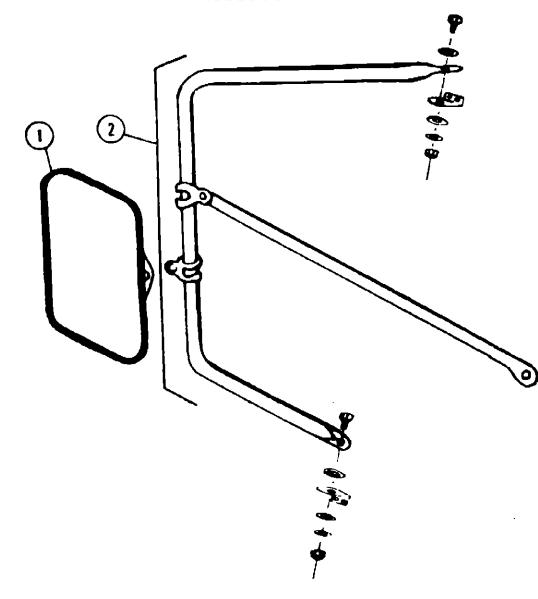


## 1990 WINNEBAGO TABLE OF CONTENTS

INTRODUCTION	A-01 - A-02
ABBREVIATIONS	A-05
ALPHABETICAL/GROUP REFERENCE	A-04 - A-06
WF424RC	A-07 - D-14
WF426RT	D-15 - G-18
WF427RT	G-19 - K-01



## ACCESSORIES GROUP



#### EXTERIOR MIRRORS

Key	Part Number	U/M	Description
i	049347-01-000	EA	Mirror Head - 7 1/2" x 10 1/2" - Stainless Steel
	049347-03-000	EA	Minter Head - 7 1/2" x 10 1/2" - Black
	049347-01-700	EA	Glass - Exterior Mirror - 7 1/2" x 10 1/2"
2	062047-01-000	EA	Arm - West Coast Mirror - Stainless Steel
-	006043-01-000		Mirror - Convex - Adhesive Back
			WHEEL COVER & MOUNTING HARDWARE
Key	Part Number	U/M	Description
	083181-01-000	EA	Wheel Cover - 16" (Set/4)
	083181-01-700	EA	
	083181-04-702	EA	Nul - Cover - 16"
	091209-05-000	EA	Wheel Liner - 16" Dia. (Set/4) (Option L53)
	001200.05 201	EA	Liner - Bear Only (1)

091209-05-701	EA .	Liner - Hear Unity (1)
001200-05-700	EA	Liner - Front Only (1)

- 091209-03-702 Axie Cover - Front - 8 Lug EA 091209-03-703 Axle Cover - Rear - 8 Lug Snap Ring - Front or Rear - 8 Lug EA
- 091209-03-704 EA

NOTE: nems indented below assemblies are serviceable parts for that assembly.

## ACCESSOMES GROUP (CONTINUED)

#### TV ANTENNA & RELATED COMPONENTS

Key	Part Number	UM	Description
.:	076319-01-000	EA	Antenna - TV Roof Mount - 44.5"
	076319-03-000	FT	Cable - Coaxial - 75 OHM
	076319-06-000	EA	Adaptor - Cable - Roof Plate
	076319-09-000	EA	Waliplete - Cable Receptacle - TV
	076319-11-000	EA	Adaptor - Coaxial w/Splitter
	076319-12-000	ËA	Connector - Coaxial - One Piece
	096777-02-000	EA	Welipiate - TV Cable - w/Antenna
	086778-01-000	ĒA	Receptacle - TV Cable - Exterior
	086778-04-000	ĒA	Gasket - TV Cable Receptacle
	086756-01-000	EA	Solitter - TV - 2 Way
	082134-01-000	EA	Adapter - TV - Cable To Cable
	087236-01-000	EA	Label - Cable TV Input
	087236-02-000	EA	Label - Cable TV Output
	The literated as		Lucinum das shin isam is non-dalad on

.

.

\*\* The illustrated parts breakdown for this item is provided on the Common Items Fiche.

#### REAR WINDOW WIPER/WASHER OPTION (LSOF)

Key	Part Number	U/M	Description
•	049360-18-000		Overhead Console - Lt. Oak
	087249-01-000	EA	Motor Asm Wiper
	087251-01-000	ĘA	Blade - Wiper - 16" - Black
	087265-01-000	EA	Switch - Rear Wiper
	087252-01-000		Arm Asm - Wiper Black
	087967-01-000		Cover - Wiper Mator - Lt. Oek
	024459-04-000	EA	Gauge Asm Voltmeter
	056000-03-000	EA	Bottle - Washer w/Pump - Rear 1
	087337-01-000	EA	Bracket - Wiper Motor

#### RADIO & RELATED COMPONENTS

Key	Part Number	U/M
•	089340-01-000	EA
	097459-01-000	EA
	090982-01-000	EA
	074979-01-000	EA
	094097-01-000	EA
	079385-03-000	EA
	081059-02-000	EA

Key Part Number 054185-35-000 094499-01-000

083219-01-000 053219-02-000 081075-01-000 J72852-01-000 097716-01-01A 099580-01-000

089580-02-000

092318-01-000 092319-01-000 098084-13-000

EA	Grilie - Speaker - 6.5" Square
EA	Radio - AM/FM - w/Casselle
EA	Radio - AM/FM - w/Caseotte - El
EA	Speaker Cover Protector - Plasti
EA	Speaker - 5.25" - w/o Grille
ËÅ	Radio - Mounting Kit - Ford
EA	Wiring Asm 9-Pin - Radio

Description

#### **MISCELLANEOUS ACCESSORIES**

U/M	Description
EA	Owner's Manual - 1990 - Itasca &
EA	Fire Extinguisher - Dry 1A 10BC
EA	Floor Mat - Black - Right
EA	Floor Mat - Black - Left
EA	Met - Entrance - "Winnebago"
EA	Smoke Detector w/9 Volt Battery
ĒA	Clock - Wall
EA	Lug Wrench - 1" x 1.25" x 16.3"
EA	Leverage Bar - 22" - Lug Wrenc
EA	Binder - 3 Ring - Vendor Manual
EA	Page - Plastic Pocket

EA Casette - Minnie Winnie

#### Mast

V - Single - Brown

a Switch - Brown w/Cover - Off White

## 1990 WINNEBAGO TABLE OF CONTENTS

INTRODUCTION	A-01 - A-02
ABBREVIATIONS	A-03
ALPHABETICAL/GROUP REFERENCE	A-04 - A-06
WF424RC	A-07 - D-14
WF426RT	D-15 - G-18
WF427RT	G-19 - K-01

,

#### Window

#### Electronic Tune tic

## & Winnebago

.... ch

Floor Plan	D-15 - D-16
Accessories Group	D-17 - D-20
Bath Group	D-21 - D-22
Bedroom Group	D-23 - E-02
Chassis Group	E-03 · E-07
Curtain, Cushion & Pad Group	E-08 - E-16
Dinetle Group	E-17 - E-18
Driver's Compertment Group	E-19 - E-20
Electrical Group	E-21 - E-23
Exterior Body Group	E-24 - F-04
Galley Group	F-05 - F-09
Heating & Air Conditioning Group	F-10 - F-11
Interior Finish Group	F-12 - F-14
Labels Group	F-15 - F-20
LP Group	F-21
Lounge Group	F-22
Seclanta & Fasteners Group	F-23 - G-01
Water & Sewage Group	G-02 - G-03
Window, Vent & Exterior Door Group	G-04 - G-18

## ACCESSORIES GROUP (CONTINUED) RACK & LADDER COMPONENTS

 $(\mathbf{I})$ 

2

 $\bigcirc$ 

(12)

 $(\mathbf{B})$ 

 ${oldsymbol{eta}}$ 

 $(\mathbf{1})$ 

3

			L'escription .
1	081026-01-T03	EA	Rack - Luggage - Passenger Side
2	038327-01-000	EA	Tape - Anti Slip - 2" x 60"
3	Non-serviceable	EA	Standoff - Rack & Ladder - Bright Dipped
4	080999-01-T03	EA	Ladder - Upper
5	081115-01-000	EA	Cap - Top - 1"
6	000073-01-000	EA	Latch - Ladder - Lower - Gray
7	000997-01-T03	EA	Ladder - Lower
1.6	081056-01-000	EA	Pin - Ouick Release - Single Action - Ladder
9			Plate - Bumper - Ladder - Lower
10	081055-01-000	EA	Spring Grip - Internal Tooth - Ladder
11	061107-01-000	EA	Bracket - Bumper Pin
12	067165-01-000	EA	Mounting Bracket - Ladder - Lower
13	080868-01-000	EA	Footing - Ladder - Upper
	000870-01-000	EA	Shim - Ladder Footing
14	061116-01-000	EA	Slide Top - Rack & Ladder - 1"
15	000G68-10-36T		
16	000G39-06-10T	EA	Screw - SF/DR - 6-20 x 5/8 PPH - Black
17	076960-02-000	EA	
10	061113-01-000	EA	
19	081025-02-T03	EA	Rack - Luggage - Driver Side
20	031114-01-000	EA	
			-

.

3

 $(\mathfrak{b})$ 

 $(\mathbf{b})$ 

(15)

.

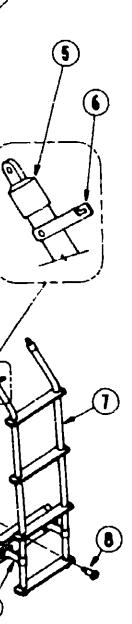
## 1990 WINNEBAGO TABLE OF CONTENTS

INTRODUCTION	A-01 - A-02
ABBREVIATIONS	A-03
ALPHABETICAL/GROUP REFERENCE	A-04 - A-08
WF424RC	A-07 - D-14
WF426RT	D-15 - G-18
WF427RT	G-19 - K-01

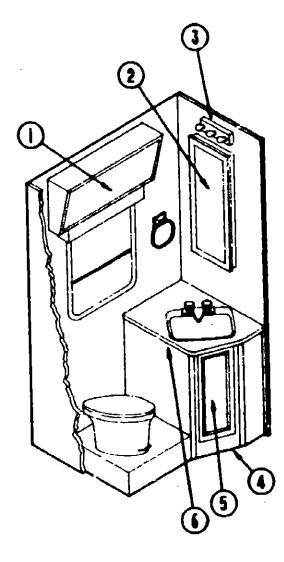


Floor Plan	D-15 - D-16
Accessories Group	D-17 - D-20
Bath Group	D-21 - D-22
Bedroom Group	D-23 - E-02
Chessis Group	E-03 · E-07
Curtain, Cushion & Pad Group	E-08 - E-16
Dinette Group	E-17 - E-10
Driver's Compartment Group	E-19 - E-20
Electrical Group	E-21 - E-23
Exterior Body Group	E-24 - F-04
Galley Group	F-05 - F-09
Heating & Air Conditioning Group	F-10 - F-11
Interior Finish Group	F-12 - F-14
Labels Group	F-15 - F-20
LP Group	F-21
Lounge Group	F-22
Seelants & Fasteners Group	F-23 - G-01
Water & Severe Group	G-02 - G-03
Window, Vent & Exterior Door Group	G-04 - G-18

· .



## BATH GROUP



#### BATH CABINTERY

Key	Part Number	U/M	
1	093446-06-Y15	EA	Mirre Wood Framed - 15.2" x 29.2"
	058331-32-000	EA	Mirrur - Safety Glass - 13.6" x 27.6"
	076073-01-000	· EA	Caluinet Asm Medicine - Almond
	076073-01-700	EA	Travel Lock
	076387-01-000	EA	Eracket - Medicine Cabinet
2	093446-05-Y15	EA	Mirror - Wood Framed - 15.2" x 29.3"
	082169-01-000	EA	Light - Make-Up - 3 Bulb
4	M99110-01-AA5		Cabinet - Lavatory - w/o Door or Hardware (AA5,AA6)
Å	M99110-01-AA7	EA	Cabinet - Lavatory - w/o Door or Hardware (AA7)
5	M68304-97-AB6	E/.	Door Asm Lavatory Cabinet - 10" x 25.2" - w/o Hardware
6	099110-11-AA5	ĒA	Countertop Asm Lavatory Cabinet (AA5, AA6)
-	099110-11-AA7	EA	Countertop Asm Lavatory Cabinet (AA7)
-	060224-50-000	EA	Door - Folding - 36" x 74" - Wood (2 Used)
	080224-14-000	EA	Track - Folding Door - Curved - 29.5" - Beige
	080224-15-000	EA	Track - Folding Door - Straight - 25.2" - Beige
•	080224-16-000	EA	Track - Folding Door - Straight - 35.4" - Beige
•			with Double Bed Option (L44P)

## BATH GROUP (CONTINUED)

### MISCELLANEOUS HARDWARE & PLUMBING PARTS

Key	Part Number	U/M	Description
•	090508-01-000	EA	Panel Skylight - Inner
	080507-01-000	EA	Panel Skylight - Outer
	080258-01-000	ÉA	Trim - Skylight
	089318-01-000	EA	Door - Shower - Hinged w/Gold Frame - Plas
	M02673-02-X11	EA	Shower Pan Asm Off White
	075605-01-000	EA	Panel - Shower Faucet
	011048-02-000	EA	Shower Head w/60" Hose
	075241-04-000	EA	Faucet - Shower - Grass
	075240-05-000	EA	Faucet - Levatory - Brass
	091253-01-000	EA	Gasket - Lavatory Faucet
	096927-C1-01A	EA	Sink - Rectangular - Lavatory
	064076-01-000	EA	Toilet - Ivory
	075454-01-000	EA	Towel Ring - Brass
	075452 22 700	EA	Toilet Tissue Holder - Brass
	075680-02~ )	EA	Clothes Rod - Adjustable - 27" - 38"
	009112-01-0	EA	
	057671-01-06.	EA	Screw Cover - #8 - Off White
	066436-01-000	EA	Slip Nut - Tailpiece
	066435-01-000	EA	Strainer - Nut
	066440-01-000	ÉA	Strainer - w/Rubber Washer
	066729-01-000	EA	Tub/Shower w/Plug
	069735-01-000	EA	Washer - Strainer To Tailpiece - Plastic
•	093586-03-000	EA	Catch - Spring - Roller
•	093586-04-000	EA	Strike - Spring Steel
•	059777-02-000		Hinge - Cabinet Door - Brass
•	096645-01-000		Pull - Cabinet - Brass - Twist - 1.1" x 3.4"
•	074493-02-000	EA	
•	The illustration for	r these	items can be found in Interior Finish Group.

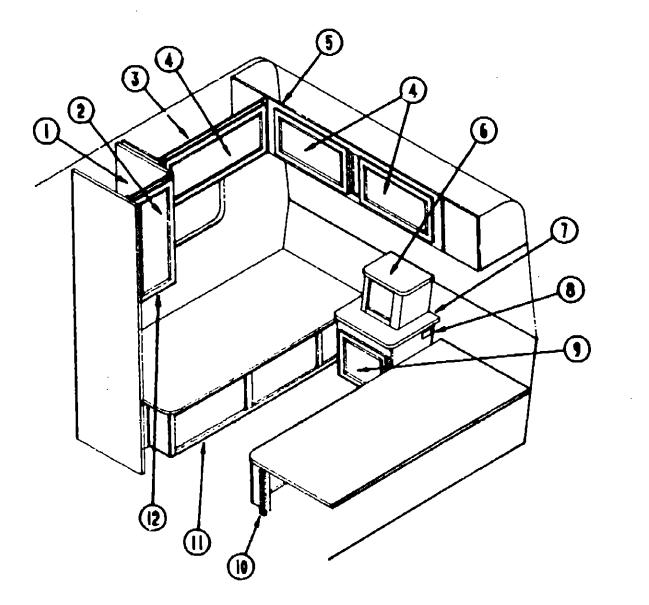
## 1990 WINNEBAGO TABLE OF CONTENTS

Frame - Plastic - 29.8" Wide

INTRODUCTION	A-01 - A-02
ABBREVIATIONS	· A-03
ALPHABETICAL/GROUP REFERENCE	A-04 - A-05
WF424RC	A-07 - D-14
WF426RT	D-15 - G-18
WF427RT	G-19 - K-01

Floor Plan	D-15 - D-16
Accessories Group	D-17 - D-20
Bath Group	D-21 - D-22
Bedroom Group	D-23 - E-02
Chassis Group	E-03 - E-07
Curtain, Cushion & Pad Group	E-08 - E-16
Dinette Group	E-17 - E-18
Driver's Compartment Group	E-19 - E-20
Electrical Group	E-21 - E-23
Exterior Body Group	E-24 - F-04
Galley Group	F-05 - F-09
Heating & Air Conditioning Group	F-10 - F-11
Interior Finish Group	F-12 - F-14
Labels Group	F-15 - F-20
LP Group	F-21
Lounge Group	F-22
Sealants & Fasteners Group	F-23 - G-01
Water & Sewage Group	G-02 - G-03
Window, Vent & Exterior Door Group	G-04 - G-18

## BEDROOM GROUP



## **BEDROOM GROUP (CONTINUED)**

#### TWIN BED CABINETRY

083949-01-AA5EACabinet Asm Driver Side Shirt ClM88304-82-AB1EADoor Asm Shirt Closet - 14.3" x 3M83931-01-AA5EACabinet Asm Passenger Side Ov082825-01-AA5EAEnd Cap Asm Overhead - Flight IM83930-01-AA5EACabinet Asm Driver Side Overhead082825-02-W04EAEnd Cap Asm Overhead - Left HM83932-01-AA5EACabinet Asm Near Overhead - 11.4'M83932-01-AA5EACabinet Asm Rear Overhead - 11.4'M83932-01-AA5EACountertop Asm Nightstand - ToM02670-01-X08EACountertop Asm Nightstand - ToM02671-01-X08EACountertop Asm Nightstand - ToM02671-01-000EACountertop Asm Center Wardrob084070-02-000EAEnd Post - 2.4" Brass (Option L4084071-01-000EARod - Brass - 20.9" Long (Option L4084071-05-000EARod - Brass - 15" Long (Option L4084071-05-000EACabinet Asm Nightstand - w/o D081321-20-W30EAShelf Asm Nightstand - 11" x 21088304-02-A86EADoor Asm Nightstand - 11" x 21M88304-82-A86EADoor Asm Nightstand - 11" x 21088304-02-A86EADoor Asm Wardrobe - 16.7" x 4077404-02-000EACabinet Asm Twin Bed - w/o DoM88304-21-A86EADoor Asm Twin Bed - w/o DoM88304-21-A86EADoor Asm Twin Bed - w/o DoM88304-21-A86EADoor Asm Twin Bed - w/o Ha	Part Number	Unit	Description
M88304-82-AB1EADoor Asm Shirt Closet - 14.3" x 1M83931-01-AA5EACabinet Asm Passenger Side Ov082825-01-AA5EAEnd Cap Asm Overhead - Flight IM83930-01-AA5EACabinet Asm Driver Side Overhead082825-02-W04EAEnd Cap Asm Overhead - Left H082825-02-W04EAEnd Cap Asm Overhead - Left H083930-01-AA5EACabinet Asm Rear Overhead - Left H082825-02-W04EACabinet Asm Rear Overhead - Left H083932-01-AA5EACabinet Asm Rear Overhead - W082670-01-X08EACountertop Asm Nightstand - To0802671-01-X08EACountertop Asm Nightstand - Bo089774-11-AA5EACountertop Asm Center Wardrob084070-02-000EAEnd Post - 2.4" Brass (Option L4084071-01-000EARod - Brass - 20.9" Long (Option L4084071-05-000EARod - Brass - 15" Long (Option L4084071-05-000EACabinet Asm Nightstand - w/o D081321-20-W30EAShelf Asm Nightstand - 11" x 21086304-02-AB5EADoor Asm Nightstand - 11" x 21088304-02-AB5EADoor Asm Wardrobe - 16.7" x 4077404-02-000EACabinet Asm Twin Bed - w/o Do088304-21-AB6EADoor Asm Twin Bed - w/o Da081280-13-W24EACabinet Asm Twin Bed - w/o Ha081280-13-W24EACabinet Asm Twin Bed - w/o Ha081280-16-W24EAEAEAEACap - Bottom - Driv	063948-01-AA5	EA	Cabinet Asm Passenger Side Shi
M83931-01-AA5EACabinet Asm Passenger Side Ov082825-01-AA5EAEnd Cap Asm Overhead - Fright IM83930-01-AA5EACabinet Asm Driver Side Overhead082825-02-W04EAEnd Cap Asm Overhead - Left HM83932-01-AA5EADoor Asm Rear Overhead - Left HM83932-01-AA5EACabinet Asm Rear Overhead - 11.4M83932-01-AA5EACabinet Asm Rear Overhead - MM02670-01-X08EACountertop Asm Nightstand - ToM02671-01-X08EACountertop Asm Nightstand - Bo089774-11-AA5EACountertop Asm Center Wardrob084070-02-000EAEnd Post - 2.4" Brass (Option L4084071-01-000EARod - Brass - 20.9" Long (Option L4084071-05-000EARod - Brass - 15" Long (Option L4083903-31-AA5EACabinet Asm Nightstand - w/o D081321-20-W30EAShelf Asm Nightstand - 11" x 21M88304-02-AB5EADoor Asm Nightstand - 11" x 21M88304-02-AB5EADoor Asm Wardrobe - 16.7" x 4077404-02-000EADrawer - Plastic - 20" x 12.7"090125-01-AA5EACabinet Asm Twin Bed - w/o DoM88304-21-AB6EADoor Asm Twin Bed - w/o Ha081280-13-W24EAEAEACabinet Asm Twin Bed - w/o Ha081280-13-W24EAEAEAEAEACabinet Asm Twin Bed - w/o Ha081280-16-W24EAEAEAEACap	083949-01-AA5	EA	Cabinet Asm Driver Side Shirt Cl
082825-01-AA5EAEnd Cap Asm Overhead - Fight IM83930-01-AA5EACabinet Asm Driver Side Overhead082825-02-W04EAEnd Cap Asm Overhead - Left HM83932-01-AA5EADoor Asm Rear Overhead - 11.4'M83932-01-AA5EACabinet Asm Rear Overhead - wM02670-01-X08EACountertop Asm Nightstand - ToM02671-01-X08EACountertop Asm Nightstand - Bo089774-11-AA5EACountertop Asm Center Wardrob084070-01-000EACountertop Asm Center Wardrob084070-02-000EAEnd Post - 2.4" Brass (Option L4084071-01-000EARod - Brass - 20.9" Long (Option L4084071-05-000EARod - Brass - 15" Long (Option L40840303-01-AA5EACabinet Asm Nightstand - w/o D081321-20-W30EAShelf Asm Nightstand - 11" x 21M88304-02-AB6EADoor Asm Nightstand - 11" x 21M88304-02-AB6EADoor Asm Twin Bed - w/o DoM88304-21-AB6EADoor Asm Twin Bed - w/o DoM88304-21-AB6EADoor Asm Twin Bed - w/o Ha081280-13-W24EAEnd Cap - Bottom - Passenger Sh081280-16-W24EAEnd Cap - Bottom - Driver Shirt C074493-02-000EAEAEAEnd Cap - Bottom - Driver Shirt C074493-02-000EAEAEnd Cap - Bottom - Driver Shirt C074493-02-000EAEAEnd Cap - Bottom - Driver Shirt C074493-02-000EA <t< td=""><td>M88304-82-AB1</td><td>EA</td><td>Door Asm Shirt Closet - 14.3" x 3</td></t<>	M88304-82-AB1	EA	Door Asm Shirt Closet - 14.3" x 3
M83930-01-AA5EACabinet Asm Driver Side Overhead082825-02-W04EAEnd Cap Asm Overhead - Left HM8304-66-AA5EADoor Asm Rear Overhead - 11.4'M83932-01-AA5EACabinet Asm Rear Overhead - wM02670-01-X08EACountertop Asm Nightstand - ToM02671-01-X08EACountertop Asm Nightstand - Bo089774-11-AA5EACountertop Asm Center Wardrob084070-01-000EACountertop Asm Center Wardrob084070-02-000EACountertop Asm Center Wardrob084071-01-000EACountertop Asm Center Wardrob084071-01-000EAPost - 2.4" - Brass (Option L4084071-01-000EAPod - Brass - 20.9" Long (Option L4084030-3-31-AA5EACabinet Asm Nightstand - w/o D081321-20-W30EAShelf Asm Nightstand - 11" x 21088304-02-AB6EADoor Asm Nightstand - 11" x 21M88304-02-AB6EADoor Asm Wardrobe - 16.7" x 4077404-02-000EACabinet Asm Twin Bed - w/o DoM88304-21-AB6EADoor Asm Twin Bed - w/o DoM88304-21-AB6EADoor Asm Twin Bed - w/o Ha081280-13-W24EAEnd Cap - Bottom - Passenger Sh081280-16-W24EAEnd Cap - Bottom - Driver Shirt C074493-02-000EASupport - Sprung Door093506-03-000EACatch - Spring Roller	M83931-01-AA5	EA	Cabinet Asm Passenger Side Ovi
082825-02-W04EAEnd Cap Asm Overhead - Left HM8304-66-AA5EADoor Asm Rear Overhead - 11.4M83932-01-AA5EACabinet Asm Rear Overhead - wM02670-01-X08EACountertop Asm Nightstand - TopM02671-01-X08EACountertop Asm Nightstand - TopM02671-01-X08EACountertop Asm Nightstand - Bo089774-11-AA5EACountertop Asm Center Wardrob084070-01-000EACenter Post - 2.4" Brass (Option 24084070-02-000EAEnd Post - 2.4" - Brass (Option 14084071-01-000EARod - Brass - 20.9" Long (Option 14084071-05-000EARod - Brass - 15" Long (Option 14084071-05-000EARod - Brass - 15" Long (Option 14084071-05-000EAShelf Asm Nightstand - w/o D081321-20-W30EAShelf Asm Nightstand - 11" x 21088304-02-AB5EADoor Asm Nightstand - 11" x 21M88304-82-AB6EADoor Asm Nightstand - 11" x 21090125-01-AA5EACabinet Asm Twin Bed - w/o DoM88304-21-AB6EADoor Asm Twin Bed - w/o Ha081280-13-W24EACabinet Asm Twin Bed - w/o Ha081280-16-W24EAEACabinet Asm Twin Bed - w/o Ha081280-16-W24EAEnd Cap - Bottom - Driver Shirt C074493-02-000EASupport - Sprung Door093506-03-000EACatch - Spring Roller	082825-01-AA5	EA	End Cap Astri Overhead - Fight I
M88304-66-AA5EADoor Asm Rear Overhead - 11.4M83932-01-AA5EACabinet Asm Rear Overhead - w.M02670-01-X08EACountertop Asm Nightstand - ToM02671-01-X08EACountertop Asm Nightstand - Bo089774-11-AA5EACountertop Asm Center Wardrob084070-01-000EACenter Post - 2.4" Brass (Option L4084071-01-000EAEnd Post - 2.4" - Brass (Option L4084071-01-000EARod - Brass - 20.9" Long (Option L4084071-05-000EARod - Brass - 15" Long (Option L4084071-05-000EARod - Brass - 15" Long (Option L4083903-01-AA5EACabinet Asm Nightstand - w/o D081321-20-W30EAShelf Asm Nightstand - 11" x 21M88304-02-AB6EADoor Asm Wardrobe - 16.7" x 4077404-02-000EACabinet Asm Twin Bed - w/o DoM88304-21-AB6EADoor Asm Twin Bed - w/o DoM88304-21-AB6EADoor Asm Twin Bed - w/o Ha081280-13-W24EACabinet Asm Twin Bed - w/o Ha081280-13-W24EAEA074493-02-000EAEA093506-03-000EASupport - Spring Roller	M83930-01-AA5	EA	Cabinet Asm Driver Side Overhei
M83932-01-AASEACabinet Asm Rear Overhead - wM02670-01-X08EACountertop Asm Nightstand - ToM02671-01-X08EACountertop Asm Nightstand - Bo089774-11-AASEACountertop Asm Center Wardrob084070-01-000EACenter Post - 2.4" Brass (Option 21084070-02-000EAEnd Post - 2.4" Brass (Option 24084071-01-000EAEnd Post - 2.4" - Brass (Option 14084071-01-000EARod - Brass - 20.9" Long (Option 14084071-05-000EARod - Brass - 15" Long (Option 14084071-05-000EARod - Brass - 15" Long (Option 14083903-01-AA5EACabinet Asm Nightstand - w/o D081321-20-W30EAShelf Asm Nightstand - 11" x 21M88304-02-AB5EADoor Asm Nightstand - 11" x 21M88304-02-AB5EADoor Asm Nightstand - 11" x 24090125-01-AA5EACabinet Asm Twin Bed - w/o DoM88304-21-AB6EADoor Asm Twin Bed - w/o DoM88304-21-AB6EACabinet Asm Twin Bed - w/o Ha081280-13-W24EAEACabinet Asm Twin Bed - w/o HaEA081280-13-W24EAEnd Cap - Bottom - Passenger Sh081280-16-W24EAEnd Cap - Bottom - Driver Shirt C074493-02-000EASupport - Sprung Door093506-03-000EACatch - Spring Roller	082825-02-W04	EA	
M02670-01-X08EACountertop Asm Nightstand - ToM02671-01-X08EACountertop Asm Nightstand - Bo089774-11-AA5EACountertop Asm Center Wardrob084070-01-000EACenter Post - 2.4" Brass (Option 24084070-02-000EAEnd Post - 2.4" - Brass (Option 24084071-01-000EARod - Brass - 20.9" Long (Option 14084071-05-000EARod - Brass - 15" Long (Option 14084071-05-000EARod - Brass - 15" Long (Option 14083903-01-AA5EACabinet Asm Nightstand - w/o D081321-20-W30EAShelf Asm Nightstand - w/o D08304-02-AB5EADoor Asm Nightstand - 11" x 21M88304-02-AB6EADoor Asm Nightstand - 11" x 21M88304-02-AB6EADoor Asm Wardrobe - 16.7" x 4077404-02-000EACabinet Asm Twin Bed - w/o DoM88304-21-A86EADoor Asm Twin Bed - w/o DaM88304-21-A86EACabinet Asm Twin Bed - w/o Ha081280-13-W24EAEACabinet Asm Twin Bed - w/o HaEACabinet Asm Twin Bed - w/o Ha081280-13-W24EAEAEAEACap - Bottom - Driver Shirt C074493-02-000EAEASupport - Sprung Door093506-03-000EAEACatch - Spring Roller	M88304-66-AA5	EA	Door Asm Rear Overhead - 11.4"
M02671-01-X08EACountertop Asm Nightstand - Bo089774-11-AA5EACountertop Asm Center Wardrob084070-01-000EACenter Post - 2.4" Brass (Option L4084070-02-000EAEnd Post - 2.4" - Brass (Option L4084071-01-000EARod - Brass - 20.9" Long (Option L4084071-05-000EARod - Brass - 15" Long (Option L4084071-05-000EARod - Brass - 15" Long (Option L4083903-51-AA5EACabinet Asm Nightstand - w/o D081321-20-W30EAShelf Asm Nightstand - w/o D08304-02-AB5EADoor Asm Nightstand - 11" x 21M88304-02-AB5EADoor Asm Nightstand - 11" x 21M88304-02-AB5EADoor Asm Nightstand - 11" x 21M88304-02-AB5EADoor Asm Nightstand - 11" x 21M88304-21-AB6EADoor Asm Twin Bed - w/o DoM88304-21-AB6EADoor Asm Twin Bed - w/o Ha081280-13-W24EAEACabinet Asm Twin Bed - w/o HaEACabinet Asm Twin Bed - w/o Ha081280-13-W24EAEAEAEAEACabinet Asm Twin Bed - w/o HaCabinet-16-W24EAEAEAEACabinet Asm Twin Bed - w/o HaCabinet-6-03-000EAEAEAEAEAEAEAEAEAEAEAEAEAEAEAEAEAEAEA	M83932-01-AA5	EA	Cabinet Asm Rear Overhead - w/
089774-11-AA5         EA         Countertop Asm Center Wardrob           084070-01-000         EA         Center Post - 2.4" Brass (Option 21           084070-02-000         EA         End Post - 2.4" - Brass (Option 24           084071-01-000         EA         End Post - 2.4" - Brass (Option 24           084071-05-000         EA         Rod - Brass - 20.9" Long (Option 14           084071-05-000         EA         Rod - Brass - 15" Long (Option 14           084071-05-000         EA         Rod - Brass - 15" Long (Option 14           084071-05-000         EA         Rod - Brass - 15" Long (Option 14           084071-05-000         EA         Rod - Brass - 15" Long (Option 14           084071-05-000         EA         Rod - Brass - 15" Long (Option 14           084071-05-000         EA         Shelf Asm Nightstand - w/o D           081321-20-W30         EA         Shelf Asm Nightstand - 11" x 21           088304-02-ABS         EA         Door Asm Nightstand - 11" x 21           088304-02-ABS         EA         Door Asm Wardrobe - 16.7" x 4           077404-02-000         EA         Drawer - Plastic - 20" x 12.7"           090125-01-AA5         EA         Cabinet Asm Twin Bed - w/o Do           M88304-21-AB6         EA         Door Asm Twin Bed - w/o Ha	M02670-01-X08	EA	Countertop Asm Nightstand - Top
084070-01-000         EA         Center Post - 2.4" Brass (Option 21 084070-02-000           084070-02-000         EA         End Post - 2.4" - Brass (Option 24 084071-01-000           084071-01-000         EA         Rod - Brass - 20.9" Long (Option 14 084071-05-000           084071-05-000         EA         Rod - Brass - 15" Long (Option 14 084071-05-000           084071-05-000         EA         Rod - Brass - 15" Long (Option 14 083903-31-A45           081321-20-W30         EA         Cabinet Asm Nightstand - w/o D 081321-20-W30           08390774-01-A45         EA         Cabinet Asm Center Wardrobe ( M88304-02-A85           M88304-02-A85         EA         Door Asm Nightstand - 11" x 21 M88304-82-A86           M88304-82-A86         EA         Door Asm Nightstand - 11" x 21 M88304-21-A86           M88304-21-A86         EA         Cabinet Asm Twin Bed Cabinet - 1 M88609-01-A45           M88304-21-A86         EA         Cabinet Asm Twin Bed - w/o Do           M88304-21-A86         EA         Cabinet Asm Twin Bed - w/o Ha           081280-13-W24         EA         EA         Cabinet Asm Twin Bed - w/o Ha           081280-16-W24         EA         EA         EA         EA         EA           074493-02-000         EA         Support - Sprung Door         093506-03-000         EA	M02671-01-X08	EA	Countertop Asm Nightstand - Bol
084070-02-000         EA         End Post - 2.4" - Brass (Option L4           084071-01-000         EA         Rod - Brass - 20.9" Long (Option L4           084071-05-000         EA         Rod - Brass - 15" Long (Option L4           M83903-01-AA5         EA         Cabinet Asm Nightstand - w/o D           081321-20-W30         EA         Shelf Asm Nightstand - 11" x 21           M88304-02-AB6         EA         Door Asm Nightstand - 11" x 21           M88304-02-AB6         EA         Door Asm Nightstand - 11" x 21           M88304-02-AB6         EA         Door Asm Wardrobe - 16.7" x 4           077404-02-000         EA         Drawer - Plastic - 20" x 12.7"           090125-01-AA5         EA         Cabinet Asm Twin Bed - w/o Do           M88304-21-AB6         EA         Door Asm Twin Bed - w/o Do           M888009-01-AA5         EA         Cabinet Asm Twin Bed - w/o Ha           081280-13-W24         EA         EA         EA           081280-16-W24         EA         EA         EA         EA	089774-11-AA5	EA	Countertop Asm Center Wardrob
084071-01-000         EA         Rod - Brass - 20.9" Long (Option I/ 084071-05-000           084071-05-000         EA         Rod - Brass - 15" Long (Option I/ 081321-20-W30           081321-20-W30         EA         Shelf Asm Nightstand - w/o D           081321-20-W30         EA         Shelf Asm Nightstand Cabinet           M89774-01-AA5         EA         Cabinet Asm Center Wardrobe (           M88304-02-AB5         EA         Door Asm Nightstand - 11" x 21           M88304-82-AB6         EA         Door Asm Nightstand - 11" x 21           M88304-82-AB6         EA         Door Asm Wardrobe - 16.7" x 4           077404-02-000         EA         Drawer - Plastic - 20" x 12.7"           090125-01-AA5         EA         Cabinet Asm Twin Bed - w/o Do           M88304-21-AB6         EA         Door Asm Twin Bed - w/o Do           M88304-21-AB6         EA         Cabinet Asm Twin Bed - w/o Ha           081280-13-W24         EA         EA         Cabinet Asm Twin Bed - w/o Ha           081280-16-W24         EA         EA         EA         EA         EA           074493-02-000         EA         Support - Sprung Door         093506-03-000         EA         Support - Sprung Door	084070-01-000	EA	
084071-05-000EARod - Brass - 15" Long (Option L4M83903-01-AA5EACabinet A.pm Nightstand - w/o D081321-20-W30EAShelf Asm Nightstand CabinetM89774-01-AA5EACabinet Asm Center Wardrobe (M88304-02-AB6EADoor Asm Nightstand - 11" x 21M88304-82-AB6EADoor Asm Nightstand - 11" x 21M88304-82-AB6EADoor Asm Wardrobe - 16.7" x 4077404-02-000EADrawer - Plastic - 20" x 12.7"090125-01-AA5EACabinet Asm Twin Bed - w/o DoM88304-21-AB6EADoor Asm Twin Bed - w/o DoM88304-21-AB6EACabinet Asm Twin Bed - w/o Ha081280-13-W24EACabinet Asm Twin Bed - w/o Ha081280-16-W24EAEnd Cap - Bottom - Passenger Sh081280-16-W24EAEnd Cap - Bottom - Driver Shirt C074493-02-000EASupport - Sprung Door093506-03-000EACatch - Spring Roller	084070-02-000	EA	End Post - 2.4" - Brass (Option L4)
M83903-01-AA5EACabinet A.m Nightstand - w/o D081321-20-W30EAShelf Asm Nightstand CabinetM89774-01-AA5EACabinet Asm Center Wardrobe (M88304-02-AB6EADoor Asm Nightstand - 11" x 21M88304-B2-AB6EADoor Asm Wardrobe - 16.7" x 4077404-02-000EADrawer - Plastic - 20" x 12.7"090125-01-AA5EACabinet Asm Twin Bed - w/o DoM88304-21-AB6EADoor Asm Twin Bed - w/o DoM88609-01-AA5EACabinet Asm Twin Bed - w/o Ha081280-13-W24EACabinet Asm Twin Bed - w/o Ha081280-16-W24EAEnd Cap - Bottom - Passenger Sh074493-02-000EASupport - Sprung Door093506-03-000EACatch - Spring Roller	084071-01-000	EA	Rod - Brass - 20.9" Long (Option L
081321-20-W30EAShelf Asm Nightstand CabinetM89774-01-AA5EACabinet Asm Center Wardrobe (M88304-02-AB5EADoor Asm Nightstand - 11" x 21M88304-82-AB6EADoor Asm Wardrobe - 16.7" x 4077404-02-000EADrawer - Plastic - 20" x 12.7"090125-01-AA5EACabinet Asm Twin Bed - w/o DoM88304-21-AB6EADoor Asm Twin Bed - w/o DoM88304-21-AB6EACabinet Asm Twin Bed - w/o Ha081280-13-W24EACabinet Asm Twin Bed - w/o Ha081280-13-W24EAEnd Cap - Bottom - Passenger Sh081280-16-W24EAEnd Cap - Bottom - Driver Shirt C074493-02-000EASupport - Sprung Door093506-03-000EACatch - Spring Roller	084071-05-000	EA	Rod - Bruss - 15" Long (Option L4
M89774-01-AA5EACabinet Asm Center Wardrobe (M88304-02-AB6EADoor Asm Nightstand - 11" x 21M88304-B2-AB6EADoor Asm Wardrobe - 16.7" x 4077404-02-000EADrawer - Plastic - 20" x 12.7"090125-01-AA5EACabinet Asm Twin Bed - w/o DoM88304-21-AB6EADoor Asm Twin Bed - w/o DoM88809-01-AA5EACabinet Asm Twin Bed - w/o Ha081280-13-W24EAEnd Cap - Bottom - Passenger Sh081280-16-W24EAEnd Cap - Bottom - Driver Shirt C074493-02-000EASupport - Sprung Door093506-03-000EACatch - Spring Roller	M83903-01-AA5	EA	
M88304-02-ABS         EA         Door Asm Nightstand - 11" x 21           M88304-82-ABS         EA         Door Asm Wardnobe - 16.7" x 4           077404-02-000         EA         Drawer - Plastic - 20" x 12.7"           090125-01-AAS         EA         Cabinet Asm Twin Bed - w/o Do           M88304-21-ABS         EA         Door Asm Twin Bed - w/o Do           M88304-21-ABS         EA         Door Asm Twin Bed - w/o Do           M88809-01-AAS         EA         Cabinet Asm Twin Bed - w/o Ha           081280-13-W24         EA         End Cap - Bottom - Passenger Sh           081280-16-W24         EA         End Cap - Bottom - Driver Shirt C           074493-02-000         EA         Support - Sprung Door           093506-03-000         EA         Catch - Spring Roller	081321-20-W30	EA	Shelf Asm Nightstand Cabinet
M88304-B2-AB6         EA         Door Asm. · Wardrobe - 16.7" x 4           077404-02-000         EA         Drawer - Plastic - 20" x 12.7"           090125-01-AA5         EA         Cabinet Asm. · Twin Bed - w/o Do           M88304-21-AB6         EA         Door Asm. · Twin Bed - w/o Do           M88304-21-AB6         EA         Door Asm Twin Bed - w/o Do           M88304-21-AB6         EA         Door Asm Twin Bed - w/o Do           M88309-01-AA5         EA         Cabinet Asm Twin Bed - w/o Ha           081280-13-W24         EA         End Cap - Bottom - Passenger Sh           081280-16-W24         EA         End Cap - Bottom - Driver Shirt C           074493-02-000         EA         Support - Sprung Door           093506-03-000         EA         Catch - Spring Roller	M89774-01-AA5	EA	Cabinet Asm Center Wardrobe (
077404-02-000         EA         Drawer - Plastic - 20" x 12.7"           090125-01-AA5         EA         Cabinet Asm Twin Bed - w/o Do           M88304-21-AB6         EA         Door Asm Twin Bed Cabinet - 1           M88609-01-AA5         EA         Cabinet Asm Twin Bed Cabinet - 1           M88609-01-AA5         EA         Cabinet Asm Twin Bed Cabinet - 1           M88609-01-AA5         EA         Cabinet Asm Twin Bed - w/o Ha           081280-13-W24         EA         End Cap - Bottom - Passenger Sh           081280-16-W24         EA         End Cap - Bottom - Driver Shirt C           074493-02-000         EA         Support - Sprung Door           093506-03-000         EA         Catch - Spring Roller	M86304-02-AB5	EA	Door Asm Nightstand - 11" x 21.
090125-01-AA5EACabinet Asm Twin Bed - w/o DoM88304-21-AB6EADoor Asm Twin Bed Cabinet - 1M88609-01-AA5EACabinet Asm Twin Bed - w/o Ha081280-13-W24EAEnd Cap - Bottom - Passenger Sh081280-16-W24EAEnd Cap - Bottom - Driver Shirt C074493-02-000EASupport - Sprung Door093506-03-000EACatch - Spring Roller	M88304-82-AB6	EA	Door Asm Wardrobe - 16.7" x 46
M88304-21-AB6EADoor Asm Twin Bed Cabinet - 1M88609-01-AA5EACabinet Asm Twin Bed - w/o Ha081280-13-W24EAEnd Cap - Bottom - Passenger Sh081280-16-W24EAEnd Cap - Bottom - Driver Shirt C074493-02-000EASupport - Sprung Door093506-03-000EACatch - Spring Roller	077404-02-000	EA	Drawer - Plastic - 20" x 12.7"
M88609-01-AA5 EA Cabinet Asm Twin Bed - w/o Ha 081280-13-W24 EA End Cap - Bottom - Passenger Sh 081280-16-W24 EA End Cap - Bottom - Driver Shirt C 074493-02-000 EA Support - Sprung Door 093506-03-000 EA Catch - Spring Roller	090125-01-AA5	EA	Cabinet Asm Twin Bed - w/o Do
081280-13-W24 EA End Cap - Bottom - Passenger Sh 081280-16-W24 EA End Cap - Bottom - Driver Shirt C 074493-02-000 EA Support - Sprung Door 093506-03-000 EA Catch - Spring Roller	M88304-21-AB6	EA	Door Asm Twin Bed Cabinet - 10
081280-16-W24 EA End Cap - Bottom - Driver Shirt C 074493-02-000 EA Support - Sprung Door 093506-03-000 EA Catch - Spring Roller	M88609-01-AA5	EA	Cabinet Asm Twin Bed - w/o Ha
074493-02-000 EA Support - Sprung Door 093506-03-000 EA Catch - Spring Roller	081280-13-W24	EA	End Cap - Bottom - Passenger Shi
093506-03-000 EA Catch - Spring Roller	081280-16-W24	EA :	End Cap - Bottom - Driver Shirt Ci
•••••	074493-02-000	EA	Support - Sprung Door
090596-04-000 EA Strike - Spring Stee!	093506-03-000	EA	Catch - Spring Roller
	095 <b>: 96-04-000</b>	EA	Strike - Spring Stee!

These parts are used with Option L43R1A

Key

1

2 3

4

5 6 7

3

.

9

•

10

11

12

Nirt Closet - w/o Door or Hardware Closet - w/o Door or Hardware 33.5" - w/o Hardware verhead Cabinet - w/o Door or Hardware Hand ad Cabinet - w/o Door or Hardware Hand 1" x 28.1" - w/o Hardware v/o Door or Hardware v/o Door or Hardware p ptom be (Optional 43R) 1 L43R) 43R) L43R) L43R) Coprional L43R) 1 8" w/o Mardware

### 1990 WINNEBAGO TABLE OF CONTENTS

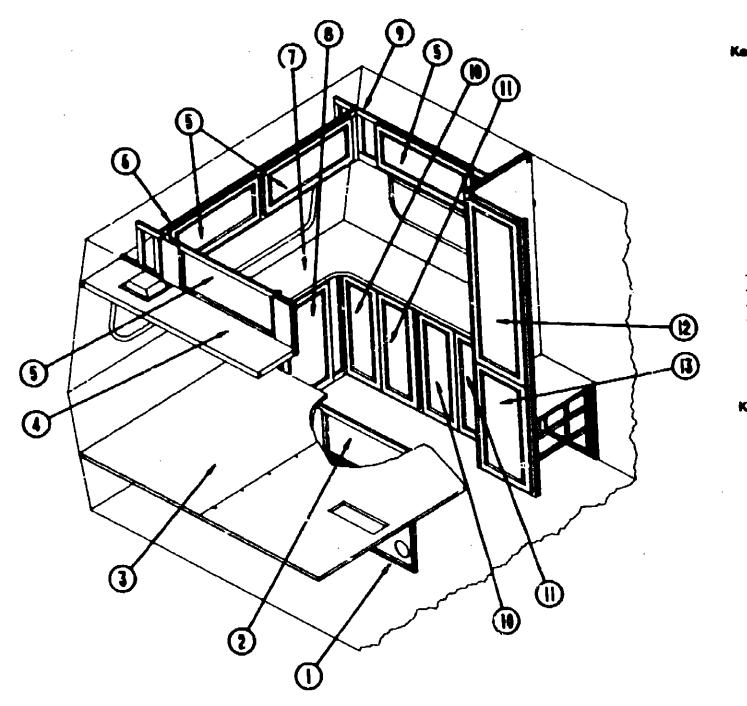
INTRODUCTION	A-01 - A-02
ABBREVIATIONS	A-03
ALPHABETICAL/GROUP REFERENCE	A-04 - A-08
WF424RC	A-07 - D-14
WF426RT	D-15 - G-18
WF4279T	G-19 - K-01

(Optional L43R) 1.8" - w/o Hardware 18" - w/o Hardware (Option L43R)

oors or Hardware 10" x 19" w/o Hardware ardware hirt Closet Closet

Floor Plan	D-15 - D-16
Accessories Group	D-17 - D-20
Peth Group	D-21 - D-22
Bedroom Group	<b>D-23 - E-02</b>
Chassis Group	E-03 - E-07
Curtain, Cushion & Pad Group	E-08 - E-16
Dinette Group	E-17 - E-18
Driver's Compartment Group	E-19 - E-20
Electrical Group	E-21 · E-23
Exterior Body Group	E-24 - F-04
Galley Group	F-05 - F-09
Heating & Air Conditioning Group	F-10 - F-11
Interior Finish Group	F-12 - F-14
Labels Group	F-15 - F-20
LP Group	F-21
Lounge Group	F-22
Sesiants & Fasteners Group	F-23 - G-01
Water & Sewage Group	G-02 - G-03
Window, Vent & Exterior Door Group	G-04 - G-18

#### **BEDROOM GROUP (CONTINUED)**



#### BEDROOM GROUP (CONTINUED)

#### DOUBLE BED CARMETRY W/VANITY (OPTION LAAP)

Description

Y	Part Humber	UM
1	088610-01-AA5	EA
2	M88304-73-A86	EA
3	M03123-01-X08	EA
-	083948-01-AA5	EA
	M86304-82-AB1	EA
	081290-13-W24	EA
4	M63931-01-AA5	EA
-	062625-01-645	EA
5	M36304-06-AA5	EA
6	M63832-01-AA5	EA
7	M02667-01-XCS	EA
1	MB: 16-01-X08	EA
•		EA
8	M86304-98-AB6	
9	M83930-01-AA5	EA
10	M88304-72-AB1	EA
11	M88304-71-AB1	EA
12	M88304-09-AB1	EA
13	M06304-52-AB1	EA
	077404-01-000	EA

#### Cabinet Aem. - Double Bed - w/o Hardware Dour Aem. - Double Bed Cabinet - 10" x 25.2" - w/o Hardwate Top Asm. - Double Bed Door Aem. - Shirt Closet - 14.3" x 33.5" - w/o Hardware End Cap - Bottom - Shirt Closet - Vinyl Cabinet Asm. - Overhead - w/o Door or Hardware End Cap - Overhead - Right Door Asm. - Overhead - 11.4" x 28.1" - w/o Herdware Cabinat Asm. - Rear Overhead - wo Doors or Hardwa's Countertop Aarn. - Vanity Cabinet Aarn. - Vanity - Wo Door or Hardware Door Asm. - Vanity Cabinet - 15.7" x 28" - w/o Hardware Cabinet Aam. - Overhead - w/o Door Or Hardware Door Asm. - Vanity - 10.8" x 28" - w/o Hardware (2 required) Door Asm. - Vanity - 10.8" x 28" - w/o Hardware (2 required) Door Asm. - Wardrobe - 12" x 48" - w/o Hardware Door Asm. - Wardrobe - 14.4" x 21.8" - w/o Hardware Drawer Asm. - Plastic - 12.7" x 20"

#### TV STAND & HARDWARE

Kay	Part Number
-	084357-02-W24
	058331-14-000
	084356-04-000
	084412-01-000
	023320-01-000
	084451-01-000
	084413-01-000

Description
Stand - Fold Down - TV w/Mirror
Mirror - Safety Glass - 14" x 12.7
Insert - TV Stand - Beige
Support - Hinged

EA Pad - Felt - 3/8" Dia. EA Catch - TV Shelf - Brass

U/M EA EA

EA EA

EA Continuous Hinge - Aluminum - 1" x 72" - w/Holes

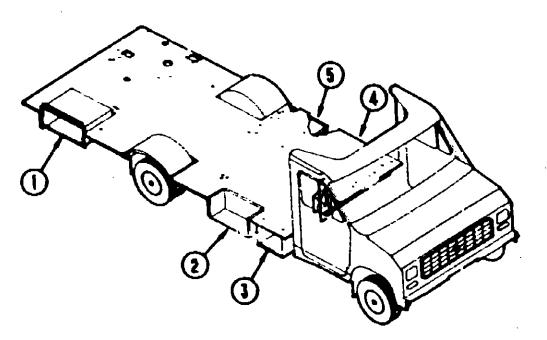
Cabinet Aam. - Shirt Closet - Passenger Side - w/o Door or Hardware

### 1990 WINNEBAGO TABLE OF CONTENTS

INTRODUCTION	A-01 - A-02
ABBREVIATIONS	A-03
ALPHABETICAL/GROUP REFERENCE	A-04 - A-06
WF424RC	A-07 - D-14
WF420RT	D-15 - 🕞 18
WF427RT	G-19 - 201

Floor Plan	D-15 - D-16
Accessories Group	D-17 - D-20
Bath Group	D-21 - D-22
Bedroom Group	D-23 - E-02
Cinessis Group	E-03 - E-07
Curtain, Cushion & Pad Group	E-08 - E-16
Dinette Group	E-17 - E-18
Driver's Compartment Group	E-19 - E-20
Electrical Group	E-21 - E-23
Exterior Body Group	E-24 F-04
Galley Group	F-05 - F-09
Heating & Air Conditioning Group	F-10 - F-11
Interior Finish Group	F-12 - F-14
Labels Group	F-15 - F-20
LP Group	F-21
Lounge Group	F-22
Sealants & Fasteriors Group	F-23 - G-01
Water & Sewage Group	G-02 - G-03
Window, Vent & Exterior Door Group	G-04 - G-18
transfert court of court of the second	

## **CHASSIS GROUP**



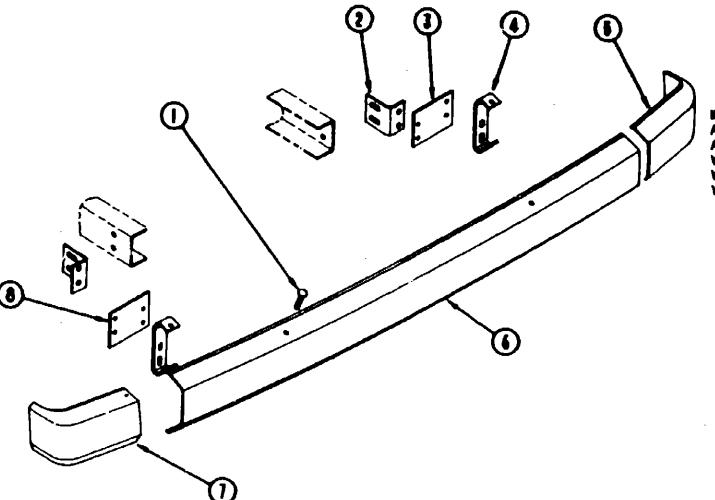
#### STORAGE COMPARTMENTS

Key	Part Number	U/M	Descripticn
i	083247-05-000	EA	Compartment - Storage
2	077848-01-000	EA	Step Asm Entrance - Manual
3	078781-02-000	EA	Compartment - Storage
4	078137-02-000		Tray Asm Luggage Compartment
5	078781-09-030		Compartment - Storage
-	083247-05-000		Compartment - Storage
	105658-01-000	EA	
	083580-08-000	EA	
			MISCELLANEOUS

Key	Part Number	U/W	Description
•	007125-04-030	EA	Clamp Asm Mulfier - 1.12"
	010497-01-000	EA	Clamp - Closed - 5/8" 1D
	007161-01-000	EA	Clamp - Hose - Spring Type 112
	062401-01-000	EA	Clamp - Hose - Wormgear22" ID - 1" ID
	062401-02-000	EA	Clamp - Hose - Wormgear - 1.56" ID - 2.5" ID
	062401-03-000	EA	Clamp - Hose - Wormgea:25" ID - 1" ID
	052401-04-000	EA	
	062401-05-000	EA	
	062401-06-000	EA	Clamp - Hose - Wormgear22" ID62" ID
	023146-01-000	EA	Clamp - Screw Type - 4"
	007063-01-000		Hose - Fuel - 1/4" ID x 1/2" OD
	045731-01-000	EA	Rock Guard - Rear Mud Flap - 8" x 18" (Steel)
	106141-01-000	EA	Mud Flap - Black w/Holes -"Winnebago" Logo - Black
	017516-01-000	EA	Mud Flaps w/Holes - 14" x 18" - Black
	064089-01-700	EA	Mud Flap - Black Rubber (Set/2)
	079384-05-000	EA	Running Boards - Passenger
	079384-06-000	EA	Running Boards - Driver
	079384-11-000	EA	Hardware Set - Running Boards
	079942-05-000	EA	Shock Absorber - Stabilizer - Front
	079942-06-000	EA	Shock Absorber - Stabilizer - Rear
	075241-01-000	ĒA	Support Asm Step
	077348-01-000	EA	Step Asm Entry
	057724-01-000	EA	Wheelwell - Plastic
	008343-01-000	EA	Wite Tie - 6"
	080359-02-000	EA	Step Well Plate - Ford

.

## CHASSI'S GROUP (CONTINUED)



#### REAR BUMPER & BRACKETS

Key	Part Number	U/M	Description
1	005200-01-000	EA	Bolt - Bumper - RD HD SQ Neck
	000D39-07-00B	EA	Nut - Hex - Ser Fig Lk - 7/16 - 14
2	078668-01-000	ĒA	Support Angle - Bumper - Rear -
-	00C12-10-24B	ĒA	Bolt - Hex - 5/8 - 11 x 1 1/2 ZN -
3	078760-02-007	EA	Plate - Mounting - Rear Bumper -
-	000C12-07-20B	EA	Bolt - Hex - 7/16 - 14 x 1 1/4 - Zh
4	078670-02-000	ĒĀ	Bracket - Reer Bumper - 2" x 8"
Ś	078578-05-000	EA	Cap - Bumper End - Passenger S
6	078584-09-000	EA	Bumper - Reer - Chrome
7	078578-06-000	EA	Cap - Bumper End - Driver Side -
. 8	078760-03-000	ĒĂ	Plate - Mounting - Rear Bumper -
v	C31107-01-000	EA	Bracket - Fiumper Pin - Angle - 2.



### 1990 WINNEBAGO TABLE OF CONTENTS

NTRODUCTION	A-01 - A-02
ABBREVIATIONS	A-03
ALPHABETICALIGROUP REFERENCE	A-04 - A-08
WF424RC	A-07 - D-14
WF42BRT	D-15 - G-18
WF427RT	G-19 - K-01

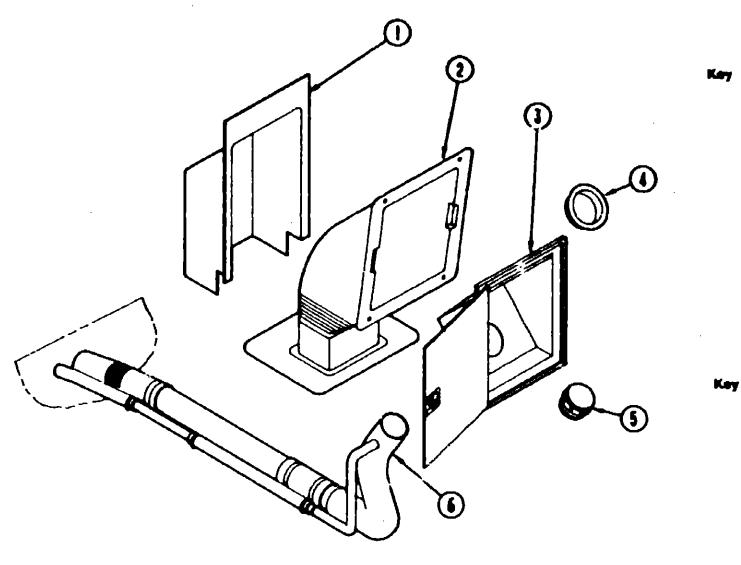
### 1990 WF426RT INDEX

#### - w/SST Cap 4ZN - L-Angle - 4" x 3" 5 - Passenger Side - 5" x 5" N5 " - Bent Ends Side - Off White

e - Off White r - Driver Side - 5" x 5" 2.6" x 7.8"

Floor Plan	D-15 - D-16
Accessories Group	D-17 - D-20
Bath Group	D-21 - D-22
Bedroom Group	D-23 - E-02
Chassis Group	E-03 - E-07
Curtain, Cushion & Pad Group	E-08 - E-16
Dinette Group	E-17 - E-18
Driver's Compariment Group	E-19 - E-20
Electrical Group	E-21 - E-23
Exterior Body Group	E-24 - F-04
Galley Group	F-05 - F-09
Heating & Air Conditioning Group	F-10 - F-11
Interior Finish Group	F12 - F14
Labels Group	F-15 - F-20
LP Group	F-21
Lounge Group	F-22
Segiants & Fasteners Group	F-23 - G-01
Water & Sevege Group	G-02 - G-03
Window, Vent & Exterior Door Group	G-04 - G-18
TTRADE, TER E LABOR DON GOOD	

### CHASSIS GROUP (CONTINUED)



#### FUEL FILL COMPARTMENT

Kev	Part Humber	U/M	Description
1	078040-01-000	EA	Shroud - Fuel Fill - Upper
2	083578-01-000	EA	Boot - Fuel Fill
-	084235-01-000	EA	Support Flange - Fuel Fill Boot
3	078010-03-000	EA	Door Asm Fuel Fill - Off White
-	078200-01-000	EA	Gasket - Fuel Fill
•5	NOTE	ĒA	Fuel Cap
6	083675-02-000	EA	Filler Neck - Fuel Fill
•	066732-01-000		Hose - Fuel Fill62" ID
	087205-05-000	EA	Label - Fuel Cap Removal
•	This part is chass		
		• •	

#### CHASSIS GROUP (CONTINUED)

#### GENERATORS & COMPONENTS (OPTION LINE)

#### 1100 Description

Part Number

100974-01-000

100974-05-000

079654-05-000 079854-01-700 081364-02-000 078045-01-000

084385-01-000

094059-01-000 093591-01-000

093591-02-000 007125-01-000 007125-04-000 007161-01-000 007067-01-000 078137-02-000

007063-01-000

EA	Generator - 4.0 kw - Emerald Plus
EA	Constator - 4.0 kw - Emerald Plus
EA	Exhaust Pipe - Angled - w/Flange -
EA	Hinge Kit - Emerald Generator
EA	Muffler - Generator - 4.0 Emerald
EA	Strap - Support - Generator - 4 Ho
EA	Strap - Support - Generator - 2 Ho
EA	Specer - Generator
EA	Exhaust Pipe - Generator
EA	Exheust Pipe - Generator - Curved
EA	Clemp - Mullior - 1.62" Dia.
EA	Clemp - Mullier - 1.12" Die.
EA	Clamp - Hose - Spring Type - 112
EA	Insulation - Fiberglass - 1"
EA	Tray Asm Compartment

EA Hose - Ger. - 1 1/4" I.D. x 1/2" O.D.

#### **GENERATORS & COMPONENTS (OPTION L3031A)**

UM	Description
EA	Generator - 4.0 kw - Emerald Plus -
EA	Exhaust Pipe - Angled - w/Flange - 2
EA	Hinge Kit - Emerald Generator
ÉA	Mutter - Generator - 4.0 Emerald
ĒĀ	Strap - Support - Generator - 4 Hole
EA	Strep - Support - Generator - 2 Hole
ĒA	Spacer - Generator
EA	Exhaust Pipe - Generator
EA	Exhaust Pipe - Generator - Curved -
EA	Clamp - Muffler - 1.62" Dia.
EA	Clamp - Muffler - 1.12" Dia.
EA	Clamp - Hose - Spring Type - 112
EA	Insulation - Fiberglass - 1
EA	Tray Asm Compariment
EA	Hose - Gas - 1/4" I.D. x 1/2" O.D.

- FA/2810 - FN:29237 - 2" ID

yie, فاد

kl - 1.5° 00

- FN/29237 - 2" ID

#### **sk s**ie

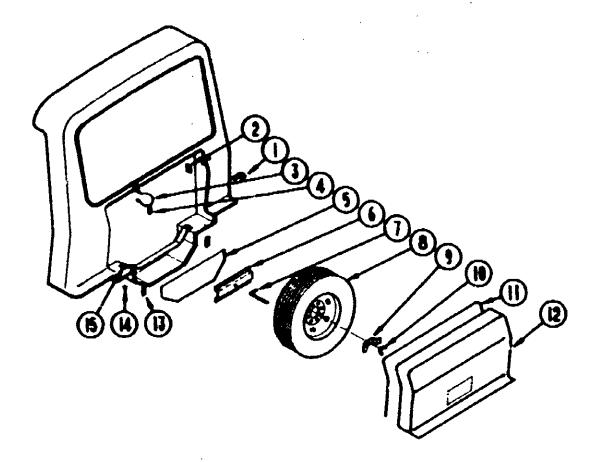
d - 1.5" OD

### 1990 WINNEBAGO TABLE OF CONTENTS

INTROUCTION	A-01 - A-02
ABBREVIATIONS	A-03
ALPHABETICAL/GROUP REFERENCE	A-04 - A-05
WF424RC	A-07 - D-14
WF428FT	D-15 - G-18
WF427RT	G-19 - K-01

Floor Plan	D-15 - D-16
Accessories Group	D-17 - D-20
Bath Group	D-21 - D-22
Bedroom Group	D-23 - E-02
Chessis Group	E-03 - E-07
Curtain, Cushion & Pad Group	E-08 - E-16
Dinette Group	E-17 - E-18
Driver's Compariment Group	E-19 - E-20
Electrical Group	E-21 - E-23
Exterior Body Group	E-24 - F-04
Galley Group	F-05 - F-09
Heating & Air Conditioning Group	F-10 - F-11
Interior Finish Group	F-12 - F-14
Labels Group	F-15 - F-20
LP Group	F-21
Lounge Group	F-22
Sealents & Fasteners Group	F-23 - G-01
Water & Sewage Group	G-02 - G-03
Window, Vent & Exterior Door Group	G-04 - G-16

## CHASSIS GROUP (CONTINUED)



#### SPARE TIRE & COMPARTMENT

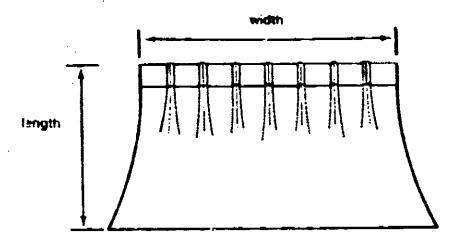
Key	Part Number	U/M	Description
ī	077408-01-000	EA	Lock Asm Key Type - Tire Cover
2	077941-01-000	_	
3	076767-02-000	EA	Cable Asm.
4	072463-02-000	EA	Spring Hook - 5/8" Eye
5	077395-01-000	EA	Shield - Spare Tire
6	077403-01-000	EA	Support - Rod - Spare Tire
7	077411-01-000	EA	Retaining Rod - Spare Tire
8	070917-02-000	EA	Tire - Radial - Michelin
8	070917-04-000	EA	Tire - Radial - Firestone
	083617-01-000	EA	Wheel - 6" x 16" - 8 Hole
	051377-01-000	EA	Valve Stem
	095012-01-000	EA	Extension - Valve Stem - Dual Wheel
	095012-03-000	EA	Extension - Valve Stem - Dual Wheel
	077030-02-000	EA	Extension - Valve Stem - 1.25"
9	077399-01-000	ÉA	Retainer - Spare Tire
10	064081-01-000	EA	Wing Nut - 3/8" - Spare Tire
11	058027-01-000	FT	Tire Cover Seal - "D" Section - Sponge Rubber
12	079165-01-U10	EA	Cover Asm Tire
	077392-01-090	EA	Strike - Latch
	077394-02-000	EA	Support Asm Strike
13	080374-01-000	EA	Plate - Tire Cover Holder
- 14	077759-01-000	EA	Spacer - Support - Tire Carrier
15	079018-01-000	EA	Strap - Tire Carrier

## CURTAIN, CUSHION & PAD GROUP

### NOTICE

In order to assist our Parts Sales Dept. in providing interior software items, please include the seriel number and the color code number from the vehicle certification label when ordering. This label is located on the left aldewalt at the end of the dash (A-Body), or on the driver's door latch clate (C-Body).

An example of a color code number is P31, which deignates an overall color scheme of a particular unit. The color listed after the item description on the microliche, indicates the overall unit color. Order the item you desire according to unit color code.



NOTE: Use this illustration when determining length and width measurements for curtains. You will note the width measurements is taken on the top of the curtain with the curtain fully extended. The length measurement is taken from top to bottom.

#### CURTAIN & BLIND HARDWARE

Key	Part Number	U/M	Description
-	048394-02-000	EA	Tape - Hook75" Wide - Beig
	048395-02-000	EA	'Tape - Loop75" Wide - Beig
	088792-01-000	EA	Tape - Hook - 5/8" - Non-Adhe
	088792-02-000	EA	Tape - Loop75" - Adhesive -
	095591-02-000	EA	Bracket - Hold Down w/Pin - C
	091904-01-000	FT	Track - Curtain - Beige
	089335-01-000	FT	Track - Curtain - Brown
	087253-01-000	EA	Shade Pull - Clear Plastic
	064432-06-000	EA	Slot - Roller Shade - Plastic
	064434-01-000	EA	Bracket - Roller Shade - 1 3/8*
	063170-01-000	EA	Bracket - Installation - Blind - F
	083170-02-000	EA	Bracket - installation - Blind - I
	097565-01-000	EA	Bracket - Mounting - Pleased B
	097472-01-AB6	EA	Trim Wood - Window Leg - 31
	097593-01-000	FT	Cord - Pleated Blind - Blue (A)
	097593-06-000	FT	Cord - Pleased Blind - Pewter
	097593-04-000	FT	Cord - Pieated Blind - Tourmo
	094895-02-000	EA	Grommet - Cord - Pleased Blin
	094907-02-000	EA	Hardware - End Cap - EZ Lift
	094907-03-000	EA	Hardware - End Cap - EZ Lift
	097591-01-000	EA	Springs - Extension - EZ Lift
	097592-01-000	EA	Spool - Cord - Elevated Blind
	049897-03-000	EA	Curtain Rod - Flat - 66" - 120
	076827-01-000	EA	Bracket - Leg - 2.9" x 18" - T
	076827-02-000	EA	Bracket - Leg - 2.9" x 18" - T
	081361-01-000	EA	Swivel - Snap Curtain Track (
	059797-02-000	EA	
	069734-01-000	EA	
	089522-02-000	EA	
	089916-01-000	EA	

SÌVü - Beige Clear Plastic Right Left Blind .5"

A5, AA7) (AA5, AA7) oline (AA6) nd - Top - Bottom

Holdup - Clear Plastic Triangle Triangle Carrier

30 tack Plastic **Black Aluminum** 

## 1990 WINNEBAGO TABLE OF CONTENTS

INTRODUCTION	A-01 - A-02
ABEIREVIATIONS	A-03
ALPHABETICAL/GROUP REFERENCE	A-04 - A-08
WF424RC	A-07 - D-14
WF4:3RT	D-15 - G-18
WF427RT	G-19 - K-01

Fioor Plan	D-15 - D-16
Accessories Group	D-17 - D-20
Bath Group	D-21 - D-22
Bedroom Group	D-23 - E-02
Chaseis Group	E-03 - E-07
Curtain, Cushion & Pad Group	E-08 - E-16
Dinette Group	E-17 - E-18
Driver's Compertment Group	E-19 - E-20
Electrical Group	E-21 - E-23
Exterior Body Group	E-24 - F-04
Galley Group	F-05 - F-09
Heating & Air Conditioning Group	F-10 - F-11
Interior Finish Group	F-12 - F-14
Labels Group	F-15 - F-20
LP Group	F-21
Lounge Group	F-22
Secients & Fasteners Group	F-23 - G-01
Water & Sewage Group	G-02 - G-03
Window, Vent & Exterior Door Group	G-04 - G-18

## (2)Key $(\mathbf{i})$ (1) (4) (\$) $\odot$ $\odot$ $\odot$ (1) $\bigcirc$ $(\boldsymbol{8})$

### CURTAINS, BLINDS, VALANCES & TIEBACKS

Key	Part Number	U/M	Description
1	093453-45-AA5	EA	Valance Asm. w/Gathers - 72"
1	093453-45-AA6	EA	Valance Asm. w/Gathers - 72"
1	093453-46-AA7	ËÅ	
1	089058-17-AB1	EA	
1	089058-17-AB2	EA	Leg Asm. w/Gathers - Driver Side (AAS)
1	089058-29-A88	EA	Leg Asm. w/Gathers - Driver Side (AA7)
1	089058-18-AB1	EA	Leg Asm. w/Gathers - Passenger Side (AAS)
1	089058-18-AB2	EA	
1	089058-30-AB8	EA	Leg Asm. w/Gathers - Passenger Side (AA7)
1	096335-24-AA5	EA	
1	096335-24-AA6	ËA	
1	096335-24-AA7	EA	
2	093453-47-AA5	EA	
2	093453-47-AA6	EA	Valance Asm. w/Gathers - 45.5"
2	093453-48-AA7	EA	
2	089058-75-AA5	EA	
2	089058-75-AA6	EA	Leg Asm. w/Gathers - Right (AA5)
2	089058-76-AA7	EA	
2	089058-16-AB1	EA	
2	009058-18-AB2	EA	
2	089058-30-AB8	EA	
2	096335-25-AA5	EA	
2	096335-25-AA6	EA	Pleated Blind - 38.5" x 26" Drop
2	096335-25-AA7	EA	Pleased Blind - 38.5" x 28" Drop

## CURTAIN, CUSHION & PAD GROUP (CONTINUED)

## CUNTAINS, BLINDS, VALANCES & TIEBACKS (CONT.)

	• •		•
Ŋ	Part Humber	UM	Deec
á.	M96879-12-AA5	EA	Vale
3	M96579-12-AA6	EA	Valu
3	M96679-12-AA7	EA	Vale
3	093475-36-01A	EA	Mini
3	093475-36-02A	EA	Mini
4	M96879-01-AA5	EA	Vale
4	M96879-01-AB7	EA	Vala
4	M96679-06-AB3	EA	Vale
4	M97472-01-AA5	EA	Leg
4	M97472-01-AB2	EA	Leg
4	M97472-02-AB3	EA	Leg
4	M97472-05-AA5	EA	Leg
4	M97472-05-AB2	EA	Leg
4	M97472-06-AB3	EA	Leg
4	093475-11-03A	EA	Mini
4	093475-11-04A	EA	Mini
5	097878-10-445	EA	Vale
5	073304-64-AA5	EA	Curt
6	097878-01-AA5	EA	Vala
6	097878-01-AA6	EA	Vali
6	097878-01-AA7	ĒĀ	Vali
6	073304-63-AA5	EA	Cur
7	097878-09-045	EA	Vai
7	073304-63-MA5	EA	Cur
	080824-11-AA5	ĒĂ	Vali
8	080824-11-AA6	ĒA	Vak
8	080824-12-AA7	EA	Vak
8	093475-31-01A	ĒĂ	Min
8		ĒĂ	Min
8			Shi
9		EA	Val
10		EA	
10		EA	Val
10		EA	
10	093475-32-01A	EA	Mir
10		EA	Mir
	073295-04-AA5	EA	Cu
	073295-06-AA5	EA	Cu
	093452-01-AB6	EA	Cu
	093452-02-AB6	EA	Cu
	073260-41-AB5	EA	Tie
	073260-07-AA5	EA	
	073260-23-AB6	EA	
	057534-01-000	EA	
	057534-04-000	EA	Tie
	$\sim$		

U/M	Description		
ËA	Valence Aam. w/insert	TABLE OF CONTENTS	
EA	Valance Asm. wilneart		
EA	Valance Asm. wilneert	· .	
EA	Mini Blind - 18.5" x 27.5" Drop (AA5, AA6)	INTRODUCTION	A-01 - A-02
EA	Mini Blind - 18.5" x 27.5" Drop (AA7)	ABBREVIATIONS	A-03
EA	Valance Asm. w/inserts (AA5)	ALPHABETICAL/GROUP REFERENCI	E A-04 - A-06
EA	Valance Asm. wilneerts (AA6)	WF424RC	A-07 - D-14
EA	Valance Asm. wilneerts (AA7)	WF420FIT	D-15 - G-18
EA	Leg Asm. wilneert - Right (AA5)	WF427RT	G-19 - K-01
EA	Leg Aem. w/Insert - Right (AA5)		
EA	Leg Asm. w/insert - Right (AA7)		
EA	Leg Asm. w/ineert - Left (AA5)		
EA	Leg Asm. w/nsert - Left (AA6)		
	Leg Aem. w/insert - Left (AA7)		
EA	Mini Blind - 57.5" x 33" Drop (AA5, AA6)		
EA	Mini Blind - 57.5" x 33" Drop (AA7)		
EA	Valance Asm 5.5" x 34" - Flat		
EA	Curtain Asm. w/Snap Top - 18" x 25"		
EA	Valance Asm 7* x 85.5"		
EA	Valance Asm ?" x 85.5"		
EA	Valance Asm 7" x 85.5"		
EA	Curtain Asm. w/Snap Top - 21" x 45"		
EA			
EA	Curtain Asm. w/Snap Top - 18" x 25"		
EA	Valance Asm Entrance Door - 52.2"		
EA			
EA			
EA	Mini Blind - 17.5" x 42" Drop (AA5, AA6)		
EA	Mini Blind - 17.5" x 42" Drop (AA7)		
EA		1990 WF426RT INC	<b>FY</b>
EA	Valance Asm. w/insert - 29.5" (AA5)		
EA			
EA		Floor Plan	D-15 - D-16
	Mini Blind - 27" x 18.5" Drop (AA5, AA6)	Accessories Group	D-17 - D-20
EA	Mini Blind - 27" x 18.5" Drop (AA7)	Bath Group	D-21 - D-22
EA		Bedroom Group	D-23 - E-02
EA	Curtain Asm Front Wraperound - 23" x 64" (Driver)	Chassis Group	E-03 · E-07
EA		Curtain, Cushion & Pad Group	E-08 - E-16
EA		Dinette Group	E-17 - E-18
EA		Driver's Compartment Group	E-19 E-20
EA		Electrical Group	E-21 E-23
E		Exterior Body Group	E-24 - F-04
E/		Galley Group	F-05 - F-08
E/	V Tieback/Tiedown - 20" - Clear Plastic	Heating & Air Conditioning Group	F-10 - F-11
		tubering Finish Ocean	E 13 E 14



Part Number 029130-01-000

029155-01-000

029156-01-000 029092-01-000

029093-01-000



U/M	Description
EA	Socket - Snap Fastener
EA	Cap - Snap - 156* Dia. x
	Socket - Snap Fastener
EA	Stud - Nickel Finish

2

Key


2

3

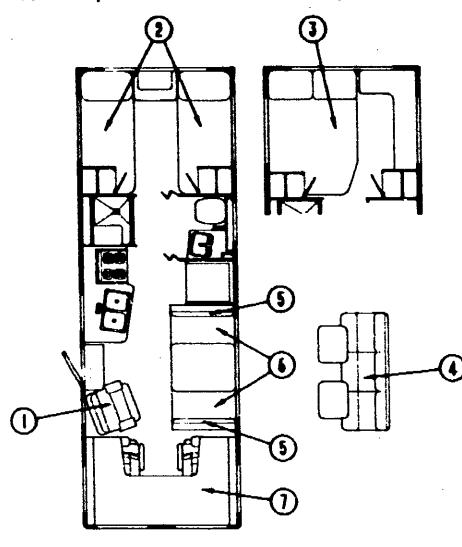
5

EA Eyelet - Nickel Finish

## 1990 WINNEBAGO **TS**



F-10 - F-11 F-12 - F-14 F-15 - F-20 F-21 F-22 Heating & Air Conditioning Ge Interior Finish Group Labels Group LP Group Lounge Group Sealants & Fasteners Group F-23 - G-01 G-02 - G-03 G-04 - G-18 Water & Sewage Group Window, Vent & Exterior Door Group



#### SWIVEL CHAIR

Part Number	Ų/M	Description
085059-02-AA5	EA	Chair Ásm Celebrity
085059-02-AA6	EA	Chair Asm Celebrity
085059-03-AA7	EA	Chair Asm Celebrity
M85059-02-AA5	EA	Cover Asm Swivel Chair
M85059-02-AA6	ËA	Cover Asm Swivel Chair
M05059-03-AA7	EA	Cover Asm Swivel Chair
085187-02-AA5	EA	Skirt Asm.
085187-02-AA6	EA	Skirt Asm.
085187-03-A99	EA	Skirt Asm.
066245-03-000	EA	Plate - Non-Titt - Swivel w/Lock
066245-01-000	EA	Base w/Logs - Chair
066245-06-000	EA	Extension - 7"
090354-01-000	ËA	Frame - Swivel Chair - Steel
095008-01-000	YD	Fabric - Swivel Chair (AA5)
096008-02-000	YD	Fabric - Swivel Chair (AA6)
096008-25-000	YD	Fabric - Swivel Chair (AA7)
	085059-02-AA5 085059-02-AA6 085059-02-AA6 085059-02-AA5 M85059-02-AA5 M85059-02-AA5 M85059-02-AA6 M85059-02-AA6 085187-02-AA6 085187-02-AA6 085187-02-AA6 085187-02-AA6 085187-03-A99 088245-03-000 088245-03-000 088245-06-000 0980245-06-000 0980245-06-000 0980245-000	085059-02-AA5 EA 085059-02-AA6 EA 085059-02-AA6 EA 085059-02-AA5 EA M85059-02-AA5 EA M85059-02-AA5 EA M85059-02-AA6 EA 085187-02-AA6 EA 085245-03-000 EA 088245-01-000 EA 0980245-01-000 EA 098008-01-000 YD

## CURTAIN, CUSHION & PAD GROUP (CONTINUED)

#### TWIN BED & MATTREES

Part Number	U/M	Description
	EA	Hattrees - Innerspring - 32" x 74
		Bedspread - Twin Bed - Passeng
		Bedepreed - Twin Bed - Passeng
	— ·	Bedapread - Twin Bed - Passeng
		Bedepreed - Twin Bed - Driver (A
092371-11-AB7	EA	Bedepreed - Twin Bed - Driver (A
092371-09-AB8	EA	Bedepreed - Twin Bed - Driver (A
081997-04-AB6	EA	Pillow Sham (AA5)
	EA	Pillow Sham (AA5)
		Pillow Sham (AA7)
	YD	Fabric - Bedapreed (AA5)
	YD	Fabric - Bedepreed (AA6)
086273-39-000	YD	Fabric - Bedepreed (AA7)
		DOUBLE BED & MATTRESS (OF
Part Number	U/M	Description
		Mattress - Innerspring - 53" x 7
		Bedspread - Double Bed (AA5)
		Bedspread - Double Bed (AA6)
	_	
092371-00-A68	EA	Bedspread - Double Bed (AA7)
	081997-04-AB6 081997-04-AB7 081997-05-AB8 088273-45-000 088273-46-000	098176-01-000         EA           092371-10-AB6         EA           092371-10-AB7         EA           092371-10-AB7         EA           092371-10-AB7         EA           092371-11-AB6         EA           092371-11-AB7         EA           092371-11-AB7         EA           092371-09-AB8         EA           081997-04-AB7         EA           081997-04-AB7         EA           081997-05-AB8         EA           081997-05-AB8         EA           080273-45-000         YD           080273-46-000         YD           080273-39-000         YD           096176-06-000         EA           092371-05-AB6         EA           092371-05-AB7         EA

EA

EA

EA

YD

YD

YD

U/M

EA

EA

EA

EA

EA

EA

EA

EA

Pillow Sham (AA5)

Pillow Sham (AA6)

Pillow Sham (AA7)

Description

Fabric - Bedspread (AA5)

Fabric - Bedepreed (AA6)

Fabric - Bedepread (AA7)

Bed Asm. w/o Back Cushions (AA5)

	· · ·
085357-04-AB3	EA
M85357-01-AB6	EA
M85357-01-AB7	EA
M85357-04-AB3	EA
079349-01-X75	YD
079349-01-Y22	YD
079349-01-AA9	YD
085060-10-AB1	EA
085060-10-AB2	EA
085080-05-AB8	EA
079386-01-000	ĒA
079386-02-000	EA
096008-01-000	YD
096008-02-000	YD
096008-17-000	YD

081997-04-AB6

061997-04-AB7

081997-05-AB8

088273-45-000

066273-46-000

088273-39-000

Part Number

089007-04-AB1

089007-04-AB2

089007-04-AB3

M89007-04-AB1

M89007-04-AB2

M89007-04-AB3

085357-01-AB6

085357-01-AB7

Key

4

4

4

Iger (AA5) Iger (AA6) Iger (AA7) (AA5) (AA6) (AA7)

## **1990 WINNEBAGO** TABLE OF CONTENTS

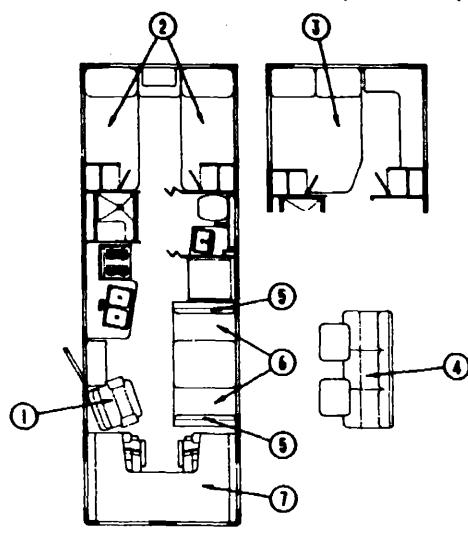
INTRODUCTION	A-01 - A-02
ABBREVIATIONS	A-03
ALPHABETICALIGROUP REFERENCE	A-04 - A-06
WF424RC	A-07 - D-14
WF426RT	D-15 - G-18
WF427RT	G-19 - K-01

#### OPTION L44)

75"

#### CONTINENTAL BED (OPTION L638)

Bed Asm. w/o Back Cushions (AA6)	Floor Plan	D-15 - D-16
Bed Asm. w/o Back Cushions (AA7)	Accessories Group	D-17 - D-20
Cover Asm Bed (AA5)	Bath Group	D-21 - D-22
Cover Asm Bed (AA6)	Bedroom Group	D-23 - E-02
Cover Asm Bed (AA7)	Chassis Group	E-03 - E-07
Cushion - Backrest (3 per unit) (AA5)	Curtain, Cushion & Pad Group	E-08 - E-16
Cushion - Backrest (3 per unit) (AA6)	Dinette Group	E-17 - E-18
Cushion - Backreet (3 per unit) (AA7)	Driver's Compartment Group	E-19 - E-20
Cover Asm Backrest Cushion (AA5)	Electrical Group	E-21 - E-23
Cover Asm Backrest Cushion (AA6)	Exterior Body Group	E-24 - F-04
Cover Asm Backrest Cushion (AA7)	Galley Group	F-05 - F-09
Welting Asm Accent Fabric (AA5)	Heating & Air Conditioning Group	F-10 - F-11
Welting Asm Accent Fabric (AA6)	Interior Finish Group	F-12 - F-14
Welting Asm Accent Fabric (AA7)	Labels Group	F-15 - F-20
Throw Pillow (AA5)	LP Group	7-21
Throw Pillow (AA6)	Lounge Group	F-22
Throw Pillow (AA7)	Sealants & Fasteners Group	F-23 - G-01
Frame Asm Continental Bod	Water & Sewage Group	G-02 - G-03
Hardware Kit - Continental Bed	Window, Vent & Exterior Door Group	G-04 - G-18
Fabric - Continental Bed (AA5)	• • • • • • • • • • •	-
Fabric - Continental Bed (AA6)		
Fabric - Continental Bed (AA7)		



#### DINETTE CUSHION

Key	Part Number		Description
5	088927-49-AB6	EA	
5	088927-49-AB7	EA	
5	000927-58-AB3	EA	
	M00027-49-AD6	EA	Cover Asm Dinette Eack Cushion (AA5)
	M00927-49-AB7		Cover Asm Dinette Back Cushion (AA6)
	M00927-58-AB3	EA	Cover Asm Dinette Back Cushion (AA7)
•5	088927-63-AB6	EA	
•5		EA	
`5		EA	Cushion Asm Dinette Back - 15" x 38" x 5" (AA7)
•	M88927-63-AB6	EA	Cover Asm Dinette Back Cushion (AA5)
•	M09827-63-AB7	EA	Cover Asm Dinette Back Cushion (AA6)
٠	MBBB27-58-AB3	EA	Cover Asm Dinette Back Cushion (AA7)
6		EA	Cushion Asm Dinette Seat - 22" x 38" x 5" (AA5)
6	088827-40-AB7	EA	Cushion Asm Dinetle Seat - 22" x 38" x 5" (AA6)
ĉ	000927-59-AB3		Cushion Asm Dinette Seat - 22" x 38" x 5" (AA7)
	M00027-40-AB6	EA	Cover Asm Dinette Seat Cushion (AA5)
	M00027-40-AB7		Cover Asm Dinette Seat Cushion (AA6)
	M00027-50-AB3		Cover Asm Dinette Seet Cushion (AA7)
	000008-01-000	YD	
	000-50-00000		Fabric - Dinette Cushions (AA6)
	098008-17-000	_	Fabric - Dinatte Cushions (AA7)
_	079080-08-000		Vinyl - Orl White
•	These parts are u	ned fro	m 11/27/89 on.

## CURTAIN, CUSHION & PAD GROUP (CONTINUED)

#### FRONT BUNK

Part Number	U/M	Description
073910-07-AAS	EA	Cushion Asm Front Bunk - 22" ;
073310-07-AA6	EA	Cushion Asrn Front Bunk - 22" ;
073310-07-AA7	EA	Cushion Asm Front Bunk - 22"
M73310-07-AA5	EA	Cover Asm Front Bunk Cushion
M73310-07-AAB	EA	Cover Asm Front Bunk Cushion
M73310-07-AA7	EA	Cover Aam Front Bunk Cushion
096008-01-000	YD	Fabric - Front Bunk Cushion (AA5
098008-02-000	YD	Fabric - Front Bunk Cushion (AA6
096008-17-000	YD	Fabric - Front Bunk Cushion (AA7
		TINKS & PADS
Part Number	WM	Description
070578-06-T03	ĒA	Button Asm #30 - Vinyl - Beige
070578-05-805	EA	Button Asm #30 - Vinyl - Off Wi
070578-01-Y70	EA	Button Asm Screw Type - #30 (
070578-01-AB7	EA	Button Asm Screw Type - #30 (
070578-01-444	EA	Button Aam Screw Type - #30 (
089885-16-AA3	EA	Motor Cover w/Pocket (AAS, AA6)
089885-16-AA4	EA	Motor Cover w/Pocket (AA7)
098432-01-AB1	EA	Pad Asm Seet Edge - Dinette -
098432-01-AB2	EA	Pad Asm, - Seat Edge - Dinette -
096432-01-AB3	EA	Pad Asm Seat Edge - Dinette -
098432-02-AB1	EA	Pad Asm Seat Edge - Dinette -
098432-02-AB2	EA	Pad Asm Seat Edge - Dinette -
098432-02-AB3	EA	Pad Asm, - Seat Edge - Dinette -
098433-01-AB1	EA	Pad Asm Seet Base Edge - Din
093433-01-AB2	EA	Pad Asm Seat Base Edge - Dir
098433-01-AB3	EA	Pad Asm Seet Base Edge - Dir
098454-01-AB1	EA	Pad Asm Back Rest - Dinette (/
098454-01-AB2	EA	Pad Asm Back Rest - Dinette (
098454-01-AB3	EA	Pad Asm, - Back Rest - Dinatte (
079349-01-X75	YD	Welting Asm Accent - Fabric (C
079349-01-Y22	YD	Welting Asm Accent - Fabric (C
079349-01-AA9	YD	Welting Asm Accent - Fabric (C
		-

### FABRIC & FLOOR COVERING

Key	Part Number	U/M	Description
•	096006-01-000	YD	Fabric - Upholstery - Patterned V
	096006-02-000	YD	Fabric - Upholstery - Patterned V
	098008-17-000	YD	Fabric - Upholstery - Patterned V
	086274-33-000	YD	Fabric - Upholatery - Accent (AAS
	088274-80-000	YD	Fabric - Upholstery - Accent (AA
	096008-25-000	YD	Fabric - Upholatery - Accent (AA7
	088273-45-000	YD	Fabric - Bedepreed - Plain (AAS)
	088273-46-000		
		YD	Fabric - Bedspread - Plain (AA6)
	008273-39-000	YD	Fabric - Bedepreed - Patterned (
	006273-42-000	YD	Fabric - Bedroom Curtain Draper
	072333-74-000	· YD	Fabric - Bedroom Curtain Draper
	081926-01-000	YD	Backing - Quilting - White
	087272-01-000	YD	Lining - Drapery - 48" tvory
	079680-01-000	YD	Vinyl - Expand - Buckskin (End
	079680-09-000	YD	Vinyl - Off White
	047034-02-000	SF	Plastic - Carpet Runner - 4' Wide
	096060-06-000	ŠY	Carpet - Tumbieweed (AAS)
-	098060-12-000	ŠY	Carpet - Turnbleweed (AA5)
		-	
•	072860-89-000	SY	Carpet - Blue Bonnet (AA6)
•	096060-13-000	SY	Carpet - Blue Bonnet (AA6)
	072960-69-000	SY	Carpel - Rose Mist (AA7)
•	These cede were	summer for	

Key

Key

7

7

7

These parts were used from 1/6/90 on.

E-13

x 31" x 76" x 4" x 31" x 78" x 4" x 31" x 76" x 4"

n

#### fhite .

(AA5) (AA6) (AA7)

- Rear (AA5) - Rear (AA5) - Rear (AA7) - Front (AA5) - Front (AA5) - Front (AA7) Instite (AA5) (2 required) inatte (AAS) (2 required) inatte (AAB) (2 required) inatte (AAB) (2 required) (AAS) (2 required) (AAR) (2 required) (AAR) (2 required) (Continental Bed) (AAS) (Continental Bed) (AAS)

Velour (AA5) Velour (AA5) Velour (AA7) 5) 6) ١Ŋ. (AA7) ery - Plain (AA5, AA6) ery - Plain (AA7)

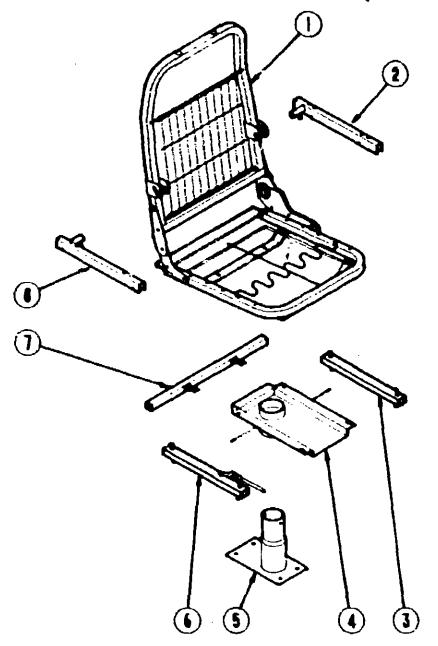
d Cape)

de - Clear Poly

## 1990 WINNEBAGO TABLE OF CONTENTS

INTRODUCTION	A-01 - A-02
ABBREVIATIONS	A-03
ALPHABETICALIGROUP REFERENCE	A-04 - A-05
WF424RC	A-07 - D-14
WF426RT	D-15 - G-18
WF427RT	G-19 - K-01

Floor Plan	D-15 - D-16
Accessories Group	D-17 - D-20
Bath Group	D-21 - D-22
Bedroom Group	D-23 - E-02
Chasels Group	E-03 - E-07
Curtain, Cushion & Pad Group	E-08 - E-16
Dinette Group	E-17 - E-18
Driver's Compartment Group	E-19 - E-20
Electrical Group	E-21 - E-23
Exterior Body Group	E-24 - F-04
Galley Group	F-05 - F-09
Heating & Air Conditioning Group	F-10 - F-11
Interior Finish Group	F-12 - F-14
Labels Group	F-15 - F-20
LP Group	F-21
Lounge Group	F-22
Sectionts & Fasteners Group	F-23 - G-01
Water & Sewage Group	G-02 - G-03
Window, Vent & Exterior Door Group	G-34 - G-18



### BUCKET SEAT HARDWARE

r	Part Number	U/M	Description
	M80905-01-000	EA	Frame Asm Bucket Seat
2	081285-02-000	EA	Frame - Armrest - Left
	069246-02-000	EA	Adjuster Asm Seat w/o lock
L.	069585-27-000	EA	Top Plate - Non-Powered Seat
6	069585-02-000	EA	Sub Plate - Base - Bucket Seat - 12" x 13"
;	069246-01-000	EA	Adjuster Asm Seat w/Lock
1	069585-29-000	EA	Seat Beit Bar - 20"
)	081268-01-000	EA	Frame - Armrest - Right
	000730-02-000		Recliner - Seat Back - Left Hand
	080730-03-700	EA	Handle Kit - Recliner
	080730-04-000	EA	Screw - Recliner Handle
	080730-05-000	EA	Sheild - Recliner
	039368-04-000	EA	Frame - Cable - Remote - Servel
	097663-01-000	EA	
	081361-01-630	EA	Rod - Arminest - Metal

Key

## CURTAIN, CUSHION & PAD GROUP (CONTINUED)

## NOYALE BUCKET SEAT

Key	Part Number	UVM	Description
	093450-06-AA5	EA	Seet Asm Bucket - Driver
	083450-06-AA6	EA	Seat Asm Bucket - Driver
	093450-08-AA7	EA	Seat Asm Bucket - Driver
•	093450-11-AA5	EA	Seat Asm Bucket - Driver
. •	093450-11-AA6	EA	Seat Asm Bucket - Driver
•	093450-13-AA7	EA	Seat Asm Bucket - Driver
	093450-07-AA5	EA	Seat Aam Buckat - Passenger
	093450-07-AA6	EA	Seat Ann Bucket - Passenger
	093450-09-AA7	EA	Seat Asm Bucket - Passenger
. •	093450-12-AA5	EA	Seat Asm Bucket - Passenger
•	093450-12-AA6	EA	Seat Asm Bucket - Passenger
•	093450-14-AA7	EA	Seat Aam Bucket - Passenger
	M03445-01-AA5	EA	Cover Alm Bucket Seel - Botton
	M03445-01-A46	EA	Cover Asm Bucket Seat - Botton
	M30445-03-AA7	EA	Cover Asm Bucket Seet - Botton
•	M03445-30-AA5	EA	Cover Asm Bucket Seat - Botton
-	M03445-30-AA6	EA	Cover Asm Bucket Seat - Botton
•	M03445-32-AA7	EA	Cover Asm Bucket Seat - Botton
	M03445-02-AA5	EA	Cover Asm Bucket Seet - Back
	M03445-02-AA6	EA	Cover Asm Bucket Seet - Back
	M03445-04-AA7	EA	Cover Asm Bucket Seat - Back
•	M03445-31-AA5	EA	Cover Aam Bucket Seet - Back
•	M03445-31-AA6	EA	Cover Asm Bucket Seat - Back
•	M03445-33-AA7	ÉA	Cover Asm Bucket Seat - Back
	000243-32-Y30	EA	Annrest Asm Right (AA5)
	080243-32-AA6	EA	Armrest Asm Right (AA6;
	080243-32-AA9	EA	Armrest Asm Right (AA7)
	MB0243-32-Y30	EA	Cover Asm Right Annrest (AA5)
	M80243-32-AA6	EA	Cover Asm Right Armrest (AA6)
	M80243-32-AA9	EA	Cover Asm Right Annual (AA7)
	080243-33-Y30	EA	Armrest Asm Left (AA5)
	080243-33-AA5	EA	Armreet Asm. ~ Left (AA6)
	000243-33-AA9	EA	Ammest Asm Left (AA7)
	M80243-33-Y30	EA	Cover Asm Left Armrest (AA5)
	M80243-33-AA6	EA	Cover Asm Left Armreet (AA6)
	M80243-33-AA9	EA	Cover Asm Left Armreet (AA7)
	085268-01-Y24	EA	Headrest Asm. (AA5) (Option L04)
	085268-01-AA6	EA	Headrest Asm. (AA6) (Option L04)
	085268-01-AA9	EA	Headrest Asm. (AA7) (Option L04
	M85268-01-Y24	EA	Cover Asm Headrest (Option L0
	M85268-01-AA5	EA	Cover Asm Headnest (Option LD
	M85268-01-AA9	EA	Cover Asm Headrest (Option LD
	079349-04-X75	YD YD	Weiting Asm Headnest (Option I
	079349-04-666	YD YD	Welting Asm Headrest (Option I
	079349-04-AA9	YD EA	Welting Asm Headrest (Option I
	061172-01-000	EA	Trim - Headreet - Black - Plastic Grommet - Headreet
	091313-01-000 088274-33-000	EA YD	
	088274-80-000	YD	
	096008-25-000	YD	
		사이머니 전()	

## 1990 WINNEBAGO TABLE OF CONTENTS

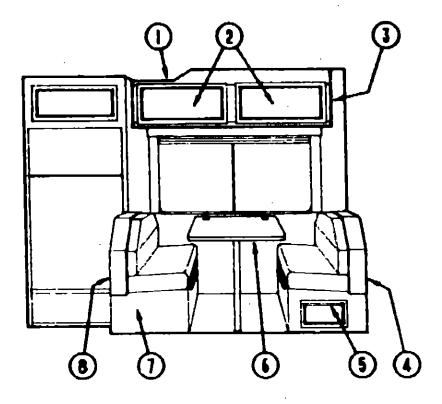
INTRODUCTION	A-01 - A-02
ABBREVIATIONS	A-03
ALPHABETICAL/GROUP REFERENCE	A-04 - A-08
WF424FIC	A-07 D-14
WF420FIT	D-15 - G-18
WF427RT	G-19 - K-01

m m

14E) 14E) 14E) 104E) 104E) 104E) 104E) 104E) 104E) 104E)

Floor Plan	D-15 - D-16
Accessories Group	D-17 - D-20
Bath Group	D-21 - D-22
Bedroom Group	D-21 - E-02
Cheesis Group	E-03 - E-07
Curtain, Cushion & Pad Group	E-08 - E-16
Dinette Group	E-17 - E-18
Driver's Compartment Group	E-19 - E-20
Electrical Group	E-21 - E-23
Exterior Body Group	E-24 - F-04
Galley Group	F-05 - F-09
Heating & Air Conditioning Group	F-10 - F-11
Interior Finish Group	F-12 - F-14
Labels Group	F-15 - F-20
LP Group	F-21
Lounge Group	F-22
Sealants & Fasteners Group	F-23 - G-01
Water & Sewage Group	G-02 - G-03
Window, Vent & Exterior Door Group	G-04 - G-18
•	

## **DINETTE GROUP**



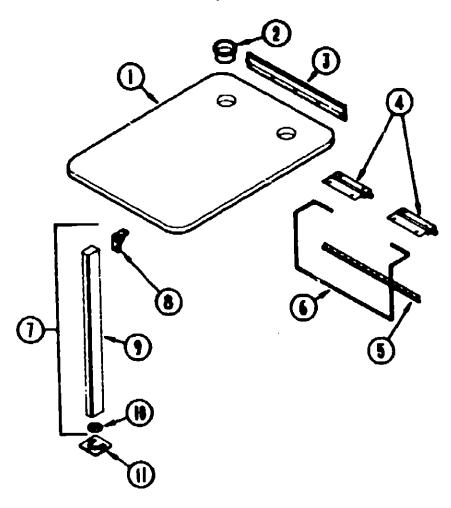
#### DINETTE CABINETRY & HARDWARE

Key	Part Number	UM	Description
1	M83929-03-AA5	EA	Cabinet Asm Dinette Overhead - w/o Doors or Hardware
2	M88304-84-AB6	EA	Door Asm Dinette Overhead - w/o Doors or Hardware
3	081280-21-W24	EA	Pad Asm End Cap - Dinette Overhead - Vinyl
4	M04064-01-AB1	EA	Cabinet Asm Dinette Back
5	M68304-21-AB6	EA	Door Asm Dinette Seat - w/o Door or Hardware
-	M04065-01-AB1	EA	Cabinet Asm Dinette Seat - w/o Door or Hardware
'6	M03475-02-AA5	EA	Table Asm Dinette - w/o Hardware (AAS, AA6)
'6	M03475-02-AA7	EA	Table Asm Dinette - w/o Hardware (AA7)
	081733-01-AB6	EA	Cabinet Asm Pipe Cover (AA5)
	001733-01-AB7	EA	Cabinet Asm Pipe Cover (AA6)
	081733-01-X10	EA	Cabinet Asm Pipe Cover (AA7)
7	M04065-02-AB1	EA	Cabinet Asm Dinette Seat - w/o Door or Hardware
8	M04064-02-AB1	EA	Cabinet Asm Dinette Back
	074493-02-000	EA	Support - Sprung Door Asm Overhead Cabinet
	081295-01-U01	EA	Support - Bed - Dinette - 1.5" x 28" - Wood (Seat Base)
•	See the following	page t	or the breakdown of this item.
			CONTINENTAL BED

Kay	Part Number	U/M	Description
-	089007-04-AB1		Bed Asm Sofa Seat w/o Cushions (AA5)
•	089007-04-AB2	EA	Eed Asm Sofa Seat w/o Cushions (AA6)
•	089007-04-AB3	EA	Bed Asm Sola Seat w/o Cushions (AA7)
	081295-01-X11	EA	Table Asm Pedestal
	077968-01-000	EA	Retainer - Nylon5" x 1.6" (For Bungie Cord)
	076840-01-000	EA	Bungie Cord - 24"
	062046-01-000	EA	Clip - Leg - Pedestal Table - 1.7" x 2.2"
	041194-01-000	EA	Base - Flush Mount - Table - Floor
	009040-03-000	EA	Base - Table - Raised - Table Mounted
	003040-06-000		Leg - Table - Pedestal - 27.5" x 2.25" OD - Tan

\* See Curtain, Cushion & Paci Group for breakdown of this item.

## DINETTE GROUP (CONTINUED)



#### DINETTE TABLE & HARDWARE

(ev	Pert Number	U/M	Description
1	M03475-02-AA5	EA	Table Asm Dinette - w/o Hardwar
1	M03475-02-AA7	EA	Table Asm Dinette - w/o Hardwar
2	064781-05-000	EA	Cup Holder - 3.47" OD x 2.75" ID :
3	053200-05-000	EA	Bracket - Upper Wall Mount - 23.5"
4	088410-01-000	EA	Bracket - Table Mount - Beige
5	024281-07-000	EA	Bracket - Lower Wall Mount - Table
6	024275-05-000	EA	Rod - Table Lift - 8" x 23.5" - Beig
7	092708-01-Y15	EA	Leg - Table w/Catch & Bracket - 27
Â	093550-01-000	EA	Bracket Hings - Mounts To Leg & 1
9	092707-01-01A	ĒA	Nolding - Wouden Table Leg - 27"
10		EA	Catch - Leg Mounted - Round - 1.4
11	049493-08-000	EA	Catch - Table Leg - Mounts on Flo

Kev

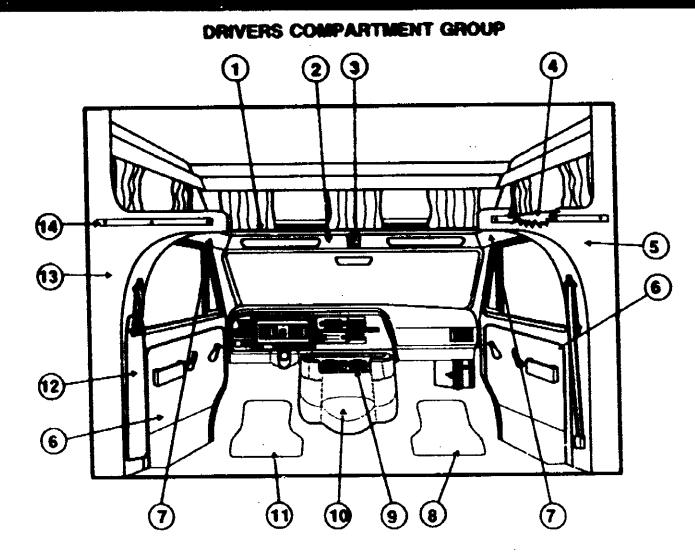


## 1990 WINNEBAGO TABLE OF CONTENTS

INTRODUCTION	A-01 - A-02
ABBREVIATIONS	A-03
ALPHABETICAL/GROUP REFERENCE	A-04 - A-06
WF424RC	A-07 · D-14
WF426RT	D-15 · G-18
WF427RT	G-19 - K-01

are (AA5, AA6) are (AA7) ) x 1.5" - Beige 5" - Beige ie Lift - 22.12" - Tan 90 nge 27" - Wood - Regal Oak 1. Table Top - 1.7" x 2.6" 7" - Regal Oak 1.4" Dia. - Beige 1.0or - Tan

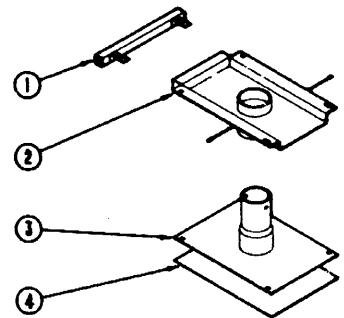
Floor Plan	D-15 - D-16
Accessories Group	D-17 - D-20
Bath Group	D-21 - D-22
Bedroom Group	D-23 - E-02
Chassis Group	E-03 - E-07
Curtain, Cushion & Pad Group	E-08 - E-16
Dinatle Group	E-17 - E-18
Driver's Compariment Group	E-19 - E-20
Electrical Group	E-21 - E-23
Exterior Body Group	E-24 - F-04
Galley Group	F-05 - F-09
Heating & Air Conditioning Group	F-10 - F-11
Interior Finish Group	F-12 - F-14
Labels Group	F-15 · F-20
LP Group	F-21
Lounge Group	F-22
Seclants & Fasteners Group	F-23 - G-0*
Water & Sevege Group	G-02 - G-03
Window, Vent & Exterior Door Group	G-04 - G-18



### MISCELLANEOUS DRIVERS COMPARTMENT COMPONENTS

Key	Part Number	UVNE	Description
1	092068-02-AA5	EA	Sleeperboard Asm.
	079800-03-000	ËA	Trim - Front Sleepboard - Metal - Off White
	080742-02-000		Trim - Vinyl - Metal Trim Insert - Beige
	080742-03-000	FT	Trim - Vinyl - Metal Trim Insert - Off White
2	091831-01-X08	EA	Headliner Asm. w/Vinyl - Front - Beige
2	091831-01-805	EA	
3	M01298-01-000	EA	
3	M01298-04-000	EA	Console Overhead w/Holes - Plastic - Off White
4	067012-01-AA5	EA	Headboard - Bunk
5	092037-01-X81	EA	
5	092037-01-AA5	EA	Wingwall Asm Inner - Off White
•6	Note	EA	
7	091825-02-X81	EA	
7	091825-02-AA5	EA	Headliner Asm. w/Viny! - Side - Off White
8	083219-01-000	EA	
9	099857-01-AA5	EA	
	046886-03-000	EA	Ashtray - Chrome
10	069885-16-AA3	EA	Motor Cover w/Pocket (AA5,AA6)
10	069885-16-AA4	_	• •
11	083219-02-000	EA	Floor Mat - Driver
12	091871-01-000	EA EA	Seat Beit Cover - Beige
12	001871-05-000	EA	
13	092037-02-X81	EA	
13	082037-02-AA5	EA	
- 14	082089-03-Y05	EA	
	082071-07-U01	EA	
	082071-07-AA3	EA	
	082081-03-U01	EA	
	083081-04-001	EA	
•	NOTE: These pe	its are	supplied by your Ford Deeler.

## DRIVER'S COMPARTMENT GROUP (CONTINUED)



### BUCKET SEAT PEDESTAL

Key	Part Number	U/M	Description
	069585-29-000	EA	Bar - Seat Belt - 20"
2	069585-27-000	EA	Plate - Top - Pedestal Asm.
_	069585-03-000		Plate - Sub - Pedestal Asm.
	069585-02-000	EA	Plate - Base - Pedestal Asm Bu
•	069246-01-000		Adjuster Asm Seat - w/Lock
	089246-02-000	EA	Adjuster Asm Seet - w/o Lock
	080730-02-000		Recliner Drive - Driver



## 1990 WINNEBAGO TABLE OF CONTENTS

INTRODUCTION	A-01 - A-02
ABBREVIATIONS	A-03
ALPHABETICAL/GROUP REFERENCE	A-04 - A-06
WF424RC	A-07 - D-14
WF426FIT	D-15 - G-18
WF427RT	G-19 - K-01

Bucket Seet

Floor Plan	D-15 - D-16
Accessories Group	D-17 - D-20
Bath Group	D-21 - D-22
Bedroom Group	D-23 - E-02
Chaesis Group	E-03 - E-07
Curtain, Cushion & Pad Group	E-08 - E-16
Dinette Group	E-17 - E-18
Driver's Compartment Group	E-19 - E-20
Electrical Group	E-21 - E-73
Exterior Body Group	E-24 - F-04
Galley Group	F-05 - F-09
Heating & Air Conditioning Group	F-10 - F-11
Interior Finish Group	F-12 - F-14
Labels Group	F-15 - F-20
LP Group	F-21
Lounge Group	F-22
Sealants & Fasteners Group	F-23 - G-01
Water & Sewage Group	G-02 - G-03
Window, Vent & Exterior Door Group	G-04 - G-18

### ELECTRICAL GROUP

## **MISCELLANEOUS ELECTRICAL COMPONENTS**

#### U/M Description EA Solenoid - Dual Battery - Pielay EA Control Center - 32 Amp. Part Number 098188-01-000 083208-01-000

Key

EX Load Center - 240 Volt - 125 Amp. 094809-01-000

#### FUSES & CIRCUIT BREAKERS

Key	Part Humber	UM	Description
	008235-01-000	EA	Fuse - 15 Amp 12 Volt
	062901-05-000	ĒA	Fuse - 15 Amp Automotive
	008211-01-000	EA	Circuit Breaker - 5 Amp 12 Volt
	033573-02-000	EA	Circuit Breaker - 15 Amp 12 Volt - w/Mount
	008268-01-000	EA	Circuit Breaker - 30 Amp 12 Volt - w/Mount
	083209-05-000	EA	Circuit Breaker - 20 Amp 120 Volt
	083209-04-000	EA	Circuit Breaker - 30 Amp 120 Volt
	083209-02-000	EA	Circuit Breeker - 15/15 Amp 120 Volt
	083209-03-000	EA	Circuit Breaker - 15/20 Amp 120 Volt
	083209-07-000	EA	Circuit Breaker - 20/20 Amp 120 Volt
	094810-01-000	EA	Circuit Breaker - Double - 30 Amp.
	094811-01-000	EA	Circuit Breaker - Double - 20 Amp.
	063209-06-000	EA	Circuit Breaker Blank
	050283-02-000	EA	Buss Bar - Circuit Breaker
	100341-01-000	EA	Fuse Holder - In Line Type

#### INTERIOR LIGHT

#### Part Number **U/M Description** Key EA Light - Fluorescent - 12V 078424-02-000 Bulb - Fluorescent Light 078424-02-700 EA Lens - Fluorescent Light 078424-02-701 EA EA Light - Surface Mount - 12 Volt 096280-01-000 Bulb - 12 Volt - 6 Watt 086280-01-700 EA EA Lamp - Table - Brass w/Wood 082686-01-000 Shade - Table Lamp - Parchment 062686-07-000 ËA Washer - Mounting - Lamp 063978-01-000 EA

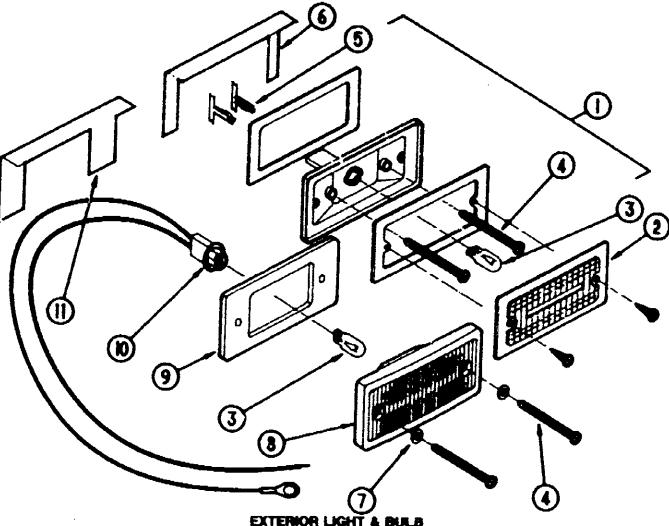
082169-01-000	EA	Light - Make-Up - 3 Bulb
077026-01-000	EA	Lens - Courtasy Light - Clear
098024-01-01A	EA	Dome Light - 1-Bulb - Ivory
098024-03-01A	EA	Dome Light - 2-Bulb - Ivory
008218-01-003	ĒA	
098024-01-700	EA	Lens - Dome Light
087694-01-000		Light - Wardrobe
087694-01-700	FA	Buib - GE - 561
		w accombing are servicable parts for that a

servicable parts for that assembly. indenied below assemblies an

#### BULES

Kuy	Part Number	U/M	Description
•	036195-01-000	EA	Bulb - 194 (Cab Marker Light)
	008215-01-000	EA	Bulb - 1003 (Perch Light)
	008218-01-000	EA	Bulb - 1141 (Dome Light)
	037935-01-000	EA	Bulb - 1157 (Tail Lamp)
	091937-03-000	EA	Bulb - Fluorescent Light - 12 Volt
	085260-01-700	EA	Bulb - 12 Voli - 6 Watt (Surface Light)
	087694-01-700	EA	Bulb - 561 (Wardrobe)





		EXIEMUN LANI & DUL
Part Number	U/M	Description
081250-02-000	EA	Light - Rear Clearance - Red (Len
081250-02-700	EA	Lens - Clearance Light - Red
036196-01-000	EA	Bulb - 12V - #19427 Amp Ba
000G39-08-24B	EA	Screw - Self Driving
079378-01-000	EA	Terminal - Wedge Base - 18 AWG
081437-01-000	EA	Bracket - Clearance Light
102540-01-000	EA	Seal - Screw - Clearance Light
102520-02-000	EA	Light - Clearance - w/o Socket Co
102541-01-000	EA	Gasket - Clearance Light
075458-03-000	EA	Socket Asm Cab Marker
102582-01-000	EA	Bracket - Light - Clearance
075459-04-0(°)	EA	Taillight - Red - Black Base (Tail/
075459-05-000	EA	Taillight - Amber - Black Base (Ti
075459-06-000	EA	Tailight - Red w/Backup - Black
037935-01-000	EA	Buib - 12 Volt - #1157 (Tail Lar
073844-01-000	EA	Lamp Asm License
079709-01-000	EA	Wire Asm License Plate Ligh
042405-03-000	ËA	Base - Clearance/Sidemarker Lig
042405-02-000	ËA	Lons - Clearance/Sidemarker Lig
042405-01-000	EA	Lens - Clearance/Sidemarker Lig
008213-01-000	EA	Bulb - 12 Voll - #5724 Amp.
091983-01-000	EA	Gasket - Clearance/Sidemarke
079378-01-000	EA	Terminal - Wedge Base - 18 A
000089-01-000	EA	Light - Porch - Recessed
008089-01-700	EA	Lens - Porch Light - Recessed
091981-01-000	EA	Gasket - Porch Light
C97917-01-01A	EA	Light - Porch - Recessed - Off W
		I among the standard the second standard the second standard standar

Key

2 0

3

5

**Q** 10

11

0 6

097317-01-700

008215-01-000

\* These parts were used from 4/10/90 on. NOTE: heres indented below assemblies are serviceable parts for that assembly.

## 1990 WINNEBAGO TABLE OF CONTENTS

INTRODUCTION	A-01 - A-02
ABBREVIATIONS	A-03
ALPHABETICAL/GROUP REFERENCE	A-04 - A-05
WF424RC	A-07 - D-14
WF426FT	D-15 - G-18
WF427RT	G-19 - K-01

#### 1990 WF426RT INDEX

Floor Plan	D-15 - D-16
Accessories Group	D-17 - D-20
Bath Group	D-21 - D-22
Bedroom Group	D-23 - E-02
Chassis Group	E-03 - E-07
Curtain, Cushion & Pad Group	E-08 - E-16
Dinette Group	E-17 - E-18
Driver's Compartment Group	E-19 - E-20
Electrical Group	E-21 - E-23
Exterior Body Group	E-24 - F-04
Galley Group	F-05 - F-09
Heating & Air Conditioning Group	F-10 - F-11
Interior Finish Group	F-12 - F-14
Labels Group	F-15 - F-20
LP Group	F-21
Lounge Group	F-22
Secients & Fasteners Group	F-23 - G-01
Water & Sewage Group	G-02 - G-03
Window, Vent & Exterior Door Group	G-04 - G-18

ns & Base Only)

#### ayonette

G

connection - Red

(Brake) um) Base (Sackup) mp Asm.)

oht wBulb - Plastic - White oht w/Reflex - Amber ht w/Reflex - Red ir Light WG

Nhite EA Lons - Porch Light - Recessed EA Bulb - 12 Volt - #1003 (Parch Lights)

## ELECTRICAL GROUP (CONTINUED)

#### WIRE, SWITCHES & RECEPTACLES

Kau	Part Number		Description
Key	008288-01-000	EA	Bux - Electrical - 3" x 3.5" - Plastic
	006289-01-000	EA	Box - Electrical - 4" x 4" - 1/2 & 3/4 Steel - UL
	093603-01-000	EA	Box - Electrical - 4" x 2 1/8" x 2 1/8"
	058049-01-000	EA	Box - Electrical - 2" x 3" x 2.25" - Steel
	041953-01-000	FT	Conduit - Convolute Slit - 5" ID
	041953-05-000	FT	Conduit - Convolute Slit52" ID
	041953-09-000	FT	Conduit - Convolute Slit50" ID
	058028-01-000	EA	Connector - Pigtail - Clear Nylon
	008314-01-000	EA EA	Connector - Wite Nut - Gray Connector - Wite Nut - Red
	006356-01-000	ĒA	Connector - Plastic - 3/8 AVG
	008355-01-000	EA	Connector - 3/4 Cable Clamping
	079090-01-000	EA	Connactor - Molded - 12/2 Head
	068475-01-000	EA	Connector - Pin
	088475-01-000	EA	Connector - Socket
	031968-01-000	EA	Contact Plug - Brass - Tin Plated
	031967-01-000	EA	Contact - Receptacle
	008054-01-000	EA	Cord - Power - 10-3 30 Amp 25' - UL
	069238-01-000	EA	Cover - Electrical Box - 4" x 4"
	024571-0 <b>3-00</b> 0 064077-02-000	EA EA	Cover Plate - Receptacle - Jumbo - Brown Plastic
	064399-01-000	EA	Cover Plate - Receptacle - CFI - Brown Housing Asm Male and Female
	068473-05-000	EA	Housing Pin - 6 Position (Single Row)
	088473-06-000	EA	Housing Pin - 6 Position (Two Rows of 3)
	088473-08-000	EA	Housing Pin - 4 Position
	097744-01-000	EA	Housing - Trailer Pin - 12"
	097745-01-000	ĒA	Housing - Receptacle - 12"
	063910-01-000	EA	Housing - Relay
	068474-02-000	EA	Housing - Socket - 15 Pasition
	088474-06-000	EA	Housing - Socket - 6 Position
	088474-09-000 088474-10-000	EA EA	Housing - Socket - 3 Position Housing - Socket - 2 Position
	100138-01-000	EA	Module - Daytime Bunning Light
	100159-02-600	ĒA	Daytime Running Lights
	061062-01-000	EA	Plaque - Mounting - Battery/Fuel Switch - 2.4" x 1.4" - Black
	080015-02-000	EA	Receptacle - Flag185
	064076-02-000	EA	,
	075736-02-000	EA	Receptacle/Cover Asm, - Off White (Exterior)
	058708-01-000	EA	Receptacle - Duplex - Brown
	024924-02-000	EA	
	058707-01-000 0677 <del>99</del> -02-000	EA EA	
	098351-03-01A	EA	
	098351-01-01A	EA	
	008195-01-000	EA	
	007942-01-000	EA	
	007949-01-000	EA	
	007955-01-000	EA	
	031965-01-000	EA	
	047443-01-000	EA	
	047443-02-000 035416-04-000	EA EA	
	006348-01-000	EA	
	000331-01-000	EA	
	008326-01-000	EA	
	008328-01-000	EA	Terminal - Ring - 12/10 Wire
	008028-01-000	FT	
	008024-01-000	FT	
	008025-01-000	FT	
	006026-01-000	FT FT	
	008343-01-000	EA	

## EXTERIOR BODY GROUP

#### MISCELLANEOUS EXTERNALLY MOUNTED PARTS

Key	Part Number	UM	Description
•	063558-03-000	EA	Plumbing Seal - Boof Vent - 1.5 - Of
	009125-02-000	EA	Assist Handle - Black
	069175-02-000	EA	Bracket - Mounting - Assist Handle -
	367659-04-000		Fill - City Water - Off White
	081240-03-000		Fill - City Water - Lockable - Oil Whit
	102768-01-000		L'older - Compartment/Entry Door - I

Off White

- "L" Angle wi<del>lioles</del>

înîle • **Me**tal

## 1990 WINNEBAGO TABLE OF CONTENTS

INTRODUCTION	A-01 - A-02
ABBREVIATIONS	A-03
ALPHABETICAL/GROUP REFERENCE	A-04 - A-06
WF424RC	A-07 - D-14
WF426RT	D-15 - G-18
WF427RT	G-19 - K-01

Floor Plan	D-15 - D-16
Accessories Group	D-17 · D-20
Bath Group	D-21 · D-22
Bedroom Group	D-23 - E-02
Chassis Group	E-03 - E-07
Curtain, Cushion & Pad Group	E-08 - E-16
Dinette Group	E-17 - E-18
Driver's Compartment Group	E-19 - E-20
Elactrical Group	E-21 - E-23
Exterior Body Group	E-24 - F-04
Galley Group	F-05 - F-09
Heating & Air Conditioning Group	F-10 - F-11
Interior Finish Group	F-12 F-14
Labels Group	7-15 F-20
LP Group	F-21
Lounge Group	F-22
Sealants & Fasteners Group	F-23 - G-01
Water & Sewage Group	G-02 - C-03
Window, Vent & Exterior Door Group	G-04 - C 18
•	

	EXTERIOR BODY G	ROUP (CONTINUED)	
		DOY PANELS	<b>U/M Description</b>
KeyPart NumberU/MDescription1M99105-01-AA5EARool Asm.1M99105-01-AA6EARool Asm.1M99105-01-AA7EARool Asm.1M99105-01-AA7EARool Asm.076513-15-000EARool Section - Cab Over To First Seam2M99103-01-AA6EASidewall Asm Driver2M99103-01-AA6EASidewall Asm Driver3076802-08-000EATrim - Contour - Upper Front - Driver - Off V076802-07-000EATrim - Contour - Upper Front - Passenger -4M81653-04-X08EAWingwall Asm Inner - w/Gussel & Vinyl Tr5086889-04-000EATrim - Front Radius - Driver - Off White6086279-02-000FTInsert Trim - 9" - Plastic - Off White7085491-02-000EATrim - Transition Panel - Off White803058-01-000EATrim - Transition Panel - Off White9085491-02-000EATrim - Contour - Front - Passenger - Off White10085490-01-000EATrim - Contour - Front - Passenger - Off White11036889-03-000EATrim - Contour - Front - Passenger - Off White12080683-01-W04EAWingwall Asm Driver1308589-03-000EATrim - Contour - Front - Passenger - Off White14036889-03-000EATrim - Contour - Front - Passenger - Off White1508683-01-W04EAWingwall Asm Driver1608683-02-W04<	white Off White im 57.7" - Off White hite Cab Seal - White White	16         002444-04-000           009731-01-000         001030-02-000           086190-55-001         17           17         075189-01-000           075189-02-000         067953-01-006           18         M99104-01-AA5           18         M99104-01-AA6           18         M99104-01-AA6           18         M99104-01-AA6           18         M99104-01-AA5           19         073502-15-000           07739-03-000         07739-04-000           20         077339-03-000           077239-04-000         21           21         081651-01-AA5           21         081651-01-AA7           22         074966-02-000           23         050252-02-000           077941-01-000         033805-08-000           083111-05-000         02365-01-001           007654-90-000         031054-01-011           0076654-90-000         001054-01-011           0070870-05-000         000870-03-060           000870-03-060         083574-01-000	<ul> <li>Dim Description</li> <li>EA Feature Strip - w/o Insert -</li> <li>EA End Cap - Feature Strip</li> <li>EA Insert - Feature Strip - 17'</li> <li>EA U-Channel - Extrusion - 19</li> <li>EA Trim - Wheelwell - Rear Date of the EA Trim - Wheelwell - Rear Date of EA Trim - Wheelwell - Rear Date of EA Sidewall Asm Passenger</li> <li>EA Sidewall Asm Passenger</li> <li>EA Sidewall Asm Passenger</li> <li>EA Trim - Sidewall To Rear Cate of the EA Trim - Sidewall To Rear Cate of the EA Trim - Contour - Upper Rear Cate of the EA Trim - Backwall Asm Inner</li> <li>EA Backwall Asm Inner</li> <li>EA Rear Cap w/o Lights - Print</li> <li>EA Seal - Rubber - Flat w/Slitt</li> <li>EA Trim - Bottom - Tappered</li> <li>EA U-Channel - Extrusion - 1'</li> <li>EA Gator - No Design - 48" x 9</li> <li>EA Fiberglass Sheet - 4" x 24</li> <li>EA Alum - No Design - 48" x 9</li> <li>SF Styrofoam - 1:34" x 48" x</li> <li>SF Styrofoam - Dow Type - S</li> <li>Styrofoam - Dow Type - S</li> </ul>

Feature Strip - 17' Long - Off White nel - Extrusion - 192" - Off White Wheelwell - Rear Passenger - Off White Wheelwell - Rear Driver - Off White Mheelwell - Rear - Extrusion - Off White II Asm. - Passenger Il Asm. - Passenger II Asm. - Passenger Sidewall To Rear Cap - Metal - Right - Off White Sidewall To Rear Cap - Metal - Left - Off White Contour - Upper Rear Passenger - Off White Contour - Upper Rear Driver - Off White Al Asm. - Inner all Asm. - Innerall Asm. - Inner-Backwall - Lower - Passenger or Driver ap w/o Lights - Primed Rubber - Flat w/Slit Backwall To Roof Bottom - Tappered 39.4" Long - Aluminum - Off White nnel - Extrusion - 1" x 18' mel - Extrusion - 1.75\* x 16\* ass Sheet - 48" x 96" - Flat ass Sheet - 4' x 24.66" - Off Y/hite

- No Design - 48" x 96" - Off White barn - .75" x 24" x 96" אמי - .5" x 24" x 96" אמי - 1.34" x 48" x 96"

### **1990 WINNEBAGO** TABLE OF CONTENTS

INTRODUCTION	A-01 - A-02
ABBREVIATIONS	A-03
ALPHABETICA_/GROUP REFERENCE	A-04 - A-06
WF424RC	A-27 - D-14
WF426RT	P-15 - G-18
WF427RT	G-19 - K-01

Strip - w/o Insert - Extr. - 16' - Off White

Floor Plan	D-15 - D-16
Accessories Group	D-17 - D-20
Bath Group	D-21 - D-22
Bedroom Group	D-23 - E-02
Chassis Group	E-03 - E-07
Curtain, Cushion & Pad Group	E-06 - E-16
Dinetto Group	E-17 - E-18
Driver's Compartment Group	E-19 - E-20
Electrical Group	E-21 - E-23
Exterior Body Group	E-24 - F-04
Galley Group	F-05 - F-09
Heating & Air Conditioning Group	F-10 - F-11
Interior Finish Group	F-12 - F-14
Labels Group	F-15 - F-20
LP Group	F-21
Lounge Group	F- <u>22</u>
Sealants & Fasteners Group	F-23 - G-J1
Water & Sewage Group	G-02 - G-03
Window, Vent & Exterior Door Group	G-04 - G-18

## EXTERIOR BODY GROUP (CONTINUED) DECALS & MULTISTRIPES (2) (3) 5 (4) $(\mathbf{1})$ 6 6 9 10 (7) 8

Kev	Part Number	U/M	Description
1	093680-08-03A	FT	Film - Multistripe - 3.6" x 150' - Brown/Blue (AA5)
1	093683-C8-04A	FT	Film - Multistripe - 3.6" x 150' - Brown/Green (AA6)
1	093680-08-05A	FT	Film - Multistripe - 3.6" x 150' - Green/Purple (AA7)
2	093705-01-06A	EA	Decal - Step Side - Passenger - Blue/Brown (AA5)
2	093705-01-04A	EA	Decal - Step Side - Passenger - Green/Brown (AA6)
2	093705-01-05A	EA	Decal - Step Side - Passenger - Purple/Green (AA7)
	093705-02-06A	EA	Decal - Step Side - Driver - Blue/Brown (AA5)
	093705-02-04A	EA	Decal - Step Side - Driver - Green/Brown (AA6)
	093705-02-05A	EA	Decal - Step Side - Driver - Purple/Green (AA7)
3	093681-03-01A	FT	Film - 1.4" x 150' - Gray
4	079351-31-000	EA	Decal - Flying "W"
5	093706-01-03A	EA	Decal - Side Step - Passenger - Brown/Blue (AA5)
5	093706-01-04A	EA	Decal - Side Step - Passenger - Brown/Green (AA6)
5	093706-01-05A	EA	Decal - Side Step - Passenger - Green/Purple (AA7)
	093706-02-03A	EA	Decal - Side Step - Driver - Brown/Blue (AA5)
	093706-02-04A	EA	Decal - Side Step - Driver - Brown/Green (AA6)
	093706-02-05A	EA	Decal - Side Step - Driver - Green/Purple (AA7)

<b>K</b> 4.14	Bad Number	U/M	Description
Key	Part Number		
6	093707-02-03A	EA	Docal - Fender - Driver - Blue/Brov
6	093707-02-04A	EA	Decal - Fender - Driver - Green/Br
6	093707-02-05A	EA	Decal - Fender - Driver - Purple/G
	069745-03-000	EA	Decal - "Winne"
	069745-04-000	EA	Decal - "Bago"
7	093707-D1-03A	ΞA	Decal - Fender - Passenger - Blue
7	093707-01-04A	ΞA	Decal - Fender - Passenger - Gree
7	093707-01-05A	ΞA	Decal - Fender - Passenger - Purp
5	093680-10-06A	FT	Film - Multistripe - 6.8" x 150" - E
•8	093680-10-03A	FT	Film - Multistripe - 6.8" x 150' - B
8	093650-10-04A	FŤ	- Film - Multistripe - 6.8" x 150' - G
8	093650-10-05A	FT	Film - Multistripe - 6.8" x 150' - P
9	093681-02-01A	FT	Film - 3.2" x 150' - Gray
10	075478-02-000	EA	Decal - Logo - "Minnie Winnie" -
	050313-22-000	EA	Decal - Logo - "Winnebago" - 2.8
•	These parts were	used fr	
Foi	r your convenience	here a	re the Dupont Color Codes you can

Blue KB147 Brown LB419 Green B8211 Gray H9283 Purple No Dupont number available. Must be mixed by your local paint supplier.

## 1990 WINNEBAGO TABLE OF CONTENTS

INTRODUCTION	A-01 - A-02
ABBREVIATIONS	A-03
ALPHABETICAL/GROUP REFERENCE	A-04 - A-06
WF424RC	A-07 - D-14
WF426RT	D-15 - G-18
WF427RT	G-19 - K-01

own (AA5) Bro∻n (AA6) Green (AA7)

ue/Brown (AA5) seen/Brown (AA6) urple/Green (AA7) Blue/Brown (AA5) Blue/Brown (AA5) Green/Brown (AA6) Purple/Green (AA7)

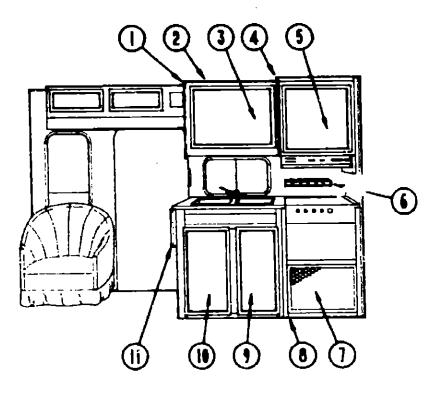
Chrome .8" - Chrome (Backwall)

an purchased locally.

Floor Plan	D-15 - D-16
Accessories Group	D-17 - D-20
Bath Group	D-21 - D-22
Sedmorn Group	D-23 - E-02
Chassis Group	E-03 - E-07
Curtain, Cushion & Pad Group	E-06 - E-16
Dinette Group	E-17 - E-18
Driver's Compartment Group	E-19 - E-20
Electrical Group	E-21 - E-23
Exterior Body Group	E-24 - F-04
Galley Group	F-05 - F-09
Heating & Air Conditioning Group	F-10 - F-11
Interior Finish Group	F-12 - F-14
Labels Group	F-15 - F-20
LP Group	F-21
Lounge Group	F-22
Sealants & Fasteners Group	F-23 - G-01
Water & Sewage Group	G-02 - G-03
Window, Vent & Exterior Door Group	G-04 - G-1ຮ

## GALLEY GROUP

\_\_\_\_\_



#### GALLEY CABINETRY & COMPONENTS

Key	Part Number	U/M	Description
1	081280-06-W24	EA	Pad Asm - End Cap - Galley Overhead - Vinyl
2	M83916-01-AA5	EA	Cabinet Asm Galley Overhead - w/o Doors or Hardware
3	M88304-84-AB6	EA	Door Asm Galley Overhead - w/o Hardware
4	M94767-08-AA5	ΈA	Cabinet Asm Galley Overhead - w/o Door or Hardware
	081280-29-AA5		Pad Asm End Cap - Microwave Overhead - Vinyl
5	M88304-A9-A85	EA	
6	092487-01-Y15	EA	Rack - Spice
7	M92073-04-X11	ĒA	
8	M88611-01-AA5	EA	
8	M88611-01-AA6	EA	Cabinet Asm Galley - w/Countertop - w/o Doors, Drawers or Hardware
8	M88611-01-AA7	EA	Cabinet Asm Galley - w/Countertop - w/o Doors, Drawers or Hardware
-	068611-12-AA5	EA	
	088611-12-647	ĒA	
	M82184-11-AB6		Drawer Asm 12" x 21.85" - w/o Clip
9			Door Asm Galley Cabinet - 14.37" x 33.46" - w/o Hardware
10		EA	Door Asm Galley Cabinet - 14.37" x 33.46" - w/o Hardware
11			Extension Asm Galley (AA5, AA6)
	080812-04-AA5		Extension Asm Galley (AA5, AAF)
11			Extension Asm Galley (AA7)
			Magazine Rack
•	These parts were		

## GALLEY GROUP (CONTINUED)

#### GALLEY HARDWARE

Part Number	U/M	Description
077404-02-000	EA	Drawer - Plastic - 20" x 12.7"
009049-01-000	EA	Table Support - Drop Leaf
074493-02-000	EA	Support - Overhead Sprung Door
093586-03-000	EA	Catch - Spring Poller
093586-04-000	EA	Strike - Spring Steel
096654-01-000	EA	Sink - Double - w/Mounting Hardware - SS
091253-01-000	EA	Gasket - Faucet
011053-04-000	EA	Faucet - 8" Swing Spout
055516-01-000	EA	Bracket - Front Tindown - Range w/Oven
055516-02-000	EA	Bracket - Rear Tiedown - Range w/Oven
081587-01-000	EA	Bracket - Tiedown - Range - Right
081587-02-000	EA	Bracket - Tiedown - Range - Lett
067544-01-000	EA	Bracket - Tiedown - Refrigerator - Leit
067544-02-000	EA	Bracket - Tiedown - Refrigerator - Right
094756-01-01A	EA	Bracket - Microwave - Tan
085280-04-000	EA	Cover - Burner - BiFold - Almond
059777-02-000	EA	Hinge- Cabinet Door - Burnished Brass
074961-01-000	EA	Cutting Board - Maple - Unfinished
077409-02-000	EA	Drawer Slide - Mounted To Cabinet - 20.7
093286-01-01A	EA.	Tray - Silverware - 12.7" x 20" - Beige
093268-03-01A	EA	Tray - Silverware - 10.2" x 17.6" - Seige
100061-01-01A	EA	Tray - Silverware - 9" x 13.3" - Almond -
058334-01-000	EA	Wastebasket - 9 3/4" x 7" x 10" - White
054450-01-000	EA	Level - Refrigerator
065225-01-000	EA	Plate - Tiedown - Refrigerator
104181-01-01A	EA	Support Leaf - 5.3" - Extends to 7.5" - S
081530-01-AA9	EA	Sink Cover Large
090329-01-000	FT	Seal "T" - Refrigerator Cabinet
072852-01-000	EA	Smcke Delector w/9 Volt Battery
066437-01-000	EA	
094756-01-01A	EA	Bracket - "L" Microwave - 4.6" Long x 3
094750-01-000	EA	
094745-01-01A	EA	
094774-01-01A	EA	
094774-03-01A	EA	Trim - Microwave - Either Side - 1.5" x 1

Key

## 1990 WINNEBAGO TABLE OF CONTENTS

INTRODUCTION A-G1 - A-G2 ABBREVIATIONS A-G3 ALPHABETICAL/GROUP REFERENCE A-O4 - A-G6 WF424RC A-07 - D-14 - SST WF426RT WF427RT D-15 - G-18 G-19 - K-01 **Ne**n

#### SS

20.75" - Plastic lige nd - Rubbermaid nite - Rubbermaid

- Safety Ring

x 3.9" Wide - Steel - Tan

14.8" - Metal - Black EA Trim - Microwave - Either Side - 1.5" x 14.8" - Metal - Black

Floor Plan	D-15 - D-16
Accessories Group	D-17 - D-20
Bath Group	D-21 - D-22
Bedroom Group	D-23 - E-02
Chassis Group	E-03 - E-07
Curtain, Cushion & Pad Group	E-08 - E-16
Dinette Group	E-17 - E-18
Driver's Compartment Group	E-19 - E-20
Electrical Group	E-21 - E-23
Exterior Body Group	E-24 - F-04
Galiey Group	F-05 - F-09
Heating & Air Conditioning Group	F-10 - F-11
Interior Finish Group	F-12 - F-14
Labels Group	F-15 - F-20
LP Group	F-21
Lounge Group	F-22
Sealants & Fasteners Group	F-23 - G-01
Water & Sewage Group	G-02 - G-03
Window, Vent & Exterior Door Group	G-04 - G-18

## GALLEY GROUP (CONTINUED)

#### GALLEY APPLIANCES

## GALLEY GROUP (CONTINUED)

### GALLEY APPLIANCES (CONTINUED)

					<b>—</b> • • • • • • • •		<b>D</b> escription
Key	Part Number	U/M	Description	Key	Part Number 094039-01-702	U/M EA	Description Gasket - Upper - Gray
	094035-04-000	EA	Refrigerator - 2-Way Small Double Door - Norcold 662			ĒĂ	Gasket - Lower - Gray
	064879-03-700	EA	Cooling Unit		094038-01-700	ĒĂ	Upper Door Liner - White (Brown)
	054473-03-719	EA	Flue		094039-01-705	EA	Upper Door Liner - White (Black)
	000248-01-709	EA	Heater A/C		094039-01-706	EA	Lower Door Liner - White (Brown)
	075217-01-737	EA	Control Module		0\$4038-01-701		Lower Door Liner - White (Black)
	094039-04-702	EA	Power Supply (2-Way)		094038-01-702	EA	Lower Door Handle Asm. (Brown)
	094039-04-701	EA	Eyebrow (2-Way)		094038-01-703	EA	•
	094039-0-1-700	EA	P.C. Board (2-Wav)		094039-01-716	Eλ	Lower Door Handle Asm. (Brown) Lower Door Handle Asm. (Black)
	064880-01-715	EA	Shut-Off Valve - Manual		094038-01-704	ËA	
	064550-01-713	EA	Male Connector		094039-01-717	EA	Lower Door Handle Asm. (Black)
	064473-01-702	EA	Orfice		064880-01-718	EA	Gas - Valve Desclose Interior Definerator Links
	084248-01-706	EA	Burner		054890-03-705	EA	Bracket - Interior Refrigerator Light
	055245-01-706	EA	Ignition Electrode		084880-03-706	EA	Lamp - Bulb
	084880-01-733	EA	Dairy Keeper		084880-01-736	EA	Light Switch - Brown
	064860-01-734	EA	Hinge Bracket - Top Right/Bottom - Left (Brown)		094039-01-703	EA	Hinge Plate - Left (Brown)
	094039-01-723	EA	Hinge Bracket - Top Right/Bottom - Left (Black)		094039-01-704	EA	Hinge Plate - Left (Black)
	094039-01-707	EA	Upper Door Handle Asm. (Brown)		094039-01-709	EA	Hinge Plate - Top - Right/Bottom - Le
	094039-01-708	EA			094039-01-710	EA	Hinge Plate - Top - Right/Bottom - Le
	094039-01-705	ĒA	Upper Door Liner - White (Brown)		094039-01-741	EA	Tray - Shelf - Plastic - Gray
	094039-01-706	EA	Upper Door Liner - White (Black)		<b>C8/.880-01-7</b> 53	EA	Thermister - 78" w/o Clip
	064680-01-735	ĒA			096983-09-01A	EA	Hood - Range - w/Monitor Panel - Almo
	094039-01-724	EA			(/96983-09-700	EA	Metal Face Plate (Screened) LVS 195
	075217-01-738	EA			090973-01-700	EA	Motor - LVS CA508-1
	084890-01-732	EA			090973-01-702	EA	Blade - Fan - LVS VA183-1
	084880-02-700	EA			092696-01-709	ĒA	Bulb - 912 - Ventline VA415
	094039-01-732	EA			092696-01-710	EA	Socket - Light - Ventline CB267-2
	094039-01-712	EA			096983-01-708	EA	
	094039-01-718	EA			096963-01-707	EA	
	084880-01-747	- EA			079353-01-704	EA	Circuit Board - Tanks - LVS 5062
	094039-01-722	EA			075470-01-703	EA	
	094039-01-711	EA			075470-01-705	EA	Switch - On/Off/On Momentary - Jen
	094039-01-726	EA			092695-01-701	EA	Knob - Cable Lever - Plastic - Black
	084880-03-707	EA	•		096983-01-709	EA	
	094039-01-733	ĒA	· · · · · · · · · · · · · · · · · · ·		092696-01-703	EA	
	094039-01-734	EA			079353-01-700	EA	
	084880-01-722	EA	•		092698-02-01A	EA	
	094039-01-731	EA			NOTE: Items ind	ented t	below assembly are serviceable parts for t
	094038-01-705	EA	· · · · · · · · · · · · · · · · · · ·				
	094038-01-706	EA					
	084880-01-746		-				
	084880-01-731	EA					
	094039-01-725	EA					
	094039-01-729	EA					
	094039-01-729		-				
	094039-01-727						
	094039-01-728						
	084880-01-749		· · · · · · · · · · · · · · · · · · ·				
	038248-01-707						
	088248-01-710						
	0002909019710	<i>ب</i> ے ا					

## 1990 WINNEBAGO TABLE OF CONTENTS

.

INTRODUCTION	A-01 - A-02
ABBREVIATIONS	A-03
ALPHABETICAL/GROUP REFERENCE	A-04 - A-05
WF424RC	A-07 - D-14
WF426RT	D-15 - G-18
WF427RT	G-19 - K-01

.

- Left (Brown) - Left (Black)

Almond (US) 1995

CC246 en RP1016 - Jensen RP1014 Black - Ventline CC225 /2" - Ventline CB547-4

White for that assembly.

Floor Plan	D-15 - D-16
Accessories Group	D-17 - D-20
Bath Group	D-21 - D-22
Bedroom Group	D-23 - E-02
Chassis Group	E-03 - E-07
Curtain, Cushion & Pad Group	E-08 - E-16
Dinette Group	E-17 - E-18
Driver's Compartment Group	E-19 - E-20
Electrical Group	E-21 - E-23
Exterior Body Group	E-24 - F-04
Galley Group	F-05 - F-09
Heating & Air Conditioning Group	F-10 - F-11
Interior Finish Group	F-12 - F-14
Labels Group	≓-15 - F-20
LP Group	F-21
Lounge Group	F-22
Sealants & Fasteners Group	F-23 - G-01
Water & Sewage Group	G-02 - G-03
Window, Vent & Exterior Door Group	G-04 - G-18

## GALLEY GROUP (CONTINUED)

#### CALLEY ABOUTANCES (CONTINUED)

## HEATING & AIR CONDITIONING GROUP

## ROOF AIR CONDITIONING - 13,500 BTU (OPTION L29D1A)

-

GALLEY APPLIANCES (CONTINUED)			ROOF AIR CONDITIONING - 13,500 BTU (OP II				
Marr	Part Number	u/M	Description	Key	Part Number		Description
Key	055282-02-000	EA	Range w/Oven - 4 Burner - Almond - Magic Chef BT16NA-4Z-50	-	093763-01-04A		Air Conditioner - 110 Volt - Roof Moun
	055282-03-700	ĒĀ	Thermostat - Magic Chel 993-476		093763-04-700	EA	Shroud - Root A/C - w/o Logos
	055282-03-702	ĒĀ	Knob - Thermostat - Magic Chef 50-20281		093306-01-701	EA	Decal Pkg Left & Right
	055282-03-708	ĒĀ	Bumper - Main Top - Plastic Plug - Magic Chel 744-176		091225-01-709	EA	Start Relay
	049045-01-742	ĒÂ	Burner Asm Oven - Magic Chef 50-20216		091225-01-710	EA	Start Capacitor
		EA	Regulator - Pressure - Magic Chef 376-27		073742-02-704	EA	Run Capacitor (Compressor)
	081374-02-701	EA	Valve - Top Burner - Magic Chel 997-584		061606-01-708	EA	Limit Switch
	049045-01-703		Handle - Oven Door - Black - Magic Chef 50-25104		093763-01-712	EA	Fan Blade - Condenser
	064782-02-705	EA EA	Broiler Pan w/o Insert - Magic Chef 50-22114-2		076303-01-712	EA	Motor
	049045-01-728	EA	Glass - Oven Door - Magic Charl 50-26096		093763-01-702	EA	Overload
	064782-02-709	EA	Glass - Oven Door - Outer - Magic Chel 50-27096-1		093763-01-703	EA	Impellor - 7" Dia. x 2.8" Wide
	098507-02-703	EA	Panel - Oven Door - Ebony - Magic Chef 2401F082-70		093763-01-704	EA	Capacitor - Fan
	098507-02-704	EA	Panel - Oven Door - Almond - Magic Chel 24011002-70 Panel - Oven Door - Almond - Magic Chel 2401F075-74		093763-01-707	ĒA	Evaporator Coil
	098507-01-700	EA			093763-01-708	EA	Condenser Coil
	098507-02-700	EA	Filter - Pilot - Magic Chel 735-126		093763-01-709	EA	Compressor
	098507-02-702	EA	Deflector - Vent - Magic Chef 50-27039-1		093764-01-000	EA	Ceiling Asm A/C Cool Only - TSR
	098507-02-701	EA	Insert - Burner (Slottad Vent) - Magic Chel 7214P015-60		042204-01-709	EA	Thermostat in - 64 - Out - 58
	064782-02-701	EA	Shield - Deflector Flue - Black - Magic Chel 50-25039-1		042205-01-702	EA	Thermostat In - 89 - Out - 58
	049045-01-741	EA	Insert - Broiler Pan - Magic Chef 5022119-1 or 2		073742-01-701	EA	Selector Switch (5 Terminal)
	064782-02-710	EA	Bracket - Front Glass - Magic Chel 56-62097		073742-01-703	EA	Decal - "Heat & Cool"
	064782-02-712	EA	Grate - Top Burner - Square Holes - Magic Chel 50-25439		093763-01-705	EA	Decal - "Heat/Cool" - Thermostat
	064782-02-714	EA	Fitting - Pipe Nipple - 1/8" - Magic Chel 863-1		091225-01-713	ĒĂ	Knob (2 per package)
	064782-02-708	EA	Valve - Mercury Control - Magic Chel 999-626		061606-01-712	ĒĀ	Ceiling Shroud (Ivory)
	064782-02-711	EA	Top - Main - Almond - 4 Burner - Magic Chel 50-27764A		073742-01-702	ĒA	Decal "Cool Only"
	064782-02-712	EA	Grate - Top Burner - Square Holes - Magic Chel 50-25439		076303-01-707	EA	Fitter - 6" x 14 3/4" x 1/2" 12 per F
	064782-02-715	EA	Clip - Grate - Magic Chef 413-00015			ĒĂ	Single Parts Package
	081374-03-000	EA	Range Top - 4 Burner w/o Oven - 182 gic Chel BT85NA-4 (Option L1351A)		093763-01-710	EA	Gasket Package
	C81374-03-700	EA	Trim - Cab - Rear - Almond - Magic Chel 3608F016-74		093763-01-711	EA	
	081374-03-701	EA	Trim - Cab - Front - Almond - Magic Chef 3608F015-74		091225-01-717	<u>E</u> A	Decat - Thermostat - Gool only
	081374-03-704	EA	Regulator - Pressure - Magic Chel 7510P032-60				UXILIARY HEATER - W/MOTOR AID (C
	081374-03-703	EA					
	049045-01-703	EA	Valve - Top Burner - Magic Chel 997-584	Кеу	Part Number	U/M	Description
	064782-02-712	EA		ney	064405-01-000	EA	
	064782-02-715	EA	Clip - Grate - Magic Chel - 413-00015		084405-01-700	ĒA	
	061374-03-000	EA	Range Top - 4 Burner w/o Oven - Magic Chiel BT 85 NA-4		084405-01-701	ĒA	
	061374-03-700	EA	Trim - Cab - Rear - Almond - Magic Chel 3608F016-74		084405-01-702	EA	
	081374-03-701	EA	Trim - Cab - Front - Almond - Magic Chef 3608F015-74		084374-01-000	EA	
	081374-03-704	EA			084374-02-000		Bracket - Switch - Heater - Left Hand
	081374-03-705	EA			084404-01-000	EA	
	• 049045-01-703	EA			084410-01-000	EA	
	064782-02-712	EA	Grate - Top Burner - Square Holes - Magic Chel 50-2543		079059-02-000	EA	
	064782-02-715	EA				EA	
	• 064782-02-711	EA			058905-04-000		icw assemblies are serviceable parts for
	085280-03-000	ĒA	Cover - Burner - Range w/Oven - Bi-Fold - Almond - Magic Chel KL22A-1		NOTE: nems inden		in assembles are serviceable parts for
	085280-04-000	ĒA					
	091269-03-000	EA					
	091269-03-701	_					
	091269-03-702						
	091269-05-000	ĒA					
	063752-01-000	ĒÆ					

063752-01-000 EA Shroud Asm. - Range
 These parts are used with Option L1351A
 NOTE: Items indented below assemblies are serviceable parts for that assembly.

.

Mount - 13,500 BTU - TSR

## 1990 WINNEBAGO TABLE OF CONTENTS

INTRODUCTION	A-01 - A-02
ABBREVIATIONS	A-03
ALPHABETICAL/GROUP REFERENCE	A-04 - A-06
WF424RC	A-07 - D-14
WF426RT	D-15 - G-18
WF427RT	G-19 - K-01

#### stat

per Pkg.

### ) nly"

#### AID (OPTION L6111A)

w/Motor Aid - Evans

ht Hand Hand Black

#### 6"

- 5.5" Wide - Beige Plastic arts for that assembly.

Floor Plan	D-15 - D-16
Accessories Group	D-17 - D-20
Bath Group	D-21 - D-22
Bedroom Group	D-23 · E-02
Chassis Group	E-03 · E-07
Curtain, Cushion & Pa1 Group	E-08 - E-16
Dinette Group	E-17 - E-18
Driver's Compartment Group	E-19 - E-20
Electrical Group	E-21 - E-23
Exterior Body Group	E-24 - F-04
Galley Group	F-05 - F-09
Heating & Air Conditioning Group	F-10 - F-11
Interior Finish Group	F-12 - F-14
Labels Group	F-15 - F-20
LP Group	F-21
Lounge Group	F-22
Sealants & Fasteners Group	F 23 G-01
Water & Sewage Group	G-02 - G-03
Window, Vent & Exterior Door Group	G-04 - G-18

## HEATING & AIR CONDITIONING GROUP (CONTINUED)

#### FURMACES

Key	Part Number	U/M	
	009198-01-000	FT	Duct - Flexible - 4" ID x 25'
	069636-02-000	EA	Connector Duct
	056464-01-000	EA	Register - 4" Dia Plastic - w/Damper
	056462-02-000		Register - 4" Dia Plastic - w/o Damper
	009200-01-000		· · · ·
	023146-01-000		•
	093365-01-000		
	090039-05-000		
	090039-05-700		
	090039-05-701		
	090039-05-702		
	090039-05-703		
	090039-05-704		
		EA	
	090039-05-706		
		EA	
	090039-05-708		
	090039-05-709		
	090039-05-710	EA	
	090039-05-711	EA	Blower Housing Asm Room Air
			ROOF AIR CONDITIONER (OPTION L29D3A)

Kev	Part Number	U/M	Description
	092440-01-000	EA	Air Conditioner - Roof - 13,500 BTU
	092441-01-000	EA	Ceiling Asm A/C - 220 Volt

Paneling - Regal Oak - 48" x 84" (Cabinets) 074497-10-000 SF Paneling - Crossilk - 48" x 84" (Ceiling) 074497-14-000 SF Paneling - Decor - Slate - 48" x 84" (Main Wall) (AA5) SF 068272-46-000 Paneling - Decor - Teal - 48" x 84" (Main Wall) (AAS) SF 088272-56-000 Paneling - Decor - Plum - 48" x 84" (Main Wall) (AA7) SF 088272-43-000 Paneling - Decor - Slate - 48" x 84" (Galley & Bath) (AA5) SF 088272-48-000 Paneling - Decor - Heather - 48" x 84" (Galley & Bath) (AA7) 088272-64-000 SF Paneling - Decor - Bone - 48" x 34" (Wet Bath) SF 088272-38-000 Paneling - Shower - Traverline White - 4' x 7' (26' SF) 068272-72-000 SF Ptywood - Oak - 1 Side Finished - 3/16" x 4' x 8' (32 SF) SF 083618-02-000 Plastic - Laminate - Neutral - 60" x 96" (Countertop) (AA5, AA6) SF 074498-32-000 Plastic - Laminate - Gray - 60" x 96" (Countertop) (AA7) SF 074496-31-000 Plastic - Laminate - Regal Oak - 60" x 96" (Countertop) SF 074496-24-000 Edge Molding - Regal Čak 076325-16-000 FT FT Edge Molding - /Jmond (AA5, AA6) 076325-19-000 FT Edge Molding - Platinum (AA7) 076325-21-000 These parts were used from 4/9/91 on.

U/M

Description

Part Number

Kery

#### CABINETRY & TABLE HARDWARE

U/M Description Key Part Number Cable - 1/16" x 16.5" - SST 076767-02-000 EA EA Drawer - Plastic - 20" x 12.7" - Beige 077404-02-000 Slide - Plastic Drawers EA . 077409-02-000 Hinge - 2" - Brass EA 009059-01-000 EA Cup Holder - Two Step - Beige 064781-05-000 EA Bracket - Lower Wall Mount 024281-07-000 EA Bracket - Upper Wall Mount - 23.5" - Beige 053200-05-000 EA Rod - Table Lift 024275-05-000 Catch - Table Leg - Mounts on Floor 049493-08-000 EA Catch - Leg Mounted - Round - 1.4" Dia. - Beige 092593-01-04A EA Hanger - Table 088410-01-000 EA Clip - Leg - Pedestal Table - 1.7" x 2.2" EA 062046-01-000 Base - Pedestal Table - Flush Mount (Option L63B) 041194-01-000 EA Molding - Wood Table Leg - 27" - Regal Oak 092707-01-01A EA Bracket - Hinge - Mounts To Leg & Table Top - 1.7" x 2.6" 093550-01-000 EA Leg - Pedestal Table - 27.5" (Option L63B) EA 009040-06-000 Brace - Cabinet - "L" Angle - 2.5" - 6eige 016504-03-000 EA -Slide - Drawer - Right Side - Drawer Mounted 064466-02-000 EA Slide - Drawer - Left Side - Drawer Mounted EA 084466-03-000 Slide - Cabinet - Right Side - 17.9" to 31.1" 034466-04-000 EA . EA Slide - Cabinet - Left Side - 17.9" to 31.1" 084466-05-000

## INTERIOR FINISH GROUP

#### PANELING & COUNTERTOP

### 1990 WINNEBAGO TABLE OF CONTENTS

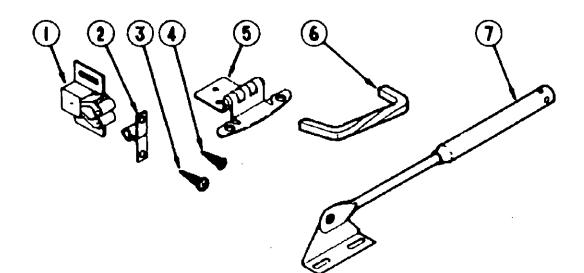
INTRODUCTION	A-01 - A-02
ABBREVIATIONS	A-03
ALPHABETICAL/GROUP REFERENCE	A-04 - A-05
WF424RC	A-07 - D-14
WF426RT	D-15 - G-18
WF427RT	G-19 - K-01

#### 1990 WF426RT INDEX

•

Floor Plan	D-15 - D-16
Accessories Group	D-17 - D-20
Bath Group	D-21 - D-22
Bedroom Group	D-23 - E-02
Chassis Group	E-03 - E-07
Curtain, Cushion & Pad Group	E-08 - E-16
Dinette Group	E-17 - E-18
Driver's Compartment Group	E-19 - E-20
Electrical Group	E-21 - E-23
Exterior Body Group	E-24 - F-04
Galley Group	F-05 - F-09
Heating & Air Conditioning Group	F-10 - F-11
Interior Finish Group	F-12 - F-14
Labels Group	F-15 - F-20
LP Group	F-21
Lounge Group	F-22
Sealants & Fasteners Group	F-23 - G-01
Water & Sewage Group	G-02 - G-03
Window, Vent & Exterior Door Group	G-04 - G-18

## INTERIOR FINISH GROUP (CONTINUED)



#### CABINET DOOR HARDWARE

Key	Part Number		Description
i	093586-03-000		Catch - Spring Roller
2	093586-04-000	EA	Strike - Steel Spring
Ī	000G68-06-10G	EA	Screw - 6-18 x 5/8 POH - Antique Brass
4	000G13-06-10G	EA	Screw - 6-20 x 5/8 PFH - Antique Brass
5	059777-02-000	EA	
6	096645-01-000	EA	Pull - Cabinet - Twist - Polished Brass
7	074433-02-000	EA	Support - Piston Spring - Overhead Door

#### MISCELLANEOUS

Key	Pari Number 053552-02-W04 094199-01-000 072852-01-000 054185-35-000	EA EA EA	Description Handle Asm Assist - Vinyl - Beige Fire Extinguisher - 10 BC - w/Bracket (US) Smoke Detector w/9 Volt Battery Owners Manual - 1990
	054-185-35-000	FU	Owners Manual - 1990

#### FABRIC & FLOOR COVERINGS

Key	Part Number	U/M	Description
•	0%6008-01-000	YD	Fabric - Upholstery - Patterned Velour (AA5)
	0%6008-02-000	YD	Fabric - Upholstery - Patterned Velour (AA6)
	036008-17-000	YD	Fabric - Upholstely - Patterned Velour (AA7)
	088274-33-000	ΥÐ	Fabric - Upholstery - Accent (AA5)
	(188274-80-000	YD	Fabric - Upholstery - Accent (AA6)
	()96008-25-000	ΥÐ	Fabric - Upholstery - Accent (AA7)
	088273-45-000		Fabric - Bedspread - Plain (AA5)
	068273-46-000		Fabric - Bedspread - Plain (AA6)
	088273-39-000	YD	
	068273-42-000	YD	
	072333-74-000	YD	
	081926-01-000	YD	
	067272-01-000	YD	
	079680-01-000	YD	
	079680-09-000	YD	• •
	047034-02-000	SF	
	096060-06-000	SY	
	096060-12-000	SY	•
	072960-89-000	SY	•
		SY	
	072860-69-000	SY	
•	These parts were		

## INTERIOR FINISH GROUP (CONTINUED)

### INTERIOR MOLD & TRIM

Part Number	U/M	Description
089733-70-000	EA	Batt Strip - Regal Oak - 8' (Woodgra
088263-30-000	EA	Batt Strip - Crossilk - Spatter (Ceilin
098263-31-000	EA	Bert Strip - Slate - 8' (Main Wall) (A
068263-45-000	EA	Batt Strip - Teel - 8' (Main Wall) (AA
066263-26-000	EA	Batt Strip - Plum - B' (Main Wall) (A
006263-44-000	EA	Bett Strip - Ann's Lace - 8' (AA7)
066263-19-000	EA	Bett Strip - Bone 6'
085284-29-000	FT	Bett Strip - Siele - Adhesive Tape (/
085264-33-000	FT	Batt Strip - Teel - Adhesive Tape (A
065264-15-000	FT	Batt Strip - Plum - Adhesive Tape (
086229-01-000	EA	Retainer - Batten - Ceiling75" W
086229-04-000	EA	Batten - 1" - Ceiling Molding - Ivory
065740-01-000	EA	Brace - Cabinet Cornor - Plastic
082111-01-000	EA	Cover - Roof Break - 2.28" Wide -
009612-17-000	EA	F-Molding5" - Regal Oak
085746-01-000	FT	J-Trim - Carpet - 1.2" x .5" Angle -
009815-07-000	FT	T-Molding75" - Lt. Oak
009615-09-000	FT	T-Molding75" - Modern hvory
083620-01-000	FT	T-Molding - w/Edge Lips75" - Bi
083620-04-000	FT	T-Molding - w/Edge Lipe75" - Li
076325-16-000	FT	Molding - Edge Band - 1 5/16" WK
076325-19-000	FT	Molding - Edge Band - 1 5/16" WK
076325-21-000	FT	Molding - Edge Band - 1 5/16" Wit
066279-02-000	FT	Trim - Insert9" - Plastic - Off WI
022992-08-000	FT	Molding - Reverse Cove - T-Shape
042357-11-000	EA	Molding - Corner - Radius - 1.5" x
081294-02-000	EA	Molding - Shell - Notched Wood -
078323-05-W24	EA	Molding - Wall Cap - 77.17"
078323-06-X14	EA	Molding - Wall Cap - Lips Both Sk
077840-01-W30	EA	Molding - Wall Cap - 1.4" x 8' - L-
081521-02-007	EA	Mount - Metal - For Radius Corne
060176-02-000	EA	Corner Cap - Radius Corner Mold
070504-01-000	FT	U-Channel65 - Light Brown
009778-07-000	FT	U-Channel - 1" - Regal Oak
009767-10-000	FT	Welting - Mahogany
009767-12-000	FT	Welting - Off White
093873-01-02A	EA	Trim - Carpet - L-Angle - 1.1" x 1.
100659-01-AB1	ĒĀ	Trim - Floor - 72" x 1" x 1/2" - W
078539-01-000	EA	Trim - Cab Carpet - Passenger Si
078539-02-000	EA	Trim - Cab Carpet - Driver Side -
047034-02-000	SF	Plastic - Carpet - 4' Wide - Clear
086279-02-000	FT	Trim Insert9" Plastic - Off Whit
093743-01-02A	SF	Plastic - ABS - 11.5" Wide - Off V

Kay

rain) ing) AA5) VA6) AA7)

(AA5) (AA5) (AA7) Nide - 7.6' IY

#### Champagne

- 10' Long - Beige

Brown Light Oak Vide - Regal Oak Vide - Almond (AA5, AA6) Vide - Platinum (AA7) White ped - Vinyl - Off White x 7" - Plastic - Lt. Oak - B' Long Sicles - 6.5' Long

L-Shaped Wood er Molding - 12.5' Iding - L1. Oak

1.3" x 12' - Vinyl - Tan Wood Side - 29\* Long - 29" Long ar hite ! White (Roof)

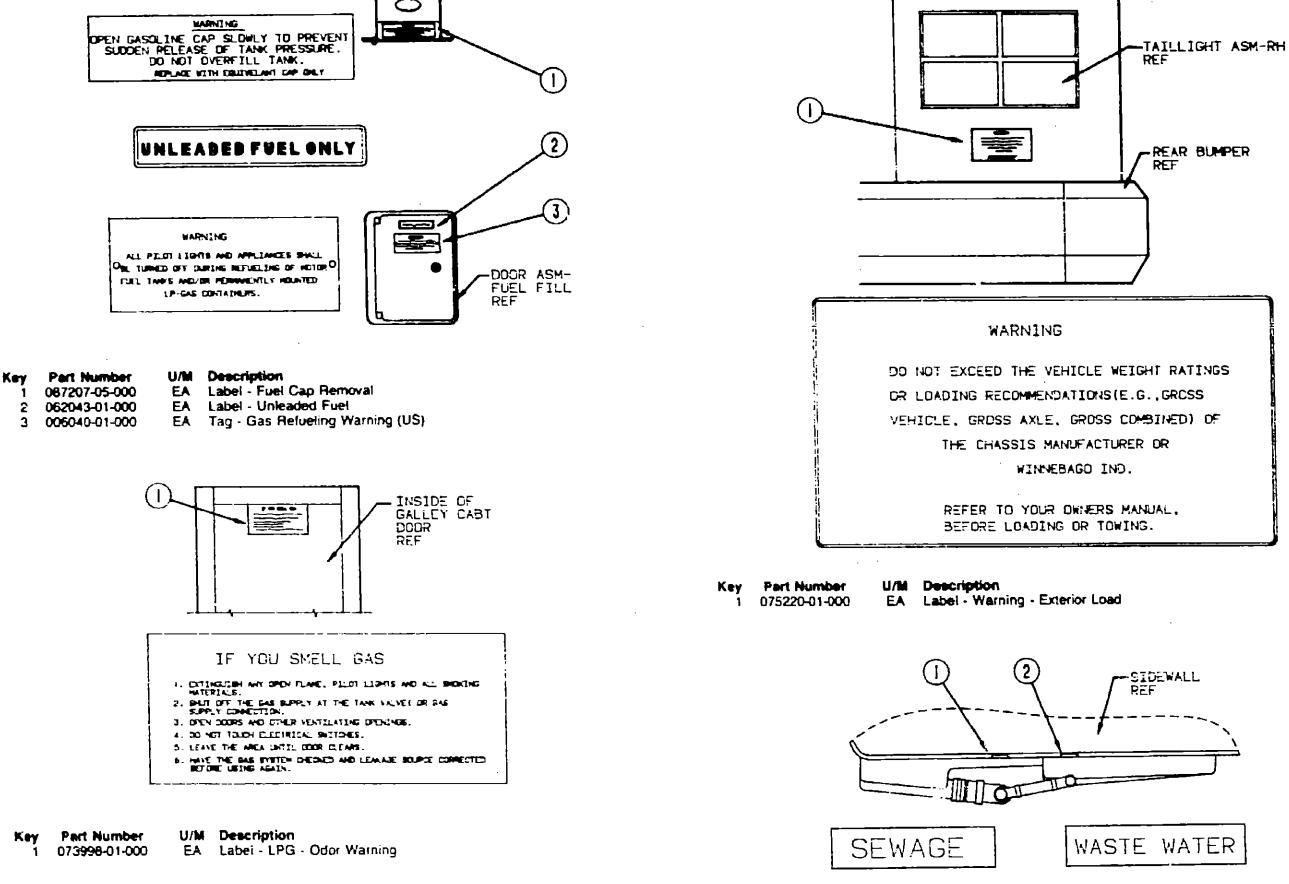
## 1990 WINNEBAGO TABLE OF CONTENTS

INTRODUCTION	A-01 - A-02
ABBREVIATIONS	A-03
ALPHABETICAL/GROUP REFERENCE	A-04 - A-08
WF424RC	A-07 - D-14
WF426RT	D-15 - G-18
WF427HT	G-19 - K-01

Floor Plan	D-15 - D-16
Accessories Group	D-17 - D-20
Bath Group	D-21 - D-22
Bedroom Group	D-23 - E-02
Chassis Group	E-03 - E-07
Curtain, Cushion & Pad Group	E-08 - E-16
Dinette Group	E-17 - E-18
Driver's Compartment Group	E-19 - E-20
Electrical Group	E·21 - E·23
Exterior Body Group	E-24 - F-04
Galley Group	F-05 - F-09
Heating & Air Conditioning Group	F-10 - F-11
Interior Finish Group	F-12 - F-14
Labels Group	F-15 - F-20
LP Group	F-21
Lounge Group	F-22
Sealants & Fasteners Group	F-23 - G-01
Wator & Sewage Group	G-02 - G-03
Window, Vent & Exterior Door Group	G-04 - G-18

## LABELS GROUP (CONTINUED)

## LABELS GROUP



		Part Number 006187-01-000	EA	Description Label - Sewage
F-15	2	006158-01-000	EA	Label - Waste Water



## 1990 WINNEBAGO TABLE OF CONTENTS

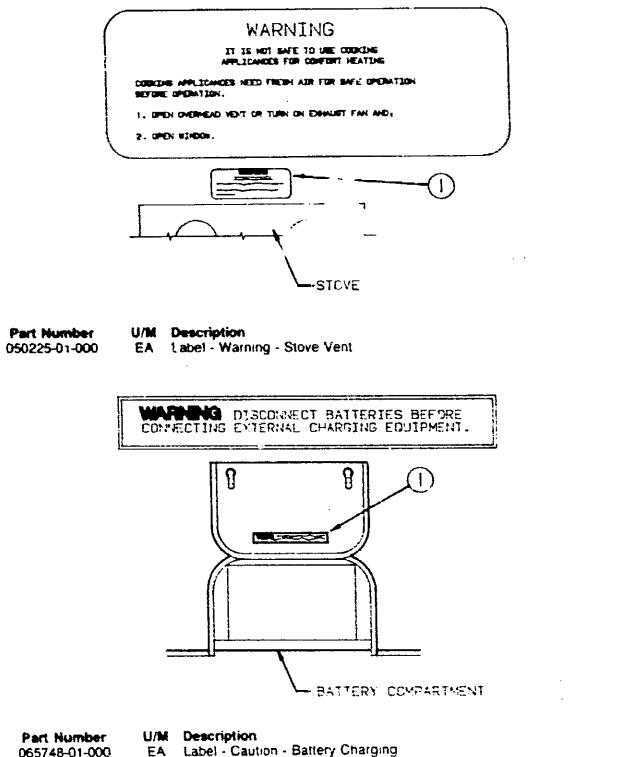
INTRODUCTION	A-01 - A-02
ABBREVIATIONS	A-03
ALPHADETICAL/GROUP REFERENCE	A-04 - A-06
WF424RC	A-07 - D-14
WF426RT	D-15 - G-18
WF427RT	G-19 - K-01



Floor Plan	D-15 - D-16
Accessories Group	D-17 - D-20
Bath Group	D-21 - D-22
Bedroom Group	D-23 - E-02
Chassis Group	E-03 - E-07
Curtain, Cushion & Pad Group	E-03 - E-16
Dinette Group	E-17 - E-18
Driver's Compartment Group	E-19 - E-20
Electrical Group	E-21 - E-23
Exterior Body Group	E-24 F-04
Galley Group	F-05 F-09
Heating & Air Conditioning Group	F-10 - F-11
Interior Finish Group	F-12 - F-14
Labels Group	F-15 - F-20
LP Group	F-21
Lounge Group	F-22
Sealants & Fasteners Group	F-23 - G-01
Water & Sewage Group	G-02 - G-03
Window, Vent & Exterior Door Group	G-04 - G-18

## LABELS GROUP (CONTINUED)

## LABELS GROUP (CONTINUED)



## Key

#### 065748-01-000 1

Key

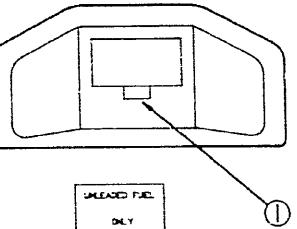
#### MISCELLANEOUS LABELS

Key	Part Number 091243-01-000 006019-01-000 006040-01-000 054531-01-000 047731-01-000 006199-01-000	EA EA EA EA EA	Description Label - A/C Cover Tag - RVI Approved - Plastic Tag - Gas Refueling Warning (US) Label - LP Gas Only Label - Emergency Exit Label - Exit - Escape Window
-----	---	----------------------------	---

i	
3	
	CAUTION THIS HOTOR HERE HAS BEEN DEBISHED, WHATACTURED AND TESTED WI PROTECTION OF IT'S OCCUPANTS, WE RECOMED YOU PERFORM THE FO
	YOUR SAFETY AND THE SAFETY OF YOUR PASHEDHERS REFORE STARTING 1. LP GAS SYSTEM- TURN OFF AT TANK FOR TRAVELING.TEST FO REFORE LIGHTING PLUTS. 2. WEILS- DIRFETT FOR DANAGE AND CHECK LUS MUTS FOR TIGHT
	3. TIRES INFECT FOR HEAR AND DAMAGE AND DEEK FOR RECOM
	4. LIGHTING- TEST FOR PHONER OFENATION OF ALL INTERIOR AN LIGHTE, HEARLIGHTE, TAIL LIGHTE, SHAWE LIGHTE, CLEANN
	5. EX115- INDUCT RELEASE REDWILLIN ON EXEMPTION FORT VIDE ENTRAGE DOOR FOR EASE OF OPERATION AND INSTRUCT PART
	6. SEAT MC.TS- DIRECT PAREDRENS TO DESIGNATED BEATS AND
	7, APP_INCES- TURN DFT AND LATCH OR LOCK DOORS WERE P
	8. LOOSE PARCELS- STORE SELLINELY.
ł	9. UTILITY SUPPLY LINES- DISCOMENT ALL ELECTRIC. HE
	ID. DITRANCE DOOR STEP- PLACE IN RETRACTED POSITION FO
	READ YOUR HOTOR HOME AND DAUBLIS OWNE HANNAL FOR FURTHER PRECAUTIONS

Key	Part Number	U/M	Description
1	087207-05-000	EA.	Label - Fuel Cap Removal
2	099689-01-000	EA	Label - Warning - Cancer/I
З	056259-01-000		Label - Safety Chock List
			-

DASH I. P.



SHEND FIEL
DNLY

	Key	Part Number	U/M	Description
F-17	1	061417-01-000	ËÁ	Label - Fuel

WHENDE DE MARLINE CAP & OLA Y TO PARAMAT AUTOMA AT FAIL OF TANK MEDIANE. DO MAT CANEN				
REPLACE WITH EQUIVELANT		DELY		

WARNING

TABLE OF CONTENTS A-01 - A-02 INTRODUCTION ADDICUTATIONS A-03

1990 WINNEBAGO

ALPHABETICALIGROUP REFERENCE	A-04 - A-05
WF424RC	A-07 - D-14
WF426RT	D-15 - G-18
WF427RT	G-19 - K-01

NITH CONCERN FOR THE FOLLOWING INDECTIONS FOR ING YOUR VEHICLE.

FOR LEAKS UPON ARRIVAL AT DESTINATION.

enters.

HENED AT MEMANE.

AND EXTERIOR LIGHTS INCLUDING DADH INNEE LIGHTS AND TURN SIGNALS.

DHDDH, TEHT WOTH LOCKS ON HAIN Gwenwers how to use woth means of exit.

NO REQUIRE UNE OF MEAT WELTS.

PROVIDED.

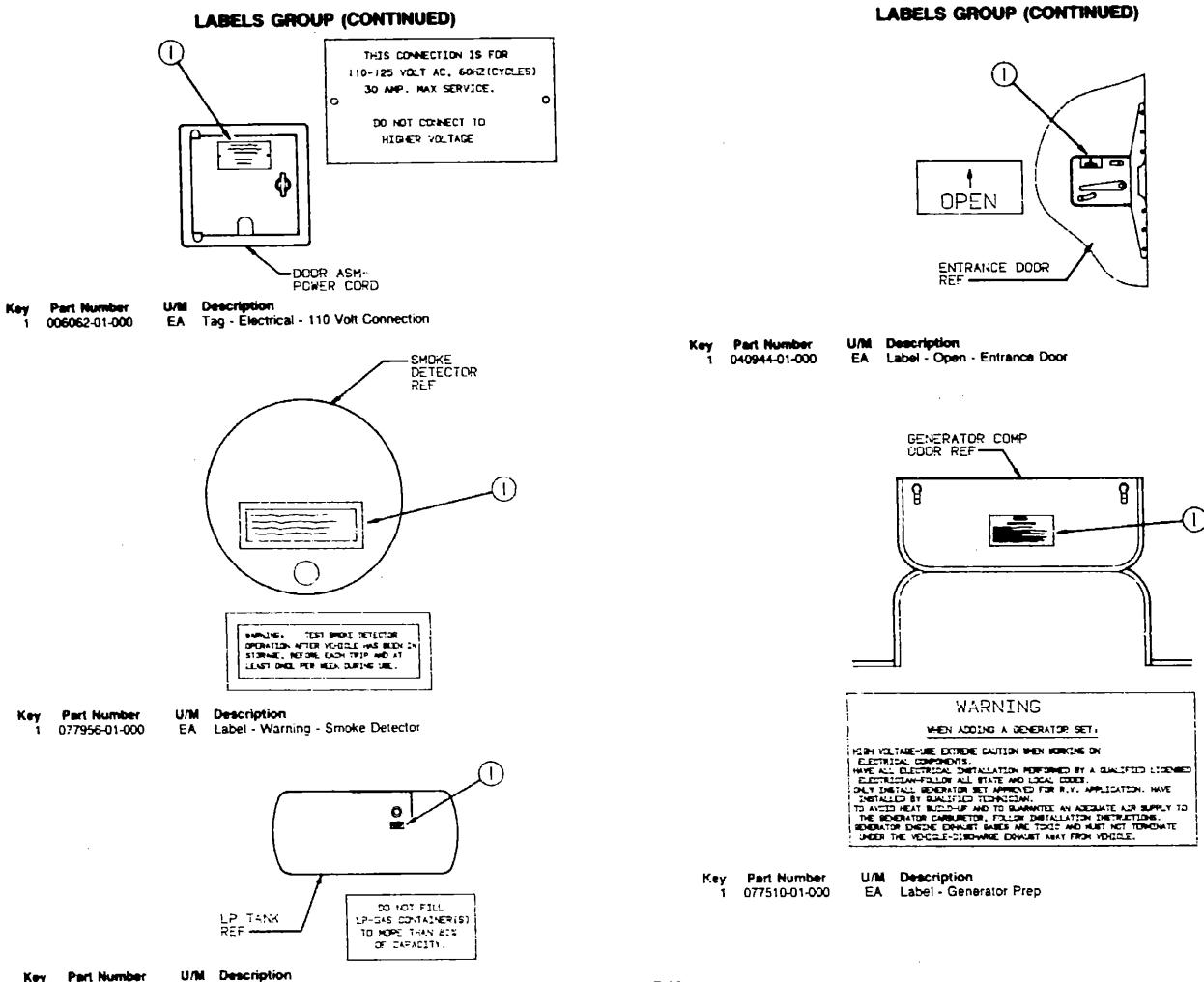
REVER AND WATER LIDNER AND SECURE PROPERLY.

FOR TRAVELING.

21504 æ

r/Toxicity

Floor Plan	D-15 - D-16
Accessories Group	D-17 - D-20
Bath Group	D-21 - D-22
Bedroom Group	D-23 - E-02
Chassis Group	E-03 - E-07
Curtain, Cushion & Fad Group	E-08 - E-16
Dinette Group	E-17 - E-18
Driver's Compartment Group	E-19 - E-20
Electrical Group	E-21 - E-23
Exterior Body Group	E-24 - F-04
Galley Group	F-05 - F-09
Heating & Air Conditioning Group	F-10 - F-11
Interior Finish Group	F-12 - F-14
Labels Group	F-15 - F-20
LP Group	F-21
Lounge Group	F-22
Sealants & Fasteners Group	F-23 - G-01
Water & Sewage Group	G-02 - G-03
Window, Vent & Exterior Door Group	G-04 - G-18



Pert Number EA Label - LPG - 80% Capacity 079965-01-000

F-19

## **1990 WINNEBAGO** TABLE OF CONTENTS

INTRODUCTION	A-01 - A-02
ABBREVIATIONS	A-03
ALPHABETICAL/GROUP REFERENCE	A-04 - A-05
WF424RC	A-07 - D-14
WF426FIT	D-15 - G-18
WF427RT	G-19 - K-01

Floor Plan	D-15 - D-16
Accessories Group	D-17 - D-20
Bath Group	D-21 - D-22
Bedroom Group	D-23 - E-02
Chassis Group	E-03 - E-07
Curtain, Cushion & Pad Group	E-08 - E-16
Dinette Group	E-17 - E-18
Driver's Compartment Group	E-19 - E-20
Electrical Group	E-21 - E-23
Exterior Body Group	E-24 - F-04
Galley Group	F-05 - F-09
Heating & Air Conditioning Group	F-10 - F-11
Interior Finish Group	F-12 - F-14
Labels Group	F-15 - F-20
LP Group	F-21
Lounge Group	F-22
Sealants & Fasteners Group	F-23 - G-01
Water & Sewage Group	G-02 - G-03
Window, Vent & Exterior Door Group	G-04 - G-18

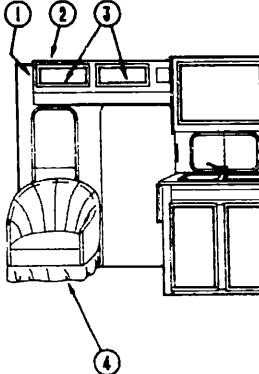
LP GROUP

### (5) $\overline{\mathbf{3}}$ $(\mathbf{2})$ (1)@o., $\bigcirc$ $\mathbf{D}\mathbf{O}$ $\mathbf{O}$ S t Ø Œ $\mathbf{\tilde{(})}$ 0 (1)(8) (12) $(\mathbf{I}\mathbf{J})$ $(\mathbf{0})$ ()

#### LP TANK & PARTS

Key	Part Number	U/M	Description
1	045703-01-000	EA	Hose - LP - 3/8" ID x 24" - 3/8 MPT x 1/2 F Switel (US)
1	045703-02-000	EA	
2	076301-01-000	EA	Regulator - LPG - Two Stage
3	040421-01-708		Handwheel - w/Service Valve
4	040421-01-712		Service Valve w/o Vapor Relief
5	097821-01-000		LP Tank - 60# - 14" x 30" - Brunner
6			Valve - 80% w/Float Plate, Botts & Gasket
7	040421-01-701	EA	Valve - Short LP Filler w/Yellow Cap
8	040421-01-702		Cap - LP Filler Valve - Plastic - Yellow
9	040421-01-700	EA	Valve - Liquid Level - 20°5 LP
10	040421-01-713		Valve - Vapor Only
11			Gauge - Float w/Visible Dial
12	040440-02-000	EA	Transmitter - Dial - 0-90 OHM
13	081938-01-000		Cover - LP Regulator
14	065318-02-000	EA	Elbow - 90º - 3/8" MPT to 3/8" FPT
	095624-01-000	EA	Elbow - 90º - 1/4" FPT x 1/4" FPT - Brass
	065742-01-000	EA	Tee38 F x .38 F x .25 FPT - Brass
	084884-01-000		Plug - Brass - 3/8"
	065741-01-000	EA	Gauge - Diaphragm Pressure
	016188-01-000	EA	Grommet - Gas Line38 x 2.00 LG
	008042-01-000	EA	Tubing - Vinyl65" ID
	010323-01-000	EA	Adapter - Brass - 3/8 F x 1/2 MPT
	010377-01-000		
	010377-02-000	E٨	Nut - Brass - 3/8 Female - Forged
	010380-02-000		
	010265-01-000	EA	Elbow - Brass - 90º - 3/8" F x 1/2" FPT

## LOUNGE GROUP



#### FRONT LOUNGE CABINETRY

Kev	Part Number	U/M	Description
í	081260-27-W24	EA	Pad Asm End Cap
2	M88603-02-AA5	EA	Cabinet - Entrance C
3	M88304-99-AB6	EA	Door Asm Entranc
- 4	NOTE	EA	Swivel Chair
		<b>•</b> • •	• • • • • • • • • • • • • • • • • • •

NOTE: See Curtain, Cushion & Pad Group for further breakdown of this item.

## 1990 WINNEBAGO TABLE OF CONTENTS



INTRODUCTION	A-01 - A-02
ABBREVIATIONS	· A-03
ALPHABETICAL/GROUP REFERENCE	A-04 - A-06
WF424RC	A-07 - D-14
WF426RT	D-15 - G-18
WF427FIT	G-19 - K-01

ap - Entrance Overhead - Vinyl 9 Overhead - w/o Doors or Hardware nce Overhead - 10" x 19" - w/o Hardware

Floor Plan	D-15 - D-16
Accessories Group	D-17 - D-20
Bath Group	D-21 - D-22
Bedroom Group	D-23 - E-02
Chassis Group	E-03 - E-07
Curtain, Cushion & Pad Group	E-08 - E-16
Dinette Group	E-17 - E-18
Driver's Compartment Group	E-19 · E-20
Electrical Group	E-21 - E-23
Exterior Body Group	E-24 - F-04
Galley Group	F-05 - F-09
Heating & Air Conditioning Group	F-10 - F-11
Interior Finish Group	F-12 - F-14
Labels Group	F-15 - F-20
LP Group	F-21
Lounge Group	F-22
Sealants & Fasteners Group	F-23 - G-01
Water & Sewage Group	G-02 - G-03
Window, Vent & Exterior Door Group	G-04 - G-18
-	

## SEALANTS & FASTENERS GROUP

#### SCREWS & FASTENERS

SEALANTS	āt i	FÁSTE	inens	GROUP	Í

#### SCREWS & FASTENERS (CONTINUED)

Key	Part Number	U/M	Description	Key	Part Number		Description
	000C12-05-16B	EA	Belt - Hex - 5/16 - 18 x 1 - Zn 5		000G53-04-06B		Screw - Machine - 1/4 - 20 x 3/8 PPH -
	000C12-10-24B	EA			000G54-04-20B	EA	Screw - 1/4 - 20 x 1 1/4 PTH Typ 23 - 2
	000C13-07-488	EA			000G56-12-48B	EA	Screw - Wood - 12 - 11 x 3 - POH
	000C18-06-488	EA			000G60-10-28T	EA	Screw - SF/CR 10 - 16 x 1.75 - Black
	000C26-04-10B	EA			000G67-10-08B	EA	Screw - 10 - 12 x 1/2 PPH - Zn
	000C26-05-208	' EA	Bolt - Hex - Ser Fig 5/16 - 18 x 1 1/4" - Zinc		000G67-10-08R	EA	Screw - 10 - 12 x 1/2 PPH - Beige - Ty
	000D24-10-00B	EA	Nut - Hex - Locking - 10-32 - Zn		000G67-10-10D	EA	Screw - 10 - 12 x 5/8 PPH - Black
	000039-04-008	EA	Nut - Hex - Ser Flange - Locking - 1/4 - 20 Zn		000G67-10-10B	EA	Screw - 10 - 12 x 5/8 PPH - Zn - Type Screw - 10 - 12 x 5/8 PPH - Beige - Ty
	000D39-05-00B	EA	Nut - Hex - Ser Fig Lk - 5/16 - 18 - Zn		000G67-10-10R	EA	Screw - 10 - 12 x 5/8 PPH - Off White
	000039-06-008	EA	Nut - Hex - Ser Fig Lk - 3/8 - 16 - Zn		000G67-10-10S	EA	Screw - 10 - 12 x 3/2 PPH - On White Screw - 10 - 12 x 3/2 PPH - Zn
	000D39-08-00B	EA	Nut - Hex - Ser Fig Lk - 1/2 - 13 - Zn		000G67-10-12B	EA	
	000D44-07-00B	EA	Nut - Hex - Ser Fig Lk - 7/16 - 20 - Zn		000G67-10-12P 000G67-10-12R	EA EA	Screw - 10 - 12 x 3/4 PPH - Beige
	000E13-11-00B	EA	Washer - Flat - 3/16" Wide - Zn		000G67-10-120	ĒĂ	
	000E13-14-00B	EA	Washer - Flat - 1/4" Wide - Zn		000G68-10-36T	EA	Screw - 10 - 12 x 2.25" POH - Black
	000E13-20-00B	EA	Washer - Flat - 7/16" Wide - Zn Washer - Lasking No. 10 Ext. Tooth - Zo		000G67-10-16B	EA	Screw - 10 - 12 x 1 PPH - Zn
	000E14-10-00B	EA	Washer - Locking - No 10 Ext. Tooth - Zn Screw - 6 - 20 x 5/8 PPH - Zn		000G67-10-16P	ĒĀ	Screw - 10 - 12 x 1 PPH - Dark Brown
	000G11-06-10B	EA	Screw - 6 - 20 x 5/8 PPH - Brass		000G67-10-20D	ĒĀ	Screw - 10 - 12 x 1.25" PPH - Black
	000G11-06-10J	EA EA			000G67-10-24B	EA	Screw - 10 - 12 x 1 1/2 PPH - Zn
	000G11-07-08B	EA	Screw - B - 18 x 3/8 PPH - Zn		C-0G67-10-32B	EA	Screw - 10 - 12 x 2 PPH - Zn
	000G11-08-06B	EA			000G67-10-36T	EA	Screw - 10 - 12 x 2.25 PPH - Black
	000G11-08-08B 000G11-08-12B	EA			000G68-06-10G	EA	Screw - 6 - 18 x 5/8 POH - Antique Br
	000G11-08-12D	ĒĂ			000H16-04-06R	EA	Rivet - Pop - AL 1/8 x .313375
	000G11-08-12E	EA			005081-01-000	EA	Nut - Speed - C Type - No. 8 Screw
	000G11-08-12P	EA			062401-01-000	ĒA	Clamp - Hose - Wormgear81" x 1.3
	000G11-08-12R	EA			062401-02-000	ĒA	Clamp - Hose - Wormgear - 1.56" - 2.
	000G11-08-12S	EA			062401-04-000	ĒA	Clamp - Hose - Wormgear69" x 1.1
	000G11-08-16S	EA			062401-06-000	EA	Clamp - Hose - Wormgear22" x .64
	000G11-10-12D	ĒA			007161-01-000	EA	Clamp - Hose - Spring Type - 1/2"
	000G11-10-12S	ĒĀ			008343-01-000	EA	Tie - Wire - 6"
	000G11-10-24P	EA	Screw - 10 - 16 x 1 1/2 PPH - Dark Brown		006386-01-000	EA	Grommet - Snap - 3/8
	000G12-06-08T	EA			006401-01-000	EA	Strap - Conduit - 3/4" - 1 Hole - Galvi
	000G12-08-12R	EA			010495-01-000	EA	Clamp - Cable - 9/16"
	000G12-06-12S	EA			010497-01-000	EA	•
	000G12-08-16S	EA			010437-03-000	EA	
	000G13-06-68B	EA			010499-01-000	EA	
	000G13-06-10G	EA			016604-01-000	EA	
	000G13-07-12B	EA			083609-0 -000		Clamp - Wire Dual - Equal 5/8" Dia.
	000G13-08-16B	EA	Screw - 8 - 18 x 1 PFH - Zn		084884-01-000	EA	
	000G18-08-12B	EA			087721-01-000		Screw - Flat Head - Tapping - 1/4 x 1
	000G18-08-16B	E.A			089371-01-000 075148-02-000		Screw - Machine - 8 - 32 x 3 5/16 - Z
	000G18-08-22B	EA				EA	• • • • • • • • • • • • • • • • • • • •
	000G32-10-06B	EA			075908-01-000 049455-04-000	EA EA	
	000G39-06-10T	E/			076790-01-000		Screw - 6 - 20 x 1 1/4 PPH - Black
	000G39-06-16T	E/			063729-04-000		Rivet - 10 - 32 UNF010080
	000G39-08-06B 000G39-08-06B	E/ E/			037277-02-000		Washer - Plastic - Off White
	000C39-08-085	E E			088497-C1-000	EA	
	000G39-08-08R	Ē			083498-01-000	EA	_
	000G39-08-12B	Ē					
	000G39-06-12R	Ē					
	000G39-09-16S	Ē					
	000G39-08-24B	Ē					
	000G39-06-24S	Ē					
	000G39-08-32B	Ē					
	000G39-10-10S		A Screw - SF/DR 10 - 16 x .62" PPH - Off White				
	000G39-10-12D	-	A Screw - SF/DR 10 - 16 x 3/4 PPH - Black				
	000G39-10-12R		A Screw - SF/DR 10 - 16 x 3/4 - Beige				
	000G39-10-20B	-	A Screw - SF/DR 10 - 16 x 1 1/4 PPH - Zn				
	000G39-12-12E	Ξ	A Screw - SF/DR 12 - 14 x 3/4 PPH - Chrome				
	000G42-04-16B	E	A Screw - SF/DR 1/4 - 14 x 1 HWH - Zn				

## (CONTINUED)

hine - 1/4 - 20 x 3/8 PPH - Zn 20 x 1 1/4 PTH Typ 23 - Zn

12 x 1/2 PPH - Beige - Type A

12 x 5/8 PPH - Zn - Type A 12 x 5/8 PPH - Beige - Type A 12 x 5/8 PPH - Off White

12 x .75 PPH - Dark Brown

18 x 5/8 POH - Antique Brass

d - C Type - No. 8 Screw ose - Wormgear - .81" x 1.75" ose - Wormoear - 1.56" - 2.5" ose - Wormgear - .69" x 1.25" ose - Wormgear - .22" x .62"

nduit - 3/4" - 1 Hole - Galvanized Steel

at Head - Tapping - 1/4 x 1 1/4 LG - Zn achine - B - 32 x 3 5/16 - Zr. rounding - Bronze Screws achine - 10 - 32 x .56 PTH - Zn - 16 x 1 PTH w/Washer - Beige 20 x 1 1/4 PPH - Black

## 1990 WINNEBAGO TABLE OF CONTENTS

A-01 - A-02
A-03
A-04 - A-06
A-07 - D-14
D-(5 - G-18
G-19 - K-01

Floor Plan	D-15 - D-16
Accessories Group	D-17 - D-20
Bath Group	D-21 - D-22
Bedroom Group	D-23 - E-02
Chassis Group	E-03 - E-07
Curtain, Cushion & Pad Group	E-06 - E-16
Dinette Group	E-17 - E-18
Driver's Compartment Group	E-19 - E-20
Electrical Group	E-21 - E-23
Exterior Body Group	E-24 - F-04
Galley Group	F-05 - F-09
Heating & Air Conditioning Group	F-10 - F-11
Interior Finish Group	F-12 - F-14
Labels Group	F-15 - F-20
LP Group	F-21
Lounge Group	F-22
Sealants & Fasteners Group	F-23 - G-01
Water & Sewage Group	G-02 - G-03
Window, Vent & Exterior Door Group	G-04 - G-18

### SEALANTS & FASTENERS GROUP (CONTINUED)

#### SEALANTS & ADHESIVES

## WATER & SEWAGE GROUP

#### PLUMBING & REPAIR PARTS

			SCALANIS & AUTESIYES				PLUMBING & REPAIR PARTS
Key	Fart Number         004020-01-000         004005-02-000         087211-01-000         053766-07-000         053766-08-000         053766-02-000         053766-02-000         053766-02-000         053766-02-000         053766-02-000         002328-02-000         091255-02-000         09340-01-000         077967-01-000         034552-04-000         034552-04-000         034552-04-000         034552-04-000         034552-04-000         034552-04-000         034552-04-000         034552-04-000         034552-07-000         034552-07-000         034552-07-000         059640-01-000         059640-02-000         069640-03-000         069540-07-000         069540-07-000         069640-07-000         069540-07-000         069540-07-000         069640-07-000         069540-07-000         069540-07-000         069540-07-000         069640-07-000         069640-07-000         076322-01-000         076322-01-000         07	O G G G B B B B B B F F F F F B B B B B B	Description Adhesive - ABS Cement (Plastic Finings) Adhesive - Swift - Glue (Sidewalls) Adhesive - Promotor Bedding Compound - Tube - Beige (Exterior) Bedding Compound - Tube - Clear (Window) Bedding Compound - Tube - Gray (Exterior) Bedding Compound - Tube - Gray (Exterior) Bedding Compound - Tube - Off White (Exterior) Bedding Compound - Tube - Off White (Exterior) Book - Rubber Spacer (Windshield) Seal - Foam - Liosed Cell (Exterior Stower) Seal - Foam - Closed Cell (Exterior Stower) Seal - Foam - Closed Cell (Exterior Stower) Seal - Refrigerator Cabinet Sealant - Acrylic Latex - Tube - Off White (Interior Sealant) Sealant - Silicone - Beige Sealant - Silicone - Dark Gray Sealant - Silicone - Dark Gray Sealer Ribbon75" x .125" x 30' Sealer Ribbon75" x .125" x 30' Sealer Ribbon75" x .125" x 30' Sealer Ribbon132" x 1.5" x 100' Sealer Tape - Sili6" x 1.2" Sealer - Stain (Ceiling) Seam Sealer - Tube - Clear (Cap to Sidewall) Tape - Adhesive10mm x 1.5" Wide Tape - Adhesive10mm x 1.5" Wide Tape - Foam - Double Coated045 x 1" (Fiberglass Sidewall Seams) Tape - Foam - Double Coated045 x 1" (Fiberglass Sidewall Seams) Tape - Foam - Double Coated045 x 1" (Fiberglass Sidewall Seams) Tape - Foam - Double Coated045 x 1" (Fiberglass Sidewall Seams) Tape - Foam - Double Coated045 x 1" (Non-Structural Fastening) Tape - Foam - Double Coated031" x .75" x 72" (Non-Structural Fastening) Tape - Foam - Double Coated031" x .75" x 72" (Non-Structural Fastening) Tape - Foam - Double Coated031" x .75" x 72" (Non-Structural Fastening) Tape - Foam - Double Coated031" x .75" x 72" (Non-Structural Fastening) Tape - Foam - Double Coated031" x .75" x 72" (Non-Structural Fastening) Tape - Foam - Double Coated031" x .75" x 72" (Non-St	Ксу 	049032-01-003 011091-02-000 010166-01-000 045729-01-000 045729-01-000 042989-04-000 M02673-02-X11 042989-02-000 042989-02-000 042989-03-000 042989-03-000 042989-03-000 042989-03-000 042989-03-000 042989-03-000 042989-03-000 052955-01-000 052955-01-000		<b>Description</b> Adapter - Offset - Reducer - 3" x 1 1/2" - Plastic Black Adapter - Nose Cone - 3/8" or 1/2" Tubing - Plastic - Gray Adapter - Swiver - 1/2" Tube x 1/2" FPT - Plastic - Gray Adapter - Swiver - 1/2 Tube x 1/2" FPT - Plastic - Gray Adapter - Sewer Hose to 3" Pipe Bushing - Reducer - Plastic - 1 1/2 S x 1 1/4 H Busthing - Reducer - Plastic - 1 1/2 S x 1 1/4 T - Plastic - Black Connector - 1/2 F x 3/3 MPT - Plastic Connector - 1/2 F x 3/3 MPT - Plastic Continuous Waste - Double Sink - 11 7/8" (US) Coupler Rubber - 3" x 5" Drain Valve - 1/2 F x 1/2 F - Plastic Elbor - Plastic - 1/8 BD x 1 1/2 x 45° H x H Elbor - Plastic - 1/8 BD x 1 1/2 x 45° Elbor - Plastic - 1/8 BD x 1 1/2 x 45° Elbor - 1 1/4 Eb x 1 1/4 MPT x 90° Elbor - Flustic - 1/4 BD x 1 1/2 x 90° x H x H Elbor - Plastic - 3/ MPT x 3/8 Baro Flbow - Plastic - 3/4 BD x 1 3/8 Baro Flbow - Plastic - 3/4 Bend x 1.5" Hub x 1.15" Spigot - Black - Elbow - Plastic - 1/8 Bend - 3" S x H - Flastic Fibrer - Water Tank - Screen In Tank Fitter - Water Tank - Screen In Tank Fitter - Water Tank - Screen In Tank Fitter - Water Tank - Screen In Tank Flange - Closet - 4" F x 3" FPT (US) Grommet - Holding Tank Coupler - 3" Hose - 90° - 51" ID x 4" x 6" Holder - Ring - 1.6" Dia - Metal Nut - Faucet - 1/2 Tube x 1/2 FPT Nut - 1/2 F - Plastic Nut - Strainer Nut
	002825-01-000	77	Weather Stripping (Roof Vent)		042989-02-000 042989-03-000 042989-05-000	EA EA EA	Spinweid Fitting - Water Tank - 3/8* FPT - Plastic - Off White Spinweld Fittings - Plastic - 1/4 NPT Spinweld Fittings - Plastic - 1/2 FPT
				•.	052955-01-000	EA	Tee - Plastic - 1/2 F x 1/2 F x 1/2 MPT Tee - Plastic - 1/2 F x 1/2 MPT x 1/2 F Tee - Plastic - 1/2 F x 1/2 F x 1/2 F Tee - Barb - 5/8 x 5/8 x 5/8 Tee - Sanitary - 1 1/2" Hub x Hub x Hub - Plastic - Black Tubing - Smooth - Flexible - 1 1/4" ID Tubing - Vinyl - 3/8 ID
			G-1		072346-01-000 070916-01-000 052960-01-000 079968-01-000 069735-01-000 010073-01-000	EA EA EA EA EA	<ul> <li>Valve Asm 3" ELL - Slip x 3" Bayonette w/Cap &amp; 2" Socke</li> <li>Valve - Dual Dump w/Cap - 3" x 1 1/2" - Plastic - Black</li> <li>Valve - Line Drain - 1/2 F x 1/2 F</li> <li>Vent - Mech. Trap Arm - Anti-Siphora - 2" Dia. x 7.3" - Plastic</li> </ul>

1 1/2" - Plastic Black 2" Tubing - Plastic - Gray /2\* FPT - Plastic - Gray . /2 S x 1 1/4 H /2 S x 1 1/4 T - Plastic - Black lastic - 11 7/8" (US) stic x 45° H x H x 90º Left 1/2 x 45₽ x 90° × 90º Left x9-0° x H x H ars<u>e</u> F (In Tank Filter) ' Hub x 1.15" Spigot - Black - Plastic - 3" S x H - Plastic Галк ank

#### PT

## 1990 WINNEBAGO TABLE OF CONTENTS

INTRODUCTION	A-01 - A-02
ABBREVIATIONS	A-03
ALPHABETICAL/GROUP REFERENCE	A-04 - A-06
WF424RC	A-07 - D-14
WF426RT	D-15 - G-18
WF42781	G-19 - K-01

### 1990 WF426RT INDEX

Floor Plan	D-15 - D-16
Accessories Group	D-17 - D-20
Bath Group	D-21 - D-22
Bedroom Group	D-23 - E-02
Chassis Group	E-03 - E-07
Curtain, Cushion & Pad Group	E-08 - E-16
Dinette Group	E-17 - E-18
Driver's Compartment Group	E-19 - E-20
Electrical Group	E-21 - E-23
Exterior Body Group	E-24 - F-04
Galley Group	F-05 - F-09
Heating & Air Conditioning Group	F-10 - F-11
Interior Finish Group	F-12 - F-14
Labels Group	F-15 - F-20
LP Group	F-21
Lounge Group	F-22
Sealants & Fasteners Group	F-23 - G-01
Water & Sewage Group	G 02 - G-03
Window, Vent & Exterior Door Group	G-04 - G-18
•	

## WATER & SEWAGE GROUP (CONTINUED)

#### HOLDING TANKS

## WINDOW, VENT & EXTERIOR DOOR GROUP

#### ACCESS DOORS

Key	Pact Number 045195-01-000	U/M EA	Description Tank - Water - 30 Gallon w/o Fittings - 34.5" x 18" x 12"	Key	Part N 079578-
	045195-02-000	EA	Tarik Asm Water - 35 Gallon - w/Fittings- 34.5" x 18" x 12"		08150
	083141-01-003	ĒA	Tank - Holding - 30 Gallon - Sewage - 14.5" x 8.5" x 51.4"		05:07
	075298-01-000	ΞA	Tank - Holding - 37 Gallon - Waste Water - 13.3" x 33" x 27"		07935
			WATER HEATER & REPAIR PARTS		08268
	<b>-</b>				08410
Key	Part Number		Description		03410
	051391-01-000	EA	Heater - Water - Atwood G6A-3		08410
	051191-01-700 051301-01-715	EA EA	Hinge Kit - w/Clip - Atwood #92553 & 92559 Drain Plug - Atwood #91561		088794
	051351-01-702	EA	Tank - Joner - G6A-2, 3, 6 - Water Heater - Atwood 91412		09034
	051331-01-704	EA	Valve - Relief - 1/21 Fitting - Atwood 91604		08858
	051391-01-705	EA	Fastener - Camloc - Atwood #92609	•	03855
	05139.01-706	EA	Gnile - Exhaust - Atwood #92787		079455
	051391-01-712	EA	Thermostat - 3/8" NPT Inlet		03180
	051391-01-708	EA	Burner - Main - Atwood #92615		0793
	051391-01-709	EA	Pilot Asm w/Thermocoupte & Tube		0325
	051391-01-710	EA	Onfice - Main Burner - Atwood #92742		0799
	051391-01-711	EA	Elbow - Orifice - Main Burner		137932
	051391-01-714 051391-03-000	EA EA	Elbow - 45 Degree - 3/8" Fix 3/8" MPT - Atwood #91044 Heater - Water - w/Electric Ignition - Atwood # G6A-3E, 4E & 6E		0792
	051393-03-700	EA	Tank - Inner (G6A-3E) Rear Mount - Atwood #91409		07945
	051391-04-700	ĒA	Tank - Inger (G6A-3E) Front Mount - Atwood +91608		0640
	051391-04-705	EA	Tank - Inner - G6A-4E & 6E - Front Mount - Atwood #9164		0793
	051391-01-704	EA	Valve - Relief - 1/2" Fitting - Atwood #91604		0926
	051391-01-705	EA	Fastener - Camloc - Atwood #92609		0799 07945
	051393-01-701	EA	Switch Package - Atwood #91959		01943
	051393-01-702	EA	Switch - Energy Cut-Off - Atwood #91951		0799
	051391-04-701	EA	Thermostat 12 VDC - 120 Preset - Atwood #91470 - Front Mount Only		0818
	051393-01-703 051393-01-721	EA EA	Thermostat - Rear Mount - Atwood #91952		08326
	051393-01-704	EA	ECO & Thermostat Asm Front Mount - 140 Degree - Atwood # Circuit Board - w/Black Box - Atwood #91420		0793
	051391-01-706	EA	Grille - Exhaust - Atwood #92787		0828
	05.393-01-705	ĒĀ	Onlice Holder - Atwood #91925		064{
	051391-01-710	EA	Orifice - Main Burner - Atwood #92742		0810
	051393-01-716	EA	Spark & Probe Asm Atwood #91606		<ul> <li>These</li> </ul>
	051391-01-708	EA	Burner - Main - Atwood #92615		
	051393-01-718	EA	Valve - Dual Solenoid - Atwood =91605		
	051391-01-715	EA	Drain Plug - Atwood #91561		
	051391-01-700 051393-01-000	EA EA	Hinge Kit - w/Clip - Atwood #92568 & 92559 Water Heater - w/Motor Aid - Pilotless Ignition - Atwood GH6-3E, GH6-4E or		
			GHI-5E		
	051391-04-705 051393-01-714	EÁ E A	Tank - Inner - GH6-3E - Front Mount - Atwood #91609		
	051393-01-714	EA E A	Tank - Inner - GH6-3E - Rear Mount - Atwood #91408 Tank - Inner - Front Mount - GH6-4E & 6E - Atwood #91642		
	051391-01-704	EA	Valve - Relief - 1/2" Fitting - Atwood #91604		
	051391-01-705	ĒA	Fastener - Camioc - Atwood #92609		
	051393-01-701	EA	Switch Package - Atwood #91959		
	051393-01-70?	EA	Switch - Energy Cut-off - Atwood #91951		
	051391-04-701	EA	Thermostal - 12 VDC - 120 Preset - Atwood #91470 - Front Mount Only		
	051393-01-703	EA	Thermostat - Rear Mount - Atwood #91952		
	051393-01-721	EA	ECO & Thermostat Asm Front Mount - 140 Degree - Atwood #		
	051393-01-704	EA			
	051391-01-706 051393-01-705	EA EA	Grille - Exhaust - Atwood #92787 Onfice Holder - Atwood #91925		
	051391-01-710	EA			
	051393-01-716	EA			
	051391-01-708				
	051393-01-718	EA	Valve - Dual Solenoid - Atwood #91605		
	051391-01-715		Drain Plug - Atwood #91561		
	051391-01-700			•	
	NUTE: Rems be	HOW ass	semblies are serviceable parts for that assembly.	3	

Part Number	U/M	Description
79578-07-X08	EA	Door Asm Access - 27" x 12"
081531-02-000	EA	Hinge - 21 x 961
064075-07-000	FT	Seal - Bulb
079355-04-000	EA	Look Asm Key Type - w/o K
082584-01-700	ΞA	Key - Compariment Door Lock
84103-03-000	EA	Docr Asm Refrigerator - Vente
034104-03-000	EA	Jamb - Refrigerator Door - Off
084104-01-700	EA	Lock - Male - Dryus Fastenets
084104-01-701	EA	Look - Female - Dryus Fasten
88794-01-000	ËA	Doct Asm Power Cord w/Hate
090340-01-000	EA	Seal - Foam Closed Cell - 1/4
088550-03-000	EA	Box - Power Cord
038580-08-000	EA	Box - Feket Cord
79455-07-001	EA	Door Asm Storage
051801-02-000	EA	Hinge - 2" x 96"
054075-07-000	FT	Seal - Bulb
079356-03-000	EA	Lock Asm Key Type - wid 1
0325801-700	ΕA	Key - Compariment Door Loo
079927-03-000	EA	Lock Asm Taist Type
379321-01-T03	EA	Door Asm Generator
079245-01-000	EA	Jamb Asm Generator Door
079455-01-T95	ĒA	Doot Asm Access w/Seal
064075-07-000	FT	Seal - Bulb
079366-03-000	ΕĄ	Lock Asm Key Type - w/o
092684-01-700	EA	Key - Compartment Door Loc
079927-03-000	EA	Lock Asm Twist Type
079455-03-T95	EÅ	Door Asm LP
054075-07-000	FT	Seal - Bulb
079927-03-000	EA	Lock Asm Twist Type
081801-02-000	EA	Hinge - 2" x 96"
083264-05-X08	EA	Door Asm Storage Company
079365-04-000	EA	Look Asm Key Type - w/o
082584-01-700	EA	
064075-07-003	FT	
021201.02.000	EA	Hippe - 2" x 96"

81801-02-000 EA Hinge - 2" x 96" ise parts were used from 9/21/89 on.

- Off Write

Keys ck ted - Off White off White ers ners itch 14° x 1/2° x 50'

## 1990 WINNEBAGO TABLE OF CONTENTS

INTRODUCTION	A-01 - A-02
ABBREVIATIONS	A-03
ALPHABETICAL/GROUP REFERENCE	A-04 - A-06
WF424RC	A-137 - D-14
WF426RT	D-15 - G-18
WF427RT	G-19 - K-01

o Keys ook

or - Off White

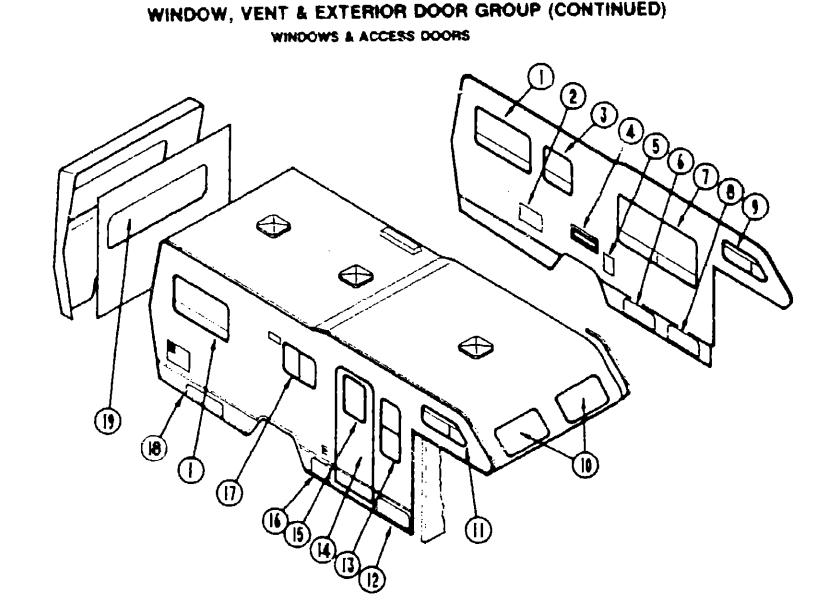
> Keys ock

iment o Keys .ock

### 1990 WF426RT INDEX

Floor Plan	D-15 - D-16
Accessories Group	D-17 - D-20
Bath Group	D-21 - D-22
Bedroom Group	D-23 - E-02
Chassis Group	E-03 - E-07
Curtain, Cushion & Pad Group	E-06 - E-16
Dinette Group	E-17 - E-18
Driver's Compartment Group	E-19 - E-20
Electrical Group	E-21 - E-23
Exterior Body Group	E-24 - F-04
Gailey Group	F-05 · F-09
Heating & / ir Conditioning Group	F-10 - F-11
Interior Finish Group	F-12 - F-14
Labels Group	F-15 - F-20
LP Group	F-21
Lounge Group	F-22
Sealants & Fasteners Group	F-23 - G-01
Water & Sewage Group	G-02 - G-03
Window, Vent & Exterior Door Group	G-04 - G-18

8



Key	Part Number	U/M	Description	Key	Part Number	_	Description
1	092235-07-Y12	E,A	Window Asm Single Tipout	11	098646-01-706	EA	Window Asm Slant Slider - Right
2	079578-07-X08	EA	Door Asm Access	. 12	079455-01-T95	EA	Door Asm Access w/Seal
ā	092235-1D-Y12	ĒĀ		13	098644-02-705	EA	Window Asm Raised Slider
	064103-03-000	EA	Door Asm, - Refrigerator Access - Off White	14	M01870-39-AA5	EA	Door Asm Entrance
-	084104-03-000	EA	Jamb - Refrigerator Access	14	M01870-39-AA6	EA	Door Asm Entrance
5	068794-01-000	EA	Door Asm Power Cord w/Hatch	14	M01870-39-AA7	EA	Door Asm Entrance
6		EA	Door Asm Storage	15	079733-04-T03	EA	Window Asm Picture
7	092234-03-Y12	EA	Window Asm Double Tipout	16	079455-03-T95	EA	Door Asm LP
Ŕ	M79321-01-T03	EA	Door Asm Generator	17	098647-06-705	EA	Window Asm Horizontal Slider
ā	098645-02-700	ĒA	Window Asm Slant Slider - Left	18	083264-05-X08	EA	Door Asm Storage Compartment
10		EA	Window Asm Picture	19	078536-01-T03	EA	

.

### G-5

## 1990 WINNEBAGG TABLE OF CONTENTS

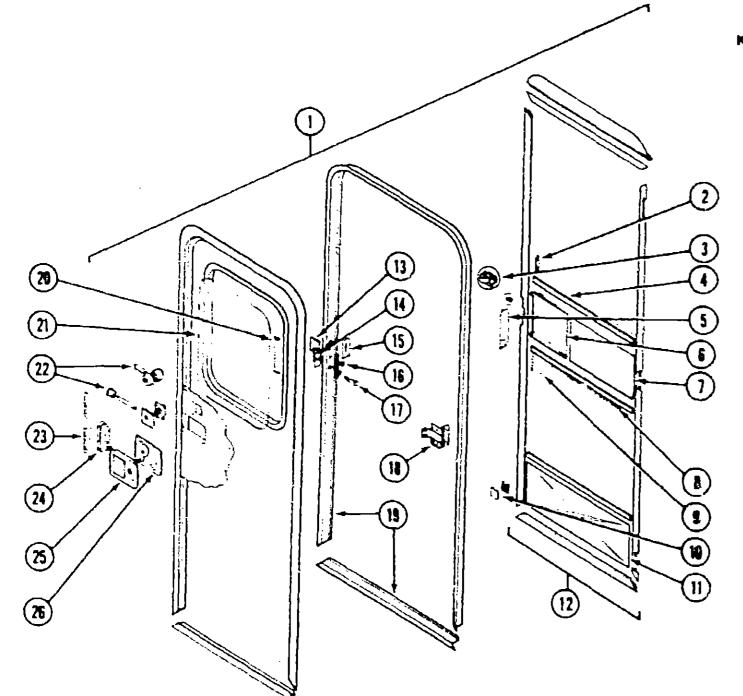
INTRODUCTION	A-01 - A-02
ABBREVIATIONS	A-03
ALPHABETICAL/GROUP REFERENCE	A-04 - A-06
WF424RC	A-07 - D-14
WF426RT	D-15 - G-18
WF427RT	G-19 - K-01

## 1990 WF426RT INDEX

Floor Plan	D-15 - D-16
Accessories Group	D-17 • D-20
Bath Group	D-21 - D-22
Bedroom Group	D-23 - E-02
Chassis Group	E-03 - E-07
Curtain, Cushion & Pad Group	E-08 - E-16
Dinette Group	E-17 - E-18
Driver's Compartment Group	E-19 - E-20
Electrical Group	E-21 - E-23
Exterior Body Group	E-24 - F-04
Galley Group	F-05 - F-09
Heating & Air Conditioning Group	F-10 - F-11
Interior Finish Group	F-12 - F-14
Labels Group	F-15 - F-20
LP Group	<b>F-2</b> 1
Lounge Group	F-22
Sealants & Fasteners Group	F-23 - G-01
Water & Sewage Group	G-02 G-03
Window, Vent & Exterior Door Group	G-04 - G-18
HARANI TAULE CHARACTER POOL D. COP	

## WINDOW, VENT & EXTERIOR DOOR GROUP (CONTINUED)

ENTRANCE DOOR



.

Key	Part Number	U/M	Description
1	M01870-39-AA5	EA	Door Asrr Entrance - w/Screen
1	M01870-39-AA6	EA	Door Asm Entrance - w/Screen
1	M01870-39-AA7	EA	Door Asm Entrance - w/Screen
	095276-01-01A	EA	Frame Asm Entrance Door - Of
	089748-01-000	EÁ	Frame - Entrance Doot - Bottom I
	044582-02-000	EA	Drip Cap - Top Entrance Door Ja
	075639-04-000	EA	Garnish - Radius - Entrance Door
2	050712-05-00-1	EA	Door Handle - Screen Door
3	009018-01-00	EA	Roller Catch - Screen Door
	058025-02-000	EA	Ckp - Roller Latch Calch
	009016-01-000	EA	Catch - Elbow - Spring Loaded - !
4	078777-01-000	EA	Slider Channel (Mullion Insert)
5	079087-02-000	EA	Strike - Slider - Screen Door
6	073086-02-000	ĒA	Slider - Screen Door
7	016454-01-000	EA	Insert - Screen Door
8	002294-01-000	FT	Spline - Black
9	002293-02-000	SF	Screen - Window - 26" - Charcoa
10	065774-01-000	FT	Fastener - Dual Lock - 1" Wide
10	085774-02-000	FT	Fastener - Dual Lock - 1" Wide
11	078552-03-000	EA	Insert - Screen Door - Lower
12	079012-01-001	ĒA	Screen Door Asm.
•=	078595-01-000	ĒĀ	Plate - Screen Door
13	077461-03-000	EA	Strike Cover - Off White
14	041546-03-000	ĒĂ	Angle Bracket
15	081067-01-000	ĒĀ	Deadbolt - Gasket - w/Slit
16	058806-01-000	ĒA	Plug - Tapered Plastic
17	039539-01-000	ĒÂ	Strike
18	097724-01-04A	ĒĀ	Hinge - Entrance Door - Unpainte
19	095277-02-01A	EA	Door Jamb - Entrance Door
	051049-01-000	EA	Jamb - Bottom - Entrance Door -
	079207-01-000	EA	Striker - Boller Catch - Welded to
	095278-01-01A	EA	Jamb - Door - Entrance - 25.9" x
20	087561-01-000	FT	Window Seal
21	002181-06-000	EA	Glass - Picture Window
21	079733-04-T03	ĒĀ	Window Asm Picture - 17" x 2
	567609-27-000	ĒĀ	Inside Frame (not included in as
22	039738-01-000	ĒĀ	Deadbolt Asm Round
22		ĒĀ	Deadboit Asm Square - Black
22		ĒĀ	Deadbolt Asm Entrance Door -
~~	101147-01-000	EA	Bolt - Security - 4.12"
	095229-01-700	EA	Key Blank
23	-	EA	Stitener - Entrance Door
23		EA	
25		EA	Laich Asm Entrance Door Laich Asm Plate
26		ĒĀ	
<u>a</u>	039984-01-000	EA	
		FT	
	075673-01-000		Seal - Pile - Adhesive Back - Gri
	100128-01-000	FT	Seal - Pile - Adhesive Back - Gri
	075671-01-000	FT	Seal - Sponge - Lazy T Shaped
	002748-01-000	EA	
	076725-01-000	EA	-
	039715-01-000	EA	
	072893-01-000	EA	
	081914-01-000	EA	
	090340-01-000	FT	Seal - Foam - Closed Cell - 1/4"

## G-7

n Door n Door n Door Mf White Portion amb - Off Wihite or

## 1990 WINNEBAGO TABLE OF CONTENTS

INTRODUCTION	A-01 - A-02
ABBREVIATIONS	A-03
ALPHABETICAL/GROUP REFERENCE	A-04 - A-06
WF424RC	A-07 - D-14
WF426RT	D-15 - G-18
WF427RT	G-19 . K-01

Screen Door

រស

1<del>o</del>d

r - 25.9" - Unpainted to Door Jamb 1 x 74.6" - Unpainted

25" (w/o inside frame) ssembly)

- w/2 Keys - Black

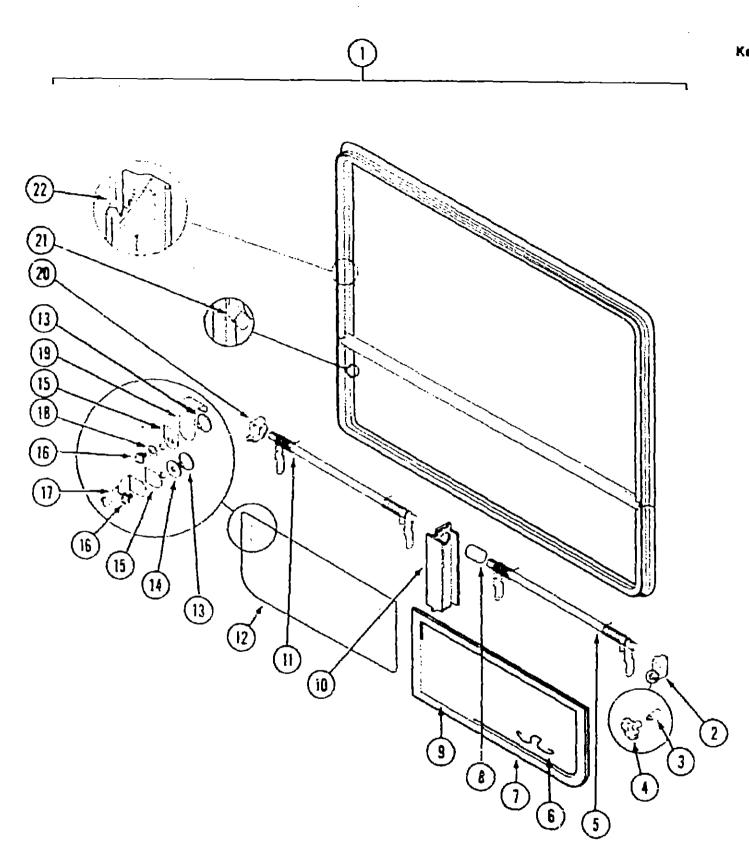
k

ray ray

2" - Beige

.43" Diameter - Black 1/4" x 1/2" x 50'

Floor Plan	D-15 - D-16
Accessories Group	D-17 - D-20
Bath Group	D-21 - D-22
Bedroom Group	D-23 - E-02
Chassis Group	E-03 - E-07
Curtain, Cushion & Pad Group	E-08 - E-16
Dinette Group	E-17 - E-18
Driver's Compartment Group	E-19 - E-20
Electrical Group	E-21 - E-23
Exterior Body Group	E-21 - F-04
Galley Group	F-05 · F-09
Heating & Air Conditioning Group	F-10 - F-11
Interior Finish Group	F-12 - F-14
Labels Group	F-15 - F-20
LP Group	F-21
Lounge Group	F-22
Sealants & Fasteners Group	F-23 - G-01
Water & Sewage Group	G-02 · G-03
Window, Vent & Exterior Door Group	G-04 - G-18



## WINDOW, VENT & EXTERIOR DOOR GROUP (CONTINUED)

#### DINETTE & LOUNGE DOUBLE TIPOUT WINDOW

ey.	Part Number	U/M	Description
i	092234-03-Y12	EA	Window Asm Double Tipout - 31
	090893-09-01A	EA	Inside Frame (not included w/Wind
2	035302-02-000	EA	Operator Drive
3	090025-01-000	EA	Extension - Window Knob (not inkn
4	067052-02-000	EA	Window Knob - Beige (not included
	089371-01-000	ÉÅ	Screw - Window Knob (not include
5	063227-06-000	EA	Torque Tube Asm.
6	100168-01-000	EA	Screen Clip
7	100234-04-807	EA	Screen Asm Right Side (lilustrate
	100234-03-807	EA	Screen Asm Left Side (Not illustr
	080914-01-000	EA	Corner Key - Screen Asm.
8	068816-51-001	EA	Torque Tuba Sleeve
9	060218-03-000	SF	Window Screen - 12."
	100240-01-000	FT	Window Screen Spline
10	090636-55-001	EA	Mullion - Vertical - Black
11	063228-08-000	EA	Torque Tube Asm.
12	084068-22-000	EA	Glass - 9.2" x 29.9"
13	066762-01-000	EA	Window T-Nut
14	068927-03-000	EA	Seal - Rubber
15	084473-01-000	EA	Seal - Rubber
16	086763-01-000	EA	Screw - #10 - 32 x 1/4" PTH
17	097578-01-000	EA	Connecting Rod Asm.
	084453-01-000	EA	Plastic Washer06 x .50 x .135
	085315-01-000	EA	Shoulder Rivet
	031649-01-000	EA	Snap Ring Clip
18	084453-02-000	EA	Plastic Washer06 x .50 x .25
19	089913-01-000	EA	Hinge
20	035302-01-000	ĒA	Operator Drive
21	034057-02-000	FT	Seal - Sponge Rubber
<u>22</u>	069640-05-000	FT	<ul> <li>Ribbon Seal (not included w/Wind-</li> </ul>

Ribbon Seal (not included w/Window Assembly)

31.5" x 60.9" (w/o inside frame) Jindow Assembly)

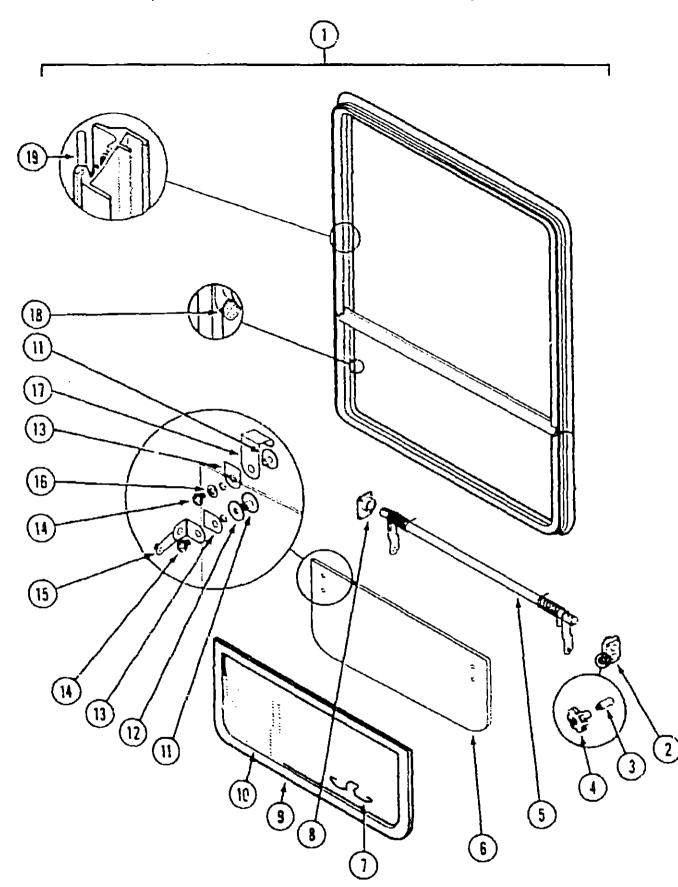
inkuded w/Window Assembly) uded w/Window Assembly) uded w/Window Assembly)

traled) lustrated)

## 1990 WINNEBAGO TABLE OF CONTENTS

INTRODUCTION	A-01 - A-02
ABBREVIATIONS	A-03
ALPHABETICAL/GROUP REFERENCE	A-04 - A-06
WF424RC	A-07 - D-14
WF426RT	D-15 - G-18
WF427RT	G-19 - K-01

Floor Pian	D-15 · D-16
Accessories Group	D-17 - D-20
Bath Group	D-21 - D-22
Bedroom Group	D-23 - E-02
Chassis Group	E-03 - E-07
Curtain, Cushion & Pad Group	E-08 - E-16
Dinette Group	E-17 - E-18
Driver's Compartment Group	E-19 - E-20
Electrical Group	E-21 - E-23
Exterior Body Group	E-24 - F-04
Galley Group	F-05 - F-09
Heating & Air Conditioning Group	F-10 - F-11
Interior Finish Group	F-12 - F-14
Labels Group	F-15 - F-20
LP Group	F-21
Lounge Group	F-22
Sealants & Fasteners Group	F-23 - G-01
Water & Sewage Group	G-02 - G-03
Window, Vent & Exterior Door Group	G-04 - G-18



## WINDOW, VENT & EXTERIOR DOOR GROUP (CONTINUED)

### BEDROOM SINGLE TIPOUT WINDOW

(ey	Part Number	U/M	Description
1	092235-07-Y12	EA	Window Asm Single Tipout - 24.3" x 40.3" (w/o int
-	090893-11-01A	EA	Inside Frame (not included w/Window Assembly)
2	035302-02-000	EA	Operator Drive
3	090025-01-000	EA	Extension - Window Knob (not included w/Window A
4	067052-02-000	EA	Window Knob - Beige (not included w/Window Asser
_	089371-01-000	EA	Screw - Window Knob (not included w/Vfindow Asset
5	083150-12-000	EA	Torque Tube Asm. w/Spring
5	080918-01-000	EA	Spring - Torque Tube - Left
_	050918-02-000	EA	Spring - Torque Tube - Right
6	084068-19-000	EA	Glass - 1/8" x 1/8" x 9.2" x 40"
7	100168-01-000	EA	Screen Clip
8	081354-01-000	EA	Torque Tube Sleeve
9	100235-04-B07	EA	Screen Asm.
10	080218-03-000	SF	Window Screen - 12"
	100240-01-000	· FT	Window Screen Spline
11	086762-01-000		Window T-Nut
12	068927-03-000		Seal - Rubber
13	084473-01-000	ÉA	Seal - Rubber
14	086763-01-000	EA	Screw - #10 - 32 x 1/4" PTH
15	097578-01-000	EA	Connecting Rod Asm.
	081649-01-000	EA	Snap Ring Clip
16	084453-02-000	EA	Plastic Washer06 x .50 x .25
17	089913-01-000	EA	Hinge
15	084067-01-000	FT	Seal - Sponge Rubber
19	059640-06-000	FT	Ribbon Sealer (not included w/Window Assembly)
			BATH SINGLE TIPOUT WINDOW
Key	Part Number	U/M	Description
1	092235-10-Y12	EA	Window Asm Single Tipout - 15.8" x 25.5" (w/o in
	090893-15-01A	EA	Inside Frame (not included w/Window Assembly
2	035302-02-000	EA	Operator Drive
3	090025-01-000	EA	Extension - Window Knob (not included w/Window /
4	067052-02-000	EA	Window Knob - Beige (not included w/Window Asse
	089371-01-000	EA	Screw - Window Knob (not included w/Window Asse
5	083150-09-000	EA	Torque Tube Asm. w/Spring
5	080918-01-000	EA	Spring - Torque Tube - Lett
	080918-02-000	EA	Spring - Torque Tube - Right
6	064068-14-000	EA	
7	100168-01-000	EA	Screen Clip
8	081354-01-000	EA	Torque Tube Sieeve
9	100235-04-807	EA	Screen Asm.
10	080218-03-000	SE	Window Screen - 12"
	100240-01-000	ET	Window Screen Spline
11	066762-01-000	EA	
12	068927-03-000	EA	Seal - Rubber
13		EA	
14		EA	
15		EA	
-	061649-01-000	EA	
16		EA	
17		EA	
18		FT	
19		रंग	
			•••

Key

Key

13" x 40.3" (w/o inside frame) dow Assembly)

cluded w/Window Assembly) ed w/Window Assembly) ded w/Vindow Assembly)

## 1990 WINNEBAGO TABLE OF CONTENTS

INTRODUCTION	A-01 - A-02
ABBREVIATIONS	A-03
ALPHABETICAL/GROUP REFERENCE	A-04 - A-08
WF424RC	A-07 - D-14
WF426RT	D-15 - G-18
WF427RT	G-19 - K-01

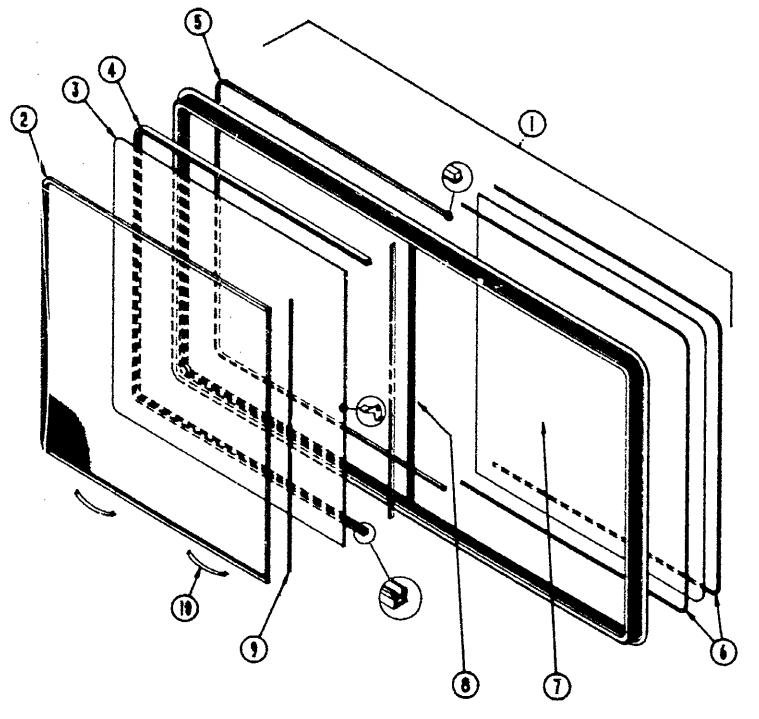
5.8" x 25.5" (w/o inside frame) ndow Assembly

ncluded w/Window Assembly) ded w/Window Assembly) ided w/Window Assembly)

### 1990 WF426RT INDEX

D-15 - D-16
D-17 - D-20
D-21 - D-22
D-23 E-02
E-03 - E-07
E-08 - E-16
E-17 - E-18
E-19 - E-20
E-21 - E-23
E-24 - F-04
F-05 - F-09
F-10 - F-11
F-12 - F-14
F-15 - F-20
F-21
F-22
F-23 - G-01
G-02 - G-03
G-04 - G-18

## WINDOW, VENT & EXTERIOR DOOR GROUP (CONTINUED)



#### GALLEY SINGLE SLIDER (EXCEL)

#### U/M Description

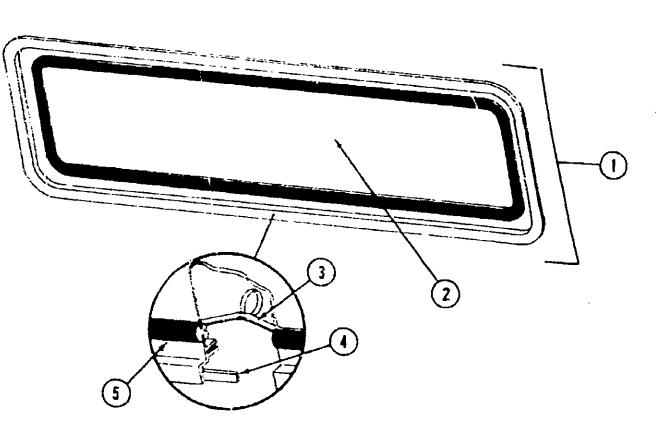
Part Number 098647-06-705 EA

Key

6

7

- Window Asm. Slider Horizontal (w/o inside frame) 098647-06-704 Inside Frame (not included in assembly) EA
- 098647-06-703 Screen Asm. - w/Spring & Weatherstripping EA
- 2 3 098647-06-702 EA Sash Asm. - w/Latch & Glass
  - EA Latch Repair Kit 098644-01-700
  - 098644-01-708 FT Pierced Run Channel
- 4 090644-01-706 FT 5
  - Weatherstrip
  - 098644-01-705 098647-06-700 Glazing Strip FT
- EA Glass Stationary 10.91" x 13.77" EA Locking Rail w/Weatherstrip
- 098647-06-701 8 9
  - 090644-01-711 Weatherstrip - Black For Screen FT
- 10 098644-01-713 Screen Clips - Black Plastic EA
  - Window Splice Plate 096644-01-701 EA
  - 098644-01-702 EA
  - Screw # 6 32 x 1/4 Pan Head Screw #6 x 1.50 Pro Head Recess Black 098644-01-703 EA
  - 098644-01-710 FT Screen Track (12')



#### ESCAPE WINDOW

Ke	У –	P

2

3

art Number 1 078536-01-T03

042027-12-000

002178-01-000

002285-01-000 069640-05-000

- 4 5 002282-08-000
- 077066-01-702

- U/M Description Window Asm. - Escape - 23" x 68" (w/o inside frame) EA EA Inside Frame - Black (not included in assembly) EA Glass - 13.6" x 64.8" FT Filler - Weatherstrip - Black FT Ribbon Scaler - 5/16" Bead x 15'
- FT Weatherstrip 1.25" Window EA Tape Asm. Escape Window Red

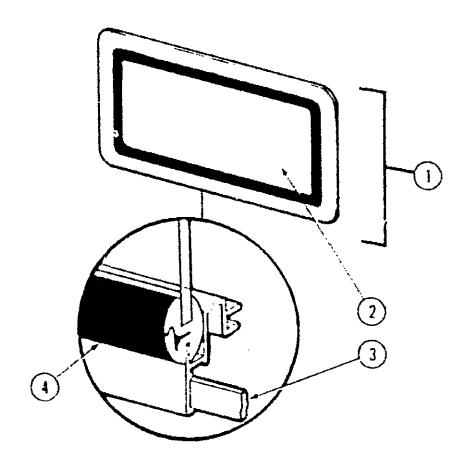
## 1990 WINNEBAGO TABLE OF CONTENTS

INTRODUCTION	A-01 - A-02
ABBREVIATIONS	A-03
ALPHABETICAL/GROUP REFERENCE	A-04 - A-06
WF424RC	A-07 - D-14
WF426RT	D-15 - G-18
WF427RT	G-19 - K-01

## 19'30 WF426RT INDEX

Floor Plan	D-15 - D-16
Accessories Group	D-17 - D-20
Bath Group	D-21 - D-22
Bedroom Group	D-23 - E-02
Chassis Group	E-03 - E-07
Curtain, Cushion & Pad Group	E-08 - E-16
Dinette Group	E-17 - E-18
Driver's Compartment Group	E-19 - E-20
Electrical Group	E-21 - E-23
Exterior Body Group	E-24 - F-04
Galley Group	F-05 - F-09
Heating & Air Conditioning Group	F-10 - F-11
Interior Finish Group	F-12 - F-14
Labeis Group	F-15 - F-20
LP Group	F-21
Lounge Group	F-22
Sesiants & Fasteners Group	F-23 - G-01
Water & Sewage Group	G-02 - G-03
Window, Vent & Exterior Door Group	G-04 - G-18

## WINDOW, VENT & EXTERIOR DOOR GROUP (CONTINUED)




## FRONT PICTURE WINDOW

#### Part Number Key

U/M Description

- Description
  EA Window Asm. Front Picture 14" x 24" Black (w/o inside frame)
  EA Inside Frame Black (not included in assembly)
  EA Glass Tempered Picture Window 15 3" x 32.5"
  FT Ribbon Sealer 5/16" Bead x 15"
  EA Weatherstrip Self Seal .06" Panel x 3/16" Black
- 078533-06-AA3 041938-12-000
- 2 002200-07-000 069640-06-000 3
- 4 002261-01-000



#### GALLEY VERTICAL SLIDER (EXCEL)

Key	Part Number	U/M	Description
1	096644-02-705	EA	Window Asm 34.25" x 15"
	098644-02-704	EA	Inside Frame (not included in
2	2 098644-02-703	ËÅ	Screen w/Weatherstrip & Fran
	3 098644-02-701	EA	Sash w/Latch & Sliding Glass
	098644-01-700	EA	Latch - Repair Kit
	098644-01-708	FT	Channel - Pierced Run
	098644-01-701	EA	Splice Plate - Window
	098644-01-702	EA	Screw - Splice - #6 - 32 x 1/4
	098644-01-703	EA	Screw - Locking Rail - #5 x 18
	5 098644-01-706	FT	Weatherstrip
(	5 098644-01-705	FT	Glazing Strip
•	7 098644-02-700	EA	Glass - Stationary - 13.77" x
i	B 098644-01-70?	EA	Rail - Locking w/Weatherstrip
1	9 098644-01-711	ਸ	Weatherstrip - Screen - Black
1	0 098644-01-713	EÅ	Spring - Screen Frame (Clip)
	098644-01-716	EA	Plug - Filler
			-

## 1990 WINNEBAGO TABLE OF CONTENTS

INTRODUCTION	A-01 - A-02
ABBREVIATIONS	A-03
ALPHABETICALIGROUP REFERENCE	A-04 - A-06
WF424RC	A-07 - D-14
WF426RT	D-15 - G-18
WF427RT	G-19 - K-01

### 1990 WF426RT INDEX

Floor Plan	D-15 - D-16
Accessories Group	D-17 - D-20
Bath Group	D-21 - D-22
Bedroom Group	D-23 - E-02
Chassis Group	E-03 - E-07
Curtain, Cushion & Pad Group	E-08 - E-16
Dinette Group	E-17 - E-18
Driver's Compartment Group	E-19 - E-20
Electrical Group	E-21 - E-23
Exterior Budy Group	E-24 - F-04
Galley Group	F-05 - F-09
Heating & Air Conditioning Group	F-10 - F-11
Interior Finish Group	F-12 - F-14
Labels Group	F-15 - F-20
LP Group	F-21
Lounge Group	F-22
Sealants & Fasteners Group	F-23 - G-01
Water & Sewage Group	G-02 - G-03
Window, Vent & Exterior Door Group	G-04 - G-18

 $( \mathbf{I} )$ 

" (w/o inside frame) n assembly) ame Spring (Clip) s

4" Pan Head 15 Pro Head Recess - Black

(5)

16.15" D k - Plastic - Black

#### BUNK SLANT SLIDER

09864 09864 09864 09864 09864 09864 09864 09864 09864 09864 09864 09864 09864 09864 09864 09864 09864 09864	46-01-706 46-01-705 46-01-705 46-01-702 44-01-700 44-01-705 44-01-705 44-01-708 46-01-703 46-01-703 46-01-703 46-01-701 44-01-703 44-01-705 44-01-705	ELEALARTTA A A A A A TA	Splice Plate - Window Screw - Splice - #6 - 32 x 1/4 Pan Head Screw - Locking Rail - #6 x 1.5" - Black Weatherstriping Rail - Locking w/Weatherstrip	Kay	Part Number 090394-01-Y12 009440-01-000 009439-03-000 009439-02-000 048649-01-000 008195-01-000 015911-01-000 015911-01-000 048648-01-000 051384-01-000 052639-01-200 078785-01-Y12 002291-02-000 032298-02-000 084079-03-000	UM EAA AAAAAAAAAAAAAAAAAAAAAAAAAAAAAAAAA	Description Vent Asm Boof - Powered Lift Mechanism Extension Screw Knob - Roof Vent - Black Fan - Plastic - 6" Switch - Push Button - 12 Volt Track - Slide - Roof Vent Weatherstrip Seal Motor - 12 Volt Cover Asm Roof Vent Hinge - 7" - Roof Vent Screen Asm Roof Vent - Power Screen - Window - 16" - Charcol Spline - Charcoal Vent Asm Roof - Powered - Of
	44-01-711 44-01-713	FT EA	Weatherstrip - Screen - Black Spring - Screen Frame - Black Plastic				NON-POWERED VENT

Key	Part Number	U/M	Description
	090395-01-Y12	ÉÅ	Vent Asm Roof - Non-Powere
	009440-01-000	EA	Lift Mechanism Asm.
	009439-03-000	EA	Extension
	009439-04-000	EA	Screw
	009439-02-000	EA	Knob - Rooi Vent - Black
	015911-01-000	ËÅ	Track - Slide - Roof Vent
	002825-01-000	EA	Weatherstrip Seal
	055218-01-000	EA	Cover Asm Roof Vent
	052639-01-200	EA	Hinge - 7" - Roof Vent
	078786-01-Y12	EA	Screen Asm Charcoal
	002291-02-000	SF	Screen - Window - 16" - Charc
	002298-02-000	FT	Spline - Charcoal

#### VENTS & SHROUDS

Key	Part Number	U/M	Description
	083558-03-000	EA	Vent - Plumbing Pipe - Roof w.
	064073-03-000	EA	Vent - Refrigerator Roof - Off V
	084073-04-000	EA	Base - Roof Vent - Norcold Re
	063752-01-000	EA	Shroud Asm Bange
			-

## WINDOW, VENT & EXTERIOR DOOR GROUP (CONTINUED)

POWERED ROOF VENT

## 1990 WINNEBAGO TABLE OF CONTENTS

INTRODUCTION	A-01 - A-02
ABBREVIATIONS	A-03
ALPHABETICAL/GROUP REFERENCE	A-04 - A-06
WF424RC	A-07 - D-14
WF426RT	D-15 - G-18
WF427RT	G-19 - K-01

**berewc** arcoal

- Off White - Fantastic

VENT

red - w/o Screen

rcoal

w/Cover - Off White White letrigerator - Black

Floor Plan	D-15 - D-16
Accessories Group	D-17 - D-20
Bath Group	D-21 - D-22
Bedroom Group	D-23 - E-02
Chassis Group	E-03 - E-07
Curtain, Cushion & Pad Group	E-06 - E-16
Dinette Group	E-17 - E-18
Driver's Compartment Group	E-19 - E-20
Electrical Group	E-21 - E-23
Exterior Body Group	E-24 - F-04
Galley Group	F-05 - F-09
Heating & Air Conditioning Group	F-10 - F-11
Interior Finish Group	F-12 - F-14
Labeis Group	F-15 - F-20
LP Group	F-21
Lounge Group	F-22
Sealants & Fasteners Group	F-23 - G-01
Water & Sewage Group	G-02 - G-03
Window, Vent & Exterior Door Group	G-04 - G-18