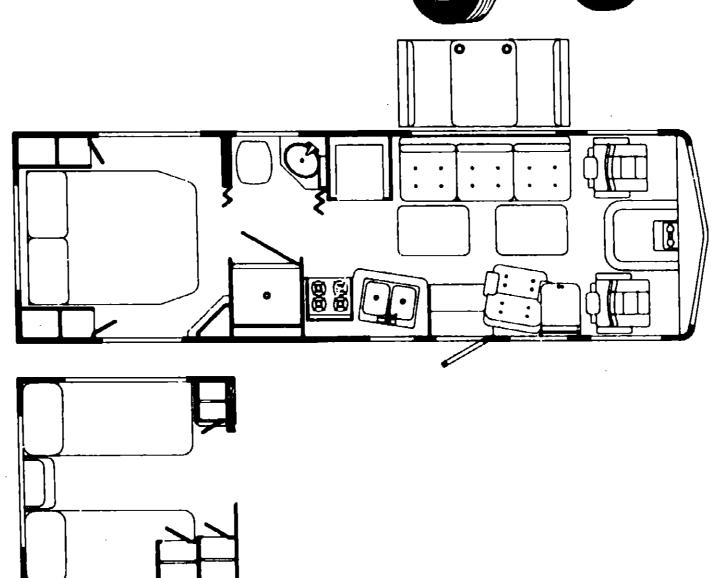


1990 ITASCA TABLE OF CONTENTS

INTRUDUCTION A-01 - A-02
ABBREVIATIONS A-03
ALPHABETICAL/GROUP REFERENCE A-04 - A-06
ICM27RQ A-07 - E-15
IKM40RQ E-17 - I-22

1990 ICM27RQ

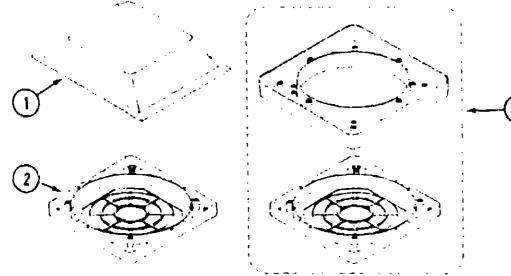


loor Plan	A-07 - A-08
ccessories Group	A-09 - A-11
lath Group	A-12 - A-13
Sedroom Group	A-14 - A-18
Chassis Group	A-19 - B-06
Curtain, Cushion & Pad Group	B-07 - B-18
Ninette Group	B-19 - B-21
oriver's Compartment Group	B-22 - C-02
lectrical Group	C-03 - C-06
Exterior Body Group	C-07 - C-15
Salley Group	C-16 - C-19
Heating & Air Conditioning Group	C-20 - C-21
nterior Finish Group	C-22 · C-23
abels Group	C-24 - D-08
LP Group	D-09
Lounge Group	D-10 - D-12
Sealants & Fasteners Group	D-13 - D-14
Water & Sewage Group	D-15 - D-17
Window, Vent & Exterior Door Group	D-18 - E-15
-	

ACCESSORIES GROUP

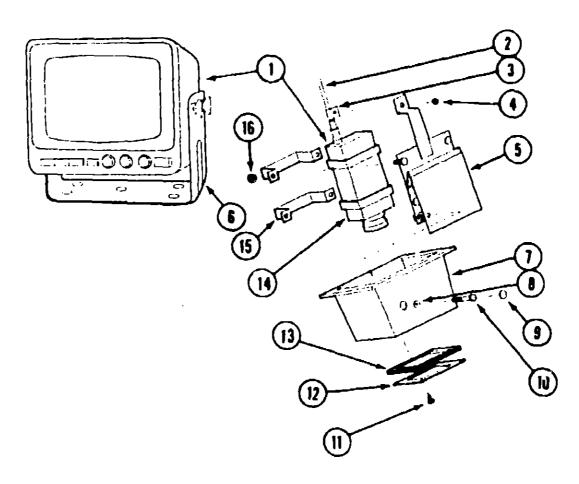
POWER SEARCHLIGHT

Key	Part Nuriber	U/M	Description
	051057-02-000	EΑ	Searchlight - Power Driven - w/o Switch
	051057-04-000	EA	Switch Asm Searchlight
	051057-04-700	EA	Mounting Flate
	051057-04-701	EA	Switch - Non Rocker
	051057-04-702	ĒΑ	Switch - Rocker - Power SPDT
	051057-04-703		Lenses for LED Light w/Clip
	051057-01-704		Micro Switch
	051057-01-705	EΑ	Bulb - Searchlight
	051057-01-706		Base - Motor & Gear Asm.
	008326-01-000		Terminal - Ring - 16/14 - 3/8 Stud
	035416-04-000		Terminal - Ring - #10 Stud Fit
	044466-03-000		Circuit Breaker - w/Mounting Bracket
	093654-02-000		Circuit Breaker - 15 Amp.
	092786-U1-000		Buss Bar
	077368-03-000	EA	_
			,
			,



	•	FRONT RADIO				
Key	Part Number	U/M	Description			
-	097459-01-000	EA	Radio - AM/FM - Cassette - Digital Clock - Seek/Scan - Audiovox 1M-DX/			
	097460-02-000	EA	Radio - AM/FM - Cassette - Digital Clock - Seek - Sony XR-4147			
	097621-02-000	EA	Mounting Kit - Audiovox Radio			
	100014-01-000	EA	Mounting Bracket - Audiovox Radio			
	097622-01-000	EA	Radio Output Adaptor Harness - Audiovox Radio			
	097620-03-000	EA	Mounting Kit - Sony Radio - w/Face Plate			
	097620-04-000	EA	Mounting Bracket - Sony Radio			
	031105-02-000	EA	Antenna - Side Mount - 12" w/Ground			
	031105-01-700	EA				
	073741-03-000	EA	Speaker - Dash - 4" x 6" Oval - Audiovox 110-2074			
	073741-04-000	EA	Speaker Grille - Dash - 4" x 6" Oval - Audiovox 136-1157			
	094097-01-000	EA	Speaker - Cabinetry - 5.25" Dia w/o Grille - Audiovox 110C3030			
1	074979-01-000	EA				
2	089340-01-000	EA				
3	089340-02-000	EA				
	:		MISCELLANEOUS ACCESSORIES			
Key	Part Number	U/M	Description			
•	054185-35-000	EA				
	092318-01-000	EA	3 Ring Binder - Motor Home Manual			
	092319-01-000	EΑ	Pocket Page - 3 Ring Binder			
	098084-03-000	EA				
	094499-01-000	EA	Fire Extinguisher - 1A10BC (USA)			
	094499-02-000	EA	Fire Extinguisher - 1A10BC (CSA)			
	094499-01-700	EA	Holder - Fire Extingulation			
	07285 2-01-000	EA	Smoke Detector - w/9 Volt Battery			

ACCESSORIES GROUP (CONTINUED)



REARVIEW TELEVISION MONITOR

Key	Part Number	U/M	Description
•1		EA	Television System - Rearview (Monitor & Camera)
2	093041-01-000	EA	Cable - Monitor/Camera
3	031170-01-000	EA	Clamp - Cable - 3/16" Dia.
4	000G32-10-06B		Screw - #10 - 32 x 3/8"
5	099325-01-000	EA	Bracket Asm Camera Adjust
•6		EA	
7	099323-01-01A	EA	
8	099303-02-01A	EA	Caplug - RHW - Metal Washer
9	099303-01-01A	EA	
10	000G72-10-24B	EA	Screw - #10 - 32 x 1.50" - Slotted Hex
11	000G11-08-08T	EA	Screw - #8 - 18 x 1/2" (4 Used)
12	100319-01-000	EA	
13	099288-01-000	EA	Lens - Rear - Monitor Shroud
14		EA	Carnera & Housing
15	094001-01-000		Clamp - Camera (2 Used)
16	000D24-10-00B		Nut - Hex (4 Used)
	099305-01-000		Spring - Compression
	088756-01-000	EA	Grommet - Web - 1 1/8" ID
	092881-01-000	EA	Wire Asm Rear Monitor - Power
	062037-01-000		
•	These parts are t	o pe te	paired by Vendor (Sony)

A.9

1990 ITASCA TABLE OF CONTENTS

INTRODUCTION ABBREVIATIONS	A-01 - A-02
ALPHABETICAL/GROUP REFERENCE	A-03 - A-06
ICM27RQ	A-07 - E-15
IKM40RQ	E-17 · 1-22

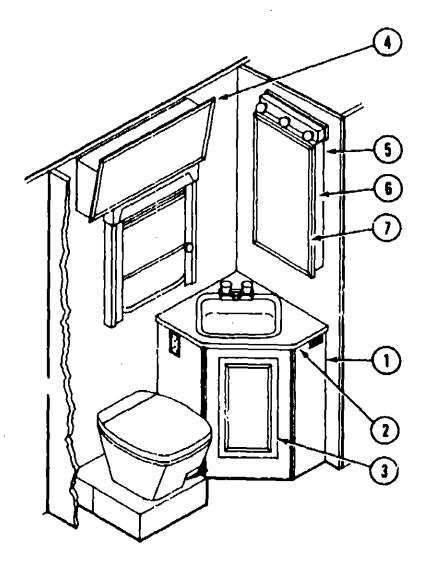
loor Plan	A-07 - A-08
ccessories Group	A-09 - A-11
ath Group	A-12 - A-13
edroom Group	A-14 - A-18
hassis Group	A-19 - B-06
Curtain, Cushion & Pad Group	B-07 · B-18
Ninette Group	B-19 · B-21
Priver's Compartment Group	B-22 · C-02
lectrical Group	C-63 - C-06
xterior Body Group	C-07 C-15
alley Group	C-16 - C-19
leating & Air Conditioning Group	C-20 - C-21
nterior Finish Group	C-22 · C-23
abels Group	C-24 - D-08
P Group	D-09
ounge Group	D-10 - D-12
icalants & Fasteners Group	D-13 - D-14
Vater & Sewage Group	D-15 - D-17
Vindow, Vent & Exterior Door Grou	
•	-

ACCESSORIES GROUP (CONTINUED) FRONT TV SYSTEM

	FRONT TV SYSTEM					
Y	Part Number	U/M	Description			
Key	098447-01-000	EA	Color TV - 13" - w/Remote - Magnavox R/:4029WA (US)			
	098447-02-000	ĒĀ	Color TV - 13" - w/Remote - Magnavox XY.4029CH (CSA)			
	098447-01-700	EA	TV Remote (For Magnavox RX4029WA, XK4029CH)			
	098447-03-000	ĒĀ	Color TV - 13" - w/Remote - Magnavox RR1337W (US)			
	098447-04-000	ĒĀ	Color TV - 13" - w/Remote - Magnavox RR1330W (CSA)			
	098447-03-700	EA	TV Remote (For Magnavox RR1337W, RR1330W)			
	098446-01-000	ĒΑ	VCR - VHS - Cable Ready - w/Remote - Magnavox VR9815AT			
	098446-02-000	EA	VCR - VHS - Cable Ready - w/Remote - Magnavox YR9912			
	098446-03-000	EA	VCR - VHS - Cable Ready - w/Remote - Magnavox VR9010			
	098446-01-700	EA	VCR Remote (For Magnavox VR9815AT)			
	098446-02-700	EA	VCR Remote (For Magnavox VR9912)			
	098446-03-700	EA	VCR Remote (For Magnavox VR9010)			
	066757-03-000	EA	Control Center (Magnadyne VCS6)			
	099048-01-000	EA	Invertor - 110 Watt			
	086756-01-000	EΑ	Splitter - 2 Way			
	099717-01-000	EA	Tiedown - TV			
	099717-02-000	EA	Tiedown - TV			
	098819-01-000	E۸	Remote Speaker - 4" - 2 Watt - 8 Ohm			
	093214-01-02A	EA	Grille - Speaker - 4" - Brown			
	099030-01-000	EA	Wire Asm Speake:			
	076319-01-000	EA	TV Antenna - 44" Mast			
	076319-01-700	ΕĄ	RVSA-U/V Sensor Antenna			
	076319-01-701	EA	Elevating Gear			
	076319-01-702	EA	Shaft Elevating Asm.			
	076319-01-703	EA	Nylon Bearing - 5" OD			
	076319-01-704	EA	Nylon Bearing - 1,25" OD			
	076319-01-705	EA	Nylon Bearing718* ID			
	076319-01-706	EA	Elevating Crank w/Set Screw			
	076319-01-707	EA	Handle Spring			
	076319-01-708	EA	Crank Decal			
	076319-03-000	FT EA	Coaxial Cable - 75 Ohm			
	076319-04-000	EA	Connector & Ferrule Adaptor - Cable Roof Plate			
	076319-06-000 076319-08-000	EA	Wallplate - Receptacle - Ivory			
	076319-11-000	EA	Adaptor - Coax w/Splitter			
	076319-11-000	EA	Connector - Coaxial			
	058708-01-000	· EA	Duplex - Receptacle - Brown			
	086777-03-000	EA	Wall Plate - Antenna/Power - Ivory			
	066777-01-000	ĒA	Wall Plate - Antenna/Cable - Ivory			
	090963-01-000	EA	Outside Receptacle - Cable TV			
	090964-01-000	EA	Cover - Outside Receptacle			
	087236-01-000	EA	Label - Cable Input			
	087236-02-000	EA	Label - Cable Output			
	088473-01-000	EA	Pin Housing			
	068475-01-000	EA				
	088474-10-000	EA				
	088476-01-000	EA	Connector Socket			
	099637-01-000	EA	Grommet			
		٧	ACUUM CLEANER & RELATED COMPONENTS			
Key	Part Number	U/M	Description			
•	092304-01-000	EA				
	092304-01-700	EA				
	092304-02-000	EA	Vacuum Cleaning Tool Set			

e y	Part Number	U/M	Description
•	092304-01-000	EA	Vacuum Cleaner - Built-In
	092304-01-700	EA	Bags - Replacement (Pkg. of 5)
	092304-02-000	EA	Vacuum Cleaning Tool Set
	092304-02-700	EA	Hand Power Brush
	092304-02-701	EA	Dusting Tool
	032304-02-702	EA	Rug Tool
	092304-02-703	EA	Crevice Tool
	092304-02-704	EA	Motor/Relay
	092304-03-000	EA	Vacuum Cleaner Door Asm.
	039681-01-000	ËA	Coupling - Plastic - 1 1/4"
	010001-01-000	EA	Ethow - Plastic

BATH GROUP



LAVATORY CABINET

			•
Key	Part Number	U/M	Description
1	M97267-01-AE1	EA	Cabinet Asm w/o Doors or Hardware (AE2)
1	M97267-01-AE3	ĒΑ	Cabinet Asm w/o Doors or Hardware
2	097267-11-AE1	EA	Countertop Asrr Lavatory - No Cutorits (AE2)
2	097267-11-AE3	EA	Countertop Asrn Lavatory - No Culluls
	076325-16-000	FT	Molding - Edge Band
3	098685-01-AE1	EA	Door Asm Lavatory Cabinet - w/o Hardware
4	076073-01-000	EA	Cabinet Asm Medicine - Almond - w/Door
	093448-06-Y15	EA	Door Asm f,ledicine Cabinet - w/Mirror
	058331-32-000	EA	Mirror - Medicine Cabinet Door - 346 mm x 702 mm
5	MB9723-01-AB1	EA	Cabinet Asm Bath Wall - Medicine - w/o Door or Hardware
6	M88304-E1-AB1	EA	Door Asm Medicine Cabinet - w/o Hardware
7	058331-05-000	EA	Mirror - Medicine Cabinet - 12" x 26"
	009059-01-000	EA	Hinge - Brass - 2"
	009767-12-000	EA	Welting - Antique White

SHOWER CABINET

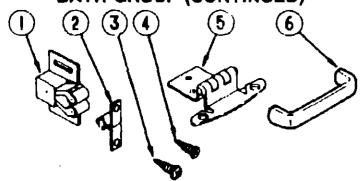
Key	Part Number	U/M	Description
•	069318-02-000	EA	Jamb - Shower Door Gold
	069318-01-000	EA	
	089318-01-700	EA	Strap for Shower Door
	089318-01-701	EA	Vinyl Sweep
	078323-06-X14		Cap Molding - Wall

1990 ITASCA TABLE OF CONTENTS

INTRODUCTION ABBREVIATIONS	A-01 - A-02
ALPHABETICAL/GROUP REFERENCE	A-04 - A-08
ICM27RQ	A-07 - E-15
IKM40RQ	E-17 I-22

Floor Plan	A-07 - A-28
Accessories Group	A-09 - A-11
Sath Group	A-12 - A-13
Bedroom Ğroup	A-14 - A-18
Chassis Group	A-19 - B-06
Curtain, Cushion & Pad Group	B-07 · B-18
Dinette Group	B-19 - B-21
Driver's Compartment Group	B-22 - C-02
Electrical Group	C-03 - C-06
Exterior Body Group	C-07 - C-15
Salley Group	C-16 - C-19
Heating & Air Conditioning Group	C-20 - C-21
nterior Finish Group	
_abels Group	C-22 · C-23
	C-24 - D-08
P Group	D-09
ounge Group	D-10 - D-12
Sealants & Fasteners Group	D-13 - D-14
Nate: & Sewage Group	D-15 - U-17
Window, Vent & Exterior Door Group	D-18 - E-15

BATH GROUP (CONTINUED)



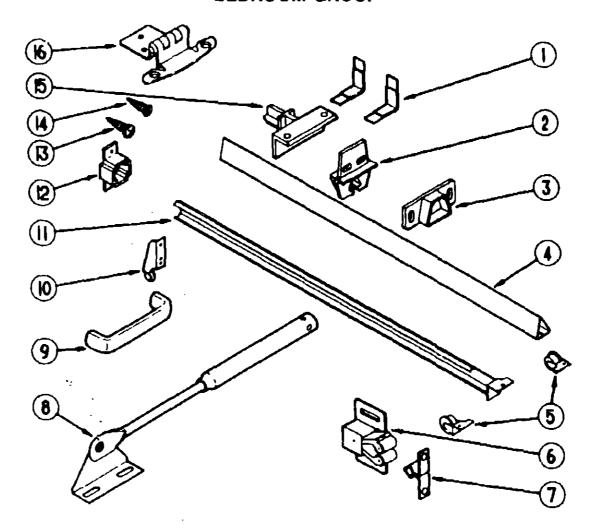
CABINET HARDWARE (DOORS & CABINETS)

	CABINET HANDWARE (DUONS & CABINETS)				
Key	Part Number	U/M	Description		
1	093586-03-000	EA	•		
2	093586-04-000	EA			
3	000G68-06-10G	EA			
4	000G13-06-10G	EA	Screw - #6 - 20 x ,625" PFH - Antique Brass - Hinge to Cabinet		
5	059777-02-000	EΑ	Hinge - Burnished Brass (Doors)		
6	088264-01-000	EΑ	Pull Handle		
	042357-15-002	EA	Corner Molding - Radius - Plastic		
	016604-03-000	EA	Angle Support Bracket - 2.5"		
			BATH HARDWARE		
Key	Part Number	U/M	Description		
•	075240-05-000	EA	•		
	011056-03-000	EA			
	091253-01-000	EA			
	096927-01-01A	EΑ			
	011069-03-000	EΑ	Tailpiece - Plastic - USA		
	011069-02-000	EA	Tailplece - Brass - CSA		
	075241-04-000	EA	Faucet - Shower - Brass (USA)		
	011059-04-000	EA	Faucet - Shower - Chrome (CSA)		
	011048-02-000	EA			
	011048-05-000	EA			
	075606-01-000	EA			
	M02429-02-000	EA			
	066436-01-000	ĒΑ	= 1 ··· ·= F····		
	066440-01-000	EΑ			
	009134-01-000	EA			
	033580-01-000	EA	= (= = /		
	009112-01-000	EA	Flange - 1" Closet Rod (USA)		
	024676-02-000	EA	Flange - 1" Closet Rod (CSA)		
	075660-01-000	EA	Clothes Rod - Adjustable - 27" to 36"		
	081614-02-000	EA	,		
	090027-01-000	EA			
	067487-01-000	ΕA	Toilet - Ivory		

MISCELLANEOUS

Key	Part Number	U/M	Description
•	080224-22-000	EA	
	080224-30-000	EA	Folding Door - Rear - 36" x 75" - Regal Oak
	060224-25-000		Track - Folding Door - Front - S Curve
	086224-29-000		Folding Door - Front - 36" x 75" - Regal Oak
	080224-01-700		Latch & Catch Asm Folding Door
	057534-01-000		Tieback - Folding Door - Clear Plastic - 6"

BEDROOM GROUP



1990 ITASCA TABLE OF CONTENTS

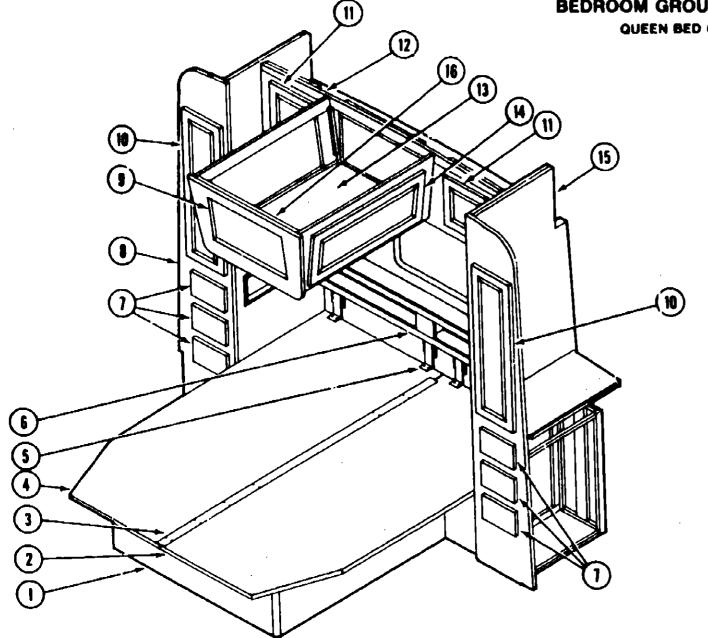
* 6	
INTRODUCTION	A-01 - A-02
ABBREVIATIONS	A-03
ALPHABETICAL/GROUP REFERENCE	A-04 - A-06
ICM27RQ	A-07 - E-15
IKM40RQ	E-17 - 1-22

CABINET HARDWARE (DOORS, DRAWERS & CABINETS)

Key	Part Number	U/M	Description
1	037688-02-000		L-Corner Glide (Drawers)
2	037688-03-000	EA	
3	037688-05-000	EΑ	Rail Mounting Bracket - Rear (Drawers)
4	037688-01-000	EA	
5	102837-03-000	EΑ	Nylon Rollers (Set of 2) (Drawers)
6	093586-03-000	EA	
7	093586-04-000	EA	Steel Strike
8	074493-02-000	EA	Door Support
9	088264-01-000	EA	Puli Handle
10	102827-02-000	EA	Rear Roller Bracket (Drawers)
11	102827-05-000	EA	Track (Drawers)
12	102827-04-000	EA	Rear Mounting Bracket (Drawers)
13	000G68-06-10G	EA	Screw - #6 - 18 x .625" POH - Antique Brass - Hings to Door
14	000G13-06-10G	EA	Screw - #6 - 20 x .625" PFH - Antique Brass - Hinge to Cabinet
15	037688-04-000	EA	Rail Mounting Bracket - Front (Drawers)
16	059777-02-000	EA	Hinge - Burnished Brass
	084466-02-000	EA	
	084486-03-000	EΑ	Slide Asm Left (Drawers)
	084466-04-000	EA	Slide Asm Right (Cabinet)
	084466-05-000	EA	Silde Asm Left (Cabinet)
	081521-02-007	EA	Corner Molding - Aluminum (Plastic Trim Holder)
	083620-01-000	Fī	T-Molding - 3/4" w/Edge Lips (Cabinets)
	016604-03-000	EA	

loor Plan	A-07 - A-08
Accessories Group	A-09 - A-11
Bath Group	A-12 - A-13
Bedroom Group	A-14 - A-18
Chassis Group	A-19 B-06
Curtain, Cushion & Pad Group	B-07 - B-18
Dinette Group	B-19 · B-21
Driver's Compartment Group	B-22 - C-02
Electrical Group	C-03 - C-06
Exterior Body Group	C-07 - C-15
Salley Group	C-16 - C-19
Heating & Air Conditioning Group	C-20 - C-21
nterior Finish Group	C-22 · C-23
_abels Group	C-24 - D-08
P Group	
Lounge Group	D-09 D-10 - D-12
Sealants & Fasteners Group	D-13 - D-14
Water & Sewage Group	D-15 · D-17
Window, Vent & Exterior Door Group	D-18 - E-15

BEDROOM GROUP (CONTINUED) QUEEN BED CABINETRY



Part Number

M97265-01-AB1 M04035-02-AB1

089076-03-000

M04035-01-AB1

068199-01-X11

089577-01-X14

M78921-11-X14

078922-08-X14

097415-01-AB1

058331-18-000

009089-01-000

M88304-09-X08

M88304-D8-X14

M89156-01-AE1

M04079-01-AE1

M89155-01-AE1

M88304-08-X11 15 098204-01-AB1

16 089599-01-X14

M88304-16-X23

Description

Hinge

EA

EΑ

EΑ

EΑ

EΑ

EA

Cabinet Asm. - Queen Bed Cabinet Asm. - Bed Top

Support Channel (H)

Cabinet Asm. - Bed Top

Drawer Face - Wardrobe

Mirror - Safety Glass

Clip - Mirror

Headboard Asm. - Queen Bed

EA End Cap Asm. - Center Overhead

Drawer Asm. - Wardrobe - w/Glides

Coor Asm. - Wardrobe - w/o Hardware

Door Asm. - Rear Overhead - w/o Hardware

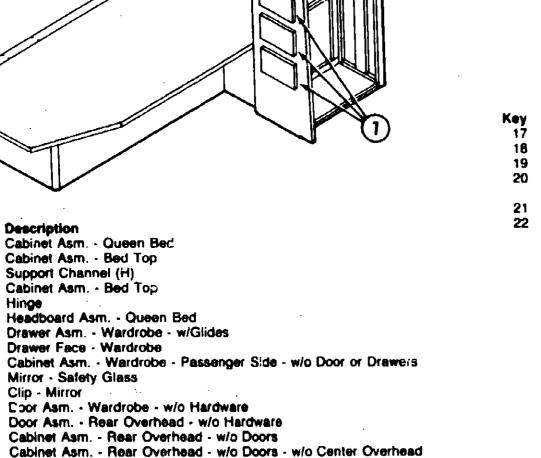
Cabinet Asm. - Rear Overhead - w/o Doors

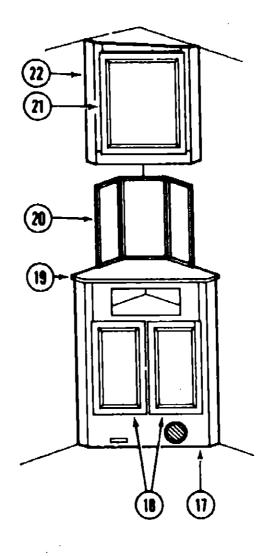
Cabinet Asm. - Center Overhead - w/o Doors

Door Asm. - Center Overhead - w/o Hardware

EA Cabinet Asm. - Wardrobe - Driver Side - w/o Door or Drawers

Door Asm. - Rear Overhead - w/o Hardware - w/o Center Overheac



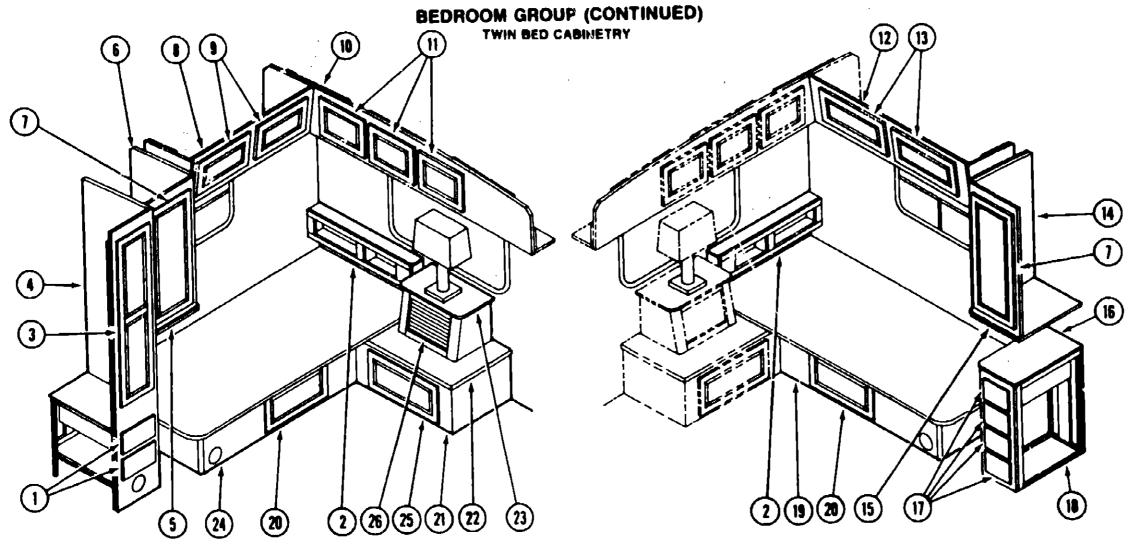


ey	Part Number	U/M	Description
17	089167-01-AB1	EA	Cabinet Asm Lower Vanity - w/o Doors
18	M88304-21-X08	EA	Door Asm Lower Vanity - w/o Hardware
19	089167-11-AB1	EA	Counterlop Asm Lower Vanity
20	090539-01-X14	EA	Mirror Asm Vanity - w/Glass
	058331-26-000	EA	Mirror - Safety Glass
21	M88304-B6-X11	EA	Door Asm Upper Vanity - w/o Hardware
22	089168-01-AE1	EA	Cabinet Asm Upper Vanity - w/o Door
	084357-02-W24	EA	TV Stand
	023320-01-000	EA	Felt Pad - 3/8" Dia.
	058331-14-000	EA	Mirror - TV Stand - Safety Glass - 14" x 17"
	084356-04-000		
	084412-01-000	EA	Support - TV Stand - Hinged
	084451-01-000	EA	Catch - TV Stand - Brass
	084413-02-000	EA	. Hinge - TV Stand - Aluminum w/Holes - Tan
	081521-02-007	EA	Molding - 64 Hole Space
	04?357-11-000	EA	Corner Molding - Radius - Plastic - Pecan
	080176-02-000	EA	Corner Cap - Radius - Pecan (Overhead Cabinet)
	083620-01-000	FŤ	T-Molding - 3/4" w/Edge Lips (Overhead Cabinets)
	009767-12-000	FT	Welting - Antique White
	009767-10-000	FT	Welting - Mahogany
	076325-16-000	FT	Molding - Edge Band (Lower Vanity)
	079653-04-000	EA	Molding - Batt Strip - (Gried (Vanities)
	057460-04-000	EA	Gas Spring Rod
	057460-02-000	EA	
	057460-03-000	EA	
	089024-01-000	EA	
	089025-01-000	EA	

1990 ITASCA **TABLE OF CONTENTS**

NTRODUCTION	A-01 - A-02
ABBREVIATIONS	A-03
ALPHABETICAL/GROUP REFERENCE	A-04 - A-06
CM27RQ	A-07 - E-15
KM40RQ	E-17 - 1-22

rioor Plan	A-07 - A-08
Accessories Group	A-09 - A-11
Bath Group	A-12 - A-13
Bedroom Group	A-14 - A-18
Chassis Group	A-19 - B-06
Curtain, Cushion & Pad Group	B-07 - B-18
Dinette Group	B-19 - B-21
Driver's Compartment Group	B-22 - C-02
Electrical Group	C-03 - C-06
Exterior Body Group	C-07 - C-15
Galley Group	C-16 - C-19
Heating & Air Conditioning Group	C-20 - C-21
interior Finish Group	C-22 - C-23
Labels Group	C-24 - D-08
LP Group	D-09
Lounge Group	D-10 - D-12
Sealants & Fasteners Group	D-13 - D-14
Water & Sewage Group	D-15 - D-17
Window, Vent & Exterior Door Group	D-18 · E-15
•	



A-17

Description Part Number Drawer Asm. - Wardrobe - w/c Hardware M78921-11-X14 Drawer Face - Wardrobe 078922-08-X14 EΑ Headboard Asm. - 'Twin Bed 090583-01-X14 EA Door Asm. - Wardrobe - w/o Hardware M88304-09-X08 Cabinet Asm. - Wardrobe - w/o Door or Drawers 4 M90620-01-AB1 End Cap Asm. - Shirt Closet - Passenger Side 5 081280-13-W24 Cabinet Asm. - Shirt Closet - Passenger Side - w/o Door 6 M89593-01-AB1 Door Asm. - Shirt Closet - w/o Hardware M88304-82-X08 EA Cabinet Asm. - Passenger Side Overhead - w/o Doors 8 M81313-05-AE1 Door Asm. - Passenger Side Overhead - w/o Hardware 9 M88304-08-X11 End Cap Asm. - Passenger Side Overhead Cabinet Asm. - Rear Overhead - w/o Doors 081325-04-W30 M81306-25-AE1 Door Asm. - Rear Overhead - w/o Hardware M88304-08-X11 Cabinet Asm. - Driver Side Overhead - w/o Doors M89600-02-AE1 Door Asm. - Driver Side Overhead - w/o Hardware M88304-16-X23 13 End Cap Asm. - Driver Side Overhead 081325-04-W30 Cabinet Asm. - Shirt Closet - Driver Side - w/o Door 14 M89594-01-AB1 End Cap Asm. - Shirt Closet - Driver Side 15 081280-16-W24 EA Countertop Asm. - Nightstand - Driver Side 16 089534-11-X14 EΑ Drawer Asm. - Nightstand - Driver Side 17 M78921-02-V/13 18 089534-01-AB1 EA Cabinet Asm. - Nightstand - Driver Side - w/o Drawers EΑ Cabinet Asm. - Twin Bed - Driver Side - w/o Door M97790-01-AB1 EΑ Door Asm. - Twin Beds - w/o Hardware MB8304-04-X08 EA 20 Cabinet Asm. - Nightstand - Center 097270-01-AB1 21 Countertop Asm. - Center Nightstand - Lower 097270-11-AB1 22 Countertop Asm. - Center Nightstand - Upper 097270-12-AB1 23 Cabinet Asm. - Twin Bed - Passenger Side - w/o Doors M97791-01-AB1 EA Drawer Asm. - Center Nightstand 25 EA M82184-14-AE6 Door Asm. - Tambour EA 26 097270-14-AB1

1990 ITASCA TABLE OF CONTENTS

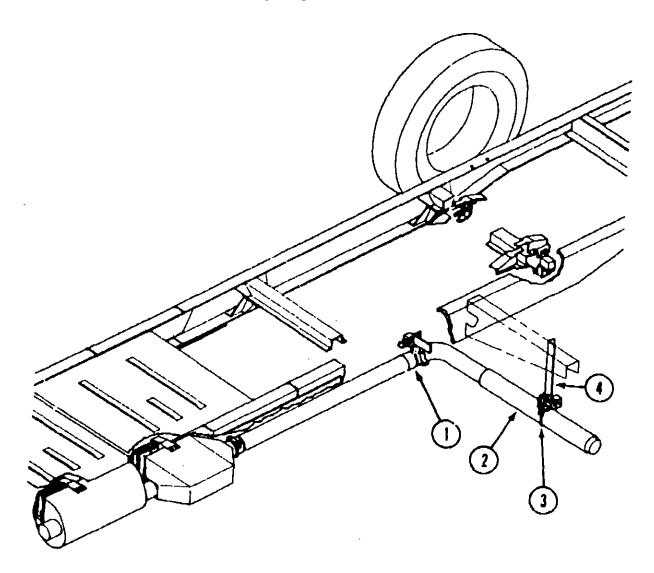
INTRODUCTION	A-01 - A-02
ABBREVIATIONS	A-03
ALPHABETICAL/GROUP REFERENCE	A-04 - A-06
ICM27RQ	A-07 - E-15
IKM40FQ	E-17 · I-22

1990 ICM27RQ INDEX

loor Plan	A-07 - A-08
ccessories Group	A-09 - A-11
lath Group	A-12 - A-13
ledroom Group	A-14 - A-18
Chaseis Group	A-19 - B-06
Curtain, Cushion & Pad Group	B-07 - B-18
Nette Group	B-19 - B-21
Priver's Compartment Group	B-22 - C-02
lectrical Group	C-03 - C-06
exterior Body Group	C-07 - C-15
Salley Group	C-16 - C-19
leating & Air Conditioning Group	C-20 - C-21
	C-22 - C-23
abels Group	C-24 - D-08
.P Group	D-09
ounge Group	D-10 - D-12
Sealants & Fasteners Group	D-13 - D-14
Vater & Sewage Group	D-15 - D-17
Window, Vent & Exterior Door Group	D-18 - E-15
Anneal Lant & Pulation Real GLASS	D-10 - E-13

A-18

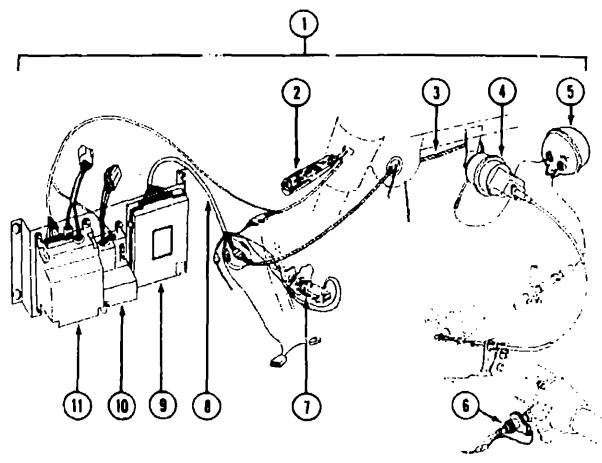
CHASSIS GROUP



EXHAUST SYSTEM

Key	Part Number	U/M	Description
1	094918-01-000	EA	Exhaust Clamp - 3"
2	098599-01-000	EA	Exhaust Pipe
3	094918-02-000	EA	Exhaust Clamp - 3.5"
	096054-02-000	EA	Support
4	098833-01-000	EA	Hanger Bracket - Exhaust

CHASSIS GROUP (CONTINUED)



CRUISE CONTROL

Key	Part Number	U/M	Description
1	094369-03-000	EΑ	Speed Control - 5 Stick II TBI
2	094369-01-701	EΑ	Switch & Lever Asm.
3	094369-01-700	EΑ	Servo & Cable Asm.
4	094369-01-706	EA	Servo Only
5	094369-01-705	EA	Vacuum Reservoir
6	069629-01-704	EA	Signal Generator Asm.
	069629-01-706	EA	Signal Generator Only
7	983212-01-704	EA	Stop Lamp/Cruise Release Switch
8	063212-04-701	EA	Main Wiring Harness
9	094369-01-702	EA	Regulator Asm Electronic
10	094369-01-704	EA	Headlight Dimmer Module Asm.
11	091900-01-702	EA	Wiper Control Module
	102362-01-705	ËA	•
	059778-01-710	EA	Tester - Cruise Control w/Harness

1990 ITASCA TABLE OF CONTENTS

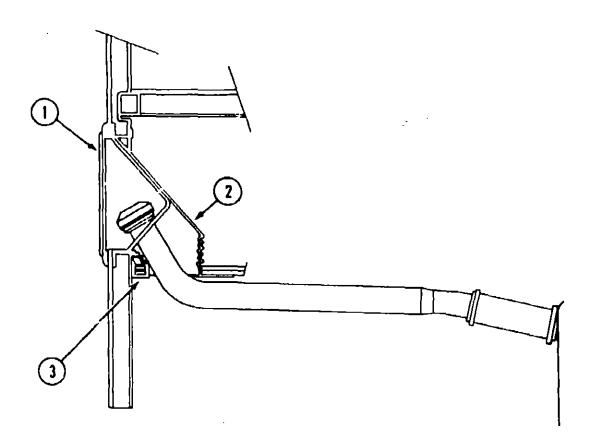
ABBREVIATIONS	4.44
ALPHABETICAL/GROUP REFERENCE A-	A-03 D4 - A-06
16/44/4000	07 - E-15 -17 - I-22

Floor Plan	A-07 - A-08
Accessories Group	A-09 - A-11
Sath Group	A-12 - A-13
Bedroom Group	A-14 - A-18
chassis Group	A-19 - B-06
Curtain, Cushion & Pad Group	B-07 - B-18
Dinette Group	B-19 - B-21
Priver's Compartment Group	B-22 - C-02
lectrical Group	C-03 - C-06
Exterior Body Group	C-07 - C-15
Balley Group	C-16 - C-19
leating & Air Conditioning Group	C-20 - C-21
nterior Finish Group	C-22 - C-23
abels Group	C-24 - D-08
.P Group	D-09
.ounge Group	D-10 - D-12
Bealanta & Fasteners Group	D-13 - D-14
Nater & Sewage Group	'D-15 - D-17
Window, Vent & Exterior Door Group	D-18 - E-15

FUEL SYSTEM COMPONENTS (1989 CHEVROLET CHASSIS)

Key	Part Number	U/M	Description
i	078010-04-00C	EΑ	Door Asm Fuel Fill - Belge
2	073220-02-000	EA	
3	083578-01-000	EA	
4	069029-01-000	EA	Neck Asm Fuel Fill
5	062401-05-000	EA	Hose Clamp - Wormgear - 2"10 3" ID
6	090082-01-000	ÉA	Tank - Fuel - 80 Gallon
7	086486-02-000	EA	Strap Asm Fuel Tank
8	007111-03-000	EA	Lower Fuel Fill Hose • 1.75" ID x 3'
9	084235-01-000	EA	Support Flange - Fuel Fill Boot
	079661-01-000	EA	Valve Asm Vent - Fuel Tank
	079660-01-000	EA	Grommet Seat · Valve Asm. · Fuel Tank
	007063-01-023	EA	Extension Tube - Vent - Fuel Tank
	062401-10-000	EA	Hose Clamp - Wormgear - 1" to 2" - Fuel Vent
	024138-01-000	FT	Fuel Hose - 5/16" ID
	079929-01-000	EA	Canister Asm Vapor - 1500cc (GM17075835)
	088740-01-000	EA	
	086255-01-000	EA	Gasket - Sending Unit - Fuel Pump
	086254-01-000	EA	Retainer - Sending Unit - Fuel Pump
	062401-03-000	EA	Hose Clamp - Wormgear22" to 1" ID
	010495-01-000	EA	· Clamp · Cable - 9/16" ID
	010497-01-000	EA	Clamp - Cable - 5/8" ID
	071015-07-000	EA	Grommet - 1" ID
	006401-01-000	EA	Conduit Strap - 3/4" - 1 Hole

CHASSIS GROUP (CONTINUED)



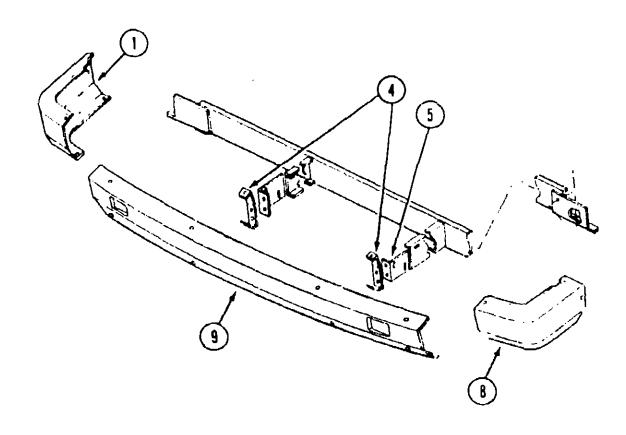
1990 ITASCA TABLE OF CONTENTS

INTRODUCTION ABBREVIATIONS	A-01 - A-02 A-03
ALPHABETICAL/GROUP REFERENCE	
ICM27RQ	A-07 - E-15
IKM40RQ	E-17 · I-22

FUEL SYSTEM COMPONENTS (1990 CHEVROLET CHASSIS)

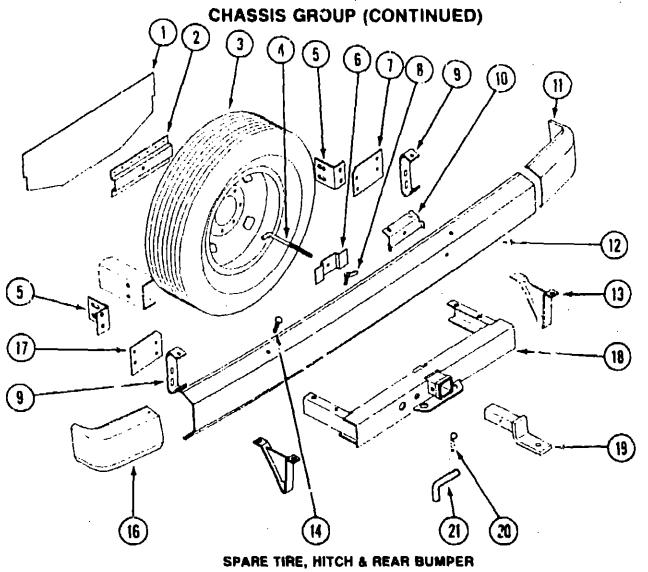
Key	Part Number		Description
1	078010-04-000	EA	Door Asm Fuel Fill - Beige
2	083576-01-000	EA	Boot - Fuel Fill
3	084235-01-000	EA	Support Flange - Fuel Fill Boot

Floor Plan	A-07 · A-08
Accessories Group	A-09 - A-11
Bath Group	A-12 - A-13
Bedroom Group	A-14 - A-18
Chassis Group	A-19 - B-06
Curtain, Cushion & Pad Group	B-07 - B-18
Dinette Group	B-19 - B-21
Driver's Compartment Group	8-22 - C-02
Electrical Group	C-03 - C-06
Exterior Body Group	C-07 - C-15
Galley Group	C-16 - C-19
Heating & Air Conditioning Group	C-20 - C-21
Interior Finish Group	C-22 - C-23
Labels Group	C-24 - D-08
LP Group	D-09
Lounge Group	D-10 - D-12
Sealants & Fusteners Group	D-13 - D-14
Water & Sewage Group	D-15 - D-17
Window, Vent & Exterior Door Group	D-18 - E-15



FRONT BUMPER

Key	Part Number	U/M	Description
i	078577-09-000	EA	Bumper End Cap - Passenger Side
4	077852-01-000	EA	Bracket to Bumper - Front
5	096339-01-000	EA	Bracket to Frame - Front Bumper
В	078577-10-000	EA	Builtiper End Cap - Driver Side
9	077850-09-000	EA	Bumper - Front - Chrome
	005200-01-000	EA	Carriage Bolt - 7/16" - 14 x 1 1/4" SST Head



1990 ITASCA TABLE OF CONTENTS

INTRODUCTION	A-01 - 4-02
ALBREVIATIONS	A-0:
ALPHABETICAL/GROUP REFERENCE	A-04 - A-Ca
ICM27RQ	A-07 - E-15
IKM40RQ	E-17 - 1-22

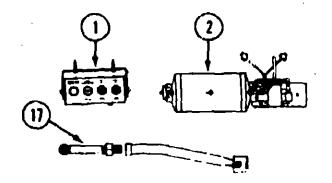
1990 ICM27RQ INDEX

Floor Plan	A-07 - A-08
Accessories Group	A-09 - A-11
Bath Group	A-12 - A-13
Bedroom Group	A-14 - A-16
Chassis Group	A-19 - B-06
Curtain, Cushion & Pad Group	_
	B-07 - B-18
Dinette Group	B-19 · B-21
Driver's Compartment Group	B-22 - C-02
Electrical Group	C-03 - C-06
Exterior Body Group	C-07 - C-15
Galley Group	- C-16 - C-19
Heating & Air Conditioning Group	C-20 - C-21
Interior Finish Group	C-22 - C-23
Labels Group	C-24 - D-06
LP Group	D-09
Lounge Group	
	D-10 - D-12
Sealants & Fasteners Group	D-13 - D-14
Water & Sewage Group	D-15 - D-17
Window, Vent & Exterior Door Group	D-18 • E-15

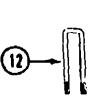
Key	Part Number	U/M	Description	Accessories Group
1103				
	077395-01-000	EA	Shield - Sight - Spare Tire	Bath Group
2	077403-G1-000	EA	Support - Rod - Spare Tire	Bedroom Group
3	007324-04-000	EA	Tire - 8R19.5LRD - Michelin (Chevrolet Chassis)	Chassis Group
	051377-01-000	EA	Valve Stem Asm.	Curtain, Cushion & P
4	077411-01-000	EA	Rod - Retaining - Spare Tire	Dinette Group
5	078668-01-000	EA	Support Angle - Bumper - Rear	Driver's Compartmen
6	077399-01-000	EA	Retainer - Spare Tire	Electrical Group
7	078760-02-000	EA	Plate Asm Bumper - Mounting - Passenger Side	Exterior Body Group
8	064081-01-200	EA.	Wing Nut	Galley Group
	077400-01-000	EA	Support - Spare Tire	Heating & Air Conditi
•	077759-01-600	EA	Spacer - Support - Spare Tire	Interior Finish Group
9	078670-02-000	EA	Bracket Asm Bumper - Rear	Labels Group
10	081107-01-000	EA	Bracket - Bumper Pin	LP Group
11	078578-07-000	EA	Cap - Bumper End - Beige - Passenger Side	Lounge Group
12	078584-01-000	EA	Bumper - Rear - Mill Finish	Sealants & Fasteners
12	078584-08-000	EA	Bumper - Rear - Chrome	Water & Sewage Gro
13	083376-01-000	EA	Skid Plate Asm.	Window, Vent & Exte
14	005200-01-000	EΑ	Bolt - Carriage - 7/16" x 14" x 1.25" w/Stainless Steel Cap	
16	078578-08-000	EA	Cap - Bumper End - Gray - Driver	
17	078760-03-000	EA	Plate Asm Bumper - Mounting - Driver Side	

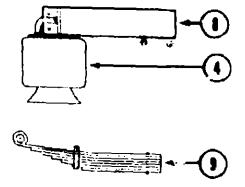
TOWBAR

	Key	Part Number	U/M	Description	
	18	077617-01-000	EΑ	Hitch Asm w/o Drawbar	
	19	077613-01-000	EA	Drawbar Asm. Only	
	20	034513-01-000	EA -	Hitch Pin - 3/16" Wire	
A-23	21	034512-01-000	EA	Locking Pin - Drawbar	A 04
		037745-02-000	EA	Receptacle Housing - Trailer - 48" Wire Length	A-24





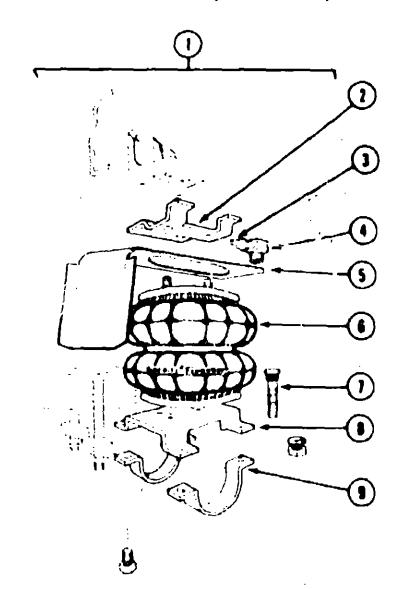




JET AIR RIDE WIPARK & LEVEL

ey	Part Number	U/M	Description
i	090436-06-000	EΑ	Control - Park/Level w/Wiring
	090436-15-700	EA	Toggle Switch - Up/Down
	090436-15-701	EΑ	Toggle Switch - Lighted - Manual/Auto
	090436-15-702	E٨	Indicator Light
2	090438-35-000	EΑ	Compressor Asm. w/Tank & Wiring
4	090436-15-704	EΑ	Air Spring - Air Bag Only (Set/2)
5	090436-10-000	EA	Lower Spring/Axle Mount - Driver Side
	090436-11-000	EA	Lower Spring/Axle Mount - Passenger Side
8	090436-08-000	EA	Mount - Alrapring Asm Upper - Driver Side
	090436-09-000	EA	Mount - Airspring Asm Upper - Passenger Side
9	090436-03-000	EA	Spring - Leaf - Semi - 14,500 GVWR Chassis
12	090436-12-000	EA	U-Bolt - Forward - Straight 7/8"
	090436-13-000	EΛ	
17	090436-14-000	EA	Bar - Track w/Pivot Bolts & Brackets
	091250-01-000	EA	Bushing - Front Swaybar - Inboard - 1.25" Cut
	001250-02-000	EA	
	091250-03-000	EA	Bushing - Rear Swaybar - 1,75" Cut

CHASSIS GROUP (CONTINUED)



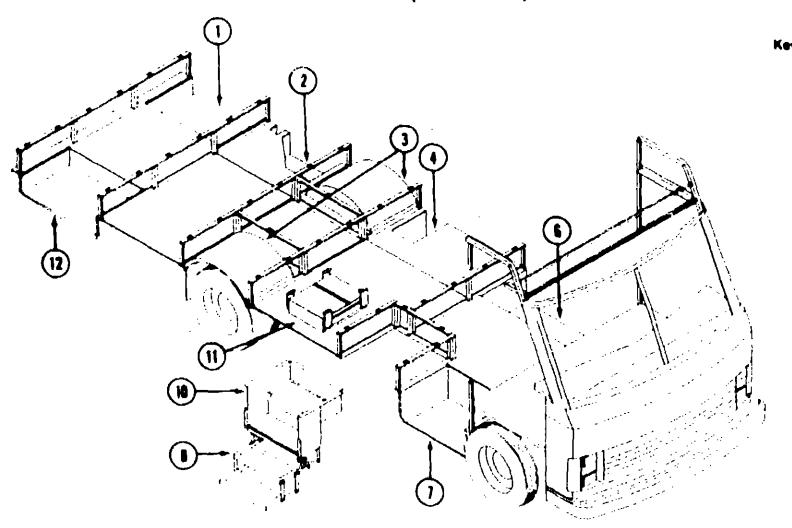
rear airbags & front stabilizer shocks

		AN AMBRUS & PRUNT STABILIZEN SHUCKS	
ley	Part Number	U/M	Description
1	064086-01-000	EA	Airapring - Bellows - Rear Axie - Complete System
2	084096-01-706	E٩	Upper Bracket
3	064066-01-701	EA	Frexible Tubing - 1/4" x 18"
4	084086-01-704		Elbow Connector
5	064065-01-709	EA	Heat Shield
6	084086-01-700	EA	
7	064066-01-702	EA	Ritibed Neck Bolt - 3/8" - 24 x 2 1/2"
8	064065-01-707		Lower Bracket
9	064086-01-713		Axie Strap Bracket
	084086-01-703		Air Valve
	084085-01-705	EA	Tubing Protectors
	084086-01-708	EA	Airline Repair Kit
	084086 -01-710	ĒΑ	Bon Kn
	079942-01-000	EA	Shock Absorber - Stabilizer Ft
	041 9 53-07-000	FT	

1990 ITASCA TABLE OF CONTENTS

INTRODUCTION	A-01 - A-02
ARBREVIATIONS	A-03
ALPHABETICALIGROUP REFERENCE	A-04 - A-08
ICM27RQ	A-07 - E-15
IKM40RQ	E-17 - 1-22

loor Plan	A-07 - A-08
ccessories Group	A-09 - A-11
ath Group	A-12 - A-13
edroom Ğroup	A-14 - A-10
hassis Group	A-19 - B-06
unain, Cushion & Pad Group	B-07 - B-18
inette Group	B-19 - B-21
river's Compartment Group	B-22 C-02
lectrical Group	C-03 - C-08
sterior Body Group	C-07 - C-15
	- · - · -
alley Group	C-16 - C-19
leating & Air Conditioning Group	C-20 - C-21
Merior Finish Group	C-22 - C-23
abels Group	C-24 - D-08
P Group	D-03
ounge Group	D-10 - D-12
inelents & Fasteners Group	•
	D-13 - D-14
Vitter & Sewage Group	D-15 - D-17
Vindow, Vent & Exterior Door Group	D-18 - E-15



STORAGE COMPARTMENTS & WHEELWELLS

Key	Part Number	U/M	Description
1	088015-04-000	EΑ	Compartment Asm.
2	009099-03-000	EΑ	Compartment Asm Sewer Hose
3	067863-01-000	EΑ	Wheelwell - Plastic
	017516-01-000	EΑ	Mud Flap - Black
4	090611-01-X14	EΑ	Power Cord Box
6	081252-22-000	EA	Compartment Asm.
7	UB1252-21-000	EA	Compartment Asm.
8	094707-01-01A	EA	Step Asm Electric - Double
10	009103-01-000	EA	Support Asm Entrance Step
11	M92486-01-000	EΑ	Compartment - Drawer
	092914-01-000	EA	Drawer Glide
	009063-01-000	EA	Drawer Hinge
	074762-01-000	EA	Drawer Pull
	042442-01-000	ΕA	Twist Lock Asm.
12	088015-07-000	EA	Compariment Asm.
	079368-01-000	FT	
	061420-01-000	EA	Plug - Plastic - 1.75" Dia.
	098024-01-01A	EA	Light - Dome - Ivory - Single (USA)
	098024-02-01A	EA	
	D98024-01-700	EA	
	008218-01-000	EA	

CHASSIS GROUP (CONTINUED)

4.0 KW ONAN GENERATOR & COMPONENTS

ey	Part Number	U/M	Description
	100974-01-000	EA	Generator - 4.0KW - Emeraid Plus - Onan BGE-FA/261
	094657-02-000	EA	Tray Asm Generator
	007067-01-000	EA	Insulation - Fiberglass
	094059-01-000	EA	Spacer .
	023942-01-000	EΑ	Grommet - Rubber - 2" OD
	083151-01-000	EA	Muffigu
	007125-03-000	EA	Clamp Asm Muffler - 1 1/2"
	083152-11-000	EA	Exhaust Phys - Generator
	083152-08-000	EA	Exhaust Pipe - Generator - 10.8" - 4.0 KW Generator
	008054-01-000	EA	Power Cord - 10/3 - 30 Amp 25' (USA)
	008052-01-000	EΑ	Power Cord - 10/3 - 30 Amp 25' (CSA)
	008289-01-000	EA	Box - Electrical - 4" x 4" (USA)
	008588-05-000	EΑ	Box - Electrical - 4" x 4" (CSA)
	008294-01-000	EA	Cover Plate - 4" x 4" (USA)
	008294-02-000	EA	Cover Plate + 4" x 4" (CSA)
	024924-02-000	EA	Receptacle - Power Cord
	069238-01-000	EA	Cover Piste - Receptacle Box - Power Cord - 4" x 4"
	010495-01-000	FT	Conduit - Conv.:lute - Slit5" ID
	008355-01-000	EA	Connector - 3/4" - Cable Clamping
	008356-01-000	EA	
	010495-01-000	EΑ	Clamp - Cable - 9/16"
	008026-01-000	FT	Wire - 12/2 Romex w/Ground
	008311-01-000	EΑ	Connector - Wire Nut - Red
	008312-01-000	EΛ	Connector - Wire Nut - Blue
	008314-01-000	EA	Connector - Wire Nut - Gray
	008328-01-000	EA	Terminal Ring - 12/10 Wire
	024976-01-000	EA	Concretor Switch - w/o Circuit Board
	031035-01-000	EΑ	Hourmeter
	062401-03-000	EΑ	Clamp - Hose - Wormgear - 22" to 62" ID
	062401-06-000	EA	Clamp - Hose - Wormgear22" to 1" ID

4.5 KW KOHLER GENERATOR & COMPONENTS

ry	Part Number	U/M	Description
-	093740-01-000	EA	Generator - 4.5 KW - Kohler 4.5 CKM21-RV
	007087-01-000	SF	Insulation - Fiberglass
	023942-01-000	EΑ	Grommet - Rubber - 2" QD
	093590-01-000	EA	Muffler - 4.5 KW Generator
	007125-03-000	EA	Clamp Asm Muttler - 1.50" Dis.
	093591-01-000	EΑ	Exhaust Pipe - 4.5 KW General or
	083152-08-000	EA	Exhaust Pipe - 10.8" - 4.5 KW 3enerator
	008054-01-000	EA	Power Cord - 10/3 - 30 Amp 25' (USA)
	000052-01-000	EA	Power Cord - 10/3 - 30 Amp 35' (CSA)
	008289-01-000	EΑ	Box · Electrical - 4" x 4" (USA)
	000209-02-000	EΑ	Box - Electrical - 4" x 4" (CSA)
	008294-01-000	EA	Cover Plate - 4" x 4" (USA)
	008294-02-000	EA	Cover Plate - 4" x 4" (CSA)
	024924-02-000	EA	Receptacle - Power Cord
	069238-01-000	EΑ	Cover Plate - Receptacle Box - Power Cord - 4" x 4"
	041953-01-000	FT	Conduit - Convolute - Slit5" ID
	008355-01-000	EA	Connector - 3/4" - Cable Clamping
	008356-01-000	EA	Connector - Plastic - 3/5" Avg. Wire
	010495-01-000	EA	Clamp - Cable - 9/16"
	006026-01-000	EA	Wire - 12/2 Rome:: w/Ground
	008311-01-000	EA	Connector - Wire Nut - Red
	008312-01-000	EA	Connector - Wire Nut - Blue
	008314-01-000	EA	Connector - Wire Nut - Gray
	006006-01-000	EA	Terminal - Ring - 12/10 Wire
	02/976-01-000		
	0°)1035-01-000	EA	Hourmeter
	062401-03-000	EA	Clamp - Hose - Wormgeat22" to .62" ID
	062401-06-000	EA	
			-

1990 ITASCA TABLE OF CONTENTS

INTRODUCTION	A-01 - A-02
ABBREVIATIONS	· A-03
ALPHABETICAL/GROUP REFERENCE	A-04 - A-03
ICM27RQ	A-07 - E-15
IKM40RO	F.17 . L22

loor Plan	A-07 - A-06
Accessories Group	A-09 - A-11
lath Group	A-12 - A-13
ledroom Group	A-14 - A-18
Chascis Group	A-19 - B-06
Curtain, Cushion & Pad Group	B-07 - B-18
Ninette Group	B-19 - B-21
Priver's Compartment Group	B-22 · C-02
lectrical Group	C-03 · C-06
Rierius Body Group	C-07 - C-15
Salley Group	C-16 - C-19
feating & Air Conditioning Group	C-20 - C-21
nterior Finish Group	C-22 - C-23
abels Group	C-24 - D-06
.P Group	D-09
Ounge Group	D-10 - D-12
lealants & Fasteners Group	D-13 - D-14
Valer & Sewage Group	D-15 · D-17
Vindow, Vent & Exterior Door Group	D-18 - E-15

3.5 KW ONAN GENERATOR & COMPONENTS (EXPORT)

```
Part Number
                 U/M Description
                       Generator - 4.0KW - Emerald Plus - Onan BGE-FN/292
100974-05-000
                 SF
                       Insulation - Fiberglass
007067-01-000
023942-01-000
                 EA
                       Grommet - Rubber - 2" OD
                       Muffler
093590-01-000
                  EA
007125-03-000
                  EA
                       Clamp Asm. - Muffler
                       Exhaust Pipe - Generator
093591-01-000
                 EΑ
                       Power Cord - 10/3 - 30 Amp. - 25'
008054-01-000
                  EΑ
                       Box Electrical - 4" x 4"
008289-01-000
                  EA
006294-01-000
                  EA
                       Cover Plate - 4" x 4"
024924-02-000
                  EA
                       Receptacle - Power Cord
                       Cover Plate - Receptacle Box - Power Cord - 4" x 4"
089238-01-000
                  EΑ
                       Conduit - Convoluté - Slit - .5" ID
041953-01-000
                  FŤ
008355-01-000
                       Connector - 3/4" - Cable Clamping
                       Connector - Plastic - 3/8"
008356-01-000
                       Clamp - Cable - 9/16"
010495-01-000
                       Wire - 12/2 Romex w/Ground
C96026-01-000
                       Connector - Wire Nut - Red
008311-01-000
                  EA
006312-01-000
                  EA
                       Connector - Wire Nut - Blue
008314-01-000
                  EA
                       Connector - Wire Nut - Gray
                       Terminal - Ring - 12/10 Wire
008326-01-000
                  EA
                       Convertor - 40 Amp. - w/Charger
092615-01-000
024976-01-000
                       Generator Switch - w/o Circuit Board
 031035-01-000
                  EΑ
                       Hourmetur
                       Clamp - Hose - Wormgear - .22" to .62" ID
062401-03-000
                  EΑ
062401-06-000
                  EΑ
                       Clamp - Hose - Wormgeer - .22" to 1" ID
                5.0 KW ONAN GENERATOR & COMPONENTS (EXPORT)
Part Number
                       Description
                        Generator - 5.0KW - Emeraid Plus - Onan NHE-FN/292
 100975-04-000
 007067-01-000
                   SF
                        Insulation - Fiberglass
                        Grommet - Rubber - 2" OD
 023942-01-000
                  EA
 093590-04-000
                        Muffler
                  EΑ
 007125-03-000
                        Clamp Asm. - Muffler
                   EA
 092508-01-000
                        Exhaust Pipe - Generator
 083152-08-000
                        Exhaust Pipe - Generator - 10.8"
 008054-01-000
                        Power Cord - 10/3 - 30 Amp. - 25"
                   EA
 008289-01-000
                   EA
                       Box - Electrical - 4" x 4"
 000294-01-000
                        Cover Plate - 4" x 4"
                   EA
 024924-02-000
                        Receptacic Power Cord
 069238-01-000
                        Cover Plate - Receptacle Box - Power Cord - 4" x 4"
                   EA
 041953-01-000
                        Conduit - Convoluté - Silt - ,5" ID
 008355-01-000
                        Connector - 3/4" - Cable Clamping
 008356-01-000
                        Connector - Plastic - 3/8"
                        Ctamp - Cable - 9/16"
 010495-01-000
 008026-01-000
                   FT
                        Wire - 12/2 Romex w/Ground
 008311-01-009
                        Connector - Wire Nut - Red
                        Connector - Wire Nut - Blue
 008312-01-000
                   EA
 008314-01-000
                        Connector - Wire Nut - Gray
                   EA
 008328-01-000
                   EΑ
                        Terminal - Ring - 12/10 Wire
 092615-01-000
                        Convertor - 10 Amp, w/Charger
 024976-01-000
                        Generator Switch - w/o Circuit Board
 031035-01-000
                   EA
                        Hourmeter
  062401-03-000
                        Clamp - Hose - Wormgear - .22" to .62" ID
                   EA
  062401-06-000
                   EA Clamp - Hose - WormGear - 22" to 1" ID
```

CHASSIS GROUP (CONTINUED) BATTERY HARDWARE INSTALLATION

Key	Part Number	U/M	Description	1000 ITARCA	
	066751-01-000	FT	Cable - Bettery - 1/0 AWG Stranded	1990 ITASCA	
	008037-02-000	FT	Cable - Battery - 1 AWG Stranded - Pad	TABLE OF CONTENT	'S
	008348-01-000	EA	Terminal - Ring - 2 - 3/8" Stud		•
	090604-03-000	ΕA	Tray Asm Battery	•	
	089074-01-000	EA	Tray - Battery (House Batteries)	INTRODUCTION	A-01 - A-02
	055450-01-000	EA	Tiedown - Battery	ABBREVIATIONS	A-03
	065450-05-000	EA	Tiedown - Bettery (House Betteries)	ALPHABETICAL/GROUP REFERENCE	
	051387-06-000	EA	Bolt - Carriage - 5/16" - 18 x 9.5" (House & Chassis Batteries)	ICM27RQ	A-07 · E-15
	040921-03-000	EΑ	Nut - Speed - U-Type No. 10 (Chassis Battery)	IKM40RQ	E-17 - 1-22
	044364-02-000	EA	Nut - Speed - Flat - Round (House Batteries)	TO MITTO THE	E-17 - 1-22
	077479-01-000	EΑ	Boot - Battery Terminal - Double Cable		
	077479-02-000	EΑ	Boot - Bettery Terminal - Single Cable		
	,		STABILIZING JACKS - MANUAL		
Key	Part Number	U/M	Description		
•	099025-01-000	EA	Stabilizer Jack - RT		
	099025-02-000	EA	Stabilizer Jack - LT		
	099641-01-000	EA	Bracket Asm Jack - RT Rear		
	099641-02-000	EA	Bracket Asm Jack - LT Rear		
	099842-01-000	EA	Bracket Asm Jack - RT Front		
	099642-02-000	EA	Bracket Asm Jack - LT Front		
	3500 IZ GE 300	- Cn	WHEEL COVER & MOUNTING HARDWARE		
Key	Part Number	U/M	Description		
	063181-03-000	EA	Wheel Cover - 19.5" (Set/4)	·	
	063181-03-700	EA	Wheel Cover - 19.5" (1)		
	983161-12-000	EA	Retainer Kit - 19.5" Wheel Cover (Set/4)		
	083181-12-700	EA	Retainer Kit - 19.5" Wheel Cover - Front (1)	,	
	083181-12-701	EA	Retainer Kit - 19.5" Wheel Co, at - Rear (1)		
	083181-04-702	EA	Nut Cover - 19,5" Wheel		
	083181-04-703	EA	Center Cap - Chrome		
			CHROME WHEEL LINERS		
Key	Port Number	U/M	Description		
	091209-01-000	EA	Wheel Liner - Chrome - 19.5" (Set/4)	1990 ICM27RQ INDE	X
	091209-01-700	EA	Wheel Liner - Chrome - 19.5" - Front		
	091209-01-701	EA	Wheel Liner - Chrome - 19.5" - Rear	Flore Dina	407 400
	091209-01-702	EA	Axle Cover - 10 Lug - 19.5" - Froni	Floor Plan	A-07 - A-08
	091209-01-703	ĒA	Axie Cover - 10 Lug - 19.5" - Reer	Accessories Group	A-09 - A-11
	091209-01-704	ĒĀ	Cover - Lug Nut	Batti, Group	A-12 - A-13
	077030-02-000	ĒÀ	Valve Stem Extension • 1.25"	Bedroum Group	A-14 - A-18
	095012-03-000		Valve Stem Extension · Dual Wheel	Chassis Group	A-19 - B-06
	Q(101 F-00-000	L/A		Curtain, Cushion & Pad Group	B-07 - B-18
¥	Bod Mambas	14-04	GLECTRIC ENTRANCE STEP	Dinette Group	B-19 - B-21
Key		U/M		Driver's Compartment Group	B-22 - C-02
	094707-01-01A	EA	1 : = = ::	Electrical Group	C-03 - C-06
	094707-01-700	EA	= **	Exterior Body Group	C-07 - C-15
	094707-01-701	EA		Galley Group	C-16 - C-19
	094707-01-702	EA	· • • • • • • • • • • • • • • • • • • •	Heating & Air Conditioning Group	C-20 - C-21
	091201-01-700	EA		Interior Finish Group	C-22 · C-23
	088746-01-701	EA		Labels Group	C-24 - D-06
	068746-01-702	EA	-	LP Group	D-09
	088748-01-703	EA		Lounge Group	D-10 - D-12
	088746-01-705	EA		Secients & Fasteners Group	D-13 - D-14
	088746-01-706	EA		Water & Sewage Group	D-15 - D-17
			MISCELLANEOUS	Window, Vent & Exterior Door Group	D-18 - E-16
Key	Parl Number	U/N	Description		
•	072359-01-000	EA			
	071856-01-000	EA			
	063977-08-000	ĒΑ			
	080206-02-000	EA			
	000000 01 000				

8-5

Squeegee - Telescoping Handle

Clip - 3/4" - Squeegee Retainer

EA Lug Wrench

EΑ

EΑ

EΑ

Mud Flag - Black

EA Bracket - Squeegee Clip

080208-01-000

017516-(11-000

091955-02-000

091952-02-000

093527-01-000

CURTAIN, CUSHION & PAD GROUP WINDOW TREATMENT Part Number **U/M** Description Key 056003-01-000 Drapery Retainer Bracket - Right 056003-02-000 Drapery Retainer Brocket - Left 093475-04-05A Mini Blind - 32" x 26" Drop - Multi Color (AE1, AE2) **3H** 093475-04-06A Mini Blind - 32" x 26" Drop - Multi Color (AE3) **3H** 093475-35-03A Mini Blind - 18.5" x 25.5" Drop - Multi Color (AE1, AE2) Mini Blind - 18.5" x 25.5" Drop - Multi Color (AE3) **3H** 093475-35-04A Mini Blind - 19" x 28.5" Drop - One Color (AÈ1,AÉ2) **3H** 093475-39-03A Mini Blind 19" x 29.5" Drop - One Color (AE3) 3H 093475-39-04A 096916-02-AE1 Valance - Gathered - w/Wood & Brass Trim - 65.5" Valance - Gathered - w/Wood & Brass Trim - 65.5" 096916-02-AE2 096916-05-AE3 Valance - Gathered - w/Wood & Brass Trim - 65.5" 48 Leg - Right - Gathered - w/Wood & Brass Trim 089058-39-AE1 4E 089058-39-AE7 Leg - Right - Gethered - w/Wood & Brass Trim (AE2) 4Ę 089058-27-AE3 Leg - Right - Gathered - w/Wood & Brass Trim Leg - Left - Gathered - w/Wood & Brass Trim **4G** 089058-40-AE1 Leg - Left - Gathered - w/Wood & Brass Trim (AE2) 089058-40-AE7 089058-28-AE3 Leg - Left - Gathered - w/Wood & Brass Trim 093475-11-05A Mini Blind - 57.5" x 33" Drop - Multi Color (AE1, AE2) Mini Blind - 57.5" x 33" Drop - Multi Color (AE3) 093475-11-06A 093475-11-01A Mini Blind - 57.5" x 33" Drop - One Color (AE1.AE2) 093475-11-07A Mini Blind - 57.5" x 33" Drop - One Color (AE3) 096916-03-AE1 Valance - Gathered - w/Wood & Brass Trim - 27.4" Valan :e - Gathered - w/Wood & Brass Trim - 27.4" 096916-03-AE2 Valanca - Gathered w/Wood & Brass Trim - 27.4" 096916-06-AE3 5E 089058-39-AE1 Leg - Rigiti - Gathered - w/Wood: & Brass Trim 5E 089058-39-AE7 Leg - Right - GAthered - w/Wood & Brass Trim (AE2) 5E 089058-27-AE3 Leg - Right - Gathered w/Wood & Brass Trim 5Q 089058-38-AE6 EA Leg - Left - Gathered - w/Wood & Brass Trim (AE1) 5G 089058-38-AE7 Leg - Left - Gathered - w/Wood & Brass Trim (AE2) UM Part Number Description 5G 000058-24-AE8 Leg - Left - Gathered - w/Wood & Brass Trim (AE3) 1Å 093453-26-AE1 EA Valance - Gathered - w/Fabric Trim - 53" 093475-12-05A Mini Blind - 21" x 33" Drop - Multi Color (AE1, AE2) EA 14 093453-19-AE2 Valance - Guthered - w/Fabric Trim - 53" 093475-12-06A Mini Blind - 21" x 33" Drop - Multi Color (AE3) C93453-28-AE3 Valance - Ca)hered - w/Fabric Trim - 53" 14 5H Min! Blind - 21" x 33" Drop - One Color (AE1,AE2) 093475-12-01A 084755-49-AE1 Shade Asm. - Pull - 48,25" 1C EA 5H 093475-12-07A Mini Blind - 21" x 33" Drop - One Color (AE3) 084755-49-AE2 Shade Asm. - Pull - 48,25" 1C 6A 096916-12-AE1 Valance - Gathered - w/Wood & Bras: Trim - 28" 084755-49-AE3 Shade Asm. - Pull - 48,25" 096916-13-AE2 6A EA Valance - Gathered - w/Wood & Bress Trim - 28" Leg - Right - Gathered - w/Fabric Trim 000058-53-AE1 1E. 096916-13-AE3 6A Valance - Gathered - w/Wood & Brass Trim - 28" 089056-17-AE2 Leg - Right - Gathered - w/Fabric Trim 1E 084755-26-AE1 EA Shade Asm. - Pull - 24.25" 000056-59-AE3 Leg - Right - Gathered - w/Fabric Trim 1E 064755-66-AE2 Shade Asm. - Pull - 24,25" EA 088058-54-AE1 1**G** Leg - Left - Gathered - w/Fabric Trim 6C 084755-66-AE3 Shade Asm. - Pull - 24.25" EA 089058-18-AE2 Leg - Left - Gathered - w/Fabric Trim 1G 048394-02-000 YD Veicro - Hook Tape 009058-60-AE3 EA Leg - Left - Gathered - w/f abric Trim 1**G** 088792-02-000 YD Velcro - Loop Tape 091101-09-AE1 Valance - Gathered - w/Fabric Trim - 45" 7A 096918-04-AE1 Valance - Gathered - w/Wood & Brass Trim - 29,5" EA Valance - Gathered - w/Fabric Trim - 45" 2A 091101-03-AE2 096916-04-AE2 7A Valance - Gathered - w/Wood & Brass Trim - 29.5" **2A** 091101-10-AE3 Valance - Gathered - w/Fabric Trim - 45" 7A 096916-07-AE3 Valance - Gathered - w/Wood & Brass Trim - 29.5" Shade Asm. - Pull - 40.25" **2**C 084755-82-AE1 EΑ 093475-02-05A Mini Blind - 27" x 22.5" Drop - Multi Color (AE1,AE2) **2**C 084765-62-AE2 EA Shade Asm. - Pull - 40.25" Mini Blind - 27" x 22.5" Drop - Multi Color (AE3) 7H 003475-02-06A 2C Shade Asm. - Pull 40.25" 084755-62-AE3 ĒΑ 093475-34-03A Mini Blind - 26" x 18"Drop - Multi Color (AE1, AE2) 2E 000068-61-AE1 Leg - Right - Gathered - w/Fabric Trim EA 094475-34-04A 7H Mini Blind - 26" x 18" Drop - Multi Color (AE3) 2E 089058-13-AE2 Leg - Right - Gathered - w/Fabric Trim 093475-34-06A Mini Blind - 26" x 18" Drop - One Color (AE1, AE2) 000068-67-AE3 Leg - Right - Gathered - w/Fatric Trim 2Ę 093475-34-08A Mini Blind - 26" x 16" Drop - One Color (AE3) 000058-52-AE1 Leg - Left - Gathered - w/Fabric Trim **2G** 091101-11-AE1 Valence - Gathored - w/Fabric Trim - 32.5" 000058-14-AE2 Leg - Left - Gathered - w/Fabric Trim **2**G EA 091101-04-AE2 Valance - Gathered - w/Fabric Trim - 32.5" 2G 000058-58-AE3 Leg - Left - Gathered - w/Fabrio Trim 091101-11-AE3 Valance - Gathered - w/Fabrio Trim - 32.5" 098918-08-AE1 Valance - Gathered - w/Wood & Brass Trim - 35.2" **BC** 084755-57-AE6 Shade Asm. - Pull - 27,25" (AE1) 34 098916-08-AE2 Valance - Gathered - w/Wood & Brass Trim - 35.2" BC 084755-57-AE2 Shade Asm. - Pull - 27,25" Valance - Gathered - w/Wood & Brass Trim - 35.2" 098918-08-AEC BC 064765-57-AE3 Shade Asm. - Pull - 27,25" EA Valance - Gathered - w/Wood & Brass Trim - 22' UNEN16-14-AE1 ₿E 089058-51-AE1 Leg - Right - Gathered - w/Fabric Trim EA Valance - Gathered - w/Wood & Brass Trim - 22" 000016-14-AE2 089058-13-AE2 Leg - Right - Gathered - w/Fabric Trim 34 000016-14-AE3 Valance - Gathered - w/Wood A Brass Trim - 22" 089068-57-AE3 EA Leg - Right - Gathered - w/Fabric Trim 093454-16-AE6 EA - Curtain Asm. - 12" \"/ide x 28" Drop - Sciap Top (AE1) 009058-52-AE1 EA Leg - Left - Gathered - w/Fabric Trim Curtain Asm. - 12" Wide x 28" Drop - Snap Top (AE2) 093454-16-AE7 089058-14-AE2 EA Leg - Left - Gathered - w/Fabric Trim 083454-16-AEB EA Curtain Asm. - 12" Wide x 28" Drop - Snap Top(AE3) BG 089058-58-AE3 EA Leg - Left - Gathered - w/Fabric Trim EA Curtain Asm. - 12" Wide x 29" Drop - Snap Top 09G154-28-AE1

B-7

EA Curtain Asm. - 12" Wide x 29" Drop - Snap Top

EA Curtain Asm. - 12" Wide x 29" Drop - Snap Tou

3D

00345 29 AE2

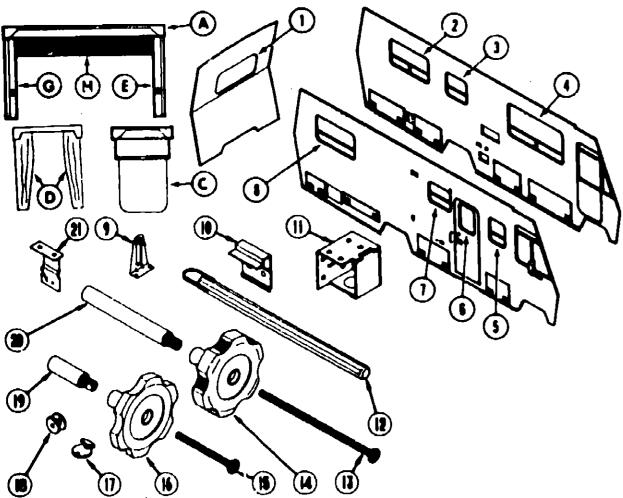
08345-4-26-AE3

1990 ITASCA TABLE OF CONTENTS

INTRODUCTION	A-01 - A-02
ARRREVIATIONS	A-03
ALPHABETICALIGNOUP REFERENCE	A-04 - A-06
ICM27RQ	A-07 - E-15
IKM40RQ	E-17 - J-22

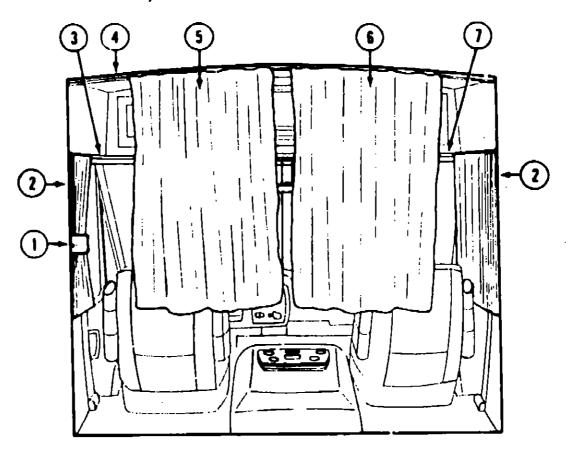
Floor Plan	A-07 - A-08
Accessories Group	A-09 - A-11
Bath Group	A-12 - A-13
Bedroom Group	A-14 - A-18
Chaasis Group	A-19 - B-06
Curtain, Cushion & Pad Group	B-07 - B-18
Dinette Group	B-19 - B-21
Driver's Compartment Group	8-22 - C-02
Electrical Group	C-03 - C-06
Exterior Body Group	C-07 - C-15
Galley Group	C-16 - C-19
Heating & Air Conditioning Group	C-20 - C-21
Interior Finish Group	C-22 - C-23
Labels Group	C-24 - D-06
LP Group	D-09
Lounge Group	D-10 - D-12
Sealunts & Fasteners Group	D-13 - D-14
Water & Sewage Group	D-15 - D-17
Window, Vent & Exterior Door Group	D-18 · E-15

CURTAIN, CUSHION & PAD GROUP (CONTINUED) WINDOW TREATMENT



	•		
Key	Part Number	U/M	Description
•	088273-41-000	YD	Valance & Leg Fabric - Main (AE1,AE2) (Windows 1,2,8)
	072333-72-000	YD	Valance & Leg Fabric - Main (AE3) (Windows 1,2,8)
	072333-71-000	YD	Valance & Leg Fabric - Trim (AE1,AE2) (Windows 1,2,8)
	072333-70-000	YD	Valance & Leg Fabric - Trim (AE3) (Windows 1,2,8)
	072333-70-000	YD	Valance Fabric (AE1) (Window 3)
	072333-71-000	YD	Valance Fabric (AE2) (Window 3)
	072333-72-000	YD	Valance Fabric (AE3) (Window 3)
	096006-37-000	YD	Valance & Leg Fabric (AE1) (Windows 4,5,6,7)
	096006-23-010	YD	Valance & Leg Fabric (AE2) (Windows) 4,5,6,7)
	072333-72-000	YD	Valance & Leg Fabric (AE3) (Windows 4,5,6,7)
	078394-01-000	FT	Brass Trim - Valance 8 1 732 ("Vindows 3,4,5,6 7)
	087253-01-000	EA	Clear Shade Pull - Plastic
	000522-02-000	EA	
	009916-01-000	EA	
9	095591-02-000	EA	Hold Down Bracket - Blind
10	097565-01-000	EA	Blind Mounting Bracket - Right or Left Side (fladroom)
11	083170-01-000	EA	Blind Mounting Bracket - Right Side (Shown) Clear Plastic
	083170-02-000	EA	▼ <u>-</u>
12	093475-01-700	EA	
13	099371-01-000	EA	
13	101209-01-01A	EA	
14	067052-02-000	EA	
14			
15			
16			
17			
18	097592-01-000		
19			
20			· · · · · · · · · · · · · · · · · · ·
21	084434-01-000	EA	Roller Chade Bracket

CURTAIN, CUSHION & PAD GROUP (CONTINUED)



1990 ITASCA TABLE OF CONTENTS

•	
NTRODUCTION	A-01 - A-02
ABBREVIATIONS	A-03
ALPHABETICAL/GROUP REFERENCE	A-04 - A-06
CM27RQ	A-07 - E-15
KM40RQ	E-17 - 1-22

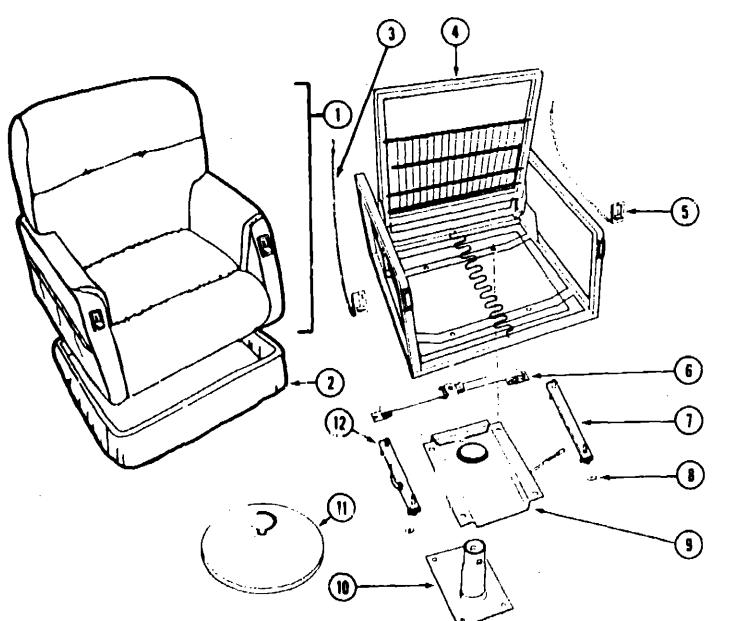
FRONT CURTAINS & ACCESSORIES

Key	Part Number	U/M	Description
1	073260-40-AE1	EΑ	Tieback - 10" x 16" - Left or Right Side
1	073260-40-AE2	EA	Tieback - 10" x 16" - Left or Right Side
1	073260-40-AE3	EA	Tieback - 10" x 18" - Left or Right Side
ż	097994-01-AF1	EA	Curtain - Front Wraparound - Driver or Passenger Sido (AE1)
2	097994-01 AF2	EA	Curtain - Front Wraperound - Driver or Passenger Side (AE2)
2	097994-01-AB3	EA	
3	099223-02-AB1	EA	
4	091904-01-000	FT	Track - Blackout Curtain
Ē	093452-02-AD3	EA	
5		ÉA	
5		EA	
6		ΕA	
6		EA	Curtain Asn) Blackout - Passenger Skie (AE2)
6		EA	Curtain Asm Blackout - Passenger Side (AE3)
7	099223-01-AB1	EA	
•	027825-01-000	FA	Curtain Hooks (Blackout Curtain)
	U88792-01-000	EA	
	088792-02-000	EA	
	07?333-70-000		Curtain Fabric (AE1)
	072333-71-000		Curtain Fabric (AE2)
	072333-72-000	YD	
	018333-12-000		
			FRONT BUNK CUSHION
Key	Part Number	U/M	Description
	079145-06-000	EA	Cushion Asm Front Bunk - 30" x 76"
	M79145-06-000	EA	Cover Asm Fron: Bunk
	079970-01-000	YD	

1990 ICM27RQ INDEX

Floor Plan	A-07 - A-08
Accessories Group	A-09 - A-11
Bath Group	A-12 - A-13
Bedroom Group	A-14 - A-18
Chassis Group	A-19 - B-06
Curtain, Cushion & Pad Group	B-07 - B-18
Dinette Group	B-19 - B-21
Driver's Compartment Group	B-22 - C-02
Electrical Group	C-03 - C-06
Exterior B; dy Group	C-07 - C-15
Galley Group	C-16 - C-19
Heating & Air Conditioning Group	C-20 - C-21
Interior Finish Group	C-22 - C-23
Labels Group	C-24 · D-08
	D-09
LP Group	
Lounge Group	D-10 · D-12
Sealants & Fasteners Group	D-13 - D-14
Water & Sewage Group	D-16 - D-17
Window, Vent & Exterior Door Group	D-10 - E-15

9-10



SWIVEL CHAIR

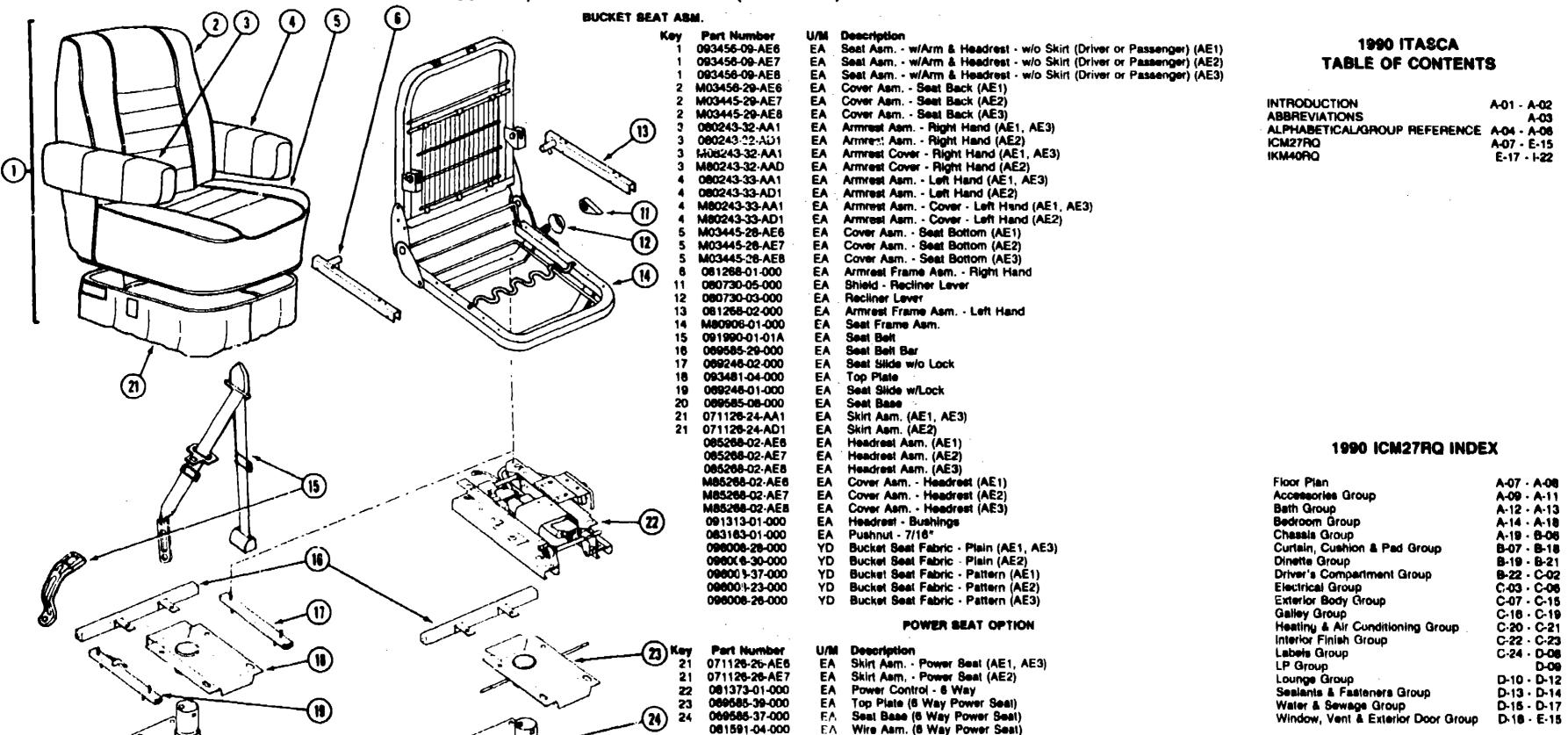
Key	Part Number	U/M	Description
1			Chair Asm. (AE1)
1	085059-02-AE7	EA	Chair Asm. (AE2)
1	085059-02-AE8	EA	Chair Asm. (AE3)
1	M85059-02-AE6	EA	Cover Asm. (AE1)
1	M85059-02-AE7	EA	Cover Asm. (AE2)
1	M85059-02-AE8	EA	Cover Asm. (AE3)
2	085187-02-AE8	EA	Skirt Asm. (AE1)
2	085187-02-AE7	EA	Skirt Asm. (AE2)
2	085187-02-AE8	EA	Skirt Asm. (AE3)
2	M85187-02-AE6	EA	Cover Asm Skirt (AE1)
2	M85187-02-AE7	EA	Cover Asm Skirt (AE2)
2	M85187-02-AE8	EA	Cover Asm Skirt (AE3)
4	090354-01-000	EΑ	Frame
6	007021-01-000		
7	069246-02-000	EA	Seat Slide Asm w/o Lock
8	007221-01-600	EA	Washer - Coned
9	0934R1-03-000	EA	Seat Top Plate
10	093481-02-000	EA	Seat Base
11	093482-01-000	EA	Seat Base Cover
12	069248-05-000	EA	Seat Slide Asm w/Lock
	065687-06-000	LB	Film - Cushion - 28" x 16" Bags
	096098-18-000	YD	Chair Fabric (AE1)
	096006-19-000	YD	Chair Fabric (AE2)
	096006 -17-000	ΥD	Chair Fabric (AE3)
	•		SWIVEL CHAIR

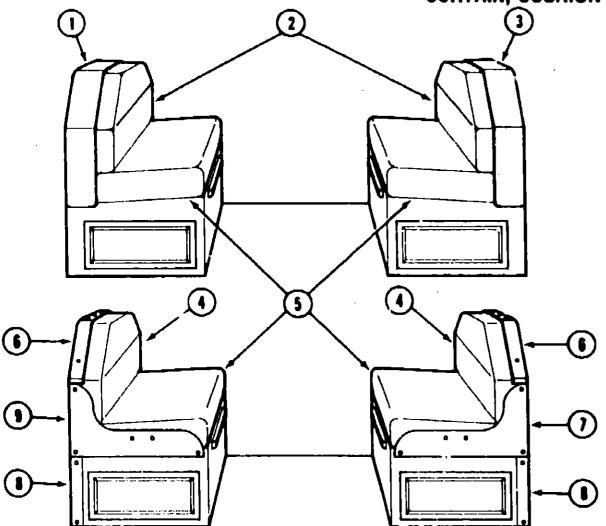
Key	Part Number	U/M	Description
1	086516-07-AE6	EA	Chair Ásm. (AE1)
1	086516-07-AE7	EA	
1	086518-07-AE8	EA	
1	M86516-07-AE6		
1	M86516-07-AE7		Cover Asm. (AE2)
1	M66516-07-AE3	EA	
2	089032-01-AE6		
2			
2		EA	
2	M89032-01-AE6		
2			
2	M89032-01-AE8		
3		EA	
4	068936-01-000	-	Frame
5	069368-03-000	E۸	_
6	007021-01-000	_	
7	069246-02-000	EA	
8	093481-03-000	EA	
	093481-02-000		Seat Base
11			Seat Base Cover
12		-	Seat Silde Asm, - w/Lock
,	055687-06-000	LB	
	096006-18-000		Chair Fabric (AE1)
	096008-19-000		Chair Fabrio (AE2)
	096008-20-000		
	2240/10 52 240	. •	Account teatle hazal

1990 ITASCA TABLE OF CONTENTS

• •	
NTRODUCTION	A-01 - A-02
ABBREVIATIONS	A-03
ALPHABETICAL/GROUP REFERENCE	A-04 - A-08
CM27RQ	A-07 - E-16
KM40RQ	E-17 - 1-22

Floor Plan	A-07 - A-08
Accesportes Group	A-09 - A-11
Bath Group	A-12 - A-13
Bedroom Group	A-14 - A-18
Chausis Group	A-19 - B-08
Curtain, Cushion & Pad Group	B-07 - B-18
Dir:ette Group	B-19 - B-21
Driver's Compartment Group	B-22 - C-02
Electrical Group	C-03 - C-08
Exterior Body Group	C-07 - C-15
Galley Group	C-18 - C-19
Heating & Air Conditioning Group	C-20 - C-21
Interior Finish Group	C-22 · C-23
Labels Group	C-24 - D-06
LP Group	D-09
Lounge Group	D-10 - D-12
Sealante & Fasteners Group	D-13 - D-14
Water & Sewage Group	D-15 - D-17
Window, Vent & Exterior Door Group	D-18 - E-15





Key	Part Number	U/M	Description
i	061519-02-AE6	EA	
1	081519-02-AE7	EΑ	
2	068927-50-AE6	EΑ	Cushion Asm 13.5" x 38" x 5" - Dinette - Seat Back (AE1)
2	088927-50-AE7	EA	Cushlon Asm 15,5" x 38" x 5" - Dinette - Seat Back (AE2)
2	068927-49-AEB	EA	Cushion Asm 13,5" x 38" x 5" - Dinette - Seat Back (AS3)
2	M88927-50-AE6	EΑ	Cover Asm 13.5" x 38" x 5" - Dinette Cushion - Seat Back (AE1)
2	M88927-50-AE7	EA	Cover Asm 13.5" x 38" x 5" - Dinette Cushion - Seat Back (AE2)
2	M88927-49-AE8	EA	Cover Asm 13.5" x 36" x 5" - Dinette Cushion - Seat Back (AE3)
3	061519-01-AE6	EΑ	Pad Asm Dinette - Right (AE1, AE3)
3	061519-01-AE7	EΑ	Pad Asm Dinette - Right (AE2)
4	088927-84-AE6	EΑ	Cushion Asm 15" x 38" x 5" - Dinette - Seat Back (AE1)
4	088927-64-AE7	EA	Cushion Asm 15" x 36" x 5" - Dinette - Seat Back (AE2)
4	088927-63-AE8	EA	Cushlon Asm 15" x 38" x 5" - Dinette - Seat Back (AE3)
4	M88927-64-AE6	ΕÁ	Cover Asm 15" x 36" x 5" - Dinette Cushion - Seat Back (AE1)
4	M88927-64-AE7	EA	Cover Asm 15" x 38" x 5" - Dinette Cushion - Seat Back (AE2)
4	M88927-83-AE8	EA	Cover Asm 15" x 36" x 5" - Dinette Cushion - Seat Back (AE3)
5	068927-51-AE6	EΑ	
5	088927-51-AE7	EΑ	Cushion Asm Dinette - Seat (AE2)
5	088927-40-AE8	EA	Cushion Asm Dinette - Seat (AE3)
5	M88927-51-AE6	EΑ	
5	M88927-51-AE7	EA	
5	M66927-40-AE8	EA	Cover Asm Dinette Cushion - Seat (AE3)
6	098454-01-AC2	EA	Pad Asm Dinette - Plain Accent (AÉ1, AÉ3)
6	098454-01-AF2	EA	Pad Asm Dinette (AE2)
6	098454-01-AE8	EΑ	Pad Asm Dinette - Pattern Accent (AE3)
7	098432-02-AC2	EA	Arm Pad - Right Side - Plain Accent (AE1, AE3)
7	096432-02-AF2	EA	Arm Pad - Right Side Plain Accent (AE2)
7	096432-02-AE8	EA	Arm Pad - Right Side - Pattern Accent (AE3)

DINETTE (CONTINUED)

Key	Part Number	U/M	Description		
8	098433-01-AC2	EA	Pad Asm Dinette - Plain Accept (AE1, AE3)	1990 ITASCA	
8	098433-01-AF2	ĒA	Pad Asm Dinette - Plain Accent (AE2)		
ě	098433-01-AE8	ĒA	Pad Asm Dinette - Pattern Accent (AE3)	TABLE OF CONTENT	5
9	098432-01-AC2	EA	Arm Pad - Left Side - Plain Accent (AE1, AE3)		
9	096432-01-AF2	EA	Arm Pad - Left Side Plain Accent (AE2)		
9	096432-01-AE8	EA	Arm Pad - Left Side - Pattern Accent (AE3)	INTRODUCTION	A-01 - A-02
	098008-37-000	YD	Dinette Fabric (AE1)	ABBREVIATIONS	A-03
	098003-23-000	YD	Dinctte Fabric (AE2)	ALPHABETICAL/GROUP REFERENCE	
	09600H-20-000	YD	Dinette Fabric (AE3)	ICM27RQ	A-07 · E-15
	096003-28-000	YD	Accent Fabric - Plain (AE1,AE3)	IKM40RQ	E-17 - 1-22
	096006-30-000	YD	Accent Fabric - Plain (AE2)		
	U96008-26-000	YD	Accent Fabric - Pattern (AÉ3)		
			FARRIC		
Kev	Part Number	U/M	Description		
,,,,	096006-18-000	YD	Fabric - Upholstery - Main - Blue (AE1)		
	096008-19-000	YD	Fabric - Upholstery - Main - Mauva (AE2)		
	096006-20-000	YD	Fabric - Uphotstery - Main - Silver Cream (AE3)		
	096008-37-000	YD	Fabric - Upholstery - Pattern Accent - Blue (AE1)		•
	096008-23-600	YD	Fabric - Upholstery - Pattern Accent - Mauve (AE2)		
	098008-26-000	YD	Fabric - Upolstery - Pattern Accent - Silver (AE3)		
	096006-26-000	YD	Fabric - Upholstery - Plain - Blue (AE1, AE3)		
	098008-30-000	YD	Fabric - Upholstery - Plain - Mauve (AE2)		
	096008-37-000	YD	Fabric - Padded Valance/Side Legs - Front Windows (AE1)		
	090008-23-000	YD	Fabric - Padded Valance/Side Legs - Front Windows (AE2)		
	072333-72-000	YŪ	Fabric - Padded Valance/Side Legs - Front & Rear Windows (AE3)		
	068273-41-000	YD	Fabric - Padded Valance/Side Legs - Badroom Windows (AE1, AE2)	•	
	084416-22-000	YD	Fabric - Laminate - Pull Shade - Entrance Donr Only (AE1)		
	064416-21-000	YD	Fabric - Laminate - Pull Shade - Entrance Door & Bedroom (AE1,AE2)		•
	084416-23-000	YD			
	088273-41-000	YD	·	1990 ICM27RQ INDI	EX
	088273-40-000	YD			201
	096060-11-000	YD			
	096060-03-000	YD		Floor Plan	A-07 - A-08
	096060-L6-000	YD		Accessories Group	A-09 - A-11
	093486-01-000	YD		Beth Group	A-12 - A-13
	079680-01-000	YD	**************************************	Bedroom Group	A-14 - A-18
	009351-03-000	YD	The transfer transfer to the t	Chasels Group	A-19 - B-06
	081926-01-000	YD	Quilting Becking	Curtain, Cushion & Pad Group	B-07 · B-18


1990 ICM27RQ INDEX

Floor Plan	- A-07 - A-08
Accessories Group	A-09 - A-11
Bath Group	A-12 - A-13
Bedroom Group	A-14 - A-18
Chassis Group	A-19 - B-06
Curtain, Cushion & Pad Group	B-07 - B-18
Dinette Group	B-19 - B-21
	B-22 - C-02
Electrical Group	C-03 - C-06
Exterior Body Group	C-07 - C-15
Galley Group	C-18 - C-19
Heating & Air Conditioning Group	C-20 - C-21
Interior Finish Group	C-22 - C-23
Lubels Group	C-24 - D-08
LP Group	D-09
Lounge Group	D-10 - D-12
Sealants & Fasteners Group	D-13 - D-14
Water & Sewage Group	D-15 · D-17
Window, Vent & Exterior Door Group	D-18 - E-15



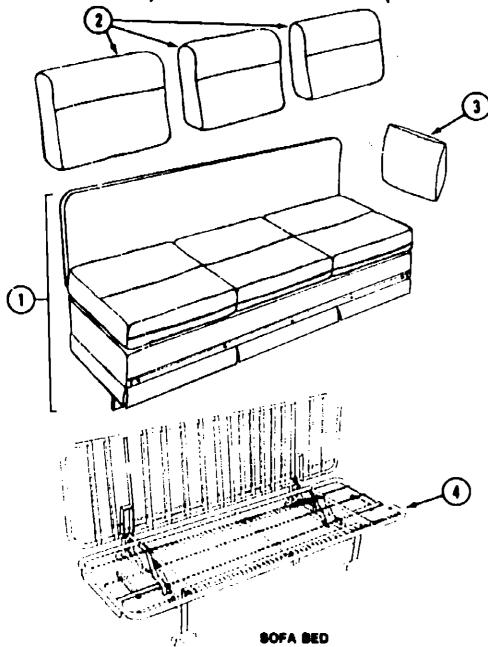
B-15





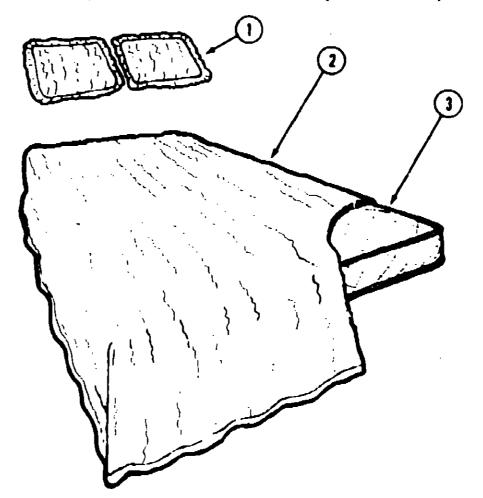


Key	Part Number	U/M	Description
i	029130-01-000	EA	
2	029155-01-000	EA	Cap - Snap
3	029156-01-001	EA	
4	029092-01-000		Stud - Nickel Finish
5			Eyelet - Nickel Finish
_	075943-01-000	EA	
	053552-02-W04	EA	Assist Strap - Interior
	078245-01-000	EA	Boot - Bleering Column
	029094-04-000	YD	
	029096-03-000	ΥĎ	Valcro Tape · Hook · 1" · Black



Key	Part Number	U/M	Description
i	009007-04-AE1		Sofa Bed
1	089007-04-AE2	EA	Sofa Bed
1	093480-01-AE8	EA	Sofa Bed (AE3)
1	M89007-04-AE1	EA	Cover - Sofa Bed
1	M89007-04-AE7	EA	Cover - Sofa Bed (AE2)
1	M93460-01-AE8		Cover - Sofa Bed (AE3)
2	085357-01-AE6		Cushion Asm Back Pillow (AE1)
2	005357-01-AE7	EA	Cushion Asm Back Pillow (AE2)
2			Cushion Asm Back Pillow (AE3)
2	M85357-01-AEB	EΑ	Cover Asm Back Pillow (AE1)
2	M86367-01-AE7		Cover Asm Back Pillow (AE2)
2	M85357-02-AE8	EA	Cover Asm Back Pillow (AE3)
3			
3	085060-04-AE2	EA	Cushion Asm Throw Pillow
3	005000-10-AE8	EA	Cushion Asm Throw Pillow (AE3)
4			
	079386-02-000	EΑ	Mounting Hardware - Pullout Bed - Kit
	095567-01-000	EA	Tack Strip - 1/2" x 625' Roll
	007021-01-000	EA	Seat Belt Asm.
	096006-16-000	YD	Sofa Fabric (AE1)
	096006-19-000		Sola Fabric (AE2)
	098008-20-000	ΥD	

CURTAIN, CUSHION & PAD GROUP (CONTINUED)



1990 ITASCA TABLE OF CONTENTS

INTRODUCTION	A-01 - A-02
ABBREVIATIONS	A-03
ALPHABETICAL/GROUP REFERENCE	A-04 - A-06
ICM27RQ	A-07 - E-15
IKM40PQ	F-17 - 1-22

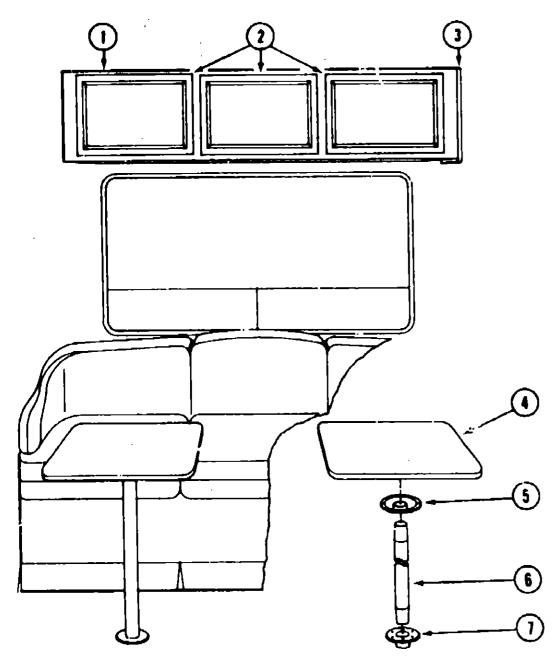
QUEEN BED

Key	Part Number	U/M	Duscription
i	081997-05-AE6	EΑ	Pillow Shari - w/Ruffle (AE1, AE2)
1	081997-05-AE8	EA	Pillow Sham - w/Ruffle (AE3)
2	092371-01-AE1	EA	Bedepread Asm Fitted - w/Ruffle - 60" x 75" (AE2)
2	092371-01-AE3	EA	Bedapread Asm Fitted - w/Ruffle - 60" x 75"
3	098176-07-000	EA	Mattress - innerspring - 59" x 74"
	068273-41-000	YD	Bedapread Fabric (AE1, AE2)
	088273-40-000	YD	Bedspread Fabric (AE3)
			TWIN BED
Key	Part Number	U/M	Description
i	041007.05.AER	EA	Dillow Sham . w/Duffle (AF1 AF2)

			•
Key	Part Number	U/M	Description
1	061997-05-AE6	EA	Pillow Sham - w/Ruffle (AE1, AE2)
1	081997-05-AE8	EA	Pillow Sham - w/Ruffle (AE3)
2	092371-06-AE6	EA	Bedspread Asm Fitted - 33" x 75" - Passenger Side (AE1, AE2)
2	092371-06-AE8	EA	Bedspread Asm Fitted - 33" x 75" - Passenger Side (AE3)
2	092371-09-AE6	EA	Bedepread Asm Fitted - 33" x 75" - Driver Side (AE1, AE2)
2	092371-09-AE8	EA	Bedspread Astri, - Fitted - 33" x 75" - Driver Side (AE3)
3	096176-01-000	EÁ	Mattress - Innerspring - 32" x 74"
	088273-41-000	YD	Bedspread Fabric (AE1, AE2)
	088273-40-000	YD	Bedspread Fabric (AE3)

Floor Plan	A-07 - A-08
Accessories Group	A-09 - A-11
Bath Group	A-12 - A-13
Bedroom Group	A-14 - A-18
Chassis Group	A-19 - B-06
Curtain, Cushion & Pad Group	B-07 · B-18
Dinette Group	B-19 - B-21
Driver's Compartment Group	B-22 - C-02
Electrical Group	C-03 - C-06
Exterior Body Group	C-07 - C-15
Galley Group	C-16 - C-19
Heating & Air Conditioning Group	C-20 - C-21
Interior Finish Group	C-22 - C-23
Labels Group	C-24 - D-08
LP Group	D-09
Lounge Group	D-10 - D-12
Sealaints & Fasteners Group	D-13 - D-14
Water & Sewage Group	D-15 - D-17
Window, Vent & Exterior Licor Group	D-18 - E-15

DINETTE GROUP



SOFA DINETTE & OVERHEAD CABINETRY

Key	Part Number	U/M	Description
i	M81550-35-AE1	ΕÀ	Cabinet Asm Dinette Overhead - w/u Doors - w/Sola
1	M81550-36-AE1	EA	Cabinet Asm Dinette Overhead - w/o Doors - w/Dinette
2	M88304-16-X23	EA	Door Asm Dinette Overhead - w/o Hardware
3	061325-03-W30	EΑ	End Cap Asm. (Overhead)
4	081298-01-X11	EA	Table Asm.
5	009040-03-000	EΑ	Raised Table Base
6	009040-06-000	EA	Pedestal Leg
7	041194-01-000	EA	Base - Table Leg
•	052046-01-000	EA	Clip - Pedestal Leg

DINETTE GROUP (CONTINUED)

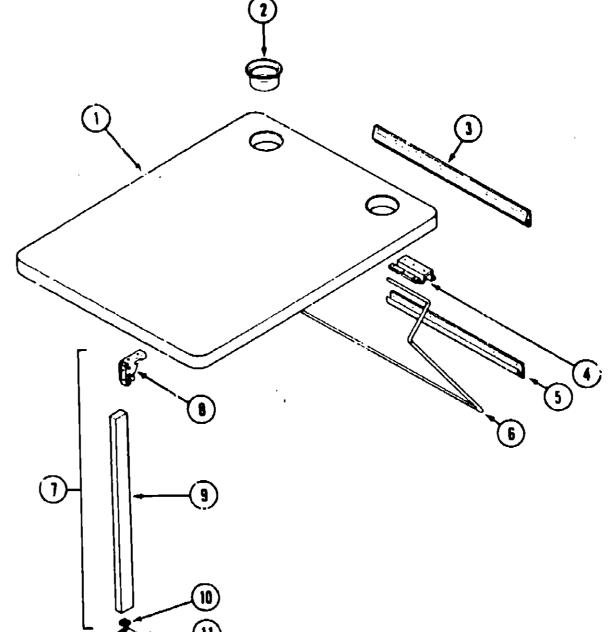


TABLE OF CONTENTS

1990 ITASCA

INTRODUCTION	A-01 - A-02
ABBREVIATIONS	A-03
ALPHABETICAL/GROUP REFERENCE	A-04 - A-06
ICM27RQ	A-07 - E-15
IKM40RQ	E-17 - 1-24

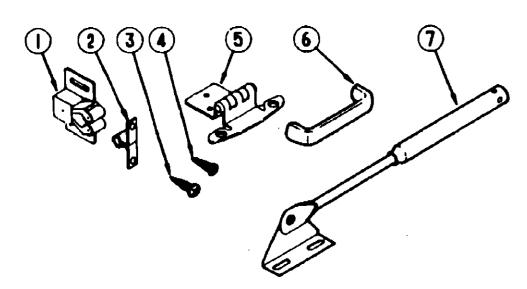
1990 ICM27RQ INDEX

-	
Floor Plan	A-07 - A-08
Accessories Group	A-09 - A-11
Bath Group	A-12 - A-13
Bedroom Ciroup	A-14 - A-18
Chassis Group	A-19 - B-06
Curtain, Cushion & Pad Group	B-07 - B-18
Dinette Group	8-19 - E-21
Driver's Compartment Group	D-22 · C-02
Electrical Group	C-03 - C-06
Exterior Body Group	C-07 - C-15
Galley Group	C-16 - C-19
Heating & Air Conditioning Group	C-20 - C-21
Interior Finish Group	C-22 - C-23
Labels Group	C-24 - D-08
LP Group	D-09
Lounge Group	D-10 · D-12
	D-13 - D-14
Sealants & Fasteners Group	D-15 · D-17
Water & Sawage Group	
Window, Vent & Exterior Door Group	D-18 - E-15

DINETTE TABLE

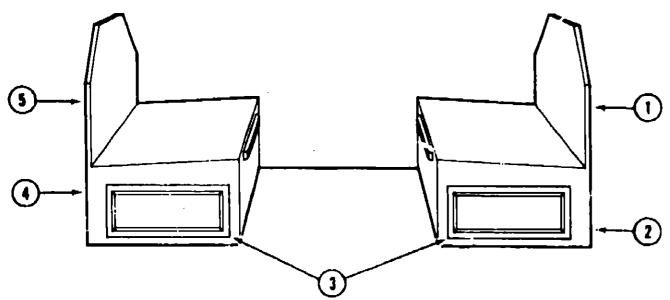
Key	Part Number	U/M	Description
1	M02115-09-AA8	EA	Table Top - Dinette (AE1, AE2)
Í	M02115-09-AA9	EA	Table Top - Dinette (AE3)
·	004354-01-000	EA	Bumper - 1/8" x 1/2" - Brown
	076325-13-000	EA	Molding - Edge Biand
2		EA	Cup Holder - Beign
3		EA	
4	088410-01-000	EA	
5	024281-07-000	EA	Bracket - Lower Wall Mount - 22.12" - Beige
6	024775-05-000	EA	Rod - Table Lift - 6" x 23.5" - Beige
7	092708-01-Y15	EA	Leg Asm Table
Å	C93550-01-000	EA	
9		EA	
10		ĒĀ	
		EA	
11	000G11-10-12R	EA	and the part of the
	000011-10-12H	EA	Sciau - in . in was it it mode

DINETTE GROUP (CONTINUED)



CABINET HARDWARE (DOORS & CABINETS)

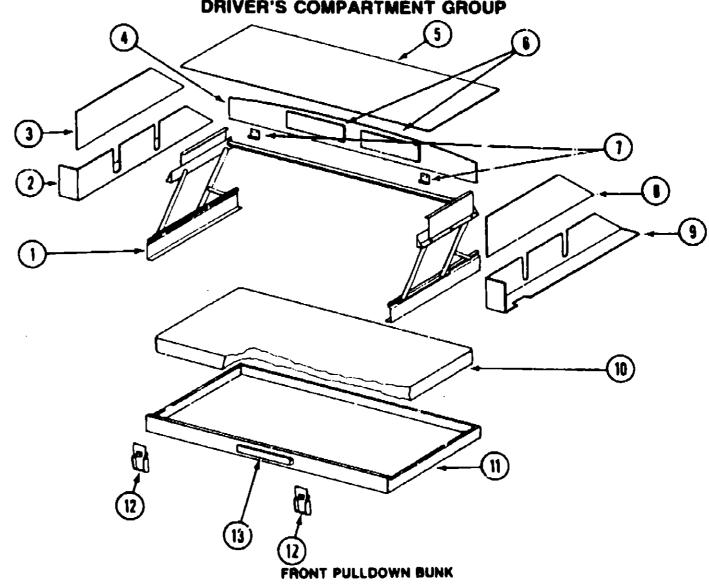
Key	Part Number	U/M	Description
1	093586-03-000	EA	Roller Catch (Doors)
ż	093586-04-000	EΑ	Steel Strike (Doors)
3	000G98-06-10G	EA	Screw - #6 - 18 x .625" POH - Antique Brass - Hinge to Door
	000G13-06-10G	EA	Screw - #6 - 20 x .625" PFH - Antique Brass - Hinge to Cabine
	059777-02-000		Hinge - Burnished Brass
6	088264-01-000		Pull Handle
7	074493-02-000	EA	Door Support



DINETTE CABINETRY

Key	Part Number		Description
1	M04064-01-AB1	EΑ	Cabinet Asm Seat Back - Right - w/o Pad
2	M04085-01-AB1		Cabinet Asm Seat Base - Right - w/o Doo
3	M88304-21-X08	EA	Door Asm Dinette Seat - w/o Hardware
4	M04065-02-AB1	ĒΑ	Cabinet Asm Seat Base - Left - w/o Door
	M04064-02-AB1	EΑ	Cabinet Asm Seat Back - Left - w/o Pad

DRIVER'S COMPARTMENT GROUP



1990 ITASCA **TABLE OF CONTENTS**

INTRODUCTION A-01 · A-02
ABBREVIATIONS A-03
ALPHABETICAL/GROUP REFERENCE A-04 · A-06
ICM27RO A-07 · E-15
E-17 · I-22

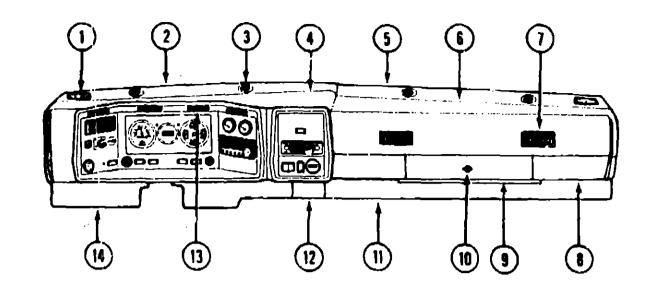
1990 ICM27RQ INDEX

Floor Plan	A-07 - 1-08
Accessories Group	A-09 - A-11
Bath Group	A-12 - A-13
Bedroom Group	A-14 - A-18
Chassis Group	A-19 - B-06
Curtain, Cushion & Pad Group	B-07 - B-18
Dinette Group	B-19 - B-21
Driver's Compartment Group	B-22 - C-02
Electrical Group	C-03 - C-06
Exterior Body Group	C-07 - C-15
Galley Group	C-16 - C-19
Heating & Air Conditioning Group	C-20 - C-21
Interior Finish Group	C-22 - C-23
Labels Group	C-24 - D-03
LP Group	D-09
Lounge Group	D-10 - D-12
Sealants & Fasteners Group	D-13 - D-14
Water & Sewage Group	D-15 - D-17
Window, Vent & Exterior Door Group	D-18 - E-15

Көу	Part Number	U/M	
i	076760-02-000	EA	Hardware Asm Overhead Bunk
. 2	090077-02-Y15	EA	Pad Asm Lower End Cap - Driver Side
3	090076-02-X14	EA	Pad Asm Upper - End Cap - Driver Side
4	M90075-01-AE1	EA	Cabinet Asm Front Face - Overhead w/Doors
5	090079-01-X14	EA	Cabinet Asm Lower Base - Overhead
6	M88304-03-X78	EA	Door Asm w/o Hardware
	000G13-06-10G	EA	Screw - 6 - 20 x 5/8" - PFH - Antique Brass
	059777-02-000	EΑ	Hinge - Antique Grass
	088264-01-000	ĒΑ	Pull Handle
	000G68-06-10G	EA	Screw - 6 - 18 x 5/8" POH - Antique Brass
	074493-02-000	EA	Support - Sprung Door
	093586-03-000	EA	Catch - Roller Spring
	093588-04-000	EA	Strike - Spring Steel
7	042541-05-000	EΑ	
8	0 20076- 01-X14	EΑ	Pad Asm, - Upper End Cap - Passenger Side
9	090077-01-Y15	ΕA	Pad Asm Lower - End Cap - Passenger Side
10	079145-08-000	EA	
	M79145-06-000	EA	Cover Asm Bunk - 30" x 78"
	102695-11-000	YD	
11	081717-03-Y15	EA	Bed Asm. • Front Bunk
12	042541-04-000	EΑ	
13	094658-01-Y12	EΑ	Handle - Front Bunk - Oak
	009767-12-000	FT	Welting · Beige
	009778-07-000	FT	U Channel - 1"
	n13604-03-000	EΑ	Angle Bracket - 2.5" - Bolge
	943-02-000	EA	
	029130-01-000	EA	Socket - Snap Fastener - 7 x 5/8"

DRIVER'S COMPARTMENT GROUP (CONTINUED)

DRIVER'S COMPARTMENT GROUP (CONTINUED)

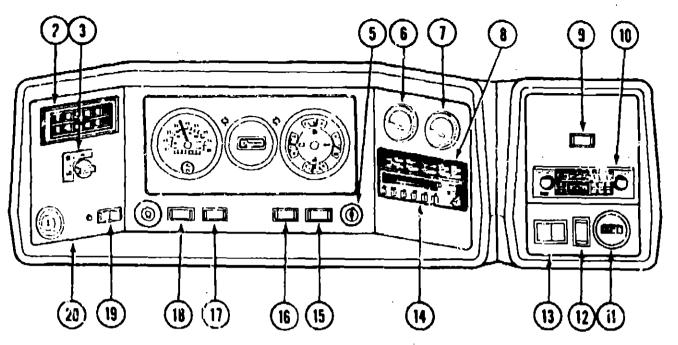


DASH PANEL COMPONENTS

NUY	PAR MUNICAL	U/ JM	Description
1	073741-04-000	EA	Speaker Grille - 4" x 6" Oval - Audiovox 136 - 1157
2	078582-02-000	EA	Pad Asm Dash - Front Driver - w/o Defroster Vent
3	024990-01-000	EA	Defroster Outlet - w/Swivel - 2" Tan
4	079068-01-000	EA	Pad Asm Dash - Instrument - Panel - Driver Side
5	078581-02-000	EA	Pad Asm Dash - Front Passenger - w/o Defroster Vent
6	079089-01-000	EA	Pad Asm Dash - Instrument Panel - Passenger Side
7	039044-01-000	EA	Louver Asm Air Conditioner - Adjustable Vent
8	023834-01-000	EA	Knee Kick
9	022219-01-000	EA	Glove Compartment Door
10		EA	Twist Lock - Glove Compartment
	023892-01-000	EA	Glove Compartment Box - Black Fiborboard
	024598-01-000	EA	Glove Comparatment Hinge
11	077367-01-000	EA	Instrument Panel Cover - Lower Right - Black
12	077369-01-000	EA	Access Panel - Lower Instrument Panel - Black
13	081424-01-900	EΑ	Light - 12 Volt - Rectangular
14		EA	Instument Panel Cover - Lower Left - Black
14	077368-03-000	EA	Instrument Panel Cover - Lower Left - Black (w/Searchlight)

DELUXE STEERING WHEEL (OPTION 38P - CHEVROLET)

Key	Part Number 080752-15-000 080752-17-000 080752-08-000	EA EA	Description Steering Wheel - 4 Spoke Steering Wheel - w/2 Horn Button Adapter Hub
	060752-08-000	EA	Screw - Steering Wheel



1990 ITASCA TABLE OF CONTENTS

INTRODUCTION A-01 - A-02
ABBREVIATIONS A-03
ALPHABETICAUGROUP REFERENCE A-04 - A-08
ICM27RQ A-07 - E-15
IKM40RQ E-17 - I-22

INSTRUMENT CLUSTER

Key	Part Number	U/M	Description
2	039044-01-000	EΑ	Vent/Air Conditioner Register
3	087202-02-000	EA	
	090977-01-900	EΑ	Knob - Rear Auto Heater Switch - Rotary
5	089294-01-000	EA	Cigarette Lighter
6	024459-04-(100	EA	Baltury Condition Meter
7	024460-04-000	EA	Vacuum/Fuel Economy Gauge
8	094381-01-7-11	EA	Dash Louver/Control Panel Trim
9	093381-01-000	EA	Radio Power Source Switch
10	097459-01-000 ;	EA	Radio - Audio Entertainment System
11	031035-01-000	EA	Auxillary Electric Generator Hourmeter
12	024976-01-000	EA	Auxiliary Electric Generator Start/Stop Switch
13	076006-25-000	EA	Bezol Entertainment Center (w/o Generator)
13	076006-26-000	EA	Bazel - Entertainment Center (w/Generator)
14	094831-01-732	EA	Heater/Air Conditioner Controls
15	024481-01-000	EA	Battery Mode Switch
16	024462-01-000	EA	Battery Condition Switch
17	087266-01-000	EA	Rear Wiper Switch
18	089306-01-000	EA	Switch - Auxiliary Defroster Fans
19	065963-04-000	EA	Auxillary Battery Disconnect Switch
20	086296-15-000	EA	Bazel - İnstrument Panel
	088745-01-000	EA	Instrument Cluster - Electronia

•	
loor Plan	A-C7 - A-08
Iccessories Group	A 09 - A-11
Seth Group	1-12 - A-13
Bedroom Group	A-14 - A-18
Chausis Group	A-19 - B-06
Curtain, Cushion & Pad Group	B-07 - B-18
	B-19 - B-21
Driver's Compartment Group	B-22 - C-02
Electrical Group	C-03 - C-08
Exterior Body Group	C-07 - C-15
Salley Group	C-16 - C-19
Heating & Air Conditioning Group	C-20 - C-21
nterior Finish Group	C-22 - C-23
Labels Group	C-24 - 7-0*
LP Group	D-09
Lounge Group	D-10 - D-12
Sealants & Fasteners Group	D-13 - D-14
Water & Sewage Group	D-15 - D-17
Window, Vent & Exterior Door Group	U-10 - E-15
	_ , ,_

DRIVER'S COMPARTMENT GROUP (CONTINUED)

35 061400-15-000

36 086260-02-000

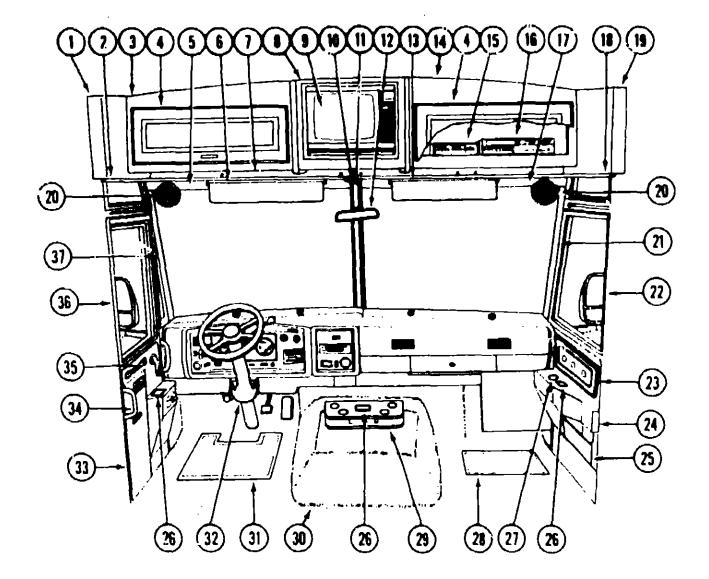
37 079205-04-000

C-i

EA Assist Strap - Driver Door - Black

EA Windshield Trim - Driver - Beige - Inner

EA Mirror Asm. - w/Convex - Left



DRIVER'S COMPARTMENT COMPONENTS

Ty .	Part Number	U/M	Description	1 99 0 ITA S CA	
ì	090383-02-Y15	EA	Pad Asm End Cap - Driver - w/o Bunk	TABLE OF CONTENT	' R
2	099223-02-AB1	EA	Track - Front Wraperound Curtain - Driver Side	INDEE OF CONTENT	•
3	M89985-01-AE1	EA	Cabinet Asm Front Overhead - Driver Side - w/o ritank		
4	1486304-30-X78	FA	Door Asm Front Overheed - Driver & Passenger Side - w/o Hardware	INTRODUCTION	4.04 4.00
	000G13-06-10G	ΕA	Screw - 6 - 20 x .625" PFH - Antique Brass	ABBREVIATIONS	A-01 - A-02
	000G68-06-10G	EA	Screw - 6 - 20 x .625" POH - Arrique Brass		A-03
	059777-02-000	EA	Hinge - Antique - Light Brass	ALPHABETICAL/GROUP REFERENCE	_
	068264-01-000	ĒĀ	Pull Handle	ICM27RQ	A-07 - E-15
	093586-03-000	ĒĀ	Catch - Roller - Spring	IKM40RQ	E-17 · 1-22
	093586-04-000	ĒĀ	Strike - Spring Steel		
	074493-02-000	ĒĀ	Support - Sprung - Door		
E	078579-02-000	EA	Windshield Trim - Upper Driver Side - Light Oak - Inner		
6		_	• • • • • • • • • • • • • • • • • • • •		
0	082286-05-X14	EA	Survisor Asm Driver Side		
	007211-01-000	EA	Hinge - Sunvisor		
_	074012-01-000	EA	Clip - Sunvisor - Square Pinch On		
7	009987-01-Y15	EA	Pad Asm Trim - Header - Upper		
_	078811-04-Y15	EA	Pad Asm Trim - Header - Lower		
	096975-01-AE1	EA	Cabinet Asm Center Front Overhead (For TV Installation)		
8	M96975-01-AB1	EA	Cabinet Asm Center Front Overhead (Not For TV Installation)		
	M68304-E2-AB6	EA	Door Asm Center Front Overhead - w/o Hardware		
9	098447-03-000	EΑ	TV - 13" Color - Remote - Magnavax RR1337W (USA)		
9	096447-04-000	EΑ	Color TV - 13" Color - Remote - Magnavox RR1330W (CSA)		
	096447-03-700	EA	TV Remote (For Magnavox RR1337W, R1330W)		
	099717-01-700	EA	Tiedown - TV - Rear		
	099717-01-000	EA	Tiedown - TV - Front		
	085774-01-000	FT	Velcro - 1" Wida - Loop		
	085774-02-00C	FT	Velcro - 1" Wide - Hook		
10	006200-01-000	EA	Light - 12 Volt - Surface Mount		
-	066260-01-700	EΑ	Bulb - 12 Volt - 6 Watt		
11	079765-02-000	ĒA	Windshield Trim - Center - Light Oak - Inner	4000 10110000 11100	11.4
12		EA	Mirror - Inside Rear View	1990 ICM27RQ INDE	X
13		EA	Sunvisor Asm Passenger Side - w/Mirror		
	083153-01-000	ĒĀ	Mirror - Sunvisor - 3 1/2" x 7"	Floor Plan	A-07 · A-08
	085709-01-000	ĒĀ	Clip Asm Sunvisor - Black	_	-
14		EA	Cabinet Asm Front Overhead - Passenger Side - w/o Bunk	Accessories Group	A-09 - A-11
15		EA	Control Center - Switch - (Magnadyne VCS6)	Bath Group	A-12 - A-13
16		ĒĀ	VCR - VHS - Magnavox VR9912	Bedroom Group	A-14 - A-18
	098446-03-700	ĒĀ	VCR Remote	Chassis Group	A-19 - B-06
	099048-01-000		Invertor - 100W	Curtain, Cushion & Pad Group	B-07 - B-19
	078579-01-000	EA	Windshield Trim - Upper Passenger Side - Light Oak - Inner	Dinette Group	B-19 - B-21
		EA		Driver's Compartment Group	B-27 - C-02
	099223-01-AB1	EA	Track - Front Wraparound Curtain - Passenger Side	Electrical Group	C-03 · C-06
19		EA	Pad Asm End Cap - Passenger Side - w/o Bunk	Exterior Body Group	C-07 - C-15
20		EA	Defroster Fan - 6" Dia 2 Speed	Galley Group	C-16 · C-19
21	079206-03-000	EA	Windshield Trim - Passenger Side - Beige - Inner	Heating & Air Conditioning Group	C-20 - C-21
22		EA	Mirror Asm w/Convex - Passenger Side	Interior Finish Group	C-22 · C-23
23		EA	Pad Asm Passe yer Sidewall - 3 Button	Labels Group	C-24 - D-06
24		EA		LP Group	D-09
25		EA	Pad Asm Map Pocket - Passenger Sidewall	Lounge Group	D-10 - D-12
26		EA	Ash Tray - Chrome	Sealants & Fasteners Group	D-13 - C-14
27		EA	·	Water & Sewage Group	D-15 D-17
26		EA		Window, Vent & Exterior Door Group	
29		EA	· · · · · · · · · · · · · · · · · · ·		
30	097552-01-000	EA	Motor Cover - w/o Carpet		
	075564-01-000	EA	Mounting Bracket - Motor Cover		
	039623-01-000	FT			
31	081201-02-000		Floormat - Driver Side - Winnebago		
	078245-01-000	EA	_ <u> </u>		
33	. 		Panel - Driver Door - Plastic		
_	063886-07-000	EA			
_	001400 15 000	= = :			

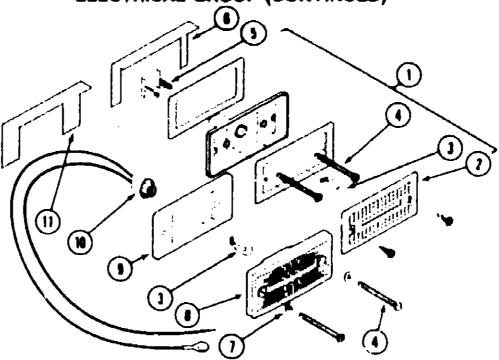
ELECTRICAL GROUP

Key	Port Number	U/A:	Description
•	008218-01-000	E٠	Buib - #1141 - Dome Light
	067479-01-000	EA	Bulb - #1076 - Wall Lamps & Table Lamps
	091937-03-000	EA	Bulb - Flourescent Light - Recessed
	078424-02-700		Bulb - Flourescent Light - Galley
	081633-01-700	EA	Bulb - Makeuri Light
	088280-01-700		Bulb - Surface Mount Light (Cwb)
	066737-01-710		Bulb - Microwave Oven
	092696-01-709		Bulb - Range Hood
	084880-01-706	EA	. -
	037935-01-000	EA	
	036196-01-000	EA	
	008215-01-000	ĒĀ	-
	051057-01-705	ĒĀ	_
	087694-01-700	EA	· · · · · · · · · · · · · · · · · · ·
			MITERIOS I MILITO A MIN BO

INTERIOR LIGHTS & BULBS

Key	Part Number	U/M	Description
	03 3508-02-00 0	EA	Light - Dome - Ivory - Single (USA)
	033508-03-000	EA	Light - Dome - Ivory - Single (CSA)
	033509-02-000	EΑ	Light - Dome - Ivory - Double (USA)
•	033509-03-000	EA	Light - Dome - Ivory - Double (CSA)
	033 506-02-70 0	EA	Lens - Dome Light
	008216-01-000	EA	Bulb - 12 Volt - #1141 (Used For All Above)
	065202-03-000	EA	Wall Lamp - Bright Brass (USA)
	065202-03-000	EA	Wall Lamp - Brass/Cream (USA)
		ĒĀ	Lamp Shade - Wall Lamp - Parchment
	065201-06-000		
	082686-04-000	EA	Table Lamp - Brass w/Wood (USA)
	082686-05-000	ΕA	Table Lamp - Brass w/Wood (CSA)
	082696-06-000	ΕA	Shade - Table Lamp
	067 479-01-000	EA	Bulb - 12 Volt - #1075 - Wall Lamps & Table Lamps
	091937-04-000	EA	Flourescent Light - 12 Volt - Recessed (Ceiling)
	09 1937-02- 00 0	Ē٨	Lens - Recessed - Flourescent Light
	09 1937-03 -00 0	EA	Bulb - Recessed - Flourescent Light
	07 8 424-02 -00 0	EΑ	Flourescent Light - 18" - Almond (Galley)
	07 64 24-02-701	EΑ	Lens - Flourescent Light - 18" - Almond
	078424-02-700	EA	Bulb - Flourescent Light - 18" - Almond
	082169-01-000	EA	Makeup Light - 3 Bulb
	081633-01-700	EΑ	Bulb - Makeup Light
	006280-01-000	ΞA	Surface Mount Light - 12 Volt - Jensen 1236 (Cab)
	386280 -01-700	EA	Bulb - Surface Mount Light
	061424-01-000	ĒΑ	Rectangular Light - Aisle & Instrument Panel
	092696-0 1-709	EA	Bulb - Range Hood
	084880-01-706	EA	Bulb - Refrigerator
	088737-01-710	ĒΑ	Bulb - Microwave Oven
		_	FUSES & CIRCUIT BREAKERS
Key	Part Number	U/M	Description
,	008235-01-000	EA	· · · · · · · · · · · · · · · · · · ·
	062901-02-000	EA	Fuse - Automotive - 5 Amp.
	062901-05-000	ĒΑ	Fuse - Automotive - 15 Amp.
	062901-07-000	E۸	
	023205-01-000	EA	
	063209-02-000	EA	
	083209-03-000	EA	
	083209-06-000	ĒĀ	
	083209-07-000	EA	
	093654-01-000	EA	•
	093654-02-000	EA EA	
	093655-01-000	EA	· · · · · · · · · · · · · · · · · · ·
	093655-02-000		
	093655-03-000	EA	· ·
	097811-01-000	EA	
	092786-01-000	EA	
	092786-02-000	EA	Buss Bar - 3 Circuit

ELECTRICAL GROUP (CONTINUED)



1990 ITASCA TABLE OF CONTENTS

INTRODUCTION	A-01 - A-02
ABBREVIATIONS	A-03
ALPHABETICAL/GROUP REFERENCE	A-04 - A-06
ICM27RQ	A-07 - E-15
IKM40PO	F.17 . 1.22

EXTERIOR LIGHTS & BULBS

Key	Part Number	LL/M	Description
1	081250-01-000	EA	
1	081250-02-000	EA	
2	G81250-01-700	ĒĀ	Lens - Clearance Light - Amber
2	081250-02-700	EA	Lens - Clearance Light - Red
3	036196-01-000	EA	
4	000G39-06-24B	EA	Screw
5	079378-01-000	EA	Terminal
6	081437-01-000	EA	Bracket
7	102540-01-000	ĒΑ	
8	102520-02-000	EΑ	Light Asm. (Red)
8	102520-01-000	EΑ	Light Asm. (Amber)
9	102541-01-000	EA	•
10	075458-03-000	EΑ	Socket
11	102582-01-000	EA	Bracket
	075459-04-000	EA	Lamp Asm Tail/Brake - Red
	075459-05-000	EA	Lamp Asm Turn - Amber
	075459-06-000	EA	Lamp Asm Backup/Reflector - Clear/Red
	037935-01-000	ĒΑ	Bulb - 12 Volt - #1157 - Used For Tail Lamp Asm.
	076795-01-000	EA	Light Asm License Plate
	036196-01-000	EA	Bulb - 12 Volt - #184 - Used For Clearance & License Plate
	042405-03-000	EA	Base - Side Marker Light - w/Butb (BGE 1985)
	042405-02-000	EΑ	Lens - Side Marker Light - Amber
	042405-01-000	EA	Lens - Side Marker Light - Red
	097917-01-02A	EA	Porch Light - Recessed - Beige
	097917-01-700	EΑ	Lens - Porch Light - Recessed
	008215-01-000	EΑ	Bulb - 12 Volt - #1003 - Porch Light
	051057-02-000	EΑ	· · · · · · · · · · · · · · · · · · ·
	051057-01-705	EA	Bulb - Spotlight (Option 63E)
	084901-01-000	EA	Lamp Asm Park/Turn
	049185-01-000	EΑ	Headlight Capsule Asm Driver - High/Low Beam
	049186-01-000	EA	Headlight Capsule Asm Passenger - High/Low Beam
	049187-01-000	EA	Headlight Capsule Asm Driver - High Beam
	(149188-01-000	ΕA	
	049359-01-000	EA	
	062207-01-000	EA	
	090202-01-000	EA	
	090202-02-000	EA	•
	198747-02-000	EA	
	090024-01-01A	EA	
	020024-02-01A	ΞĄ	
	096024-01-700	EA	
	006216-01-000	EA	Bulb - 12 Volt - Dome Light

C-3

1990 ICM27RQ INDEX

Floor Plan	A-07 · A-08
Accessories Group	A-09 - A-11
Sath Group	A-12 - A-13
Bedroom Group	A-14 - A-18
Chassis Group	A-19 - B-06
Curtain, Cushion & Pad Group	B-07 - B-18
Dinette Group	B-19 - B-21
Driver's Compartment Group	B-22 - C-02
Electrical Group	C-03 - C-06
Exterior Body Group	C-07 - C-15
Galley Group	C-16 - C-19
Heating & Air Conditioning Group	C-20 - C-21
merior Finish Group	C-22 - C-23
Labels Group	C-24 - D-06
LP Group	D-09
Lounge Group	D-10 - D-12
Sealants & Fasteners Group	D-13 - C-14
Water & Sewage Group	D-15 - D-17
Window, Vent & Exterior Door Group	D-18 - E-15

ELECTRICAL GROUP (CONTINUED)

ELECTRICAL COMPONENTS

			R
Key	Part Number	EA	Box - Electrical - 3.94" x 3.13" x 1.81" - Plastic (USA)
	00 6266 -02-000 021910-01-000	EA	Box - Electrical - 3.75" x 3.5" x 1.75" - Plastic (CSA)
	008289-01-000	EA	Box - Electrical - 4" x 4" - 1/2 x 3/4 - Steel (USA)
	008289-02-000	ĒĀ	Box - Electrical - 4" x 4" - 1/2 x 3/4 - Steel (CSA)
	058049-01-000	ĒÀ	Box - Electrical - 2" x 3" x 2.25" - Steel
	000751-01-000	FT	Cable - Battery - 1/0 AWG Stranded
	010495-01-000	ΕA	Clamp - Cable - 9/16"
	010497-01-000	EA	Clamp - Closed - 5/8" ID
	010499-01-000	EA	Clamp - Closed - 3/8" ID
	041953-01-000	FT	Conduit - Convolute Stil - 50" ID
	041953-02-000	FT	Conduit - Convolute Slit625" ID
	041953-03-000	FT	Conduit - Convolute Strt - 1" ID
	041953-05-000	FT	Conduit - Convolute Solid625" ID
	041953-06-000	FT	Conduit - Convolute Slit375" ID
	041953-07-000	FT	Conduit - Convolute Sit250" ID
	041953-09-000	FT	Conduit - Convolute Slit50" ID
	041953 -19-600	FT	Conduit - Convolute Sir75" ID
	>1953-11-000	FT	Conduit - Convolute Strt - 1.083" ID
	008353-01-000	EA	Connector - 3/8" - Cable Clamping
	008355-01-000	EA	Connector - 3/4" - Cable Clamping
	008356-01-000	EA	Connector - 3/8" - Plastic Connector - Wire Nut - Red
	008311-01-000	EA EA	Connector - Wire Nut - Blue
	008312-01-000	EA	
	008313-01-000	EA	
	008314-01-000 058028-01-000	EA	
	088475-01-000	EA	<u> </u>
	082740-01-000	ĒĀ	
	009052-01-000	EA	·
	000054-01-000	EA	
	008294-01-000	EA	Cover - Electrical Box - Flat Blank - 4" x 4" - Steel (USA)
	008294-02-000	EA	Cover - Electrical Box - Flat Blank - 4" x 4" - Steel (CSA)
	069238-01-000	EA	
	076319-09-000	EA	Cover - Receptacle - Brown
	084077-02-000	EA	
	091927- 01- 00 0	EA	
	084077-03-000	EA	<u>_</u> <u>_</u>
	090964-01-000	EA	Cover - Exterior Receptacle
	092633-02-02A	EA	Cover - A/C - Plate - Off White - w/o A/C
	092633-01-02A	EA	
	074697-01-000	EA	
	058781-01-000	EA EA	
	078490-01-000	EA	
	097734-01-02A 100341-01-000	EA	_ ·
	064399-01-000	EA	_ :
	097745-02-000	EA	
	062037-01-000	EA	
	062037-02-000	EA	
	0£2037-03-000	EA	Housing - Automotive Fuse - Black
	062037-05-00 0	EA	
	062037-06-000	EA	
	066074-01-000	E/	
	066474-02-000	E/	
	088474-03-000	EA	
	088474-06-000	5/	
	088474-08-000	E/	
	088474-09-000	E/ E/	
	068474-10-000	E1	T Housing Toucker TE F Valleti

ELECTRICAL GROUP (CONTINUED)

ELECTRICAL COMPONENTS (CONTINUED)

Key	Part Number	UM	Description
	006473-01-000	EA	Housing - Pin - 1 Position
	088473-02-000	ΕĄ	Housing - Pin - 15 Position
	088473-03-000	EA	Housing - Pin - 9 Position
	006473-06-000	ΕA	Housing - Pin - 6 Position
	088473-08-000	EA	Housing - Pin - 4 Position
	088473-09-000	ΕÀ	Housing - Pin - 3 Position
	086473-10-000	EA	Housing · Pin · 2 Position
	063910-01-000	EA	Housing - Relay - 3 Position
	101571-01-000	ΕA	Housing - Male - 2 Position
	096351-01-01A	ĒΑ	Plate - Switch - 1 Gang
	096351-02-01A	EA	Plate - Switch - 2 Gang
	090351-03-01A	EA	Plate - Switch - 3 Gang
	096351-04-01A	EA	Plate - Switch - Generator (Bedroom)
	024924-02-000	EA	Receptacle - Power Cord
	058707-01-000	EA	Receptacle - Single - Brown - T & B
	058708-01-000	EA	Receptacle - Duplex - Brown - T & B
	058708-02-000	EA	Receptacle - Duplex - Ivory - T & B
	084076-02-000	EA	Receptacle - Duplex - Brown - GFI
	090961-01-000	EA	Receptacle - Duplex - Exterior
	007940-01-000	EA	Receptacle - Silde - 16/12 AW3
	000015-02-000	EA	Receptacle - Flag185 - 16/14 Gauge
	066273-01-000	EA	, ,
	063912-02-000	EA	
	077000-01-000	EA	
	088476-01-000	EA	
	088476-02-000	EA	
	090971-01-000	EA	
	024976-01-000	EA	
	041250-11-000	EA	
	079363-01-300	EA	~
	079363-01-700	EA	_
	079364-01-000	, EA	
	079364-02-00-5	EA	
	100312-01-000	EA	
	007942-01-000	EA	
	007943-01-000	EA	
	007949-01-000	EA	
	008326-01-000 008328-01-000	EA EA	Terminal - Hing - 10/14 - 3/6 3/66 Terminal - Ring - 12/10 Wire
		EA	
	006329-01-000 006331-01-000	EA	
		EA	
	008332-01-000 008348-01-000	. EA	
	035416-04-000	EA	
	047443-01-000	EA	
	047443-02-000	EA	
	0-7443-03-000	EA	
	062036-01-000	EA	•
	082036-02-000	EA	
	008026-01-000	ĒĀ	
	008027-01-000	EA	
	008343-01-000	EA	
	0000 K-07 000		
			MISCELLANEOUS ELECTRICAL COMPONENTS
Ke	y Part Number	U/I	M Description
	008188-01-000	E/	· · · · · · · · · · · · · · · · · · ·
	083208-02-000		Control Center - 45 Amp BW6345A
	036420-02-000	E/	
	089294-01-000	E/	Lighter Asm Cigarette
	072852-01-000		A Smoke Detector - w/9 Volt Battery (USA)
	072652-02-000		A Smoke Detector - w/9 Volt Battery (CSA)
e.			• • •

1990 ITASCA TABLE OF CONTENTS

INTRODUCTION	A-01 - A-02
ABBREVIATIONS	A-03
ALPHABETICAL/GROUP REFERENCE	A-04 - A-06
ICM27RQ	A-07 - E-15
IKM40RQ	E-17 - 1-22

. <u>.</u> .	407 400
Floor Plan	A-07 - A-08
Accessories Group	A-09 - A-11
Bath Group	A-12 - A-13
Bedroom Group	A-14 - A-18
Chassis Group	A-19 - B-06
Curtain, Custion & Pad Group	B-07 - B-18
Dinette Group	B-19 - B-21
Driver's Compartment Group	B-22 - C-02
Electrical Group	C-03 - C-06
Exterior Body Group	C-07 - C-15
Galley Group	C-16 - C-19
Heating & Air Conditioning Group	C-20 - C-21
Interior Finish Group	C-22 - C-23
Labels Group	C-24 - D-08
I.P Group	D-09
Lounge Group	D-10 - D-12
Sealunts & Fasteners Group	D-13 - D-14
Water & Sewage Group	D-15 - D-17
Window, Vent & Exterior Door Group	D-18 - E-15

EXTERIOR BODY PANELS & TPM

1990 IVASCA TABLE OF CONTENTS

INTRODUCTION
ABBREVIATIONS
ALPHABET 'CAL/GROUP REFERENCE A-04 - A-06 ICM27RQ A-07 - E-15 IKM40RQ E-17 - I-22

Description Rear Cap Panel (Flush Mount Clearance Lights) Rear Backwall Asm. (AE2) Rear Backwall Asm. Trim Rear Backwall (Driver or Passenger) Sidewall Asm. - Driver (AE2) Sidewall Asm. - Driver Roof Asm. Roof Cover - 130.3" Roof Trim - Front Cap Roof Cap - Primed Reveal Molding - Upper - Driver Reveal Molding - Upper - Passenger Reveal Molding - Center Reveal Molding - Lower - Driver Reveal Molding Cap - Upper or Lower Reveal Molding - Lower - Passenger Trim Post - Passenger Trim Post - Driver Nylon Hole Plug - 3/8"

Part Number

009731-01-000

301030-12-002

059576-11-000

075070-02-000

075070-04-000

009749-01-000

M98881-01-AE3

076578-07-000

078578-08-000

088425-01-000

058027-01-000

29 M98681-01-AE1

U/M Description

Feeture Strip

EA

EΑ

EΑ

EΑ

EA

EA

EΑ

End Cap Feeture Strip

Insert Feature Strip - 17'

Trim - Rear Wheelwell - Passenger

Trim - Rear Wheelwell - U Channel - Driver or Passenger

Trim - Rear Wheelwell - Driver

Sidewall Asm. - Passenger

Bumper End Cap - Driver

Tire Cover Asm.

FT Tire Cover Seal

Bumper End Cap - Passenger

Sidewall Asm. - Passenger (AE2)

1990 ICM27RQ INDEX

loor Plan	A-07 - A-08
ccessories Group	A-09 - A-11
•	A-12 - A-13
lath Group	A-14 - A-18
ledroom Group	••••
Chassis Group	A-19 - B-06
Curtain, Cushion & Pad Group	B-07 · B-18
Dinette Group	B-19 · B-21
Priver's Compartment Group	B-22 - C-02
lectrical Group	C-03 - C-06
xterior Body Group	C-07 · C-15
Salley Group	C-16 - C-19
Heating & Air Conditioning Group	C-20 - C-21
nterior Finish Group	C-22 - C-23
Labels Group	C-24 - D-08
LP Group	D-09
Lounge Group	D-10 - D-12
	D-13 - D-14
Sealants & Fasteners Group	
Water & Sewage Group	D-15 - D-17
Window, Vent & Exterior Door Group	D-18 - E-15

Part Number

088402-02-000

097707-01-AE1

097707-01-AE3

073502-26-000

M90082-01-AE1

M98882-01-AE3

097709-01-AB1

078600-22-000

078580-01-000 M02959-09-B32

077944-02-000

077944-01-000

076676-05-000

077945-02-000

077952-02-000

079225-03-000

079225-04-000

034141-02-000

M01115-27-Y70

090411-01-X70

090412-01-X70

088252-02-000

088252-03-000

090202-01-000

078577-09-000

078577-10-000

000922-02-000

078556-14-000

089909-01-000

19 090202-02-000

23 078556-13-000

24 691161-55-604

14 077945-01-000

10

11

13

EA

EA

Front End Asm. w/Hood Panel

Grille Asm. - Upper

Grille Asm. - Lower

Chrome Trim - 1" Plastic

Chrome Trim - 2" Plastic

Bumper End Cap - Driver

EA Trim - Front Wheelwell - Driver

Rocker Panel

ΕÀ

Headlight Bezel - Passenger

Bumper End Cap - Passenger

EA Trim - Front Wheelwell - Passenger

EA Trim - Front End Asm. - Driver or Passenger

Trim - Front Wheelwell - U Channel - Driver or Passenger

Headlight Bezel - Driver

DECALS, PLM STRIPE & PAINT (8) (8) (9) (10) (11) (11) (12) (12) (13) (14) (15) (16) (17) (17) (18) (19) (19) (19) (10)

			•
Key	Part Number	U/M	Description Communication Pulled H0283
1	090984-02-000	EΑ	Decal - Driver Side - Upper - Gray (Paint - DuPont H9283)
2	090985-12-000	EA	18543/B8734) (AE1, AE2))
2	090985-14-000	EΑ	Decal - Driver Side - Lower - Brown/Blue (Paint - DuPont N8325/K8147) (AE3)
3	065217-N3-000	FT	Film Strine - Burgundy/Blue Green (Paint - DuPont L8543/88734) (AE1, AE2)
3	065217-N4-000	FT	Film Stripe - Prown/Blue (Paint - DuPont N8325/K8147) (4E3)
4	078191-01-000	EA	Decal Logo · "Rasca"
5	090985-11-000	EA	Deiet DuDAN
5	090985-13-000	EA	Decal - Passenger Side - Lower - Brown/Blue (Paint - DuPont N8325/K8147) (AE3)
6	035218-N7-000	FT	Film Stripe - Burgundy/Blue Green (Paint - DuPont L8543/B8734)
6	065217-N8-000	FT	
7	073705-01-000	EA	Decal Logo - "Suncruiser"
8	089363-01-700	EA	Paint Kit. Aecean Poly - Gray (Paint - DuPont H9283)
9	058637-05-000	ĒΑ	Paint - Gray Acrylic Enamel - 16 Oz. Aerosol (Paint - DuPont 61537)
9		EA	Paint - Gray Acrylic Enamel6 Oz. Touch Up
10		FT	Film Stripe - Gray (Paint - DuPont H9283)
11		ĒΑ	Decal - Passenger Sida - Upper - Gray (Paint - DuPont H9283)
12		FT	

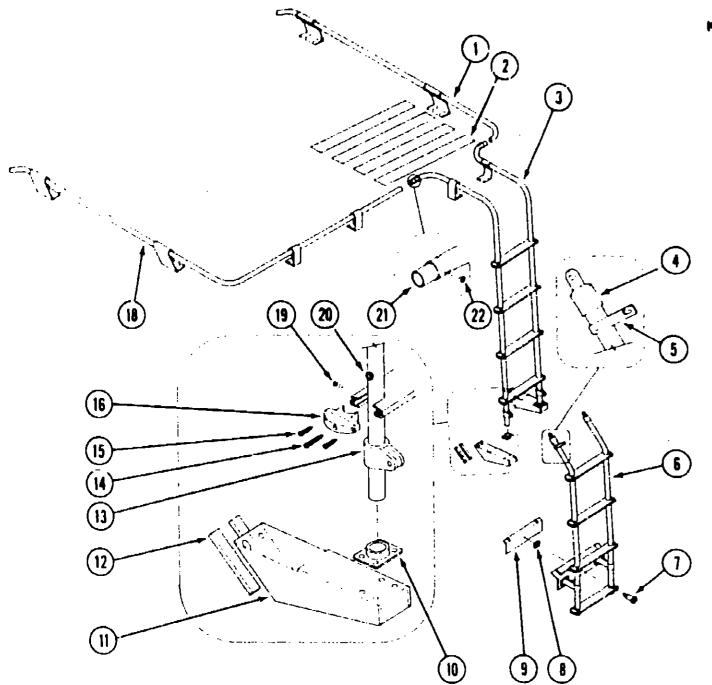
1990 ITASCA TABLE OF CONTENTS

INTRODUCTION	A-01 - A-02
ABBREVIATIONS	A-03
ALPHABETICAL/GROUP REFERENCE	A-04 - A-06
ICM27RQ	A-07 - E-15
IKM40RQ	E-17 · 1-22

Floor Plan	A-07 - A-08
Accessories Group	A-09 - A-11
Bath Group	A-12 - A-13
Bedroom Group	A-14 - A-18
Chassia Group	A-19 · B-06
Curtain, Cushion & Pad Group	B-07 - B-18
Dinette Group	B-19 - B-21
Driver's Compartment Group	B-22 · C-02
Electrical Group	C-03 · C-06
Exterior Body Group	C-07 - C-15
Galley Group	C-16 - C-19
Heating & Air Conditioning Group	C-20 - C-21
Interior Finish Group	C-22 - C-23
Labels Group	C-24 · D-06
LP Group	D-09
Lounge Group	D-10 - D-12
Sealants & Fasteners Group	D-13 - D-14
Water & Sewage Group	D-15 - D-17
Window, Vent & Exterior Door Group	D-18 - E-15

EXTERIOR BODY GROUP (CONTINUED)

RACK & LADOER COMPONENTS



Kev	Part Number	U/M	Description
1	081026-01-703	EA	Flack Asm Passenger Side
ż	038327-01-000	E.A	Tape - Anti-Slip - 2" x 60'
3	060999-02-103	EA	
4	081115-01-000	EA	
5	080873-01-000	EA	
6	080997-04-X14	EA	
7	081058-01-000	ĒĀ	<u>-</u> <u>-</u> .
é	061055-01-000	EA	
9	081107-01-000	EA	
_		ĒĀ	
10		ĒÀ	
11		EA	
	081627-02-000	ËA	
	081116-01-000		
14		EA	
15		EA	
16		EA	Sten Cap Black
18			Rack Asm Driver Side
19		EA	Sciew
20	061113-01-000		Bushing - Plastic Flange - White
21	083891-51-002	EA	-
22		EA	
	081114-01-000	EA	Cap Insert - Round - 1" Dia.

1990 ITASCA TABLE OF CONTENTS

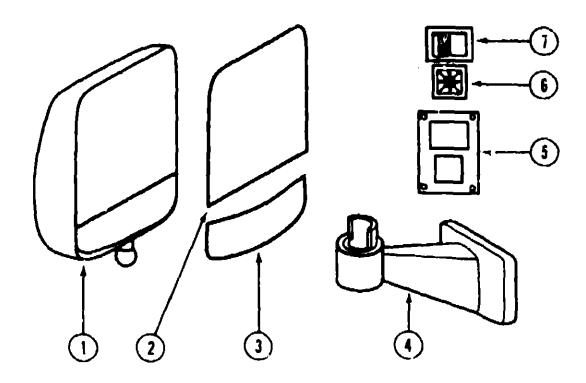
NTRODUCTION	A-01 - A-02
ABBREVIATIONS	A-03
ALPHABETICAL/GROUP REFERENCE	A-04 - A-06
ICM27RQ	A-07 - E-15
IKM40RQ	E-17 - 1-22

A-07 - A-08
A-09 - A-11
A-12 - A-13
A-14 - A-18
A-19 - B-06
B-07 - B-18
B-19 - B-21
B-22 · C-02
C-03 - C-06
C-07 - C-15
C-16 - C-19
C-20 - C-21
C-22 · C-23
C-24 - D-08
D-09
D-10 - D-12
D-13 - D-14
D-15 - D-17
D-18 - E-15

WINDSHIELD WIPER A DRIVE ASSEMBLY

	- <u>-</u>		
Key	Part Number	U/M	· ·
1	095964-01-000	EA	Blade - Wiper - 24"
2	000C26-04-10B	EA	Hex Bolt - Serrated Flange - 1/4" - 20 x 5/8" Zinc
3	063971-01-000	EA	Support Bracket - Motor Asm.
4	096380-01-000	EA	Motor Asm.
5	067192-01-000	EA	Connecting Link Asm.
6	096504-01-000	EA	Pivot Shaft Asm.
7	056000-02-000	EA	Washer Asm w/o Nozzles
8	096931-01-700	FT	Hose - Washer
9	067192-02-000	EA	Connecting Link Asm.
10	096505-02-000	EA	Pivot Shaft Asm.
11	077049-01-000	EA	Acorn Nut
12	096931-01-000	EA	Wiper Arm - 20"
	096931-01-701	EA	Nozzle Hardware Kit - Washer
	102362-01-702	EA	Wiper Control Module
			TEAR WINDOW WIPER/WASHER
Key	Part Number	U/M	Description
	056000-03-000	EA	Washer Asm.
	067249-01-000	. EA	Wiper Motor Asm.
	087337-01-000	EA	Wiper Motor Bracket
	0879 87-01-000	EA	Wiper Motor Cover - Light Oak
	067251-01-000	EA	
	067252-01-000	EA	
	087 266- 01 -0 00	EA	Switch - Rear Window Wiper

EXTERIOR BODY GROUP (CONTINUED)



1990 ITASCA TABLE OF CONTENTS

INTRODUCTION	A-01 - A.02
ABBREVIATIONS ALPHABETICAL/GHOUP REFERENCE	A-04 - A-04
ICM27RQ	A-07 - E-15
IKM40RQ	€·17 · 1·24

1990 ICM27RQ INDEX

FIOOT PIAN	A-07 - A-08
Accessories Group	A-09 - A-11
Bath Group	A-12 - A-13
Bedroom Group	A-14 - A-18
Chausis Group	A-19 B-06
Curtain, Cushior, & Pad Group	B-07 - B-18
Dinette Group	B-19 - B-21
Driver's Compartment Group	B-22 - C-02
Electrical Group	C-03 - C-06
Exterior Body Group	C-07 - C-15
Galley Group	C-16 - C-19
Heating & Air Conditioning Group	C-20 - C-21
Interior Finish Group	C-22 - C-23
Labels Group	C-24 - D-08
LP Group	D-09
Lounge Group	D-10 - D-12
	_
Sealants & Fasteners Group	D-13 - D-14
Water & Sewage Group	D-15 - D-17
Window, Vent & Exterior Door Group	D-18 - E-15

MIRRORS - NON-POWERED

Key	Part Number	U/N?	Description
1	086260-01-000	EΛ	
1	086260-02-000	ĒA	Mirror Asm Driver Side (Includes Glass)
2	086260-01-701	EA	Flat Glass - Passenger Side
2	086260-02-701	EA	Flat Glass - Driver Side
3	086260-01-700	EA	Convex Glass - Passenger Side
3	086260-02-700	EA	
4	086260-03-000		Arm Asm Passenger & Driver Side

POWER MIRRORS - ELECTRICALLY HEATED & CONTROLLED

Key	Part Number	U/M	Description
1	086259-04-000	EA	Mirror Asm Passenger Side w/Remote & Heater (Includes Glass)
1	086259-05-000	EA	Mirror Asm Driver Side w/Remote & Heater (Includes Glass)
2	086259-04-701	EA	Flat Glass - Passenger Side - Heated
2	086259-05-701	EA	Flat Glass - Driver Side - Heated
3	086259-04-700	EΛ	Convex Glass - Fassenger Side - Heated
3	086259-05-700	EA	Convex Glass - Driver Side - Heated
4	086260-03-000	EA	Arm Asm Passenger & Driver Side
5	099982-01-01A	EA	Switch Plate - Black
6	068246-(11-000)	EA	Switch Asm Mirror - Remote
7	087695-(11-000	EA	Switch - Mirror Heater
	099836-(11-000	EA	Wire Asm Mirror - Crib - 1990 Chevrolet Chassis
	099836-(13-000	EA	Wire Asm Mirror - Cab - 1991 Chevrolet Chassis
	099837-01-000	EA	Wire Asm Mirror - Door
	063912-02-000	EA	Relay - Cannister - SPDT - w/Resist

C-13

EXTERIOR BODY GROUP (CONTINUED)

SHEET FIBERGLASS PANEL, ALUMINUM & STYROFOAM

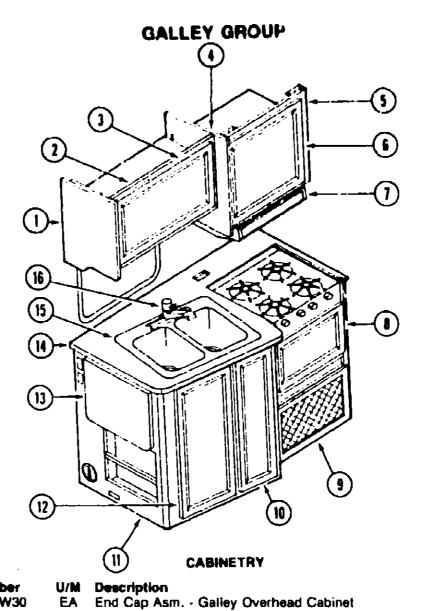
Key	Part Number	U/M	Description
	000868-01-000	SF	Styrofoarn75" x 24" x 96"
	000870-03-000	Ĉ.	Styrofoam - 1.34" x 48" x 96"
	000870-05-000	Sí	Stryofoam50" x 24" x 96"
	083574-02-000	SF	•
	081395-14-000		Panel - Fiberglass - Monde Board - Beige - 76.75" x 32.25"
	081395-23-000	EA	Panel - Fiberglass - Mende Board - Beige - 23.62" x 120"
	081395-07-000	EA	Panel - Fiberglass - Mende Board - Beige - 48" x 96"
	044487-01-001		Aluminum - Mill Finish - Root - 96" x 360"

MISCELLANEOUS EXTERNALLY MOUNTED PARTS

Key	Part Number	U/M	Description - 1
•	009126-02000	EA	Assist Handle - Black
	067659-02-000	ΕA	Fill - City Water - Beige - Brass Fittings
	066260-01-000		Mirror Asm Rear View - Exterior - w/Convex - Passenger
	066260-02-000		Mirror Asm Rear View - Exterior - w/Convex - Driver
	066260-03-000	ËΑ	Accessory Kit - Rear View Mirror - Exterior
	090963-01-000		Receptacle - Outside - Cable TV - Beige
	090961-01-000		Receptacle - Outside - Electric - Beige
	083615-01-000		Door Stop - Plastic - Beige

FRONT HOOD PANEL & HARDWARE

Key	Part Number	U/M	Description .
•	089768-01-X14	EA	Panel Asm Hood
	073336-01-000	EΑ	Bracket - Striker Latch
	073611-01-000	EA	Striker Pin Asm.
	073610-01-000	EΑ	Spring - Striker Pin
	R77006-68-172	EΑ	Shim Plate
	058753-01-000	EA	Bracket - Hinge Pivot - Left or Right Side
	073339-02-000	EΑ	Hood Arm - Left or Right Side
	R77006-68-721	EΑ	Hood Release Cable
	R77006-19-765	FA	Hood Release Sleeve
	R77006-38-499	EA	Spring
	072917-03-000	EA	Prop Rod



1990 ITASCA TABLE OF CONTENTS

INTRODUCTION	A-01 - A-02
ABBREVIATIONS	A-03
ALPHABETICAL/GROUP REFERENCE	A-04 - A-06
ICM27RQ	A-07 - E-15
IKM40RQ	E-17 - 1-22

1990 ICM27RQ INDEX

Floor Plan	A-07 - A-00
Accessories Group	A-09 - A-11
Seth Group	A-12 - A-13
Bedroom Group	A-14 - A-18
<u>-</u>	A-19 - B-0
Curtain, Cushion & Pad Group	B-07 - B-1
Dinette Group	B-19 - B-2
Driver's Compartment Group	B-22 · C-0
Electrical Group	C-03 · C-0
Exterior Body Group	C-07 - C-1
Galley Group	C-16 - C-1
Heating & Air Conditioning Group	C-20 - C-2
Interior Finish Group	C-22 - C-2
Labels Group	C-24 - D-0
LP Group	D-0
Lounge Group	D-10 - D-1
Sealants & Fasteners Group	D-13 - D-1
	D-15 - D-1
Water & Sewage Group	-
Window, Vent & Exterior Door Group	D-18 - E-1

1990	ICM2/HQ IN	DEX

	LAI	LOUI LARIIMAL	U/M	Description
	1	081320-04-W30	EA	End Cap Asm Galley Overhead Cabinet
	2	M89161-01-AE1	EΑ	Cabinet Asm Galley Overhead - w/o Door
	3	M88304-B7-X14	EA	Door Asm Galley Overhead Cabinet - w/o Hardware
	4	081320-11-Y10	EΑ	End Cap Asm Microwave Cabinet
	5	M94767-04-AB1	EA	Cabinet Asm No Microwave - w/o Door
	5	094767-04-AB1	EΑ	Cabinet Asm. Microwave - w/o Microwave
	6	M88304-A9-X08	EΑ	Door Asm Microwave Cabinet - w/o Hardware
		098916-01-01A	EA	Cabinet Brace - Microwave Cabinet - Right
		096916-02-01A	EA	Cabinet Brace - Microwave Cabinet - Left
	7	096963-09-01A	EΑ	Range Hood - w/Monitor Panel (USA)
	7	096983-10-01A	EA	Range Hood - w/Monitor Panel (CSA)
	8	M82184-10-X11	EA	Drawer Asm w/o Hardware
	9	M92073-04-X11	EA	Door Asm Furnace
		076239-34-000	EA	Mesh Insert - Furnace Door
	10	M88304-A4-X08	EA	Door Asm Galley Cabinet - w/o Hardware
	11	M03457-04-AE1	EA	Cabinet Asm Galley - Range Top - w/o Doors (AE2)
	11	M03457-02-AE3	EA	Cabinet Asm Galley - Range Top - w/o Doors
	11	M03457-03-AE1	EA	Cabinet Asm Galley - w/Small Oven - w/o Doors (AE2)
	11	M03457-03-AE1	EA	Cabinet Asm Galley - w/Small Oven - w/o Doors
	11	M03457-01-AE1	EA	Cabinet Asm Galley - w/Large Oven - w/o Doors (AE2)
	11	M03457-01-AE3	EA	Cabinet Asm Galley - w/Large Oven w/o Doors
	12	M88304-13-X08	EA	Door Asm Galley Cabinet - w/o Hardware
	13		EA	Galley Extension (AE2)
	13	080812-04-AE3	EΑ	Galley Extension
		009059-01-000	EA	Hinge - Brass - Galley Extension
		009049-01-000	EΑ	
	14	093625-11-AE1	EΑ	· · · · · · · · · · · · · · · · · · ·
	14		EA	
	15	093526-01-000	EA	
ìŝ	16	064952-01-000	EΑ	Galley Faucet - Single Control

GALLEY GROUP (CONTINUED)

APPLIANCES

Ŋ	Part Number ()55282-04-000	U/M EA	Description : Range w/Small Oven - 4 Eurner - Almond
	054482-04-700	EA	Oven Door Panei - Almond
	066516-01-000	EA	Tiedown Bracket - Range w/Small Oven - Left
	055516-02-000	EA	Tiedown Bracket - Range w/Small Oven - Right
	000607-01-000	EA	Range w/Large Oven - 4 Burner - Almond
	098507-01-700	EA	Oven Door Panel - Almond
	090507-01-701	EA	Main Top - Almond
	098507-01-702	EA	Mercury Control Valve (997-831)
	098507-01-703	EΑ	Mercury Control Valve (997-826)
	055516-07-000	EA	Tiedown Bracket - Range w/Large Oven - Left
	055516-06-000	E٨	Tiedown Bracket - Range w/Large Oven - Right
	084782-02-000	EA	Range Top - 4 Burner - Black w/Almond Top
	064782-02-700	EΑ	Main Top
	064762-02-701	EA	Deflector Plate - Black
	064762-02-702	EA	Cabinet Trim - Black - Right
	064782-02-703	EA	Cabinet Trim - Black - Left
	0647()2-02-704	EA	Lower Trim - Outside Glass - Black
	064782-02-7 07	EA	Manifold Panel
	064782-02-708	EA	Mercury Valve
	064782-02-713	EA	Gas Regulator
	064782-02-714	EΑ	Nipple - 1/8"
	064782-02-715	EA	Grate Clip
	081587-05-000	EA	Tiedown Bracket - Range Top - Left
	081587-06-000	EA	Tiedown Bracket - Range Top - Right
	085280-03-000	ĒΑ	Cover - Bifold - Almond - Range or Range w/Oven
	091269-03-000	EA	Microwave/Browning Oven
	091269-03-700	EA	Outer Door Panel
	091269-03-701		Ceramic Plate - 9 1/2* Round
	0912 69- 03-702	EA	Oven Shelf Clip - White
	091269-03-703	EA	Oven Shelf Clip - Black
	091 269 -03-704	EA	Window
	094745-01-01A	EA	Trim - Bottom
	094774-03-01A	EA	Trim - Right or Left Side
	094750-01-000	EA	Tiedown Bracket
	096983-03-01A	EA	
	096983-09- 01A	EA	· · · · · · · · · · · · · · · · · · ·
	0 9698 3-09-700	ĒA	Metal Face Plate
	096983-09-70 1	EA	Control Panel Asm.
	096983-10-01A	EA	· · · · · · · · · · · · · · · · · · ·
	096983-10-700	ĒĀ	
	096983-10-701	EA	
	092697-01-000		Cable Asm w/Nut
	093526-01-000	_	Sink - Double Bowl - Stainless Steel - 25" x 19"
	064952-01-000		Galley Faucet - Single Control
	092303-01-000	EA	=
	093653-01-AB8	EA	
	093153-01-000	EA	•
	058334-01-000	EA	
	093605-01-01A	EA	
	072852-01-000	-	Smoke Detector
	100061-01-01A	EA	•
	092487-01-Y15	EA	· · · · · · · · · · · · · · · · · · ·
	092488-01-Y12	EA	•
	100081-01-01A	EA	Silverware Tray

GALLEY GROUP (CONTINUED)

APPLIANCES (CONTINUED)

Key	Part Number	U/M	Description
•	094038-04-000	EA	Refrigerator - 2 Way - 8 cu. ft w/Small Double Door
	094039-05-000	EΑ	Refrigerator - 2 Way - 10 cu. ft. w/Large Double Door
	094039-04-700	EΑ	PC Board
	094039-04-701	ĒΑ	Eyebrow Shell
	094039-04-702	EΑ	Power Supply
	094039-01-702	EA	Upper Gasket - Gray
	09403J-01-703	EA	Hinge Plate - Left Hand - Brown
	094039-01-705	EA	Upper Door Liner - White/Brown
	094039-01-707	EA	Upper Door Handle Asm Brown
	094039-01-709	EΑ	Hinge Plate - Right Hand (Top) - Left Hand (Bottom)
	094039-01-711	EΑ	Juice Rack - Gray w/Silver Trim
	094039-01-712	EA	Bin Door - Gray w/Silver Trim
	094039-01-713	EA	Lower Door Gasket - Gray
	094039-01-714	EA	Lower Door Liner - White/Brown
	094039-01-716	EA	Lower Door Handle Asm Brown
	094039-01-718	EA	Milk Bin - Gray w/Silver Trim
	094039-01-719	EA	Dalry Keeper - Gray w/Silver Trim
	094039-01-720	EA	Cabinet Asm Brown Frame/White Liner
	094039-01-726	EA	Evaporator Shelf
	094039-01-727	EA	Hinge Bracket - Center Hinge - Brown
	094039-01-729	EΑ	Hinge Pin Shuft - Center Hinge - Brown
	094039-01-731	EA	Crisper - Gray w/Silver Trim
	094039-01-733	EA	Wire Shelf - Middle
	034039-01-734	EΑ	Wire Shelf - Top - w/Riser
	094039-01-735	EA	Inside Drip Tray - White
	094039- 01-736	EA	Manual Shut-Off
	094039-01-739	EA	Cutoff Shelf
	094039-01-741	EΑ	Shelt Tray - Gray Plastic .
	054450-01-000	EA	Level - Refrigerator
	069963-02-000	EA	Baffle - Refrigerator - Back
	089983-03-000	EA	
	065225-01-000	EA	
	067544-01-000	EA	
	067544-02-000	EA	
	039800-01-000	FT	, ,
	052954-01-000	E.A	
	077054-01-000	EA	12.10
	091208-01-000	EA	Pipe Cap - 1/2" FPT - Brass Hex

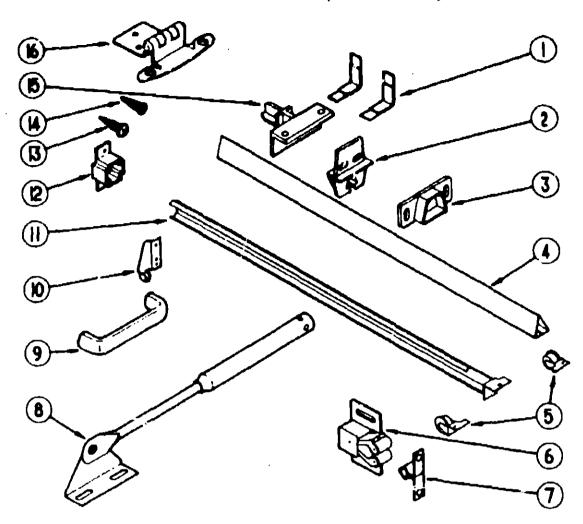
1990 ITASCA TABLE OF CONTENTS

INTRODUCTION AECHEVIATIONS	A-01 - A-02 A-03
ALPHABETICAL/GROUP REFERENCE	A-04 - A-06
ICM27RQ	A-07 - E-15
IKM40RQ	E-17 - 1-22

1990 ICM27RQ INDEX

Floor Pisn	A-07 - A-08
Accessories Group	A-09 - A-11
Bath Group	A-12 - A-13
Begroom Group	A-14 - A-18
Chassis Group	A-19 - B-06
Curtain, Cushion & Pad Group	B-07 - B-18
Dinette Group	B-19 - B-21
Driver's Compartment Group	B-22 - C-02
Electrical Group	C-03 - C-06
Exterior Body Group	C-07 - C-15
Galle, Group	C-16 - C-19
Hesting & Air Conditioning Group	C-20 - C-21
Interior Finish Group	C-22 - C-23
Labels Group	C-24 - D-08
LP Group	D-09
Lounge Group	D-10 - D-12
Sealanta & Fasteners Group	D-13 - D-14
Water & Sewage Group	D-15 - D-17
Window, Vent & Exterior Door Group	D-18 - E-15

GALLEY GROUP (CONTINUED)



CABINET HARDWATE (DOORS, DRAWERS & CABINETS)

Key	Part Number	U/M	Description
1	037688-02-000	EA	L-Corner Glide (Drawers)
2	037688-03-000	EA	Center Glide (Drawers)
3	03768F-05-000	EA	
4	037588-01-000	EA	V-Rall (Drawers)
5	102837-03-000	EA	Nylon Rollers (Set of 2) (Drawers)
6	093586-03-000	EA	Roller Catch
7	093586-04-000	EA	Steel Strike
8	074493-02-000	EA	
9	088264-01-000	ĒΑ	, ·
10	102827-02-000	EA	
11	102827-05-000	EA	y
12	102827-04-000	ĒΑ	
13	000G68-06-10G	EA	• • • • • • • • • • • • • • • • • • • •
14	000G13-06-10G	EA	
15	037688-04-000	EA	Rail Mounting Bracket - Front (Drawers)
16	059777-02-000	EA	Hinge - Burnished Brass
	016604-03-000	EA	Angle Support Bracket - 2.5"
	084466-02-000	EA	Slide Asm Right (Drawers)
	084466-03-000	EA	
	084466-04-000	EA	
	084466-05-000	EA	
	077409-02-000	EA	

HEATING & AIR CONDITIONING GROUP

AUTOMOTIVE HEATER/AIR CONDITIONER

Y	Part Number	U/M	Description
	094831-01-000	EA	Heater/Evaporator Asm. Complete
	094831-01-700 094831-01-701	EA	Fresh Air Door Fresh Air Door Rod
	094831-01-702	EA EA	Plastic Drain Pan
	094831-01-703	ĒĀ	Blower Motor
	094831-01-704	ĒĀ	Blower Wheel
	094831-01-705	EA	
	094831-01-706	ĒΑ	4-Speed Resistor
	094831-01-707	EA	Unit Wiring Harness
	094831-01-708	EΑ	Unit Vacuum Harness
	094831-01-709	EA	3/16" Rod Clamps
	094831-01-710	EA	3/16" Rod Retainer Ring
	094831-01-711	EA	#10 - 32 Keps Nut
	094831-01-712	EA	#10 - 32 Timmerman's "J" Nut
	094831-01-713	EA	Evaporator Coll
	094831-01-714	EA	Expansion Valve
	094831-01-715 094831-01-716	EA EA	Thermostat
	094831-01-717	EA	Trinary Switch #6 Hose Asm.
	094831-01-718	EA	#10 Hose Asm.
	094831-01-719	EA	#4 - Self Sealing Coupler w/O Ring
	09 1831-01-720	EA	#10 Service Valve
	C34831-01-721	EA	#10 O Ring
	094831-01-722	EA	#8 O Ring
	094831-01-723	EA	#6 O Ring
	094831-01-724	EA	#4 O Ring
	094831-01-725	EA	Blend Air Door
	094831-01-726	EA	Blend Air Door Rod
	094831-01-727	EA	Heat Coil
	094831-01-728	EA	Damper Door
	094831-01-729	EA	Damper Door Rod
	094831-01-730 094831-01-731	EA EA	Vacuum Motor 2" Hose Adapters
	094831-01-732	EA	Control Housing
	094831-01-733	EA	Control Wiring Harness
	094831-01-734	EA	Light Wiring Harness
	094831-01-735	EA	Control Vacuum Harness
	094831-01-736	EA	Vacuum Switch
	094831-01-737	EA	Blend Air Cable - 72"
	094831-01-738	EA	Cable Clip
	094831-01-739	EA	Unit Cable Clip
	094831-01-740	EA	Auto Relay
	094831-01-741	EA	Louver Asm./Control Panel Trim
	094831-01-742 094831-01-743	EA EA	Condensor Wiring Harness
	094831-01-744	EA	· · · · · - -
	094831-01-745	EA	******
	094831-01-746	EA	Blend Cable Clamp
	094831-05-000	EA	
	094831-06-000	EA	
	094831-04-000	EA	Wiring Asm Cooling Fans (1990 Chevrolet)
	101849-01-000	EA	The state of the s
	072343-06-000	EA	·
	096815-01-700	EA	
	096815-01-701	EA	·· - · · - • • · · · · · · · · · · · · ·
	096815-01-702	EA	
	096815-01-703 072342-03-701	EA EA	
	007108-01-000	EA	
	007281-01-000	EA	
	009200-01-000	EA	
	024990-01-000	EA	
	039044-01-000	EA	
	085000-01-000	· EA	

C-19

1990 ITASCA TABLE OF CONTENTS

INTRODUCTION	A-01 - A-02
AB3REVIATIONS	A-03
ALPHABETICALIGROUP REFERENCE	A-04 - A-06
ICM27RQ	A-07 - E-15
IKM40RQ	F-17 - 1-22

Floor Plan	A-07 - A-C3
Accessories Group	A-09 - A-11
Bath Group	A-12 - A-13
Bedroom Group	A-14 - A-18
Chassis Group	A-19 - B-06
Curtain, Cushion & Pad Group	B-07 - B-18
Dinatte Group	B-19 - B-21
Driver's Compartment Group	B-22 - C-02
Electrical Group	C-03 - C-06
Exterior Body Group	C-07 - C-15
Galley Group	C-16 - C-19
Heating & Air Conditioning Group	C-20 - C-21
Interior Finish Group	C-22 - C-23
Labels Group	C-24 - D-08
LP Group	D-09
Lounge Group	D-10 - D-12
Sealants & Fasteners Group	D-13 · D-14
Water & Sewage Group	D-15 - D-17
Window, Vent & Exterior Door Group	D-18 - E-15
•	

HEATING & AIR CONDITIONING GROUP (CONTINUED)

FURNACE

Key	Pari Number	U/M	Description
• •	075895-01-000	EA	Furnace - 24,000 BTU - Suburban - w/Direct Ignition
	075696-02-000	EA	Furnace - 34,000 BTU - Suburban - w/Diract Ignition
	094600-01-02A	EA	Register Griff - Brown
	058484-04-000	ĒΑ	Register - Sand - 4" - w/Damper
	058484-05-000	EA	Register - Sand - 4" - w/o Damper
	009198-01-000	EA	Flexible Duct - 4" ID x 25'
	069636-02-000	EΑ	Connector - 4" Duct
	093365-01-000	EΑ	Thermostat
• •		s brea	kdown for this item is provided on the Common Items Fiche.

ROOF AIR CONDITIONING

Key	Part Number	U/M	Description
•	093763-01-02A	EΑ	Air Conditioner - Roof Mount - Gray TSR
	093763-01-702	EA	Overload
	093763-01-703	EA	Impellor - 7" Dia. x 2.6" Wide
	093763-01-704	EA	Fan Capacitator
	093763-01-706	EΑ	Heat Element
	093763-01-708	EA	Condensor Coll
	7 63- 01- 709 ز 3 ن	EA	Compressor
	∀)3763-01-710	EA	Single Parts Package
	093763-01-711	EA	Gasket Package
	093763-02-700	EΑ	Shroud - Gray/Charcoal
	093764-01-000	EA	Ceiling Asm.
	092440-01-000	EA	Air Conditioner - Roof Mount - Export 220V 50HZ
	092441-01-000	ΕA	Celling Asm.
	008288-02-000	EA	Plastic Connector - 3/8"
	090971-01-000	EA	Cable Splice
	1022 89- 01-000	EA	Spring

AUXILIARY REAR HEATER W/MOTOR AID

î'ay	Part Number	U/M	Description
•	084405-01-000	EA	Heater Asm Rear - Ducted
	084405-01-700	EA	Heater Core
	084405-01-701	EA	Fan
	084405-01-702	EA	Motor - 12 Volt Asm.
	069636-02-000	EA	Connector - 4" Duct
	009198-01-000	FT	Duct - Flexible - 4" ID x 25"
	023146-01-000	EΑ	Clamp - Screw Type - 4"
	058464-04-000	EA	Regider - 4" Dia Plastic - w/Damper
	088753-01-000	FT	Tube - A uminized Steel - 5/8" - 18 Ga.
	008042-01-000	FT	Vinyl Tu'iling65"
	062401-04-000	EA	Clamp - Hose - Wormgear69" - 1.25"
	008380-01-000	EA	Bushing - Rubber - 5/8" x 1 1/2"
	007108-01-000	FT	Hose - Heater - 5/6" - Hi-Temp
	010227-01-000	EA	Tee - Plastic - Barb - 5/8" or 3/4" Hose
	061673-01-000	EA	Clamp - Motor Ald
	087202-02-000	EA	Switch - w/o Knob - 4 Position
	090977-01-000	EA	Knob - Switch - Rotary
	064410-02-000	EA	Decal - Rear Auto Heater
	010329-01-000	EA	Brass Adapter - 1/2" F x 1/2" MPT
	052957-02-000	EA	
	009200-01-000	EA	Furnace Tape - 1 1/2"
	083081-01-000	EA	
	089353-01-000	EA	Union · Tube to Tube · 5/8"

INTERIOR FINISH GROUP

MOLDINGS & TRIMS

Key	Part Number 089733-70-000		Description Batt Strip - Regal Oak	1990 ITASCA	_
	085284-03-000	FT	Bett Strip - Regal Oak - Tape Adhesive	TABLE OF CONTENT	8
	085284-26-000	FÏ	Batt Strip - Pastel - Main Wall - Galley & Dry Bath - Tape Adhesive (AE1, AE2)		
	065284-27-000	FÌ	Batt Strip - Dove - Main Wall - Galley & Dry Bath - Tape Adhesit (AE3)	INTRODUCTION	A-01 - A-02
	086229-04-000	ĒΑ	Batt Strip - Ceiling - 1" - Ivory	ABBREVIATIONS	A-03
	088263-42-000	ĒΑ	Batt Strip - Pastel - Main Wall, Galley & Dry Bath (AE1, AE2)	ALPHABETICAL/GROUP REFERENCE	A-04 - A-06
	088263-33-000	EA	Batt Strip - Dove - Main Wall, Galley & Dry Bath (AE3)	ICM27RQ	A-07 - E-15
	088263-19-000	EA	Batt Strip - Bone - Wet Bath	IKM40RQ	E-17 - I-22
	086229-01-000	EA	Retainer - Ceiling Batt Strip75"		
	009767-12-000	FT	Welting - Antique White		
	009767-10-000		Welting - Mahogany		
	024700-22-000	ËÀ			
	024700-24-000	ĒĀ	Cover - Sidewall Roll Bar - Beige - 63.6"		
	024700-26-000	ĒĀ	Cover - Sidewall Roll Bar - Beige - 40"		
	009778-07-000	FT	U-Channel - Light Oak - 1"		
	070504-01-000	FΤ	U-Channel - Light Brown65"		
	070504-08-000	FŤ	U-Channel - Light Oak815"		
	009089-17-000		F Molding - Plastic Corner - Outside - 1" - Light Oak		
	009812-17-000	ĒĀ			
	022992-08-000	FT	F Molding - Plastic Corner - Outside5" - Light Oak		
	042357-11-000	_	Molding - Reverse Cove - Champagne White		
		FT			
	078325-16-000	FT	Molding - Edge Band - Regal Oak (Dinette)		
	078323-06-X14	FT			
	060176-02-000	FT			
	081521-02-007	FT	Molding - 64 Hole Space		
	083620-01-000		T Moiding75" w/Lips - flyewn		
	092707-01-01A	EA			
	085746-01-000	FT	J Trim - Carpet - Beige - PVC		_
	•		PANELING & COUNTERTOP	1990 ICM27RQ INDE	X
Key	Part Number	U/M		Elect Office	
	074497-10-000	SF	Paneling - Regal Oak - Wall & Cabinets - 48" x 84"		A-07 - A-08
	088272-63-000	SF	Paneling - Pastel - Main Wall - Galley & Bath - 18" x 84" (AE1, AE2)		A-09 - A-11
	088272-82-000	SF	Paneling - Dove - Main Wail - Galley & Bath - 48" x 84" (AE3)	Bath Group	A-12 - A-13
	088272-38-000	SF	Paneling · Bone - Wet Bath · 48" x 84"	Bedroom Group	A-14 - A-18
	074498-24-000	SF	Laminate - Plastic - Regal Oak	Chassis Group	A-19 - B-06
	074498-32-000		Laminate - Plastic - Neutral Glace (AE3)	Curtain, Cushion & Pad Group	B-07 - B-18
	074498-31-000	SF	Laminate - Plastic - Gray Glace (AE1, AE2)	Dinette Group	B-19 · B-21
	089297-01-000	SF	Plywood - Luana - Overlay Grade - 48" x 96"	Driver's Compartment Group	B-22 - C-02
	000885-34-000	SF	Particle Board - 3/8" One Sided - Regal Oak - 49" x 97"	Electrical Group	C-03 - C-06
	000885-35-000	SF		Exterior Body Group	C-07 - C-15
	000685-36-000	SF	Particle Board - 3/4" Two Sided - Regal Oak - 49" x 97"	Galley Group	C-16 - C-19
		•		Heating & Air Conditioning Group	C-20 · C-21
				Interior Finish Group	C-22 - C-23
				Labels Group	C-24 - D-08
				LP Group	D-09
				Lounge Group	D-10 - D-12
				Sealants & Fasteners Group	D-13 - D-14
				Water & Sewage Group	D-15 - D-17
				Window, Vent & Exterior Door Group	D-18 - E-15

C-21 Ç-22

INTERIOR FINISH GROUP (CONTINUED)

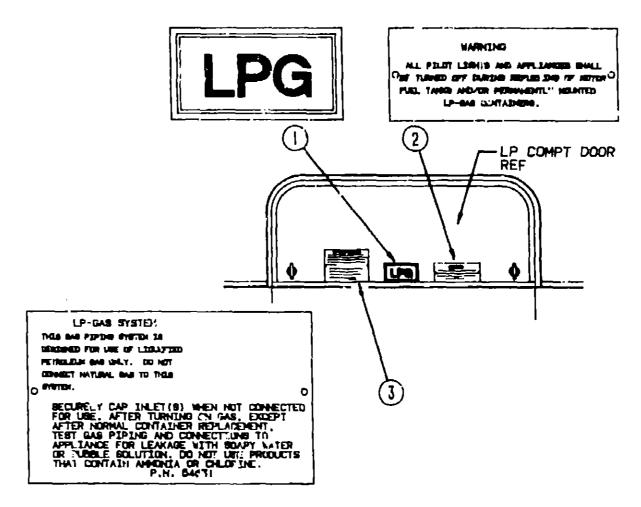
FABRIC & FLOOR COVERING

Key	Part Number	U/M	Description
•	096006-18-000	YD	Fubric - Upholstery - Main - Blue (AE1)
	096008-19-000	YD	Fabric - Upholstery - Main - Mauve (AÉ2)
	096008-20-000	YD	Fabric - Upholstery - Main - Silver Cream (AE3)
	096008-37-000	YD	Fabric - Upholatery - Pattern Accent - Blue (AE1)
	096008-23-000	YD	Fabric - Upholstery - Pattern Accent - Mauva (AE2)
	096008-28-000	YD	Fabric - Upholstery - Plain - Blue (AE1, AE3)
	096008-30-000	YD	Fabric - Upholstery - Plain - Mauve (AE2)
	072333-70-000		Fabric - Blackout Curtain (AE1)
	072333-71-000		Fabrin - Blackout Curtain (AE2)
	072333-72-000	YD	Fabric - Blackout Curtain (AE3)
	088273-41-000		Fabric - Bedspread (AE1, AE2)
	088273-40-000		Fabric - Bedspread (AE3)
	096060-11-000	SY	Carpet (AE1)
	096060-03-00()	SY	Carpet (AE2)
	096060-06-000	SY	Carpet (AE3)
	093486-01-000	SY	Carpet - Outside Storage Comportments - Charcoal
	075233-03-000	SY	Pad - Carpet - 3/8"
	079680-09-000	YD	Vinyl - Off White
	079680-01-000	ΥD	Vinyl - Buckskin
	089351-03-000	YD	Vinyl - Headliner - Acoustical

MISCELLANEOUS

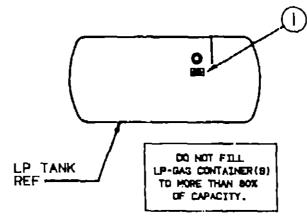
Key	Part Number	U/M	Description
•	094499-01-000	EA	Fire Extinguisher - IA10BC (USA)
	094499-02-000	EA	Fire Extinguisher - IA10BC (CSA)
	094499-01-700	EA	
	040069-01-000	EΑ	Floor Mat - Entrance Door - Black
	081075-02-000	EA	Flocr Mat - Entrance Door
	081201-02-000	EA	Floor 'Aat - Front - Drivers Side
	081202-02-000	ĒA	Floor Mat - Front - Passenger Side

LABELS GROUP



1990 ITASCA TABLE OF CONTENTS

Key Part Number U/M Description 1 074559-01-000 EA Label - "LPG" (California Code) 2 006040-01-000 EA Tag - Gas Refueling Warning (CSA) 3 054531-01-000 EA Label - LP Gas Only (USA) 3 023769-01-000 EA Label - LP Gas Only (CSA)



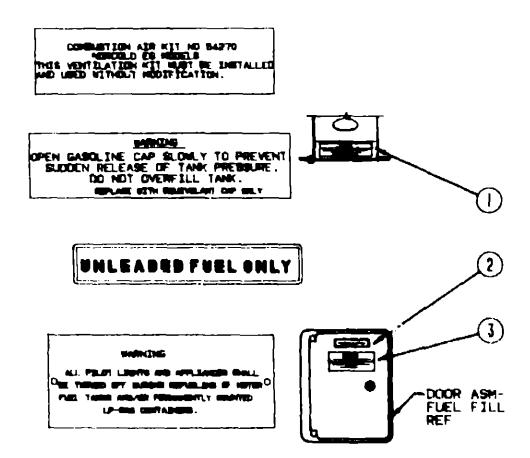
Key Part Number 1 079965-01-000

U/M Description

EA Label - LPG - 80% Capacity

Floor Plan	A-07 - A-08
Accessories Group	A-09 - A-11
Bath Group	A-12 · A-13
Bedroom Group	A-14 - A-18
Chassis Group	A-19 · B-06
Curtain, Cushien & Prid Group	B-07 - B-18
Dinette Group	B-19 - B-21
Driver's Compartment Group	B-22 - C-02
Electrical Group	C-03 - C-06
Exterior Body Group	C-07 · C-15
Galley Group	C-16 - C-19
Heating & Air Conditioning Group	C-20 - C-21
Interior Finish Group	C-22 - C-23
Labels Group	C-24 · D-08
LP Group	D-09
Lounge Group	D-10 - D-12
Sealants & Fasteners Group	D-13 - D-14
Water & Sewage Group	D-15 - D-17
Window, Vent & Exterior Door Grou	
THIS ON, TORK & EXISTED COOK CITY	μ D-10 - L-10

LABELS GROUP (CONTINUED)



Part Number 087207-05-000

008040-01-000

006040-02-000

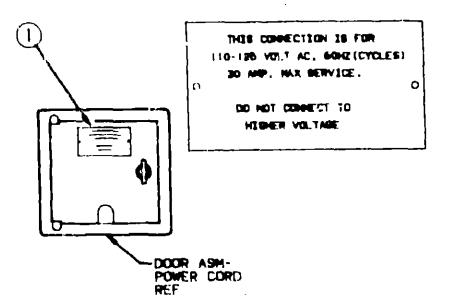
Description

EA Label - Fuel Cap Removal (GM-15611763)

EA Label Unleaded Fuel 062043-01-000

EA Tag - Gas Refueling Warning (USA)

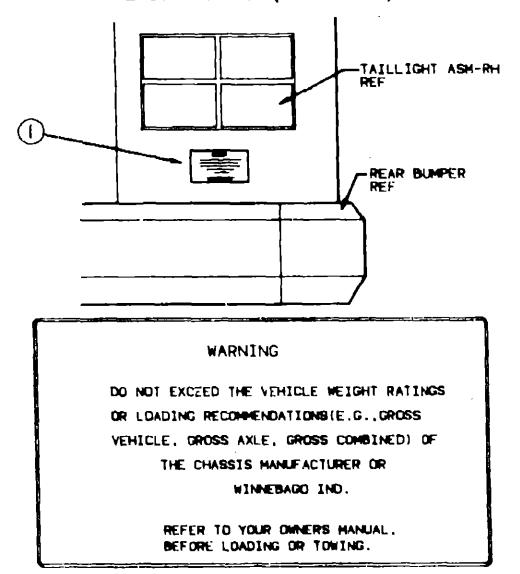
EA Tag - Gas Refueling Warning (CSA)



009062-01-050

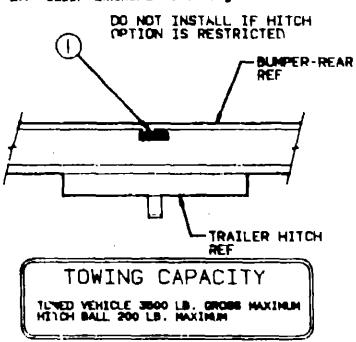
EA Tag - Electrical - 110 Volt Connection

LABELS GROUP (CONTINUED)



Part Humber 075220-01-000

U/M Description EA Label - Exterior Load Warning



Part Number 075221-03-000

D-1

U/M Description EA Label - Towing Capacity

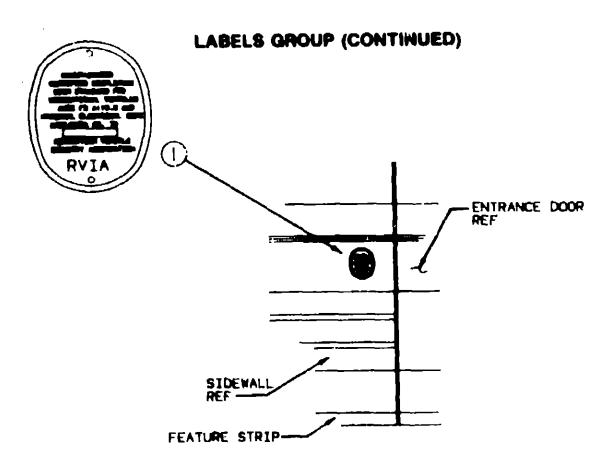
1990 ITASCA TABLE OF CONTENTS

INTRODUCTION A-01 - A-02 **ABBREVIATIONS** A-03 ALPHABETICAL/GROUP REFERENCE A-04 - A-08 ICM27RQ A-07 - E-15 IKM40RQ E-17 - 1-22

1990 ICM27RQ INDEX

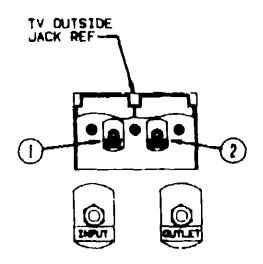
Floor Plan	A-07 - A-08
Accessories Group	A-09 - A-11
Beth Group	A-12 - A-13
Bedroom Group	A-14 - A-18
Chassis Group	A-19 - B-06
Curtain, Cushion & Pad Group	B-07 - B-10
Dinette Group	B-19 - B-21
Criver's Compartment Group	B-22 · C-02
Electrical Group	C-03 - C-06
Exterior Body Group	C-07 - C-15
Galley Group	C-16 - C-19
Heating & Air Conditioning Group	C-20 - C-21
Interior Finish Group	C-22 - C-23
Labels Group	C-24 - D-01
LP Group	D-09
Lounge Group	D-10 - D-12
Sealants & Fasteners Group	D-13 - D-14
Water & Sewage Group	D-15 - D-17
Window, Vent & Exterior Door Group	D-18 - E-15

D-2



1 008019-01-000

U/M Description
EA Tag - RVIA Approved - Plastic

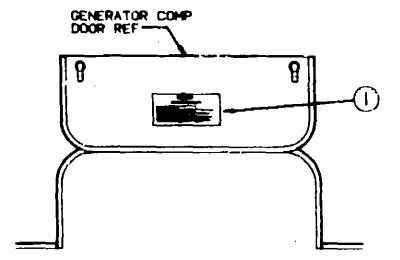


Ley Pert Number 1 087236-01-000 2 087236-02-000

U/M rescription

EA Label - Cable Input EA Label - TV Outlet

LABELS GROUP (CONTINUED)



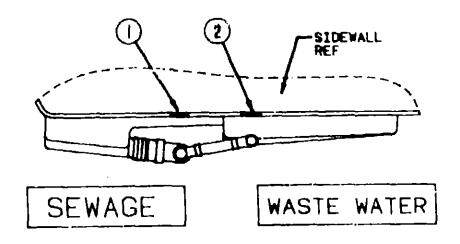
WARNING

WEN ADDRESS A SEMENATOR SET;

HOW VELTAGE -WE STREET CONTROL SEMENATOR SET;

HOW ALL SEMENATES SET AND ASSESSED BY A SEALETSD LECTRON
SETTEMBER - SEMENATES AND ASSESSED BY A SEALETSD LECTRON
SETTEMBER - SEMENATES AND ASSESSED FOR R.Y. APPLICATION, HAVE
SETTEMBER SET AND TO SEMENATE AND ASSESSED BY THE SETTEMBER AND ASSESSED BY SEALETSD THE SEMENATE AND ASSESSED BY THE PROPERTY LEGISLATION DESCRIPTION OF VIOLET - COMMONTOR SEMENATE SEMENATE AND ASSESSED BY THE PROPERTY LEGISLATION TO THE PROPERTY LEGISLATION

Key Part Number 1 077510-01-000 U/M Description
EA Label - Generator Prep



Yer Part Humber 1 006187-01-000 2 006188-01-000 U/M Description

EA Label - Sewage

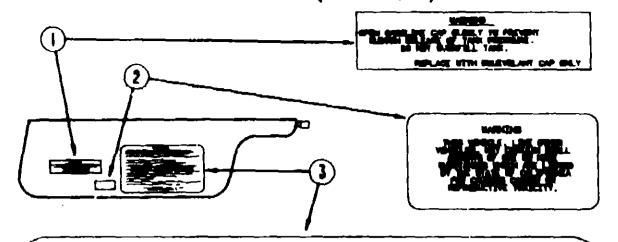
EA Label - Waste Water

1990 TASCA
TABLE OF CONTENTS

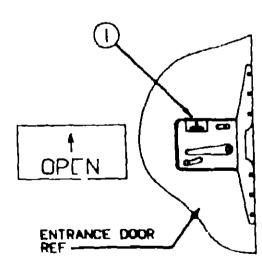
INTRODUCTION
ABBREVIATIONS
ALPHABETICAL/GROUP REFERENCE
ICMZ7RQ
KM40RQ
A-01 - A-02
A-03
A-04 - A-06
A-07 - E-15
KM40RQ

loor Plan	A-07 - A-08
cossories Group	A-09 - A-11
leth Group	A-12 - A-17
edroom Group	A-14 - A-1
hassis Group	A-19 - B-01
Curtain, Cushion & Pad Group	8-07 - B-1L
linette Group	B-19 - B-21
river's Compartment Group	B-22 - C-02
lectrical Group	€ 7-06
Interior Body Group	C-07 '5
Aalley Group	C-16 - C
leating & Air Conditioning Group	C-20 - C-21
Merlor Finish Group	C-22 · C-23
abels Group	C-24 - D-08
.P Group	D-09
	D-10 - D-12
ourige Group	
Sealants & Fasteners Group	D-13 - D-14
Nater & Sewage Group	D-15 - D-17
Window, Vent & Exterior Door Group	D-18 - E-15

LABELS GROUP (CONTINUED)



Key	Part Number	U/M	Description
1	067207-05-000	EΑ	Label - Fuel Cap Removal
2	099689 -01-000	EΑ	Label - Warning - Cancer/Toxicity (California Code)
3	056259-01-000	EΑ	Label - Safety Check List

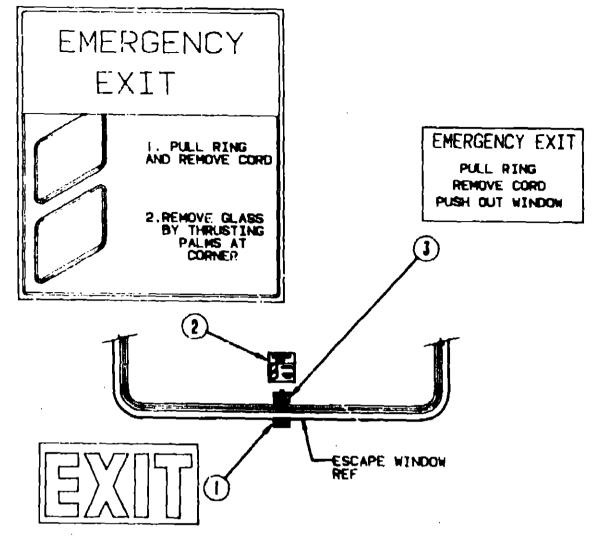


040944-01-000

EA Label Open

U/M Description

LABELS GROUP (CONTINUED)



1990 ICM27RQ INDEX

1990 ITASCA TABLE OF CONTENTS

ABBREVIATIONS
ALPHABETICALIGROUP REFERENCE A-04 - A-06
A-07 - E-15

E-17 - 1-22

INTRODUCTION

ICM27RQ IKM-IORQ

Floor Plan	A-07 - A-08
Accessories Group	A-09 - A-11
Beth Group	A-12 - A-13
Bedroom Group	A-14 - A-18
Chassis Group	A-19 - B-06
Curtain, Cushion & Pad Group	8-Q7 - B-16
Dinette Group	
	B-19 · B-21
Driver's Compertment Group	B-82 - C-02
Electrical Group	C-03 - C-06
Exterior Body Group	C-07 - C-15
Galley Group	C-15 - C-19
Heating & Air Conditioning Group	C-20 - C-21
Interior Finish Group	C-22 · C-23
Labels Group	C-24 - D-08
LP Group	D-09
Lounge Group	D-10 - D-12
Secients & Factoners Group	D-13 - D-14
Weter & Remove Consu	
Water & Sewage Group	D-15 · D-17
Window, Vent & Exterior Door Group	D-18 · E-15

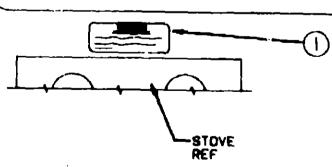
Port Number 039290-01-000

- 047731-01-000
- 3 006199-01-000
- Label Warning Exit EA Label - Emergency Exit
 EA Label - Exit - Escape Window

Description

WARNING

IT IS NOT DAYS TO USE CONTROL APPLICATION TO CONTROL TO



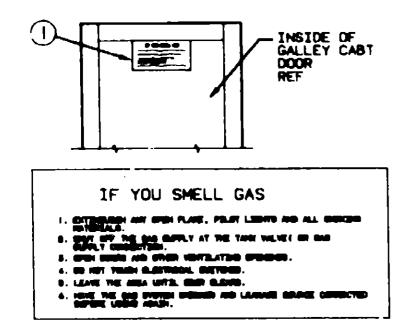
Part Number 050225-01-000 050222-01-000

U/M Description

EA Label - Warning - Stove Vent (USA) EA Label - Warning - Stove Vent (CSA)

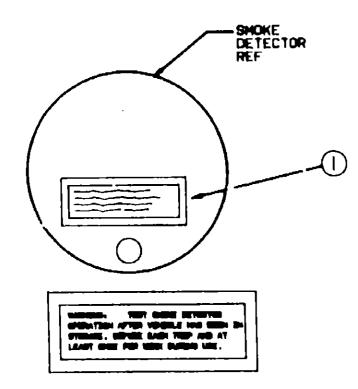
D-5

LABELS GROUP (CONTINUED)



Part Number 073996-01-00 U/M Description

EA Label - LP Gas Odor Warning



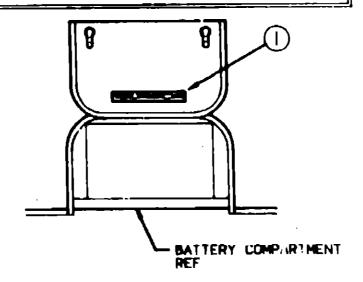
1 J. 7956-01-000

U/M Description

EA Label - Warning - Smoke Detector

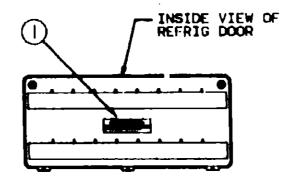
LABELS GROUP (CONTINUED)

WAYDOWN DISCONNECT BATTERIES BEFORE CONNECTING EXTERNAL CHARGING EQUIPMENT.



Part Number **Und Description** 065748-01-000 EA Label - Caution - Battery Charging

Parl Number



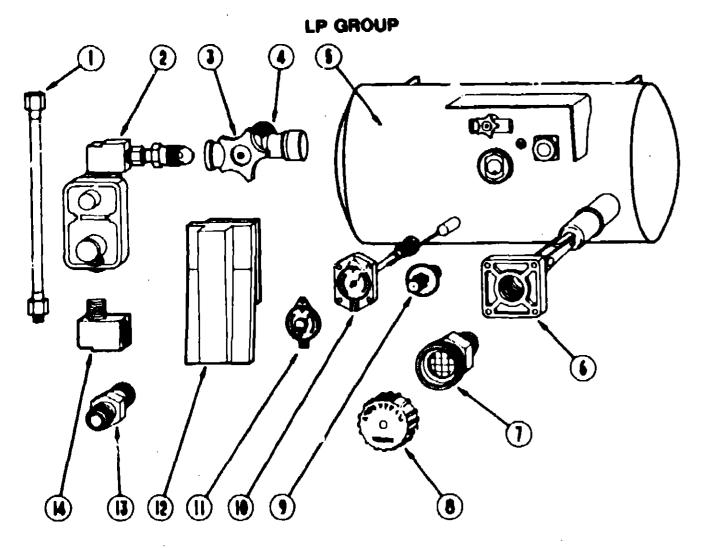
i	070905-02-000	EA	Label - Refrigerator Combustion Air
Key	Part Number	U/M	Description
	006064-01-000	EΑ	Label - Seat w/o Seat Belt (USA)
	006064-02-000	EA	Label - Seat w/o Seat Belt (CSA)
	035709-01-000	EA	Label - Warning - No Storage
	074983-01-000	EA	Label - Air Conditioner Selector Switch
	091224-02-000	EA	Label - Trailer Lighting
	091243-01-000	EA	Label - Air Conditioner Cover
	099509-(\1-000	EA	Label - Awning Installation

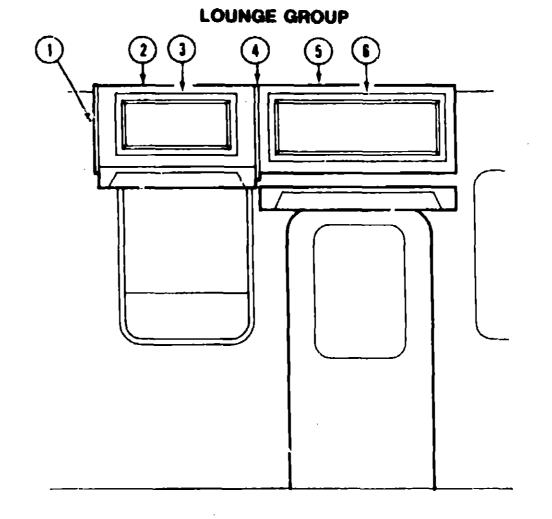
U/M Description

1990 ITASCA TABLE OF CONTENTS

INTRODUCTION	A-01 - A-02
ABBREVIATIONS ALPHABETICAL/GROUP REFERENCE	A-04 - A-08
ICM27RQ	A-07 - E-15
IKM40RQ	E-17 · I-22

Floor Plan	A-07 - A-08
Accessories Group	A-09 - A-11
Bath Group	A-12 - A-13
Bedroom Ġroup	A-14 - A-18
Chassis Group	A-19 - B-06
Curtain, Cushion & Pad Group	B-07 · B-18
Dinette Group	B-19 - B-21
Driver's Compartment Group	B-22 - C-02
Electrical Group	C-03 - C-06
Exterior Body Group	C-07 - C-15
Galley Group	C-16 - C-19
Heating & Air Conditioning Group	C-20 - C-21
Interior Finish Group	C-22 - C-23
Labels Group	C-24 - D-08
LP Group	D-'/9
Lounge Group	D-10 - D-12
Sealante & Fasteners Group	D-17 U-14
Water & Sewage Group	D-16 - D-17
Window, Vent & Exterior Door Group	D-18 - E-19
THE PARTY AND A PARTY PA	- 10 · 6· 10





1990 ITASCA TABLE OF CONTENTS

•	•
NTRODUCTION	A-01 - A-02
ABBREVIATIONS	A-03
ALPHABETICAL/GROUP REFERENCE	A-04 - A-06
CM27RQ	A-07 - E-15
KM40RQ	E-17 - 1-22

OVERHEAD CABINETRY - PASSENGER SIDE LOUNGE

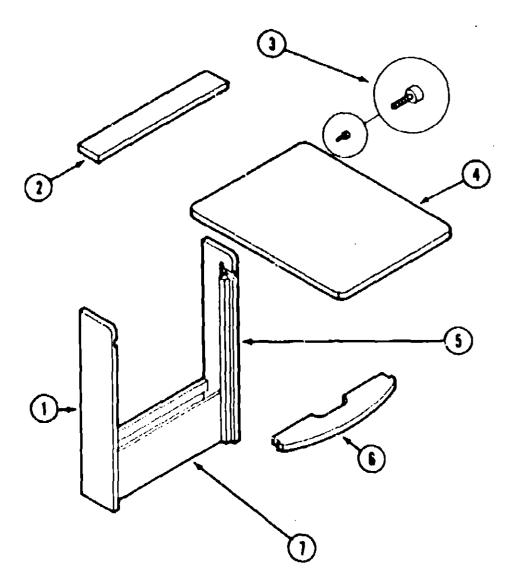
Key	Part Number	U/M	Description
ĺ	081325-04-W30	EA	End Cap Asm Overhead Cabinet
2	M89171-02-AE1		Cabinet Asm Overhead - w/o Door
3	M88304-16-X23	EA	Door Asm Overhead Cabinet - w/o Hardware
4	081325-01-W30	EA	End Cap Asm Overhead Cabinet
5	M98048-01-AE1		Cabinet Aam, - Overhead - w/o Door
6	M88304-30-X78	EA	Door Asm w/o Hardware

D-9

Key	Part Number	U/M	Description
Ĭ	045703-01-000	EA	Hose Asm LP - 3/8" ID x 24" (USA)
1	045703-02-000	EA	Hose Asm LP - 3/8" ID x 24" (CSA)
2	078301-01-000	EA	Regulator - Two Stage
3	040421-01-708	EA	Handwheel - Service Valve
4	040421-01-703	EA	Service Valve - Vapor Relief
5	000253-01-000	EΑ	LP Tank - 80 Pound - 16" Dia. x 30"
6	040421-01-711	EA	Inner Tank Valve - 80% Fill
7	040421-01-701	EA	Fili Valve
	040421-01-702	EA	Fili Valve Cap
9	040421-01-700	EA	Liquid Level Gauge
10	040421-01-707	EA	Float Gauge
:1	040440-02-000	EA	Dial - Visible Face - Float Gauge (w/Electric Transmitter)
12	081936-01-000	EA	Cover - LP Regulator
13	010329-01-000	EA	Adapter - Brass - 1/2" F x 1/2" MPT
14	065318-02-000	EA	E'bow - Brass - 90° - 3/8" MPT x 3/8" FPT
	065741-01-000	EA	Gauge - Diaphram Pressure - Test Leak (Manometer)
	010844-01-000	FT	Pipe - Black Steel - 1/2" ID
	010515-01-000	EA	Elbow - Black Steel - 1/2" ID x 90"
	010536-01-000	EA	Tee - Black Steel - 1/2" ID
	010589-01-000	EA	Nipple - Black Steel - 1/2" ID x 1 1/2" Long
	057042-01-000	EA	Cross - Black Steel - 1/2" ID
	093380-01-000	EA	Coupler - Black Steel - 1/2" ID to 3/8" ID
	010473-01-000		Copper Tubing - 3/8" OD
	010474-01-000	ZΑ	Copper Tubing - 1/2" OD
	010271-01-000	EA	Elbow - Brass - 90° - 1/2" F x 1/2" MPT
	010377-02-000	EA	Nul - Brass - 3/8" F
	010360-02-000	EΑ	Nut - Brass - 1/2" 5
	000042-01-000	FT	Viny) Tubing65" ID
	016186-03-000		Grommet - 3/8" - 2.5" Long
	016188-04-000	EA	Grommet - 1/2" - 2.5" Long
	016186-05-000	EA	Grommet - 3/8" - 1.25" Long

A-07 - A-08 A-09 - A-11 A-12 - A-13 Floor Plan Accessories Group Beth Group Bedroom Group Chassis Group A-14 - A-18 A-19 - B-06 Curtain, Cushion & Pad Group B-07 - B-18 Dinette Group B-19 - B-21 Driver's Compartment Group Electrical Group Exterior Body Group B-22 · C-02 C-03 · C-05 C-07 · C-15 Exterior Body Group
Galley Group
Heating & Air Conditioning Group
Interior Finish Group
Labels Group
LP Group
Lounge Group
Sealants & Fasteners Group
Wildow, Vent & Exterior Door Gro C-16 - C-19 C-20 - C-21 C-22 - C-23 C-24 - D-08 D-09 D-10 - D-12 D-13 - D-14 D-15 - D-17 Window, Vent & Exterior Door Group D-18 · E-15

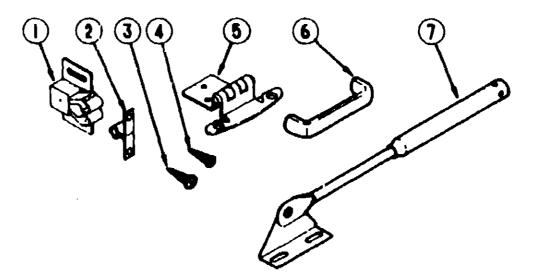
LOUNGE GROUP (CONTINUED)



PULLOUT TABLE

Key	Part Number	UM	Description
•	M96873-01-AB1	EA	
1	096673-14-AB1	EA	Table Cabinet End - Left
2	096073-15-AB6	EA	_
	079921-01-000	EA	
4	098873-11-B05	EA	
	060736-01-000	EA	Table Pull
5	096873-13-AE1	EA	Table Cabinet End - Right
6	096673-12-AB6	EA	Shelf
7	096873-16-AB6	EA	Table Cabinet Front - Bottom
	009018-01-000	EA	
	076325-27-000	FT	Molding - Edge Band - Regal Oak

LOUNGE GROUP (CONTINUED)



CABINET HARDWARE (DOORS & CABINETS)

Key	Part Number	Ų/M	Description
1	093586-03-000	EA	Roller Catch (Doors)
2	093588-04-000	EA	Steel Strike (Doors)
3	000G66-05-10G	EA	Screw - #6 - 18 x .625" POH - Antique Brass - Hinge to Cabinet
4	000G13-06-10G	EA	Screw - #6 - 20 x .625" PFH - Antique Brass - Hinge to Door
5	059777-02-000	EA	Hinge - Burnished Brass
8	088264-01-000	EA	Pull Handle
7	074193-02-000	EA	Door Support

1990 ITASCA TABLE OF CONTENTS

	:
NTRODUCTION	A-01 - A-02
ABBREVIATIONS	A-03
ALPHABETICAL/GROUP REFERENCE	A-04 - A-06
CM27RQ	A 07 - E-15
KM40RQ	E-17 - 1-22

loor Plan	A-07 - A-08
ccessories Group	A-09 - A-11
eth Group	A-12 - A-13
edroom Group	A-14 - A-18
hassis Group	A-19 - B-06
curtain, Cushion & Pad Group	8-07 - B-18
Hnette Group	B-19 - B-21
river's Compartment Group	B-22 - C-02
lectrical Group	C-03 - C-06
xterior Body Group	C-07 - C-15
lelley Group	C-16 - C-19
leating & Air Conditioning Group	C-20 - C-21
Merior Finish Group	C-22 - C-23
abels Group	C-24 - D-08
P Group	D-09
ounge Group	D-10 - D-12
lectants & Fasteners Group	D-13 - D-14
Vater & Sewage Group	D-15 - D-17
Vindow, Vent & Exterior Door Group	D-18 - E-15
Australia Evidenci popi gipob	D-18 - E-12

SEALANTS & FASTENERS

SCREWS & FASTENERS

Key	Part Number	U/M	Description
•	000C13 07-486	EA	Bott - Hex - 7/16 - 20 x 3 - Zn 5
	000C26-05-20B	EA	Bolt - Hex - Ser Fig 5/16 - 18 x 1 1/4" - Zinc
	000D24-10-00B	EA	Nut - Hex - Locking - 10-32 - Zn
	000D39-05-00B	EA	Nut - Hex - Ser Fig Lk - 5/16 - 16 - Zn
	000039-08-00B	EA	Nut - Hex - Ser Fig Lk - 3/8 - 16 - Zn
	000039-08-00B	EA	Nut - Hex - Ser Fig Lk - 1/2 - 13 - Zn
		EA	Nut - Hex - Ser Fig Lk - 7/16 - 20 - Zn
	000D44-07-00B		
	000E13-11-00B	EA	Washer - Flat - 3/16" Wide - Zn
	000G11-06-10J	EA	Screw - 6 - 20 x 5/8 PPH - Brass
	000G11-07-068	EA	Screw - 7 - 19 x 1/2 PPH - Zn
	000G11-08-06B	EA	Sicrew - 8 - 18 x 3/8 PPH - Zn
	000G11-08-12B	ĒΑ	Screw - 8 - 18 x 3/4 PPH - Zn
	000G11-06-12D	EA	Screw - 8 - 18 x 3/4 PPH - Black
	000G11-09-12P	EA	Screw - 8 - 18 x .75 - Derk Brown
	000G11-06-12R	EA	Screw - 8 - 18 x .75 PPH - Beige
	000G11-08-12S	EA	Screw - 8 - 18 x .75 PPH - Off White
	000G11-08-16S	ĒΛ	Screw - 8 - 18 x 1.00 PPH - Off White
	000G11-10-12D	EA	Screw - 10 - 18 x 3/4 PPH - Black
	000G11-10-24P	E.A	Screw - 10 - 16 x 1 1/2 PPH - Dark Brown
	000G12-08-12S	ËÀ	Screw - 8 - 18 x .75 POH - Off White
		EA	Screw - 8 - 18 x 1" POH - Off White
	000G12-08-16S		
	000G13-06-06B	EA	Screw - 6 - 20 x 1/2 PFH - Zn
	000G13-06-10G	EA	Screw - 6 - 20 x 5/8 PFH - Antique Brass
	000G13-07-12B	EA -	
	000G13-06-16B	ĒΑ	Screw - 8 - 18 x 1 PFH - Zn
	000G:8-06-12B	EA	Screw - Machine - 8 - 32 x 3/4" PPH - Zn
	000G18-08-16P.	EA	Screw - Machine - 6 - 32 x 1 PPH - Zn
	000G18-08-2213	EA	Screw - Machine - 6 - 32 x 1 3/8 PPH - Zn
	000G39-08-06B	EΑ	Screw - SF/DR 8 - 18 x 1/2 PPH - Zn
	000G39-08-08FI	- EA	Screw - SF/DR 8 - 18 x 1/2 PPH - Beige
	000G39-08-12B	EA	Screw - SF/DR 8 - 18 x 3/4 PPH - Zn
	000G39-00-12FI	EA	Screw - SF/DR 8 - 18 x 3/4 PPH - Beige
	000G39-0/J-16S	EA	Screw - SF/DR 8 - 18 x 1.00 FPH - Off White
	000G39-(/6-24B	EA	Screw - SF/DR 8 - 18 x 1 1/2 PPH - Zn
	000G39 08-245	EA	Screw - SF/DR 8 - 18 x 1.50 PPH - Off White
	000G3%-10-105	EA	Screw - SF/DR 10 - 16 x .62" PPH - Off White
	000G;/0-10-12D	EA	
	000G39-10-20B	EA	Screw - SF/DR 10 - 16 x 1 1/4 PPH - Zn
	000/342-04-16B	ĒĀ	Screw - SF/DR 1/4 - 14 x 1 HWH - Zn
			Screw - Machine - 1/4 - 20 x 3/8 PPH - Zn
	007/Q53-04-06B	EA	
	000054-04-20B	EA	
	000067-10-06B	EA	==:=: := := : :: :::
	000067-10-08FI	EA	Screw - 10 - 12 x 1/2 PPH - Beige - Type A
	000G67-10-10B	EA	Screw - 10 - 12 x 5/8 PPH - Zn - Type A
	000G67-10-10F	EA	Screw - 10 - 12 x 5/8 PPH - Beige - Type A
	000G67-10-12B	EA	Screw - 10 - 12 x 3/4 PPH - Zn
	000G67-10-12P	EA	Screw - 10 - 12 x .75 PPH - Dark Brown
	000G67-10-120	EA	Screw - 10 - 12 x ,75 PPH - Tan
	000G67-10-24B	EA	Screw - 10 - 12 x 1 1/2 PPH - Zn
	000G67-10-32B	EA	Screw - 10 - 12 x 2 PPH - Zn
	000G66-06-10G	EA	
	000H16-04-06FI	EA	
	005061-01-000	EA	
	062401-02-000	EA	
	062401-06-000	EA	
	007161-01-000	ĒĀ	
	008343-01-000	EA	
	006386-01-000	EA	
		_	•
	008401-01-000	EA	Strap - Conduit - 3/4" - 1 Hole - Galvanized Steel

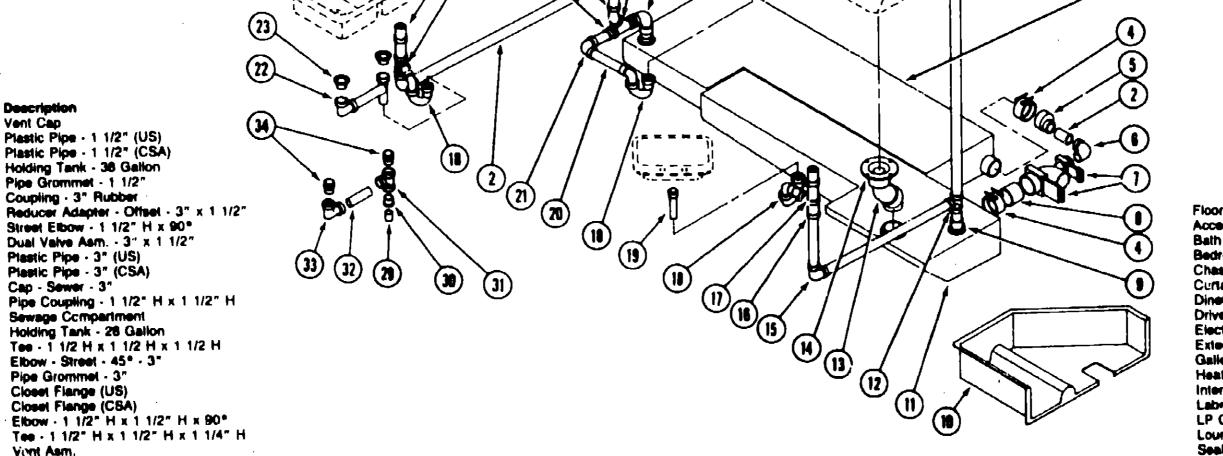
SEALANTS & FASTENERS GROUP (CONTINUED)

SCREWS & FASTENERS (CONTINUED)

			(2011)			
Key	Part Number	U/M	Description	1990 ITASCA		
	010495-01-000	0495-01-000 EA Clamp - Cable - 9/16"		TABLE OF CONTENT	VTO	
	010497-01-000	EA	Clamp - Closed - 5/8" ID	INDLE OF COMICKI	5	
	010497-03-000	EA	Clamp - Closed - 1 ID - Cushioned			
	010499-01-000	EA	Clamp' - Closed - 3/8" ID	INTRODUCTION		
	01 6604- 01 -00 0	EA	Brace - Cabinet - Angled Metal - 2.5"		A-01 - A-02	
	083609- 01 -0 00	EA	Clamp - Wire Dual - Equal 5/6" Dia.	ABBREVIATIONS	A-03	
	084884-01-000	EA	Plug - Brass - 3/8"	ALPHABETICALIGROUP REFERENCE		
	007721-01-000	EA	Screw - Flat Head - Tapping - 1/4 x 1 1/4 LG - Zn	ICM27RQ	A-07 - E-15	
	0 09 371-01-000	EA	Screw - Machine - 8 - 32 x 3 5/16 - Zn	IKM40RQ	E-17 - 1-22	
	075148-02-000	EA	Clamp - Grounding - Bronze Screws			
	075908-01-000	EΑ	Screw - Machine - 10 - 32 x .56 PTH - Zn			
	049465-04-000	EA	Screw - 10 - 16 x 1 PTH w/Washer - Beige			
	076790-01-000	EA	Screw - 6 - 20 x 1 1/4 PPH - Black			
	063729-04-000	EA				
			SEAI (A) à A ADHESIVES			
	_					
Key	Part Number	U/M				
	004020-01-000	QT	Adhesh a - ABS Cement (Plastic Fittings)			
	004005-02-000	GL	Adhesine - Switts - Glue (Sidewalls)			
	053766-07-000	EA	Bedding Compound - Tube - Beige (Exterior)			
	053778-06-000	EA	Bedding Compound - Tube - Clear (Window)			
	053766-06-000	EA	Bedding Compound - Tube - Gray (Exterior)			
	102352-01-000	EA	Bedding Compound - Tube - Black (Luggage Compartment)			
	0537 66- 02 -00 0	EA	Bedding Compound - Tube - Off White (Exterior)			
	002 326 -02 -00 0	EΑ	Block - Rubber Spacer (Windshield)			
	077967-01-000	EA	Sealant - Acrylic Latex - Tube - Off White (Interior Sealant)			
	034552-04-000	EA	Sealant - Silicone - Beige			
	034552-02-000	EA	Sealant - Silicone - Clear			
	034552-07-000	EA	Sealant - Silicone - Dark Gray			
	034552-06-000	EA	Sesiant - Silicone - Off White	1990 ICM27RQ INDE	¥	
	039518-01-000	ΕA	Sesiant Silicone - Black	ioo iomzilia liibe	^	
	069640-01-000	FT	Sealer Ribbon25" Bead x 23"			
	069640-02-000	FT	Sealer Ribbon5" x .125" x 30'	Floor Plan	A-07 - A-08	
	069640-03-000	FT	Sealer Ribbon75" x .125" x 30"	Accessories Group	A-09 - A-11	
	009040-09-000	FT	Sealer Ribbon - 1/32" x 2.5" x 30'	Bath Group	A-12 - A-13	
	069640-06-000	FT	Sealer Ribbon - 5/16" Bead x 15'	Bedroom Group	A-14 - A-18	
	069640-07-000	FT	Sealer Ribbon - 2" x 3/32" x 30'	Chassis Group	A-19 - B-06	
	009840-10-000	FT	Sealer Ribbon - 1/32" x 1 5" x 100'	Curtain, Cushion & Pad Group	B-07 - B-18	
	002707-02-000	FÌ	Sealer Tape - 5/16" x 1/2"	Dinette Group	B-19 - B-21	
	192353-01-700	ËÀ	Seam Sealer - Tube - Gray (Roof Seams)	Driver's Compartment Group	B-22 - C-02	
	094401-01-000	EA	Seam Sealer - Tube - Clear (Cap to Sidewall)	Electrical Group	C-03 - C-06	
	102353-01-700	EA	Seam Sealer - Tube - Aluminum (Roof)	Exterior Body Group	C-07 - C-15	
	063(42-01-000	FT	Tape - Adhesive10mm x 1.5" Wide	Galley Group	C-16 - C-19	
	038883-01-000	ËÀ	Tape - Butyl31" x 148" (Windshield)	Heating & Air Conditioning Group	C-20 - C-21	
	076322-01-000	FĨ	Tape - Foem - Double Costed - ,025 x .75 x 72' (Fiberglass Sidewall Seems)	Interior Finish Group	C-22 - C-23	
	076322-02-000	Fİ	Tape - Foam - Double Costed045 x 1" (Fiberglass Sidewall Seams)	Labels Group	C-24 - D-08	
	100028-01-000	FÌ	Tage - Form - Couble Costed - 031 r 75 - 701 (Name 1 1 1 1 1 1 1 1 1 1 1 1 1 1 1 1 1 1 1	LP Group	D-09	
	009200-01-000	EA	Tape - Foam - Couble Costed031 x .75 x 72' (Non-Structural Fastening) Tape - Furnace - 1,5"	Lounge Group	D-10 - D-12	
	002825-01-000	FÎ		Sesiants & Fasteners Group	D-10 - D-12 D-13 - D-14	
	081377-01-700		Weather Stripping (Roof Vent)	Water & Sewage Group	D-15 - D-17	
	V913//-01-/00	EA	Adhesive - Cyanoacrylate - 10GM	Window, Vent & Exterior Door Group		
				THE PERSON PROPERTY OF THE PERSON PROPERTY OF	D-18 - E-15	

1990 ITASCA TABLE OF CONTENTS





CONTINUOUS WASTE (CANADA)

Bushing Adapter - 1 1/2" x 1 1/4" H

Tee - 1 1/2" H x 1 1/2" H x 1 1/2" H

Elbow - 1 1/4" BD Vent x 1 1/2" H

Description

Adapter

EΑ

FT

EA

Plastic Pipe - 1 1/4"

Plastic Pipe - 1 1/2"

(15)

(26)

1990 ICM27RQ INDEX

A-07 - A-08

Floor Man	A-07 - A-08
Accessories Group	A-09 - A-11
Bath Group	A-12 - A-13
Bedroom Group	A-14 - A-18
Chassis Group	A-19 - B-06
Curtain, Cushion & Pad Group	B-07 - B-18
Dinette Group	B-19 · B-21
Driver's Compartment Group	B-22 - C-02
Electrical Group	C-03 - C-06
Exterior Body Group	C-07 - C-15
Galley Group	C-16 - C-19
Heating & Air Conditioning Group	C-20 - C-21
Interior Finish Group	C-22 · C-23
Labels Group	C-24 - D-08
LP Group	D-09
Lounge Group	D-10 · D-12
Sealarits & Fasteners Group	D-13 - D-14
Water & Sewage Group	D-15 - D-17
Window, Vent & Exterior Door Group	D-18 - E-15

30

31

32

33

010121-01-000

010071-01-000

037101-02-900

033302-02-000

WATER & SEWAGE GROUP

DRAMAGE SYSTEM

Port Number 063558-01-000

009067-01-000

061607-01-000

078406-01-000

062422-01-000

033761-01-000

070916-01-000

082415-01-000

010115-01-000

090592-03-X14

089086-01-000

010071-01-000

010061-01-000

061607-02-000

083641-01-000

063641-02-000

010006-01-000

010079-01-000

079968-01-000

011066-03-000

011066-02-000

096927-01-701

031111-01-000

011091-02-000

092303-01-000

010121-01-000

010051-01-000

010073-01-000

011069-03-000

011069-02-000

EA

EA

EA

EA

EA

EA

EA

EA

11

13

15

16

17

18

18

20

20

21

22

23

24

25

26

27

Vent Cap

Pipe Grommet - 1 1/2"

Coupling - 3" Rubber

Plastic Pipe - 3" (US)

Sewage Compartment

Pipe Grommet - 3"

Closet Flange (US)

Vivnt Asm.

P-Trap (US)

F-Trap (CSA)

Plastic Tallpiece

Sink Strainers

Plastic Pipe - 1 1/4" (US) Plastic Pipe - 1 1/4" (CSA)

Continuous Waste Asm. (US)

Elbow - 45° Street - 1 1/2" H

Plastic Talipiece (US)

EA Brass Tailpiece (CSA)

Elbow - 1 1/4" H x 1 1/4" H x 90"

Bushing Adapter - 1 1/2" x 1 1/4" H

Wye - 1 1/2" H x 1 1/2" H x 1 1/2" H

Closel Flenge (CSA)

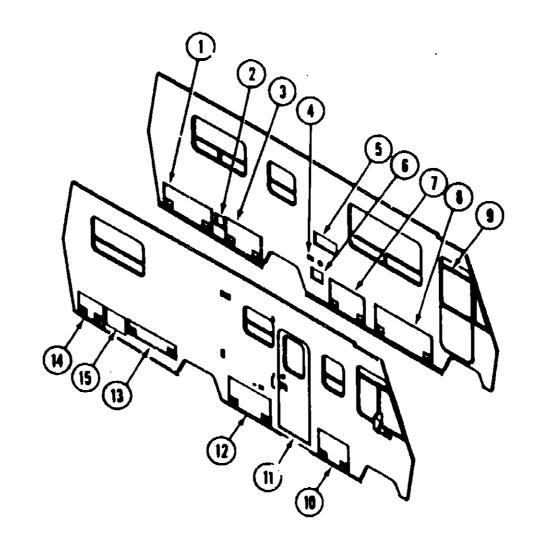
Cap - Sewer - 3"

WATER & SEWAGE GROUP (CONTINUED)

WATER LINES & HARDWARE

(ey	Part Number	U/M	Description
,	075240-05-000	EA	Levatory Faucet - Brass - USA
	011056-03-000	EA	Lavatory Faucet - CSA
	075241-04-000	EA	
	011059-04-000	EA	
	011048-02-000	EA	
	011048-05-000	EA	
• •	051391-03-000	EA	Water Heater - w/Electronic Ignition
• •	051393-01-000	EA	Water Heater - w/Direct Ignition - Motor Aid
	098607-01-000	EA	Water Pump - 2.8 GPM Flow - w/1/2" MPT Fitting - USA
	098607-02-000	EA	Water Pump - 2.8 GPM Flow - w/1/2" MPT Fitting - CSA
	098607-01-707	EA	Motor & Base Plate
	098607-01-701	EA	Drive Asm,
	098607-01-702	EA	Diaphragm
	098607-01-703	EA	Valve Asm.
	098607-01-704	EA	Upper Housing
	098807-01-705	. EA	Check Valve Kit
	098607-01-706	EA	Switch Asm Complete
	098607-01-700	EA	Pumphead
	089198-02-000	EΑ	Water Tank - 44 Gallon w/Fittings
	089196-01-000	EΑ	Water Tank - 44 Gallon w/o Fittings
	077954-02-000	EA	Water Filter/Screen - In Tank
	(167200-01-000	EA	Filter - Water Purification
	087200-02-000	EA	Cartridge - Filter - Water Purification
	081240-01-000	EA	Water Fill - Lockable - Beige
	079381-01-000	EA	Flexible Tubing - Smooth - 1.25" ID
	007161-01-000	EA	Hose Clamp - Spring Type
	062401-01-000	EA	Hose Clamp - Wormgear81" - 1.75"
	062401-02-000	EΑ	Hose Clamp - Wormgear - 1,56" to 2.5" ID
	087659-03-000	EA	Water Fill - City - Gray
	103106-01-000	EΑ	Faucet - External Water
	092605-01-000	EA	Bracket - External Water Faucet
	05296 0-01-000	EA	Valve - Line Drain - 1/2" F x 1/2" F - 2.75"
	052960- 02-000	EA	Valve - Line Drain - 1/2" F x 1/2" F - 16"
	052954-01-00 0	EA	Adapter - Nose Cone - 3/8" or 1/2"
	079317-01-000	EA	Adapter - Swivel - 1/2" Tube x 1/2" FPT
	036522-02-000	EA	Cap - Brass - 1/2" Flare
	052 959 -02-000	EA	Connector - Plastic - 1/1" F x 1/2" MPT
	0 52959-03- 000	EA	Connector - Plastic - 1/2" F x 3/8" MPT
	052957-01-000	EA	Elbow - Plastic - 1/2" F x 3/8" MPT
	035539-01-000	EA	Elbow - Plastic - 3/8" MPT x 3/8" BARB
	052057-02-000	EA	
	065120-01-000	EA	
	010219-01-000	EA	
	052952-01-000	EĄ	
	052953-01-000	EA	Nut - Faucet - 1/2" Tube x 1/2" FPT
	042989-02-000	EA	Spinweld Fitting - Plastic - 1/2" NPT
	042989-03-000	EA	1
	042989-04-000	EA	
	042989-05-000	EA	
	052955-01-000	EA	· · · · · · · · · · · · · · · · · · ·
	052958-01-000	EA	the state of the s
	052956-01-000	EA	Tee - Plastic - 1/2" F x 1/2" MPT x 1/2" F
	074463-01-000	EA	Tee - 4 Way - 1/2" Flare
	039800-01-000	FT	Tubing - Polybutyl - 1/2" OD x 20'
	039600-02-000	FT	Tubing - Polybutyl - 5/8" OD x 20'
	074462-02-000	FT	Tubing - Vinyl - 3/8" (9)
	091206-01-000	EA	
. •	i ne illustrated pl	MIR DIGI	akdown for this item is provided on the Common Items Fiche.

WINDOW, VENT & EXTERIOR DOOR GROUP



EXTERIOR DUORS

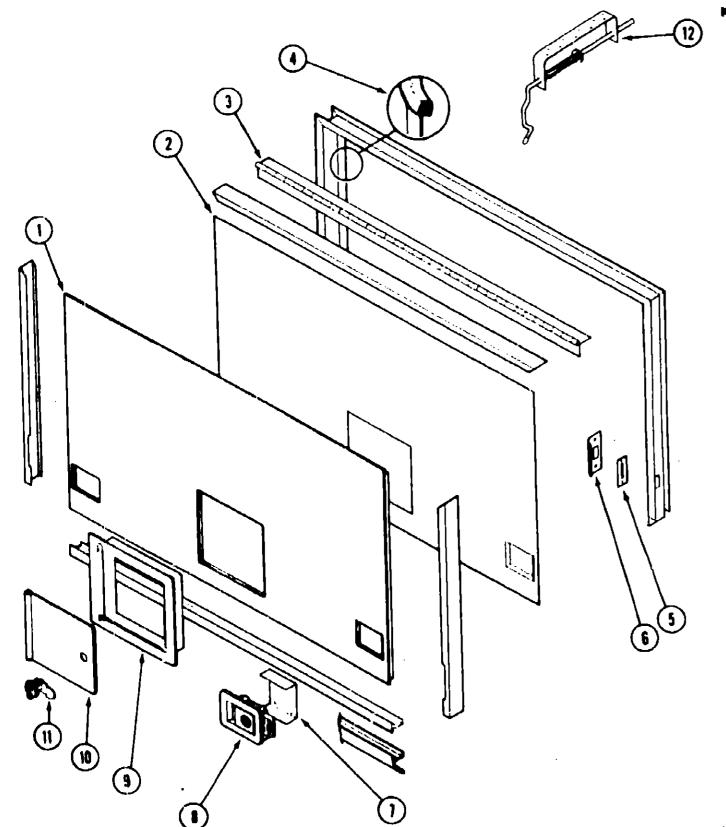
Key	Part Nur.iber	U/M	Description
1	087472-15-X70	EA	Door Asm Luggage
2	078010-05-000	EA	Door Asm Fuel Fill
_	042441-01-000	EA	Key Lock Asm. (w/o Keys)
	082684-01-000	EA	Key
3	087472-06-X70	ĒA	Door Asm Jewer
4	081240-02-000	EA	Door Asm - Water Fill
-	042441-01-000	EA	Key Lock Asm. (w/o Keys)
	082684-01-000	EA	Key
5	084103-02-000	EA	Door - Vent - Refrigerator
5	084104-02-000	EA	Jamb - Vent - Refrigerator
6	088794-03-000	EA	Door Asm Power Cord (w/Hatch
7	087448-11-Y70	ĒA	Door Asm Generator
8	087448-04-X70	EA	Door Asm Luggage
9	M89487-04-AE1	ĒA	Door Asm Driver
10		ĒĀ	Door Asm Luggage
11	M01870-29-AE1	EA	Door Asm Entrance (AE2)
11	M01870-29-AE3	EA	Door Asm Entrance
12		EA	Door Asm LP
	087449-02-X70	EA	Door Asm Luggage
14		EA	Door Asm Luggage
15	052009-03-000	EA	Door Asm Water Heater

1990 ITASCA TABLE OF CONTENTS

INTRODUCTION	A-01 - A-02
ABBREVIATIONS	A-03
ALPHABETICAL/GROUP REFERENCE	A-04 - A-06
ICM27RQ	A-07 - E-15
IKM40RQ	E-17 - 1-22

Floor Plan :	A-07 - A-08
Accessories Group	A-09 - A-11
Bath Group	A-12 - A-13
Bedroom Group	A-14 - A-18
Chassis Group	A-19 - B-06
Curtain, Cushion & Pad Group	B-07 - B-16
Dinette Group	B-19 - B-21
Driver's Compartment Group	B-22 - C-02
Electrical Group	C-03 - C-06
Exterior Body Group	C-07 - C-15
Galley Group	C-16 - C-19
Heating & Air Conditioning Group	C-20 - C-21
Interior Finish Group	C-22 - C-23
Labels Group	C-24 - D-08
LP Group	D-01
Lounge Group	D-10 - D-12
Sealants & Fasteners Group	D-13 - D-14
Water & Sewage Group	D-15 - D-17
Window, Vent & Exterior Door Group	D-18 - E-19

WINDOW, VENT & EXTERIOR DOOR GROUP (CONTINUED) LUGGI GE & GENERATOR DOORS



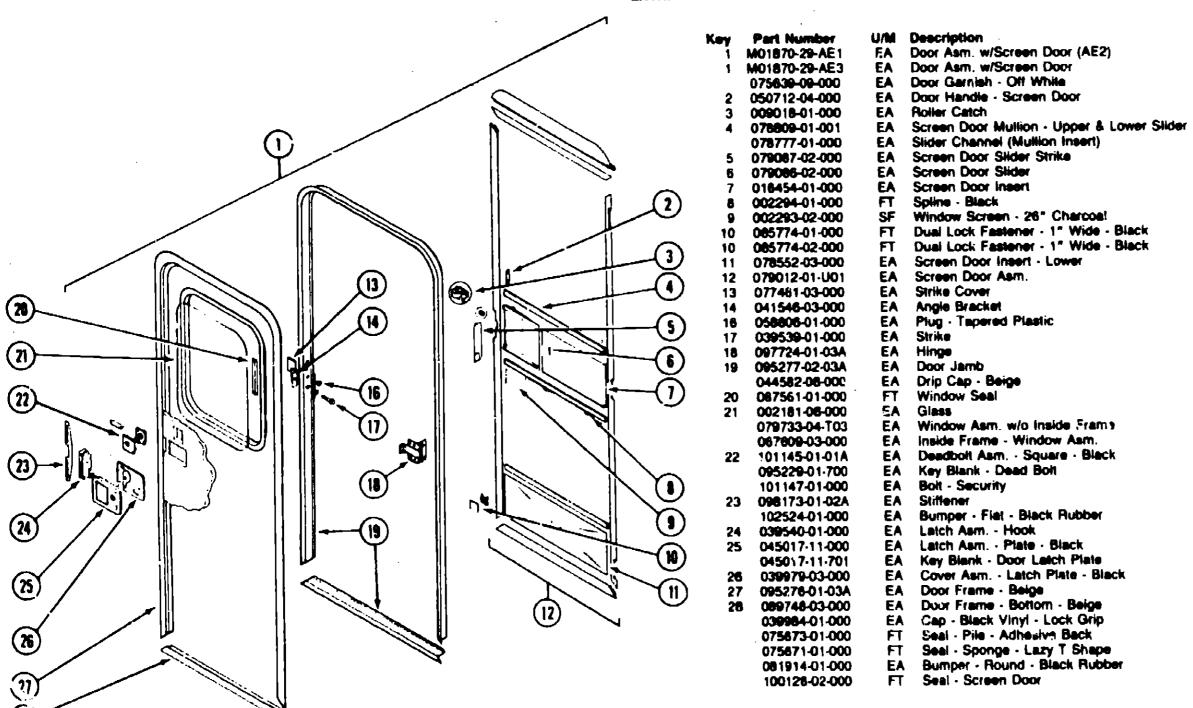
Key	Part Number	U/M	Description
1	M03044-02-Y70	EA	Insert Asm Compartment Doors - 4' x 8' - Gray - Fiberglass/Styrofoam
3	081801-03-000	EA	
4	084075-05-000	EA	
5	081067-02-000	EA	
ē	086809-02-000	ĒΑ	
7	086810-02-000		Bracket
•	000G11-08-12T	EA	
8	085730-02-000	_	
8	085730-04-000	EA	
9	052424-03-000		
10		EA	_
11			Twist Lock Asm.
12	· · · · · · · · · · · · · · · · · · ·	EA	Frop Rod Asm.
12	072917-01-000	EA	Prop Rod Asm Generator Door
	039984-01-000	EA	'
	092489-01-000	EA	
	092639-01-000	EA	' = . =' . [*]
		EA	
	062628-01-000		Snap Grommet - 3/8" - Generator Door
	008386-01-000	EA	Such diminist - as - denerate page

1990 ITASCA TABLE OF CONTENTS

INTRODUCTION	A-01 - A-02
ABBREVIATIONS	A-03
ALPHABETICAL/GROUP REFERENCE	A-04 - A-06
ICM27RQ	A-07 - E-15
IKM40RQ	E-17 - 1-22

A-07 - A-08
A-09 - A-11
A-12 - A-13
A-14 - A-18
A-10 - B-06
8-07 - B-18
B-19 · B-21
B-22 · C-02
C-03 - C-06
C-97 - C-15
C-19 - C-19
C-2U - C-21
C-22 - C-23
C-24 - U-06
D-06
D-10 - D-12
D-13 - D-14
D-15 - D-17
D-18 - E-18

ENTRANCE DOOR

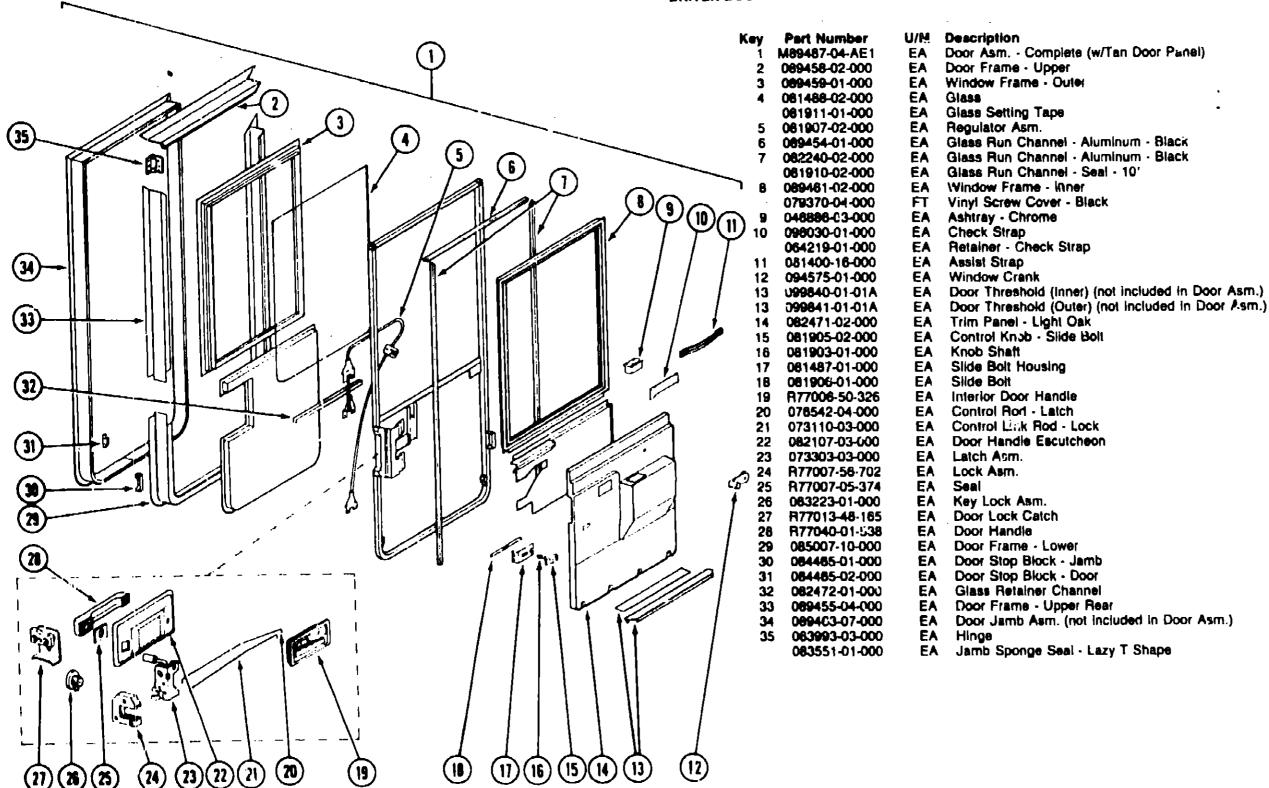


1990 ITASCA TABLE OF CONTENTS

NTRODUCTION	A-01 - A-02
ABBREVIATIONS	A-03
ALPHABETICAL/GITOUP REFERENCE	A-04 - A-06
CM27RQ	A-07 - E-15
KM40RQ	E-17 - 1-22

Floor Plan	A-07 - A-08
Accessories Group	A-09 - A-11
Bath Group	A-12 - A-13
Budroom Group	A-14 - A-18
Chassis Group	A-19 - B-06
Curtain, Cushion & Pad Group	8-07 - B-18
Dinette Group	B-19 - B-21
Driver's Compartment Group	B-22 - C-02
Electrical Group	C-03 - C-06
Exterior Body Group	C-07 - C-15
Galley Group	C-16 - C-19
Heating & Air Conditioning Group	C-20 - C-21
Interior Finish Group	C-22 - C-23
Labels Group	C-24 - D-08
LP Group	D-09
Lour.ge Group	D-10 - D-12
Sealants & Fasteners Group	D-13 - D-14
Water & Sewage Group	D-15 - D-17
Window, Vent & Exterior Door Group	D-18 - E-15

DRIVER DOOR

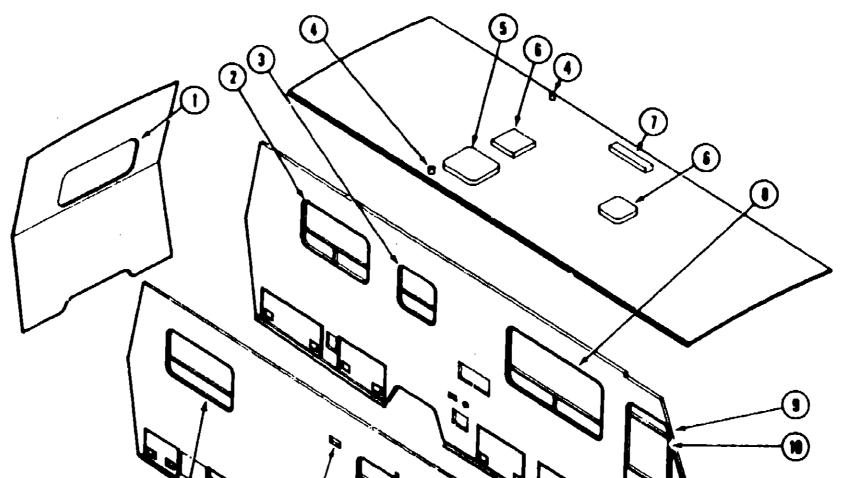


1990 HASCA TABLE OF CONTENTS

NTRODUCTION	A-01 - A-02
ABBREVIATIONS	A-03
ALPHABETICAL/GROUP REFERENCE	
ICM27RQ	A-07 - E-15
IKM40RO	E-17 - 1-22

Floor Plan	A-07 - /\-08
Accessories Group	A-09 - /\-11
Bath Group	A-12 - A-13
Bedroom Group	A-14 · A-18
Chassis Group	A-19 - U-06
Curtain, Cushion & Pad Group	B-07 - B-18
Dinette Group	B-19 - B-21
Driver's Compartment Group	B-22 - C-02
Electrical Group	C-03 - C-06
Exterior Body Group	C-07 - C-15
Galley Group	C-18 - C-19
Heating & Air Conditioning Group	C-20 · C-21
Interior Finish Group	C-22 - C-23
Labels Group	C-24 - D-06
LP Group	D-09
Lounge Group	D-10 - D-12
Sealants & Festeners Group	D-13 - D-14
Water & Sewage Group	D-15 - D-17
Window, Vent & Exterior Door Group	D-18 - E-15
THE PART AND THE PROPERTY OF STREET	_ , ,-

WINDOW, VENT & EXTERIOR DOOR GROUP (CONTINUED) WINDOWS & VENTS



1990 ITASCA TABLE OF CONTENTS

A-01 - A-02 INTRODUCTION A-03 **ABBREVIATIONS** ALPHABETICAL/GROUP REFERENCE A-04 - A-08 A-07 - E-15 ICM27FIQ E-17 - 1-22 KM40FQ

1990 ICM27RQ INDEX

loor P!an	A-07 - A-08
execaories Group	A-09 - A-11
ath Group	A-12 - A-13
edroom Group	A-14 - A-18
hessis Group	A-19 - B-05
Curtain, Cushion & Pad Group	B-07 - B-18
Sinette Group	B-19 - B-21
river's Compartment Group	B-22 - C-02
lectrical Group	C-03 - C-06
interior Body Group	C-07 - C-15
Saliey Group	C-16 - C-19
leating & Air Conditioning Group	C-20 - C-21
merior Finish Group	C-22 · C-23
abels Group	C-24 - D-08
.P Group	D-09
ounge Group	D-10 · D-12
Seciante & Fasteners Group	D-13 - D-14
Water & Sewage Group	D-15 · D-17
Window, Vent & Exterior Coor Group	D-18 - E-15
WHILLIAN TOUR & CAMEROL COOL GROUP	D-10 - E-13

Floor P!an	A-07 - A-08
Accessories Group	A-09 - A-11
Bath Group	A-12 - A-13
Bedroom Group	A-14 - A-18
Chasais Group	A-19 - B-06
Curtain, Cushion & Pad Group	B-07 - B-18
Dinette Group	B-19 - B-21
Driver's Compartment Group	B-22 - C-02
Electrical Group	C-03 - C-05
Exterior Body Group	C-07 - C-15
Gailey Group	C-16 - C-19
Heating & Air Conditioning Group	C-20 - C-21
Interior Finish Group	C-22 · C-23
Labels Group	C-24 - D-08
LP Group	D-09
Lounge Group	D-10 · D-12
Seclants & Fasteners Group	D-13 - D-14
Water & Sewage Group	D-15 - D-17
Window. Vent & Exterior Coor Group	D-18 - E-15
TANDOM. TONIL & CALMING DOOR GIOOP	J L

Window Asm. - Escape (w/o inside frame)

Roof Vent Pipe Can 083558-02-000 EA Skylight Panel - Outer 000507-01-000 EA Skylight Panel - Inner 080508-01-000 EΑ Roof Vent - Non-Powered 000302-01-Y12

078526-03-Y12 074816-06-000

2

Roof Vent - Powered (Bath) (US) 090393-01-Y12 Roof Vent - Powered (Bath) (CSA) 054469-08-000 Roof Vent - Powered (Optional) 084079-06-000

U/M Description

Inside Frame

Root Verst Cap - Retrigerator 084073-02-000 EA Roof Vent Base - Refrigerator 084073-04-000 EA Window Asm. - Double Tipout (w/o inside frame) 092234-03-Y12

Inside Frame 090893-09-01A EΑ EA Window Asm. - Vista (w/o inside frame)

089619-02-X14 089727-06-000 Inside Frame

Door Glass Only - Rollup 081486-02-000 10 Window Asm. - Stant (w/o inside frame) 099933-01-Y12 11

Inside Frame 099932-01-01A 11 088793-02-000

Windshield Glass - Driver (Molding Trim - See Exterior Body Group) Windshield Glass - Passenger (Molding Trirn - See Exterior Body Group) 088793-01-000 13 Window Asm. - Stant Slider (w/o inside frame) 089807-01-X14 14

Insue Frame w/Slider Screen 069603-01-AB1 14

Window Asm. - Vista (w/o inside frame) 15 069619-01-X14 EA

EA Inside Frame 089727-05-000 15 EA Window Asm. - Single Tipout (w/o inside frame) 082235-06-Y12 16

Inside Frame 090963-06-01A Window Asm. - Entrance Door (w/o inside frame)

079733-04-103 17 EA Inside Frame 067±09-03-000

EA Window Asm. - Horizontal Slider (w/o Inside Frame) 098647-06-705

EA Inside Frame 088647-06-704

EA Vent w/Door - Range Hood 002008-02-03A

EA Window Asm. - Single Tipout w/o Inside Frame 002235-05-Y12

EA Inside Frame 090883-05-01A

① 7). (3) (5) (5) (5) (5) (5) (6) 16 14 (13)

BEDROOM DOUBLE TIPOUT WINDOW

Key	Part Number	U/M	Description
Ī	092234-01-Y12		Window Asm Double Tipout
	090893-07-01A	EA	Inside Frame (not included w/Window Assembly)
2	035302-02-000	ĒA	Operator Drive
3	090025-01-000		Extension - Window Knob (not included w/Window Assembly)
4	067052-02-000		Window Knob - Beige (not included w/Window Assembly)
	009371-01-000		Screw - Window Knob (not include: w/Window Assembly)
4	101290-01-01A	EA	•
	101299-01-01A		Screw - Window Knob - Brass (not included w/Window Assembly)
	101209-01-01A	CA	SCIEW - MILLOOM MILLOO - DIESS (LOC LUCINOSO MILLOOM VINCINOS WITHOUT AND CONTRACT OF THE PROPERTY OF THE PROP

(CONTINUED) WICOW (CONTINUED)

Key	Part Number	U/M	Description
5	083227-06-000	EA	Torque Tube Asm.
6	100168-01-000	EA	Screen Clip
7	100234-62-807	EA	Screen Asm Right Side (Mustrated)
	100234-01-807	EA	Screen Asm, - Left Side (Not Hustrated)
8	066616-51-001	EA	Torque Tube Siesve
9	060218-03-000	SF	Window Screen - 12"
	100240-01-000	FT	Window Screen Spline
10	068803-01-01A	EA	Multion - Black
11	083228-06-000	EA	Torque Tube Asm.
12	084068-20-000	EA	Glass - 2.9 mm x 234.7 mm x 517 mm
13	066762-01-000	EA	Window T-Nut
14	068927-03-000	EA	Seal - Rubber
15	084473-01-000	EA	Seal - Rubber
16	086763-01-000	EA	Screw - #10 - 32 x 1/4" PTH
17	097578-01-000	EA	Connecting Rod Asm.
	084453-01-000	EA	Plastic Washer08 x .50 x .135
	085315-01-000	EA	Shoulder Rivet
	081649-01-000	EA	Snap Ring Clip
18	084453-02-000	EΑ	Plastic Washer + .06 x .50 x .25
19	089913-01-000	EA	Hinge
20	035302-01-000	EA	Operator Drive
21	084067-01-000	FT	Seal - Sponge Rubber
22	069640-06-000	FŤ	Ribbon Seal (not included w/Window Assembly)

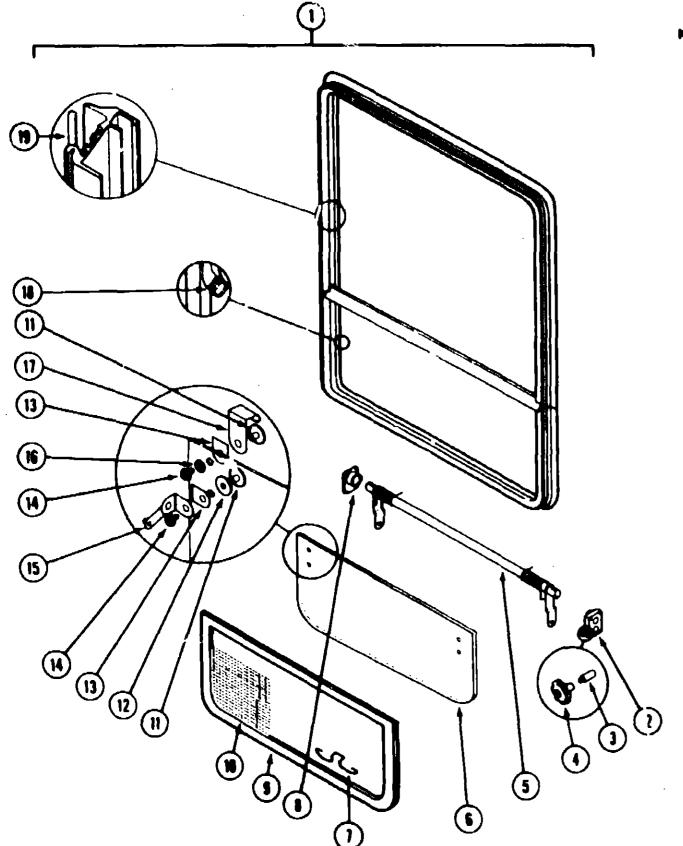
DINETTE DOUBLE TIPOUT WINDOW

	• :		DWELLE DOWNER IN OUT AUTOM
Key	Part Number	U/M	Description
ī	092234-03-Y12	EA	Window Asm Double Tipout
	090893-09-01A	EA	
2	035302-02-000	EA	Operator Drive
3	090025-01-000	EA	Extension - Window Knob (not included w/Window Assembly)
4	067052-02-000	EA	
	069371-01-000	EA	Screw - Window Knob (not included w/Window Assombly)
4	101290-01-01A	EA	Window Knob - Brass (not included w/Window Assembly)
	101289-01-01A	EA	
5	063227-06-000	EA	Torque Tube Asm.
6	100168-01-000	EA	Screen Clip
7	100234-06-B07	EA	Screen Asm Right Side (Illustrated)
	100234-05-B07	EA	Screen Asm Left Side (Not Illustrated)
8	088816-51-001	EA	Torque Tube Sleeve
9	080218-03-000	SF	Window Screen - 12"
	100240-01-900	FT	Window Screen Spline
10	088803-01-01A	EA	Multion - Black
11	063228-08-000	EA	Torque Tube Asm.
12	084068-22-000	EA	Glass - 2.9 mm x 234.7 mm x 758.5 mm
13	086762-01-000	EA	Window T-Nut
14	068927-03-000	EA	
15	084473-01-000	S.A.	
16	086763-01-000	EA	Screw - #10 - 32 x 1/4" PTH
17	097578-01-000	EA	
	084453-01-000	EA	
	085315-01-000	EA	
	081649-01-000	EA	
· 18	084453-02-000	EA	Plastic Washer08 x .50 x .25
19	-	EA	Hinge
20		EA	
21	084067-01-000	Fī	Seal - Sponge Rubber
22	069640-06-000	FT	Ribbon Seal (not included w/Window Assembly)

1990 ITASCA TABLE OF CONTENTS

INTRODUCTION	A-01 · A-02
ABBREVIATIONS	
	A-03
ALPHABETICAL/GROUP REFER	ENCE A-04 - A-06
ICM27FIQ	A-07 - E-15
KM40FIQ	E-17 - 1-22

Floor Plan	A-07 - A-08
Accessorius Group	A-09 - A-11
Beth Group	A-12 - A-13
Bedroom Group	A-14 - A-18
Chassis Group	A-19 - B-06
Curtain, Cushion & Pad Group	B-07 - B-18
Dinette Group	B-19 - B-21
Driver's Compartment Group	B-22 - C-02
Electrical Group	C-03 - C-06
Exterior Body Group	C-07 - C-15
Galley Group	C-18 - C-19
Heating & Air Conditioning Group	C-20 - C-21
Interior Finish Group	C-22 - C-23
Labels Group	C-24 - D-08
LP Group	D-09
Lounge Group	D-10 - D-12
Sealants & Fasteners Group	D-13 - D-14
Water & Sewage Group	D-15 - D-17
Window, Vent & Exterior Door Group	D-18 - E-15



SEDROOM SINGLE TIPOUT WINDOW

Key	Parl Number	U/M	Description
1	092235-06-Y12		Window Asm Single Tipout
	000003-05-01A		Ineide Frame (not included w/Window Assembly)
2			Operator Drive
3	009439-06-000	EA	Extension - Window Knob (not included w/Window Assembly
4	009439-05-000	EA	Window Knob - Black (not included w/Window Assembly)
	009439-07-000	EA	Screw - Window Knob (not included w/Window Assembly)
5	063150-13-000		Torque Tube Asm.
6	084066-18-000	EA	Glass - 2.9 mm x 234,7 mm x 724.5 mm
7	100166-01-000		Screen Clip
8	081354-01-000		Tarque Tube Sleeve
9	1 00235-02-8 07	EA	Screen Aem.
10	080218-03-000	SF	Vfindow Screen - 12"
	100240-01-000		Window Screen Spline
11	086762-01-000	AE	Window T-Nut
12	068927-03-000	EA .	Seal - Rubber
13	064473-01-000	EA	Seal - Hubber
14	066763-01-000	EΑ	Screw - #10 - 32 x 1/4" PTH
15	097578-01-000	EA	Connecting Rod Asm.
	084453-01-000	EA	Plastic Washer06 x .50 x .135
	085315-01-000	EA	Shoulder Rivet
	081649-01-000	EA	Snap Ring Clip
16			Picatic Washer06 x .50 x .25
17	000913-01-000		Hinge
18		FT	•
19	069640-06-000	FT	Ribbon Sealer (not Included w/Window Assembly)
			BATH SINGLE TIPOUT WINDOW
Key	Part Number	U/M	Description
1	092235-10-Y12	ÉA	Window Asm Single Tipout

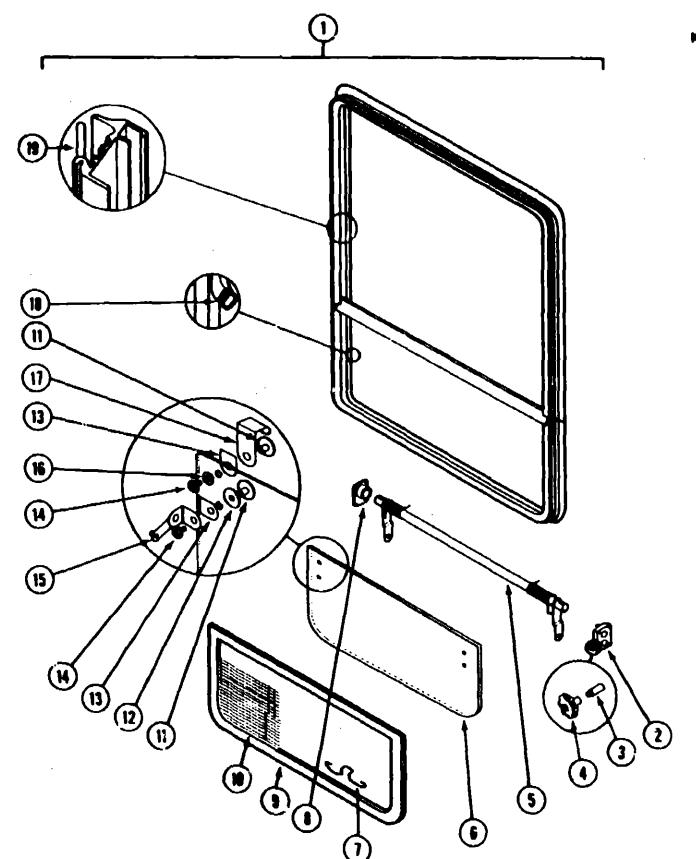
1990 ICM27RQ INDEX

1990 ITASCA
TABLE OF CONTENTS

INTRODUCTION A-01 - A-02
ABBREVIATIONS A-03
ALPHABETICAL/GROUP REFERENCE A-04 - A-08
ICM27RQ A-07 - E-15
IKM40RQ E-17 - I-22

Floor Plan	A-07 - A-08
Accessories Group	A-09 · A-11
Bath Group	A-12 - A-13
Bedroom Group	A-14 - A-18
Chassis Group	A-19 - B-08
Curtain, Cushion & Pad Group	B-07 - B-18
Dinette Group	B-19 - B-21
Driver's Compartment Group	B-22 - C-02
Electrical Group	C-03 - C-06
Exterior Body Group	C-07 - C-15
Galley Group	C-16 - C-19
Heating & Air Conditioning Group	C-20 · C-21
Interior Finish Group	C-22 · C-23
Labels Group	C-24 - D-06
LP Group	D-09
Lounge Group	D-10 - D-12
Sealants & Fasteners Group	D-13 - D-14
Water & Sewage Group	
	D-15 · D-17
Window, Vent & Exterior Door Group	D-18 - E-15

y	Part Number	U/M	Description
1	092235-10-Y12	ÉA	Window Asm Single Tipout
	690393-15-01A	EA	Inside Frame (not included w/Window Assembly)
2	035302-02-000	EA	Operator Drive
3	090025-01-000	EA	Extension - Window Knob (not Included w/Window Assembly)
4	067052-02-000	EA	Window Knob - Beige (not included w/Window Assembly)
	089371-01-000	EA	Screw - Window Knob (not included w/Window Assembly)
4	101290-01-01A	EA	
	101269-01-01A		Screw - Window Knob - Brass (not included w/Window Assembly)
5	063150-09-000		Torque Tube Asm.
6	084068-14-000		Glass - 2.9 mm x 234.7 mm x 381.5 mm
7	100168-01-000		Screen Clip
8	001354-01-000		Torque Tube Sieeve
9	100235-04-807	EΑ	
0	060216-03-000	SF	Window Screen - 12"
	100240-01-000		Window Screen Spline
1	006762-01-000		Window T-Nut
12	068927-03-630		Seal - Rubber
13			Seal - Rubber
14	086763-01-000		Screw - #10 - 32 x 1/4" PTH
15	097579-01-000		Connecting Rod Asm.
_	084453-01-000		Plastic Wesher • .06 x .50 x .135
	085315-01-000	£Α	Shoulder Rivet
	081649-01-000	EA	
16	084453-02-000	EA	
17	989913-01-000	EA	
18		FT	
19		FT	
_			• • • • • • • • • • • • • • • • • • • •



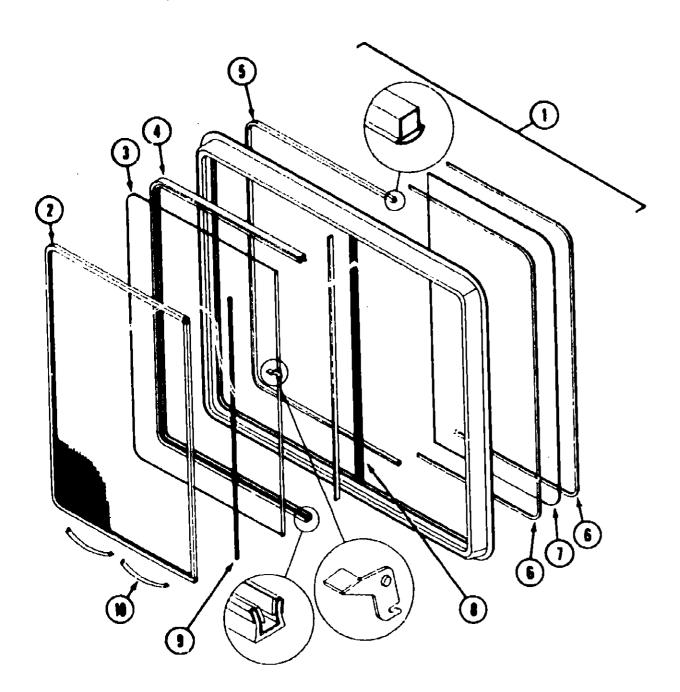
LOUNGE SINGLE TIPOUT WINDOW

Key	Part Number	UAL	Description
Ì	082235-06-Y12	EA	Window Asm Single Tipout
	090693-06-01A	EA	inside Frame (not included w/Window Assembly)
2	034302-02-000	EA	Operator Drive
3	090025-01-000	EA	Extension - Window Knob (not Included w/Window Assembly)
4	067052-02-000	EA	Window Knob - Beige (not included w/Window Assembly)
	089371-01-000	EA	Screw - Window Knob (not included w/Window Assembly)
4	101290-01-01A	EA	Window Knob - Bress (not included w/Window Assembly)
	101269-01-01A	EA	Screw - Window Knob - Brass (not included w/Mindow Assembly)
5	083150-14-000	EA	Torque Tube Asm.
. 6	084068-19-000	EA	Gless - 2.9 mm x 234.7 mm x 558.5 mm
7	100168-01-000	EA	Screen Clip
6	081354-01-000	EA	Torque Tube Sies.a
9	100235-06-807		Screen Asm.
10	060216-03-000	SF	V/indow Screen · 12"
	100240-01-000	FT	Window Screen Spline
11	066762-01-000		Window T-Nut
12	068927-03-000	EA	Seal - Rubber
13	064473-01-000	EA	Seel - Rubber
14	086763-01-000	EA	Screw - #10 - 32 x 1/4" PTH
15	097578-01-000	EA	Connecting Rod Asm.
	084453-01-000	EA	Plestic Washer06 x .50 x .135
	065315-01-000	EA	Shoulder Rivet
	061649-01-000	EA	Snap Ring Clip
16	084453-02-000	EA	Plastic Washer + .06 x .50 x .25
17	089913-01-000	EA	Hinge
16	084067-01-000	FT	Seal - Sponge Rubber
19	069640-06-000	FŤ	Ribbon Sealer (not included w/Window Assembly)

1990 ITASCA TABLE OF CONTENTS

INTRODUCTION	A-01 - A-02
ABBREVIATIONS	A-03
ALPHABETICAL/GROUP REFERENCE	A-04 - A-06
ICM27RQ	A-07 - E-15
IKM40RQ	E-17 - 1-22

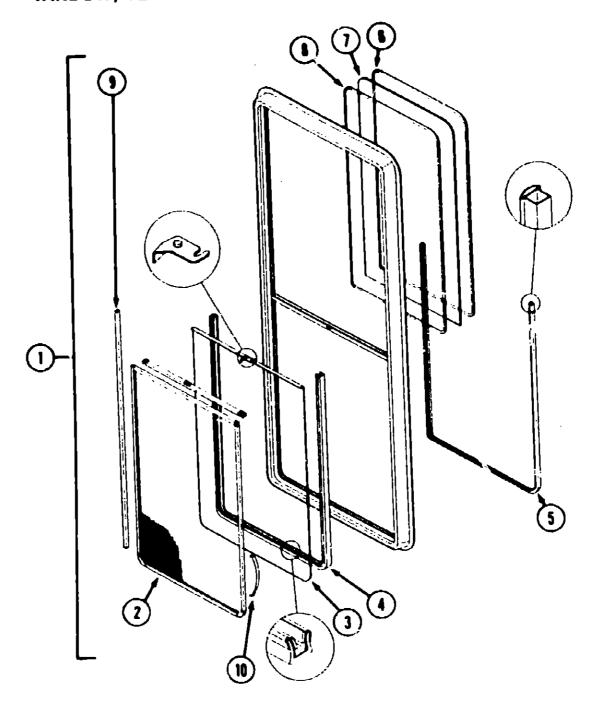
loor Plan	A-07 - A-08
ccessories Group	A-09 - A-11
leth Group	A-12 - A-13
ledroom Group	A-14 - A-18
Theseis Group	A-19 - B-06
Curtain, Cushion & Pad Group	B-07 · B-18
Pinette Group	B-19 · B-21
Priver's Compartment Group	B-22 · C-02
lectrical Group	C-03 · C-06
Interior Body Group	C-07 · C-15
Salfey Group	C-16 - C-19
lesting & Air Conditioning Group	C-20 · C-21
nterior Finish Group	C-22 - C-23
abels Group	C-24 - D-08
.P Group	D-09
ounge Group	D-10 - D-12
Sealants & Fasteners Group	D-13 - D-14
Vater & Sewage Group	D-15 · D-17
Window, Vent & Exterior Door Group	D-18 - E-15
THE PARTY OF THE PROPERTY OF T	2-10 - E-13



QALLEY WINDOW

Key	Part Number	U/M	Description
1	098646-06-705	EA	Window Asm Single Slider - Black (w/o inside frame)
	098647-06-704	۶á	Inside Frame (not included in assembly)
2	36647-06-703	EΑ	Streen Asm.
3	098647-06-702	ĒA	Sliding Glass w/Latch
	098644-01-700		Latch Repair Kit
4	098644-01-708	FT	Channel (Glass Slide)
5	098644-01-706	FT	Weatherstrip
6	098644-01-705	FT	Glazing Strip
7	098647-06-700		Glass - Stationary
8	000647-06-701	EA	_ *
9	098644-01-711	FT	Weather Strip
10	098844-01-713	EA	Screen Clips
	098644-01-701	ĒA	Splice Plate
	000514-01-710		Screen Track

WINDOW, VENT & EXTERIOR DOOR GROUP (CONTINUED)



BATH SLIDER WINDOW

Key	Part Number	U/M	Description
1	090644-01-715	EA	Window Asm Slider - Black (w/o Inside Frame)
•	098644-01-714	EΑ	Inside Frame (n/4 included in assembly)
2	098644-01-712	EA	Screen Asm.
3	096644-01-709	EA	Sliding Glass 1 //Letch
_	098644-01-700	EA	Latch (ispair hit
4	098644-01-708	FT	Channel (Glass Slide)
5	098644-01-706	FT	Weatherstrip
6	098644-01-705	FT	Glazing Strip
7	098644-01-704	EA	Stationary Glass
8	098644-01-707	EA	Locking Řail
9	098644-01-711	FT	Weatherstrip
10	098644-01-713	EA	Screen Clips
	098644-01-701	EA	Splice Plate
	098644-01-710	FT	Screen Treck

1990 ITASCA TABLE OF CONTENTS

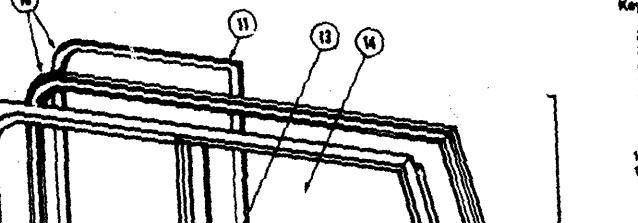
INTRODUCTION	A-01 - A-02
ABBREVIATIONS	A-03
ALPHABETICAL/GROUP REFERENCE	A-04 - A-06
ICM27RQ	A-07 - E-15
HKM40RQ	E-17 - 1-22

1990 ICM27RQ INDEX

Floor Plan	A-07 - A-08
Accessories Group	A-09 - A-11
Bath Group	A-12 - A-13
Bedroom Group	A-14 - A-18
Chassis Group	A-19 - B-06
Curtain, Cushion & Pad Group	B-07 - B-18
Dinette Group	B-19 - B-21
Driver's Compartment Group	B-22 - C-02
Electrical Group	C-03 - C-06
Exterior Body Group	C-07 - C-15
Galley Group	C-16 - C-19
Heating & Air Conditioning Group	C-20 - C-21
Interior Finish Group	C-22 · C-23
Labels Group	C-24 - D-08
	D-09
LP Group	
Lounge Group	D-10 - D-12
Sealants & Fasteners Group	D-13 - D-14
Water & Sewage Group	D-15 - D-17
Window Vent & Exterior Door Group	D.18 . F.15

E-10

SLANT SLIDER WINDOW - PASSENGER

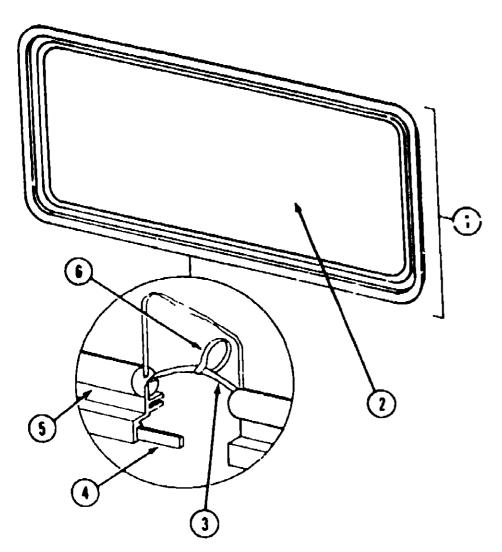


¥	Part Humber	WM	Description
1	000007-01-X14	EA	
è	086296-01-000	EA	Clines - Sidder
3	042077-01-000	FT	Channel - Westherstrip - Glass Run - 1/5" Glass
4	069640-06-000	FT	Seel (not included in Window Asm.)
5	050218-02-000	FT	
_	002349-03-203	EÀ	and the second s
6	041928-02-000	FT	
7		64	Fin Gent . 46" Pile Helofit
	073740-01-000		histon Mullion - Slider Window - Black - wifin Seal
9	084170-07-000	£.4	Inside Frame Astn w/Slider Screen
10			
11	089802-01-X14	EA	
	016310-01-000	EA	
	002291-02-000	SF	Screen - 18" Churcoal
	002298-02-000	FT	Spilne - Charcoal
	078384-01-000	EA	Skder Boreen Track - Top
	078365-01-000	EA	
4.7		EA	· · · · · · · · · · · · · · · · · · ·
13	057856-11-000	EA	
14		EA	Window Block - 1/8" x 3/18" x 1"
	002328-01-000	CA CA	Feit Pad - 3/8" Dia.
	023320-01-000		the contract of the contract o
	079824-01-000	FT	Seal - C-Fold50"

1990 ITASCA TABLE OF CONTENTS

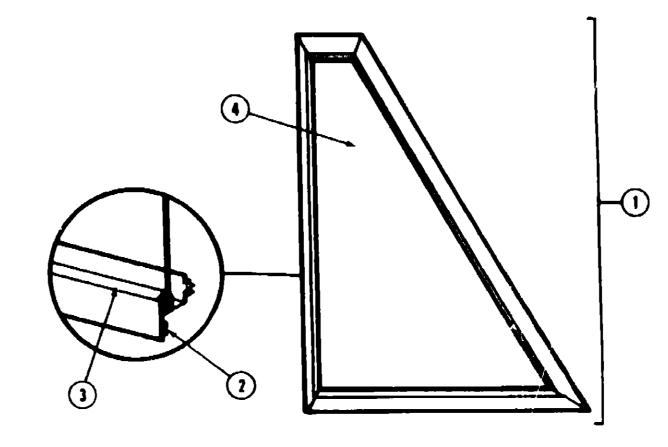
INTRODUCTION	A-01 - A-02
ABBREVIATIONS	A-03
ALPHABETICALIGNOUP REFERENCE	A-04 - A-06
ICM27RO	A-07 - E-15
IKM4LAQ	E-17 - 1-22

Floor Plan	A-07 - A-08
Accessories Group	A-09 - A-11
Bath Group	A-12 - A-13
Bedroom Group	A-14 - A-18
Chassis Group	A-19 - B-06
Curtain, Cushion & Pad Group	8-07 - 8-18
Dinette Group	B-19 - B-21
Driver's Compartment Group	8-22 - C-02
Electrical Group	C-03 - C-06
Exterior Body Group	C-07 - C-15
Galley Group	C-18 - C-19
Heating & Air Conditioning Group	C-20 - C-21
Interior Finish Group	C-22 - C-23
Labels Group	C-24 - D-06
LP Group	0-09
Lounge Group	0-10 - D-12
Saulants & Fasteners Group	D-13 - D-14
Water & Sawage Group	D-15 - D-17
Window, Vent & Exterior Door Group	D-18 - E-15



ESCAPE WINDOW

Key	Part Number	U/M	Description
1	078528-03-Y12	EA	Window Asm - Escape - Black (w/o inside frame)
•	074816-06-000	EA	Inside Frame - Escape Window - Black (not included in assembly)
2	076337-08-000	EA	Glass
3	002285-01-000	FT	Filler - Weatherstrip - Black
4	069640-06-000		Sealer Ribbon - 5/16" Bead (not included in assembly)
5	002282-06-000	FT	Weatherstrip - 125" Black
•	006199-01-000	EA	Label - Exit - Escape Window
6	077068-01-702	EA	Pull Tape - Escapo Window



1990 ITASCA TABLE OF CONTENTS

INTRODUCTION A-01 · A-02
ABBREVIATIONS A-03
ALPHABETICAL/GROUP REFERENCE A-04 · A-08
ICM27RQ A-07 · E-15
IKM40RQ E-17 · I-22

SLANT WINDOW - DRIVER

NOT.		O: m	Secripion .
í	099933-01-Y12	EΑ	Window Asm - Stant (w/o inside frame)
•	099932-01-01A	EΑ	Inside Frame - Black (rat included in assembly)
2		FT	Ribbon Seal - 5/16" Bead (not included in assembly)
_	050216-02-000	FT	Spline - Glass - 19" - Black
4		EA	Glass - Slant - 19" x 29 11" x 13 98"
-	002328-01-000	EA	
			VISTA WINDOW - DRIVER
Key	Part Number	UM	Description
,	089619-02-X14	EA	Window Asm - Vista (w/o in.ade frame)
	069727-06-000	EA	Inside FRame - Black (not included in #ssembly)
	089301-01-000	EA	Glass - Vista Window - Driver Side
	050216-02-000	FT	
	002328-01-000	EA	Window Block - 1/6" x 3/16" x 1"
	069640-06-000	FT	Ribbon Seel - 5/16" Beed (not included in assembly)
			VISTA WINDOW - PASSENGER
Kav	Part Number	U/M	Description
,	089619-01-X14	EA	Window Asm - Vieta (w/o inside frame)
	069727-05-000	EA	Inside Frame - Black (not included in assembly)
	089301-01-000	EA	Glass - Vista Window - Passengrir Side
	050216-02-000	FT	Spine - Glass - ,19" - Black
	002326-01-000	EA	
	069640-06-000	FT	Ribbon Sect - 5/16" Beed (not included in assembly)

1990 ICM27RQ INDEX

A-07 - A-08
A-09 - A-11
A-12 - A-13
A-14 - A-18
A-19 - B-06
B-07 - B-18
B-19 - B-21
B-22 - C-02
C-03 - C-06
C-07 - C-15
C-16 - C-19
C-20 - C-21
C-22 - C-23
C-24 - D-08
D-09
D-10 - D-12
D-13 - D-14
D-15 - D-17
D-18 - E-15

E-13

NON-POWERED ROOF VENT

			NON-YEAR HOUSE VENT
Key	Part Number	U/M	Description
	090392-01-Y12	EA	Roof Vent Asm Non-Powered - w/o Screen
	061384-01-000	EA	Cover - Roof Vent
	052639-01-001		Hinge
	000440-01-000	EA	Lift Mechanism
	009439-01-000	_	Crank
	00 9439- 02-000		Knob
	009439-03-000		Extension
	009439-04-000		Screw - B - 32 x 1 1/4" POH
	002825-01-000		Weatherstrip
	078786-01-Y12		Screen Asm.
	002291-02-000		Screen - 16" - Charcoal
	002298-02-000	FT	Spline
			POWERED ROOF VENT (OPTIONAL)
Key	Part Number	U/M	Description
•	084079-06-000	EA	Powered Roof Vent
	084079-01-700	EA	Cover - Roof Vent
	084079-07-701	EA	Screen Aam.
	084079-01-702	EA	Arm Lift Asm.
	084079-01-703		Crank Knob
	084079-01-704	EA	Fan
	084079-01-705	EA	Motor
	084079-01-706		12 Volt Wire Plug
	084079-01-707	EΑ	Safety Switch
	084079-01-708		Reverse Switch
	084079-01-709	EΑ	3 Speed Switch
	084079- 01-710		Wall Thermostat
	084079- 01-711	EA	H-Molding (Motor Mount)
	<u>.</u>		POWERED ROOF VENT (BATH) (USA)
Key	Part Number	U/M	Description
	090393-01-Y12	EA	Powered Roof Vent
	051384-01-000	EA	Cover - Roof Vent
	052639-01-001	EA	Hinge
	002825-01-000	EA	Weatherstrip
	048648-01-000	EA	Motor Asm 12 Volt
	048649-01-000	EA	6" Plastic Fan - 6 Bladed
	008195-01-000		Push Button Switch
	009440-01-000		Lift Mechanism
	009439-01-000		Crank
	009439-02-000		Knob
	009439-03-000		Extension
	009439-04-000		Screw - 8 - 32 x 1 1/4" POH
	078785-01-Y12		Screen Asm.
	002291-02-000		Window Screen - 16" Charcoal
	002298-02-000	FT	Spline
			POWERED ROOF VENT (BATH) (CSA)
Ke	Part Number	U/N	i Descriptiun
•	064469-08-000		Powered Roof Vent
•	 The illustrated p 	arts bre	akdown for this item is provided on the Common Items Fiche.

1990 ITASCA TABLE OF CONTENTS

ALPHABETICAL/GROUP REFERENCE A-04 - A-08 ICM27RQ A-07 - E-15	INTRODUCTION ABBREVIATIONS	A-01 - A-02 A-03
	ICM27FQ IKM40FQ	A-07 · E-15 E-17 · I-22

1990 ICM27RQ INDEX

Floor Plan	A-07 - A-08
Accessories Group	A-09 - A-11
Bath Group	A-12 - A-13
Bedroom Group	A-14 - A-18
Chassis Group	A-19 - B-06
Curtain, Cushion & Pad Group	B-07 - B-18
Dinette Group	B-19 - B-21
Driver's Compartment Group	B-22 - C-02
Electrical Group	C-03 - C-06
Exterior Body Group	C-07 - C-15
Galley Group	C-16 - C-19
Heating & Air Conditioning Group	C-20 - C-21
Interior Finish Group	C-22 - C-23
Labels Group	C-24 - D-08
LP Group	D-09
Lounge Group	D-10 - D-12
Secients & Fasteners Group	D-13 - D-14
Water & Sewage Group	D-15 - D-17
Window, Vent & Exterior Door Group	D-18 - E-15
TENTON, THE EXTENDS DOOR COULD	ft-10 . E-13

E-16