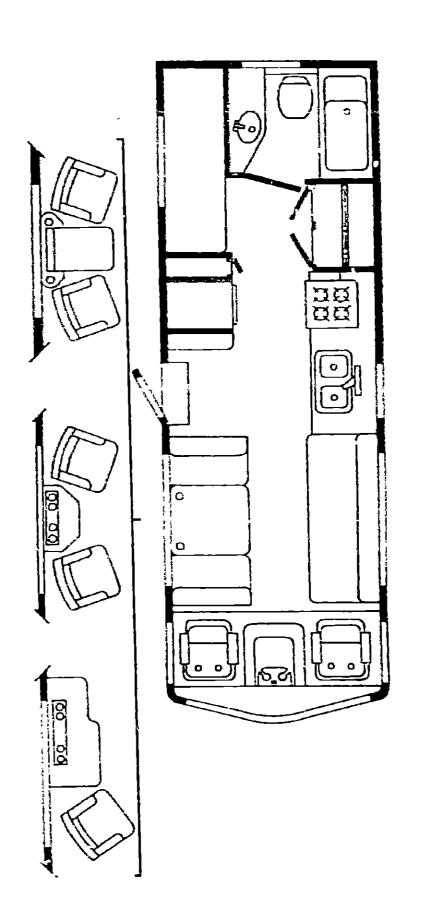
1985 ICN26RH



1985 ITASCA TABLE OF CONTENTS

 IC420RG
 A-01 - B-24

 IC/IF421RB
 C-01 - E-04

 IC424RB
 E-05 - G-06

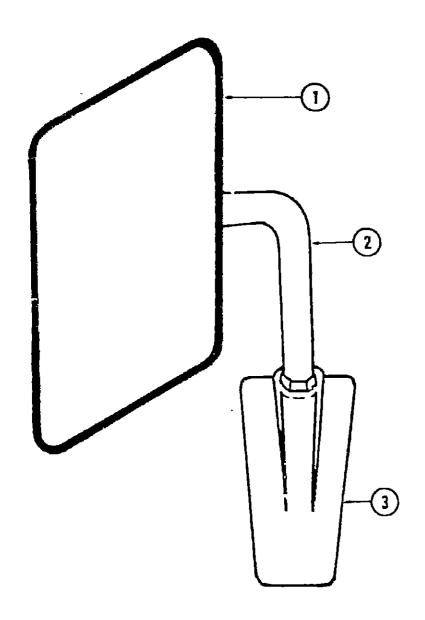
 ICN28RH
 G-07 - I-12

1985 ICN26RH INDEX

Floor Plan	G-07 - G-08
Accessories Group	G-09 - G-11
Bath Group	G-12
Chassis Group	G-13 - G-14
Curtain, Cushion & Pad Group	G-15 - G-20
Dinette Group	G-21 - G-22
Driver's Compartment Group	G-23 - H-01
Electrical Group	H-02 - H-04
Exterior Body Group	H-05 - H-11
Galley Group	H-12 - H-14
Heating & Air Conditioning Group	H-15 - H-16
Interior Finish Group	H-17 - H-18
LP Group	H-19
Lounge Group	H-20 - H-21
Water & Sewage Group	H-22 - H-23
Window, Vent & Exterior Door Group	H-24 - 1-12

G-7

ACCESSORIES GROUP



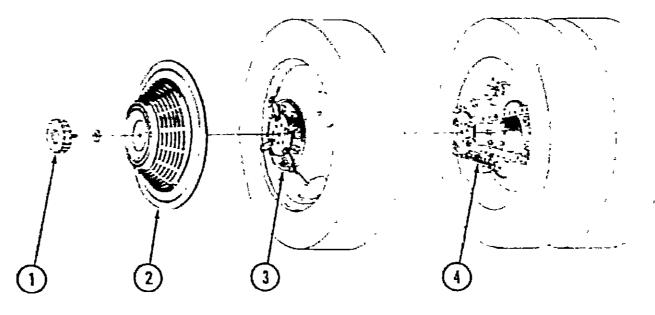
EXTERIOR MIRRORS

e y	Part Number	U/M	Description
1	049347-01-000	ĒΑ	Mirror Head - 7 1/2" x 10 1/2"
2	049348-03-000	EA	Arm - Low Mount Mirror - Black
3	049944-04-000	EΑ	Bracket - Mirror - Outside - Black
•	065116-01-000	EA	Mirror - West Coast - Double - Passenge
•	065116-02-000	EA	Mirror - West Coast - Double - Driver
•	006043-01-000	EA	Mirror - Convex - Adhesive Back
•	Not illustrated		

RADIO & RELATED COMPONENTS

Key	Part Number	U/M	Description
•	031105-01-000	EA	Antenna - Radio - Side Mount
	031105-01-700	EA	Antenna Holder - Radio - Upper
	064792-01-000	EA	Grille - Speaker - 5.25" - w/Mesh - Brown
	075903-01-000	EA	Radio - AM/FM/MPX w/Cassette
	075904-01-000	EΑ	Radio - AM/FM/MPX w/Cassette - Electronic Tuning
	073741-02-000	EA	Speaker - 4" x 6" - Oval
	073431-01-000	EA	Speaker - 5.25 - 3/Way (Pair)
	064791-01-000	ĒA	

ACCESSORIES GROUP (CONTINUED)



1985 ITASCA TABLE OF CONTENTS

1C420RG	A-01 - B-24
IC/IF421RB	C-01 - E-04
1C424RB	E-05 - G-06
ICN26BH	G-07 - 1-12

WHEEL COVER & MOUNTING HARDWARE

Key	Part Number	U/M	Description
i	054082-02-000	EA	Retaining Nut - Delmet - Wheel Cover
2	073426-01-700	EΑ	Wheel Cover - Bolt On - 16" x 16.5" - Delmet (1)
3	073426-04-700	EA	Retention Bracket Asm Wheel Cover Support - Heavy Duty - Front (1)
4	073426-04-701	EA	Retention Bracket Asm Wheel Cover Support - Heavy Duty - Rear (1)
•	073426-04-000	EA	Retention Bracket Asm Wheel Cover Support - Heavy Duty - (Set/4)
•	Not illustrated		

ELECTRIC STEP ASSEMBLY

Key	Part Number	U/M	Description
,	075461-01-000	EA	Electric Step Asm. w/Light
	075461-01-700	EA	Motor
	041250-01-000	ĒΑ	Door Switch
	075461-01-704	EA	Under Step Control Unit
	075461-01-705	EΑ	4-Way Plug (Dash End)
	075461-01-706	EΑ	Kill Switch
	075461-01-707	EA	Step Light
	075461-01-708	EA	4-Way Plug (Control Box End)
	075461-01-709	EA	90 Degree Plug
	075461-01-710	EA	Gear
	075461-01-711	EΑ	Drive Link
	075241-01-000	EΑ	Support Asm Step
	075723-02-000	ĒA	Block - Support Spacer w/Holes

GENERATORS & COMPONENTS

Key	Part Number	U/M	Description
-	054429-01-000	ĘΑ	Generator - Onan - 4.0 kw
	052168-01-000	EΑ	Generator - Onan - 4.25 kw
	054433-01-000	EΑ	Generator - Onan - 6.5 kw
	069229-01-000	EA	Generator - Kohler - 4.5 kw
	072332-01-000	EΑ	Generator - Kohler - LP - 4.5 kw
	701629-02-000	£Α	Installation Package
	024732-01-016	EA	Tailpipe - 1.5" O.D. x 43.50"
	057753-01-000	EA	Muffler - Generator - w/Spark Arrestor - Nelson
	007057-01-000	EΑ	Insulation - Fiberglass - 1"

Floor Plan	G-07 - G-08
Accessories Group	G-09 - G-11
Bath Group	G-12
Chassis Group	G-13 - G-14
Curtain, Cushion & Pad Group	G-15 - G-20
Dinette Group	G-21 - G-22
Driver's Compartment Group	G-23 - H-01
Electrical Group	H-02 - H-04
Exterior Body Group	H-05 - H-11
Galley Group	H-12 - H-14
Heating & Air Conditioning Group	H-15 - H-16
Interior Finish Group	H-17 - H-18
LP Group	H-19
Lounge Group	H-20 - H-21
Water & Sewage Group	H-22 - H-23
Window, Vent & Exterior Door Group	H-24 - I-12

ACCESSORIES GROUP (CONTINUED)

MISCELLANEOUS ACCESSORIES

tey.	Part Number	U/M	Description
,	054185-22-000	EA	Owners Manual - 1985 - Itasca & Winnebago
	076319-01-000	ĒĀ	Antenna - TV - (Wineguard Antenna)
	076319-03-000	FÎ	Coaxial Cable - 75 Ohm (Wineguard Antenna)
	076319-04-000	ĒΑ	Connector & Ferrule (\Vineguard Antenna)
	076319-09-000	EA	Wall Plate/Receptacle - Brown (Wineguard Antenna)
	076319-05-000	ĒΑ	Wallplate - Power Supply - Ivory
	076319-06-000	EA	Adapter - Cable Roof Plate
	076319-07-000	EA	Waliplate - Power Supply - Brown
	076319-08-000	EA	Waliplate - Receptacle - Ivory
	076319-09-000	EA	Wallplate - Receptacle - Brown
	017516-01-000	EΑ	Mud Flap w/Holes - 14" x 18" - Black
	041944-03-000	EA	Fire Extinguisher - 5BC
	041944-02-000	EA	Bracket - Fira Extinguisher
	075922-01-000	EA	Microwave Oven - Litten - 1450
	078977-01-000	EΑ	Bracket Asm Microwave - Right
	078977-02-000	EA	Bracket Asm Microwave - Left
	076253-02-000	EA	Bracket Asm Microwave - Bottom (2 required)
	075922-03-000	EA	Trīm Ring - Microwave Oven
	075922-04-000	EA	Air Exhaust Duct - Microwave Oven
	079940-01-000	EΑ	Ladder Asm
	079940-02-000	EA	Luggage Rack Asm.
	080752-05-000	EA	Steering Wheel - Custom
	080752-06-000	EA	Adapter Hub - Steering Wheel
	080752-07-000	EA	Horn Button - Steering Wheel
	080752-08-000	EA	Screw - Steering Wheel - Custom
	0 6 7130-01-000 076930-01-000	EA EA	Ladder Step
	067125-01-000	EA	End Cap - Ladder Step Sland Off - Rack & Ladder Asm
	064093-01-000	EA	Luggage Carrier Assembly - 14" x 30" x 60" - Plastic
	039881-01-000	ĒA	Catch & Strike - Luggage Carner
	072365-01-000	EA	Speed Control Package - Electric - Diesel - Dana
	072366-01-700	EA	Hex Fittings
	072355-01-701	EA	Cable Only
	072366-01-702	EA	Vacuum Regulator
	072366-01-703	EA	Control Switch & Lever Asin.
	069629-01-000	ĒA	Speed Control Package - Electric Dana
	059629-01-700	EA	Regulator Asm Electric
	069629-01-701	EA	Vacuum Valve & Electric Switch
	069629-01-702	EA	Control Switch & Lever Asm.
	069629-01-703	EA	Harness Asm. (Main Wiring)
	069629-01-704	ĒΑ	Generator Switch
	069629-01-705	E٨	
	074481-01-000	EA	
	074483-01-000	ξA	· · · · · · · · · · · · · · · · · · ·
	072852-01-000	EA	
	079664-02-000	EA	
	079664-01-000	EA	
	006069-01-000	EA	
	007038-01-000	EA EA	
	080208-01-000 080208-02-000	EA EA	
	006113-01-000	EA	
	079941-01-000	EA	
	049347-01-000	EA	
	049348-03-000	EA	
	049944-04-000	EA	
	006043-01-000	EA	
	077966-01-000	EA	
	077966-02-000	EA	
			a 3

BATH GROUP

BATH CABINETRY

Кеў	Part Number M78695-02-T09 M01842-01-T09 076073-01-000 076353-01-T03 M01879-01-T03 077358-02-T09 M78459-27-T09	U/M EA EA EA EA EA EA EA	Description Cabinet Asm Vanity - w/o Countertop & Doors Countertop Asm Vanity Cabinet - Victorian Onyx Cabinet Asm Medicine - w/o Door or Hardware Door Asm Medicine Cabinet w/Mirror - 16.1" x 30.1" - w/o Hardware Door Asm Bath - 77" x 25.5" - w/o Hardware Drawer Asm Lavatory Door Asm Lavatory - w/o Hardware	1985 ITASCA TABLE OF CONTENT	·s
			BATH HARDWARE	IC/20RG IC/1F421RB	A-01 - B-24 C-01 - E-04
Key	Part Number M01817-01-T03 075242-02-000 031558-01-000 031558-01-700 011048-02-000 075606-01-000 076137-01-000 066435-01-000 066435-01-000 069735-01-000 011069-02-000 011056-02-000 011083-01-000 039341-02-000 075452-01-000 075452-01-000	UTA EAAAAAAAAAAAAAAAAAAAAAAAAAAAAAAAAAAA	Description Bathtub Asm. w/Strainer Faucet - Tub & Shower - Antique Brass Faucet - Tub & Shower - CSA Adapter - Shower Hose/Faucet Shower Head - w/60" Hose Vacuum Breaker - 1/8 MPT - Nylon - Snower Head Shower Panet - Faucet - Plastic Trim - Jamb - Bathtub Asm. Strainer - Bathtub Asm. Strainer - Bathtub Asm. Nut - Strainer - Plastic - Bathtub Asm. Slip Nut - 1.5" Tail Piece - Bathtub Asm. Washer - Tait Piece - 1.5" - Plastic - Bathtub Asm. Tail Piece - 1.5" x 1.25" x 4" - Brass - Bathtub Asm. Sink - Oval - Ivory Plastic Faucet - Lavatory - Antique Brass Faucet - Lavatory - CSA Tail Piece w/Stopper - 1.25" x 5" - Plastic - Sink Toilet - Thetford - Aqua Magic - Ivory - 8420 SH Tissue Holder - Antique Brass Towel Bar - 18" - Antique Brass Towel Ring - Antique Brass	IC424RB ICN26RH	E-05 - G-06 G-07 - 1-12
	052563-03-T03 058335-02-000	EA EA	Towel Rack Asm Wood Latch - Bathroom Door - w/o Lock	1985 ICN26RH INDE	X
••	009112-01-000 059777-01-000 075680-01-000 009150-01-000 058331-05-000 057671-01-000 066433-01-000 071632-01-000 The illustrated pa	EA EA EA EA EA EA	Flange - 1" Closet Rod Hinge - Overlay - Antique Brass - Bath Door Closet Rod - Adjustable Warp Guard - 64" Mirror - Tempered Glass - 12" x 26" Screw Cover - #8 - Antique White Cup Hook - Bright Hamper Bag - 49" - w/Elastic akdown for this item is provided on the Common Items Fiche.	Floor Plan Accessories Group Bath Group Chassis Group Curtain, Cushion & Pad Group Dinette Group Driver's Compartment Group Electrical Group Exterior Body Group Galley Group Heating & Air Conditioning Group Interior Finish Group LP Group Lounge Group Water & Sewage Group Window, Vent & Exterior Door Group	G-07 - G-08 G-09 - G-11 G-12 G-13 - G-14 G-15 - G-20 G-21 - G-22 G-23 - H-01 H-02 - H-04 H-05 - H-11 H-12 - H-14 H-15 - H-16 H-17 - H-16 H-19 H-20 - H-21 H-22 - H-23

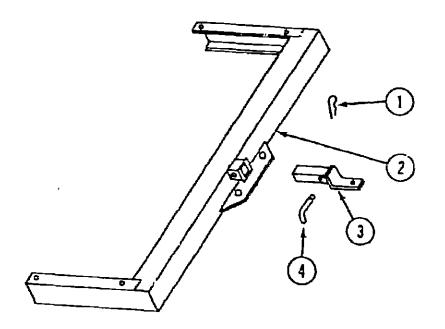
G-11 G-12

CHASSIS GROUP

MISCELLANEOUS CHASSIS

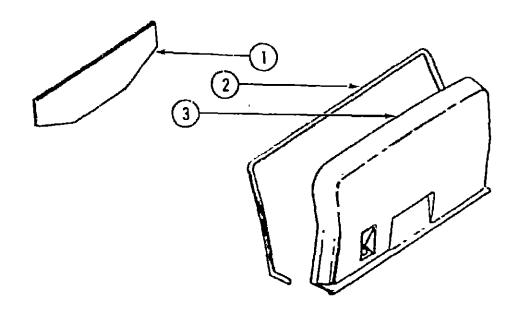
y	Part Number	U/M	Description
	047441-01-000	ΕA	Battery Terminal - Horizontal Lug
	075723-01-000	EA	Block - Switch - Spacer w/o Holes
	075570-02-000	EA	Bracket - Bumper - Rear
	077852-01-000	EA	Bracket - Front Bumper
	073352-01-000	EA	Bracket - Lisense Plate - Front
	072359-01-000	EA	Bottle - Expansion Coolant
	077850-04-000	EA	Bumper - Front - Plain
	077850-05-000	EA	
	077850-09-000	EA	Bumper - Front - Chrome
	078584-03-000	EA	Bumper - Rear - Dark Gray
	078584-08-000	EA	Bumper - Rear - Chrome
	007125-07-000	EA	Clamp Asm Muffler - 2.25"
	007125-01-000	EA	Clamp Asm Muffler - 1.62"
	010497-01-000	EA	Clamp - Close - 5/8 I.D.
	007161-01-000	EΑ	Clamp - Hose - Spring Type 112
	062401-01-000	EA	Clamp - Hose - Wormgear22" I.D. x 1" I.D.
	052401-02-000	EA	Clamp - Hose - Wormgear - 1.56" 1.D 2.5" 1.D.
	062401-03-000	EA	Clamp - Hose - Wormgear25" I.D 1" I.D.
	052401-04-000	EA	Clamp - Hose - Wormgear69" I.D 1.25" I D.
	062401-05-000	EA	Clamp - Hose - Wormgear - 2" I.D :1" I.D.
	062401-06-000	EA	Clamp - Hose - Wormgear22" I.D. • .62" I.D.
	023146-01-000	EA	Clamp - Screw Type - 4"
	024490-G1-000	EA	Compartment - Power Cord - Black Flastic
	071656-01-000	EA	Cover - Radiator - Rear
	071657-01-000	ĒΑ	Cover - Radiator - Rear Back (Fan Shroud)
	020167-03-000	EA	Dirt Guard - Rear Wheel
	024138-01-000	EA	Hose - Fuel - 5/16" I.D. SAE 30RI
	006113-01-000	EA	Jack - Hydraulic - 6 Ton - w/Handle
	080208-02-000	EA	Leverage Bar - 21" - Lug Wrench
	080208-01-000	EA	Lug Wrench - 1.06" x 1.0"
	064962-02-000	EA	Rim - Wheel - 16 x 6.00 - 8 Hole Chev.
	075145-06-000	EA	Shield - Heat Muffler
	079942-01-000	EA	Shock Absorber - Stabilizer - Front
	079942-02-000	EA	Strock Absorber - Stabilizer - Rear
	079942-07-000	EA	. Bracket - Mounting Stabilizer
	063977-03-000	EA	Step Asm Driver Door
	063977-08-000	EA	Step Asm Passenger Door
	024652-01-700	EA	Step Asm Entry
	076241-02-000	EA	Support Asm Electric Step
	061-11-03-000	EA	Tailpipe Extension - 2 25" x 10.5"
	06/:450-04-000	EA	Tiedown - Battery
	040546-01-000	EA	Tire - 7.50" x 16 - 8 Ply Poly
	U50273-01-000	EA	
	052431-02-000	EA	
	080212-07-000	EA	
	051377-01-000	ĒΑ	
	057724-01-000	EA	Wheelwell - Plastic
	008343-01-000	EA	Wire Tie - 6"

CHASSIS GROUP (CONTINUED)



TRAILER HITCH

Key	Part Number	U/M	Description
1	034513-01-000	EA	Pin - Hitch - 3/16 Wire
2	077617-01-000	EA	Drawbar Asm.
3	077613-01-000	EA	Drawbar - Ball Mount
4	034512-01-000	EA	Locking Pin - Drawbar



Key	Part Number	U/M	Description
1	077395-01-000	EΑ	Dust Shield
2	073090-01-000	EΑ	Cover Seal
3	079166-01-T09	EA	Cover Asm.
•	077408-01-000	ĒΑ	Lock Asm Cov
•	Not illustrated		

1985 ITASCA TABLE OF CONTENTS

IC420RG	A-01 - B-24
IC/IF421RB	C-01 - E-04
IC424RB	E-05 - G-0 5
ICN26RH	G-07 - I-12

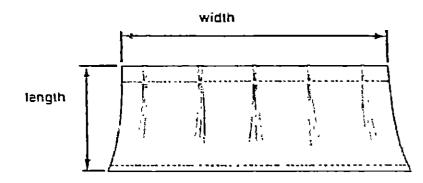
Floor Plan	G-07 - G-08
Accessories Group	G-09 - G-11
Bath Group	G-12
Chassis Group	G-13 - G-14
Curtain, Cushion & Pad Group	G-15 - G-20
Dinette Group	G-21 - G-22
Driver's Compartment Group	G-23 - H-01
Electrical Group	H-02 - H-04
Exterior Body Group	H-05 - H-11
Galley Group	H-12-H-14
Heating & Air Conditioning Group	H-15 - H-16
Interior Finish Group	H-17 - H-18
LP Group	H-19
Lounge Group	H-20 - H-21
Water & Sewage Group	H-22 - H-23
Window, Vent & Exterior Door Group	H-24 - I-12

CURTAIN, CUSHION & PAD GROUP

NOTICE

In order to assist our Parts Sales Dept. in providing interior software items, please include the senal number and the color code number from the vehicle certification label when ordering. This label is located on the left sidewall at the end of the dash (A-Body), or on the driver's door latch plate (C-Body).

An example of a color code number is P31, which designates an overall color scheme of a particular unit. The color listed after the item description on the microfiche, indicates the overall unit color. Order the item you desire according to unit color code.



NOTE:

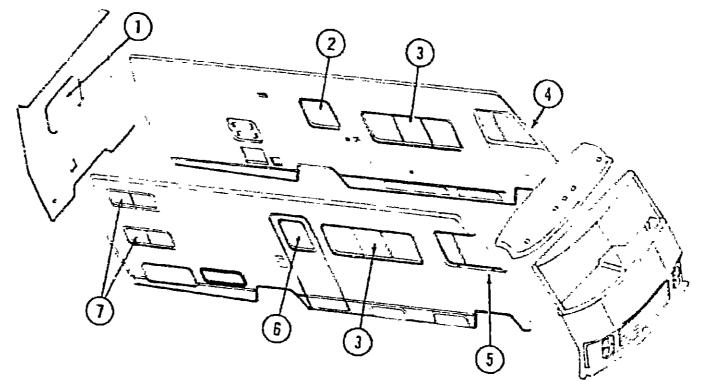
Use this illustration when determining length and width measurements for curtains. You will note the width measurement is taken on the top of the curtain with the curtain fully extended. The length measurement is taken from top to bottom.

CURTAIN HARDWARE

Key	Part Number 079946-01-000 078846-02-000 056001-01-000 056002-01-000 056003-02-000 056003-03-000 056115-01-000 048394-01-000 048395-01-000	U/M EA EA EA EA EA EA YD YD	Track - Curl Track - Curl Bracket - Si Bracket - Di Bracket - Di Bracket - Di Bracket - Di Pull - Windon Tape - Clea Tape Hook	lain - Front Wrapard tain - Front Wrapard	ght eft niversal Brass s (Velcro)	
	1		2	(3)	4	5

Key	Part Number	U/M	Description
1	029130-01-000	EΑ	Socket - Snap Fastener
2	029155-01-000	EA	Cap - Snap156" Dia. x .17" Barre
3	029156-01-000	EA	Socket - Snap Fastener
4	029092-01-000		Stud - Nickel Finish
5	029093-01-000		Eyelet - Nickel Finish

CURTAIN, CUSHION & PAD GROUP (CONTINUED)



1985 ITASCA TABLE OF CONTENTS

IC420F.G	A-01 - B-24
IC/IF421RB	C-01 - E-04
IC424RB	E-05 - G-0 ô
ICN26RH	G-07 - I-12

CURTAINS, VALANCES, SHADES & TIEBACKS

Key	Part Number	U/M	Description	
ĺ	078377-13-000	EA	Woven Wood Shade - 32" Wide x 26" - Beige	
1	078377-14-000	EA	Woven Wood Shade - 32" Wide x 26" - Brown	
1	078377-15-000	EA	Woven Wood Shade - 32" Wide x 26" - Blue	
2	078377-04-000	EA	Woven Wood Shade - 28" Wide x 23" - Beige	
2	078377-05-060	EA	Woven Wood Shade - 28" Wide x 23" - Brown	
2	078377-06-000	EA	Woven Wood Shade - 28" Wide x 23" - Blue	
3	079543-02-T09	EA	Curtain Asm 30.5" x 20" (Woven Wood Shades) Beige	
3	079543-02-T10	EΑ	Curtain Asm 30.5" x 20" (Woven Wood Shades) Brown	
3	079543-02-T11	EA	Curtain Asm 30.5" x 20" (Woven Wood Shades) Blue	Floor Pl
3	078377-19-000	EA	Woven Wood Shade - 68" Wide x 29" - Beige	Accesso
3	078377-20-000	FΑ	Woven Wood Shade - 68" Wide x 29" - Brown	Bath Gr
3	078377-21-000	EA	Woven Wood Shade - 68" Wide x 29" - Blue	Chassis
4	073304-32-T0 6	EΑ	Front Wraparound Curtain - 32.5" x 86" - Snap Top - Sand - Left	Curtain
5	073304-31-T06	ĘΑ	Front Wraparound Curtain - 32.5" x 36" - Snap Top - Sand - Right	
•	077591-66-T03	EA	Blackout Curtain - 60" x 50" - Velcro Top - Sand - Left	Dinette
•	077591-05-T03	EA	Blackout Curtain - 50" x 50" - Velcro Top - Sand - Right	Driver's
•	073304-29-T03	EA	Curtain Asm 64" x 40" - Room Divider - Sand	Electric
6	M01681-15-T09	EA	Valance Asm 4.2" x 27.4" - Padded - Beige	Exterior
	M01681-15-T10	EΑ	Valance Asm 4.2" x 27.4" - Padded - Brown	Galley (
	M01681-15-T11	EA	Valance Asm 4.2" x 27.4" - Padded - Blue	Heating
6	079091-28-000	EA	Pull Shade Asm 24" x 40" - Beige	Interior
6	079091-30-000	EΑ	Pull Shade Asm. ~ 24" x 40" - Brown	LP Gro
6	079091-29-000	EA	Pull Shade Asm 24" x 40" + Blue	Lounge
7		EA	Curtain Asm 22" x 17" - Darts w/Velcro - Beige	Water &
7		ĒΑ	Curtain Asm 22" x 17" - Darts w/Velcro - Brown	
7		ĒΑ	Curtain Asm 22" x 17" - Darts w/Velcro - Blue	Window
7		EA		
7	M79625-03-T10	EA		
7	M79625-03-T11	EA		
7	079091-04-000	EA		
7	079091-18-000	EΑ		
7	079091-11-000	EA	= ==	
•	073260-16-T09		Tieback Asm 3" x 20" - Beige	
•	073260-16-T10	EA		
•	073260-16-T11	EA	Tieback Asm 3" x 20" - Blue	

EA Tieback Asm. - Clear - 20"

EA Tieback Asm. - Clear - 6"

1985 ICN26RH INDEX

Floor Plan	G-07 - G-05
Accessories Group	G-09 - G-11
Bath Group	G-12
Chassis Group	G-13 - G-14
Curtain, Cushion & Pad Group	G-15 - G-20
Dinette Group	G-21 - G-22
Driver's Compartment Group	G-23 - H-01
Electrical Group	H-02 - H-04
Exterior Body Group	H-05 - H-11
Galley Group	H-12 - H-14
Heating & Air Conditioning Group	H-15 - H-16
Interior Finish Group	H-17 - H-18
LP Group	H-19
Lounge Group	H-20 - H-21
Water & Sewage Group	H-22 - H-23
Window, Vent & Exterior Door Group	H-24 - I-12

057534-04-000

057534-01-000

Not illustrated

CURTAIN, CUSHION & PAD GROUP (CONTINUED)

FEAR BUNK CUSHIONS

ĸ			
*			

ey	Part Number	U/M	Description (
1	073519-02-T09	EΑ	Cushion - Rear Bunk - 29" x 75 5" - 4.5" - Beige
1	073519-02-T10	ĒΑ	Cushion - Rear Bunk - 29" x 75 5" - 4.5" - Brown
1	073519-02-T11	ĒΑ	Cushion - Rear Bunk - 29" x 75.5" - 4.5" - Blue
	M73519-02-T09	EΑ	Cover - Rear Bunk Cushion - 29" x 75.5" x 4.5" - Beige
	k473519-02-T10	EΑ	Cover - Rear Bunk Cushion - 29" x 75 5" x 4.5" - Brown
	M73519-02-T11	EA	Cover - Rear Bunk Cushion - 29" x 75 5" x 4.5" - Blue

SWIVEL CHAIRS

Key	Part Number	U/M	Description
, 2	073518-13-109	EA	Chair Asm. w/Pillow Back - Swivel/Recline - Beige
2	073518-13-T10	EA	Chair Asm. w/Pillow Back - Swivel/Recline - Brown
2	07351B-13-T11	EA	Chair Asm. w/Pillow Back - Swivel/Recline - Blue
•	075174-02-T09	ΕA	Skirt Asm Swivel Chair - Beige
•	075174-02-T10	EΑ	Skirt Asm Swivel Chair - Brown
•	075174-02-T11	EA	Skirt Asm Swivel Chair - Blue
•	035036-01-000	EΑ	Plate - Tilt & Swivel - Swivel Chair - High Base
•	035036-05-000	EA	Extension - 7" - Swivel Chair
•	035036-04-000	EΑ	Base w/Legs - Swivel Chair
•	Not illustrated		-

DINETTE CUSHIONS

Key	Pari Number	U/M	Description
3	072430-57-T09	EA	Cushien - Dinette Back - 19.2" x 38" x 5" - Beige
3	072430-57-T10	EA	Cushion - Dinette Back - 19.2" x 38" x 5" - Brown
3	072430-57-T11	EΑ	Cushion - Dinette Back - 19.2" x 38" x 5" - Blue
	M72430-57-T09	EA	Cover - Dinette Back Cushion - 19.2" x 38" x 5" - Beige
	M72430-57-T10	EΑ	Cover - Dinette Back Cushion - 19.2" x 38" x 5" - Brown
	MT2430-57-T11	EΑ	Cover - Dinette Back Cushion - 19.2" x 38" x 5" - Blue
4	072430-58-T09	EA	Cushion - Dinette Bottom - 17.5" x 38" x 5" - Beige
4	072430-5E-T10	EΑ	Cushion - Dinette Bottom - 17.5" x 38" x 5" - Brown
4	072430-58-T11	EA	Cushion - Dinette Bottom - 17.5" x 38" x 5" - Blue
	M72430-58-T09	EΑ	Cover - Dinette Bottom Cushion - 17.5" x 36" x 5" - Beige
	M72430-58-T10	ΕÀ	Cover - Dinette Bottom Cushion - 17.5" x 38" x 5" - Brown
	M72430-58-T11	EA	Cover - Dinette Bottom Cushion - 17.5" x 38" x 5" - Blue

SPRUNG COUCH CUSHIONS

Key	Part Number	U/M	Description -
5	073630-04-T69	EΑ	Cushion Asm 3 Pillow Back - 15" x 76" x 5" - Beige
5	073630-04-T10	EΑ	Cushion Asm 3 Pillow Back - 15" x 76" x 5" - Brown
5	073630-04-T11	EA	Cushion Asm 3 Pillow Back - 15" x 76" x 5" - Blue
	M7363C-04-T09	EA	Cover Asm 3 Pillow Back - 15" x 76" x 5" - Beige
	M73630-2-1-T10	EA	Cover Asm 3 Pillow Back - 15" x 76" x 5" - Brown
	M73630-04-T11	EΑ	Cover Asm 3 Pillow Back - 15" x 76" x 5" - Blue
6	073631-05-T09	EA	Cushion Asm 3 Pillow Seat ~ 23.5" x 76" x 5" - Beige
6	073631-05-T10	EΑ	Cushion Asm 3 Pillow Seat - 23.5" x 76" x 5" - Brown
6	073631-05-T11	EΑ	Cushion Asm 3 Pillow Seat - 23.5" x 76" x 5" - Blue
	M73631-05-T09	EA	Cover Asm 3 Pillow Seat - 23.5" x 76" x 5" - Beige
	M73631-05-T10	EA	Cover Asm 3 Pillow Seat - 23.5" x 76" x 5" - Brown
	M73631-05-T11	EA	Cover Asm 3 Pillow Seat - 23.5" x 76" x 5" - Blue
	M01846-01-T09	EA	Front Panel - Left Hand - Beige
	M01846-01-T10	EΑ	Front Panel - Left Hand - Brown
	M01846-D1-T11	EA	Front Panel - Left Hand - Blue
	M01845-02-T09	EΑ	Front Panel - Center - Beige
	M01846-02-T10	EΑ	Front Panel - Center - Brown
	M01846-02-T11	EΑ	Front Panel - Center - Blue
	M01346-03-T09	EA	Front Panel - Right Hand - Beige
	M01046-03-T10	EA	Front Panel - Right Hand - Brown
	M01846-03-T11	EA	Front Panel - Right Hand - Blue

1985 ITASCA TABLE OF CONTENTS

IC420RG	A-01 - B-24
IC/IF421RB	C-01 - E-04
IC424RB	E-05 - G-06
ICN26RH	G-07 - 1-12

Floor Plas	G-07 - G-08
Accessories Group	G-09 - G-11
Bath Group	G-12
Chassis Group	G-13 - G-14
Curtain, Cushion & Pad Group	G-15 - G-20
Dinette Group	G-21 - G-22
Driver's Compartment Group	G-23 - H-0
Electrical Group	H-02 - H-04
Exterior Body Group	H-05 - H-1
Galley Group	H-12 - H-14
Heating & Air Conditioning Group	H-15 - H-16
Interior Finish Group	H-17 - H-1
LP Group	H-1
Lounge Group	H-20 - H-2
Water & Sewage Group	H-22 - H-2
Window, Vent & Exterior Door Group	H-24 - 1-1

CURTAIN, CUSHION & PAD GROUP (CONTINUED)

BUCKET SEATS

ſ	Part Number	U/M	Description
	079300-02-T09	EA	Seat Asm Vinyl - Beige
	079300-02-T10	EA	Seat Asm Vinyl - Brown
	079300-02-T11	EA	Seat Asm - Vinyl - Blue
	M01852-03-T09	EA	Cover Asm Seat Bottom - Vinyl - Beige
	M01862-03-T10	EA	Cover Asm Seat Bottom - Vinyl - Brown
	M01862-03-T11	EA	Cover Asm Seat Bottom - Vinyl - Blue
	M01862-04-T09	EA	Cover Asm Seat Back - Vinyl - Jeige
	M01852-04-T10	EA	Cover Asm Seat Back - Vinyl - Brown
	M01862-04-T11	EA	Cover Asm Seat Back - Vinyl - Blue
	078804-03-T09	ĘΑ	Sezt Asm Granduer - Beige
	078804-08-T10	ÉA	Seat Asm Granduer - Brown
	078804-08-T11	EA	Seat Asm Granduer - Blue
	M01663-03-T09	EA	Cover Asm Bucket Seat Bottom - Beige
	M01863-03-T10	EA	Cover Asm Bucket Seat Bottom - Brown
	M01863-03-T11	EA	Cover Asm Bucket Seat Bottom - Blue
	M01863-04-T09	EΑ	Cover Asm Bucket Seat Back - Beige
	M01863-04-T10	EA	Cover Asm - Bucket Seat Back - Brown
	M01853-04-T11	EA	Cover Asm Bucket Seat Back - Blue
	071126-13-T09	EA	Skirt - Single Bucket - Beige
	071126-13-T10	EA	Skirt - Single Bucket - Brown
	071126-13-T11	EA	Skirt - Single Bucket - Blue
	079281-01-T09	EA	Seat Asm Double Bucket - Beige
	079281-01-T10	EA	Seat Asm Double Bucket - Brown
	079281-01-T11	EA	
	M01874-01-T09	EA	
	M01874-01-T10	EA	
	M01874-01-T11	EA	
	M01874-02-T09	EA	
	M01874-02-T10	EA	-
	M01874-02-T11	EA	
	071690-05-T09	EA	<u> </u>
	071690-05-T10	EA	
	071690-05-T11	EA	
	080243-03-T09	EA	
	050243-03-T10	EA	
	080243-03-T11 080243-04-T09	EA EA	- _
	080243-04-109 080243-04-T10	<u> </u>	
	080243-04-111 M80243-03-T09	EA EA	
	M80243-03-T10	E/	
	M80243-03-T11	E/	
	M80243-04-T09	E/	
	M80243-04-T10	E/	•
	M80243-04-T11	E/	
	080242-05-T09	E/	
	080242-05-T10	E	-
	030242-05-T11	E	
	M60242-02-T09		A Cover Asm Heaurest - Beige
	M80282-02-T10		A Cover Asm Headrest - Brown
	MB0282-02-T11		A Cover Asm Headrest - Blue
		_	

FABRICS, TRIMS & PADS

Key	Part Number	U/M	Description
,	072333-12-000	YD	Fabric - Drapery - Sand
077498-13-000		YD	Fabric w/Pattern - Upholstery - Beige (T09)
	077498-14-000	YD	Fabric w/Pattern - Upholstery - Brown (T10)
	077498-15-000	YD	Fabric w/Pattern - Upholstery - Blue (T11)
	077498-04-000	ΥD	Fabric - Upholstery Accent - Beige (T09)
	077493-05-000	ΥD	Fabric - Upholstery Accent - Brown (T10)
	077498-06-000	YD	Fabric - Upholstery Accent - Blue (T11)
	038421-01-000	YD	Fabric - Mattress Ticking
	052859-01-T03	FT	Trim Asm Accent - Sandrift
	052859-0 6- T03	FT	Trim Asm Accent - Buckskin
	079680-01-000	YD	Vinyl - Expanded - 26 oz Buckskin
	079580-02-000	מץ	Vinyl - Expanded - 26 oz Sandrift
	057550-03-T03	EΑ	Button Asm Nail - #36 - 7/8" Shank - Vinyl
	057550-05-T03	EA	Button Asm - Nail - #35 - 3/8" Shank - Vinyl
	070578-04-T09	EA	Button Asm Screw Stud - #30 - Beige
	070578-04-T10	EA	Button Asm Screw Stud - #30 - Brown
	070578-04-T11	EA	Button Asm Screw Stud - #30 - Blue
	070578-06-T03	EA	Button Asm Scraw Stud - #30 - Buckskin
	071127-06-T09	EΑ	Button Asm Square - =65 - Beige
	071 °27-06-T10	EA	Button Asm Square - =65 - Brown
	071127-06-T11	EA	Button Asm Square - =65 - Blue
	057093-01-T03	EA	Button Asm Nail Back - #60 - Vinyl
	078155-01-000	EA	Strap Asm Cushion
	079144-02-000	EA	Strap Asm Bunk
	078510-01-T03	EA	Pad Asm End Cap - Overhead - Driver - Vinyl
	074549-01-T09	EA.	Pad Asm Dinette Seat Back - Front - Beige
	074549-01-T10	EA	
	074549-01-T11	EA	_ ·
	074549-02-T09	EA	· · · · · · · · · · · · · · · · · · ·
	074549-02-T10	EA	, – –
	074549-02-T11	EA	
	077641-46-000	EA	
	077641-48-000	EA	• • • • • • • • • • • • • • • • • • • •
	077641-50-000	EA	•
	077642-17-000	EA	,
	077642-19-000	EA	
	077642-21-000	ĒΑ	Pad Asm Dinette Wall - Table - Blue (T11)

FRONT OVERHEAD BUNK CUSHIONS

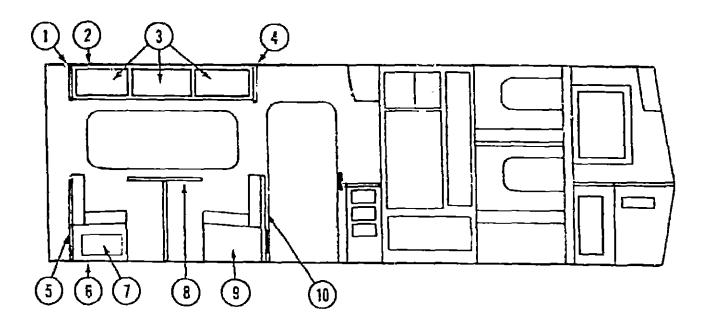
Key	Part Number	U/M	Description
_	079145-04-000	EA	Cushion Asm Front Bunk - 34" x 78" x 4'
	M70145_04_000	FΛ	Cover - Front Bunk Cushion - 34" v 78" v 4"

1985 ITASCA TABLE OF CONTENTS

1C420RG	A-01 - B-24
IC/IF421RB	C-01 - E-04
1C424RB	E-05 - G-06
ICN26RH	G-07 - I-12

Floor Plan	G-07 - G-08
Accessories Group	G-09 - G-11
Bath Group	G-12
Chassis Group	G-13 - G-14
Curtain, Cushion & Pad Group	G-15 - G-20
Dinette Group	G-21 - G-22
Driver's Compartment Group	G-23 - H-01
Electrical Group	H-C2 - H-04
Exterior Body Group	H-05 - H-11
Galley Group	H-12 - H-14
Heating & Air Conditioning Group	H-15 - H-16
Interior Finish Group	H-17 - H-18
LP Group	H-19
Lounge Group	H-20 - H-21
Water & Sewage Group	H-22 - 'H-23
Window, Vent & Exterior Door Group	H-24 - I-12

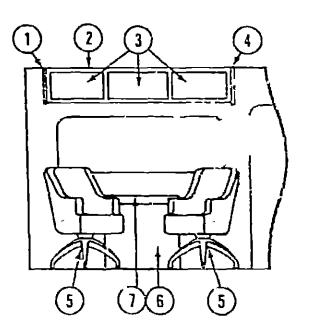
DINETTE GROUP



DINETTE CABINETRY

Key	Part Number	U/M	Description
1	078510-02-T03	EA	Pad - End - Dinette Overhead Cabinet - Left - Brown Vinyl
2	078503-23-T09	EA	Cabinet Asm Dinette Overhead - w/o Doors or Hardwara
3	M78512-05-T09	EA	Door Asm Minette Overhead Cabinet - w/o Hardware
4	078510-01-T03	ΞA	Pad - End - Diriette Overhead Cabinet - Right - Brown Vinyl
5	M01853-03-T03	EA	Cabinet Asm Dinette Back - Lef.
6	M01854-04-T03	EA	Cabinet Asm Dinette Seat - Left
7	M78459-18-T09	EA	Door Asm Dinette Cabinet - w/o Hardware - Left
8	M75501-01-T03	EA	Table Asm Dinette - w/o Hardware - Sunset Oak
9	M01854-01-T03	EA	Cabinet Asm Dinette Seat - Right - w/o Door or Hardware
•	M78459-19-T09	EA	Door Asm Dinette Seat - w/o Hardware - Right
10	M01853-02-T03	EA	Cabinet Asm - Dinette Back - Right - w/o Door or Hardware
٠	053200-05-000	EA	Bracket - Upper Wall Mount - 23.5" - Beige
••	053201-03-000	EA.	Bracket - Table Mount - 23" - Anod.
•	024275-05-000	EA	Rod - Table Lift - 8" x 23.5" - Beige
•	024281-07-000	EA	Bracket - Lower Wall Mount - Beige - 22.12"
•	024276-14-000	EA	Leg Asm Table - Beige - 29.5"
••	054050-01-000	EA	Hinge - Table Leg
	024282-01-000	EA	Brace - Table Leg
**	024283-01-000	EA	Clip - 1" O.D. Tube
•	049493-02-000	EA	Catch - Table Leg - Mounts on Floor - Brown
•	064781-03-000	F.A	Gup Holder - 3.47" O.D. x 2 75" I.D. x 1.5"
•	Not illustrated		
• •	The illustrated p	arts bre	akdown for this item is provided on the Common Items Fiche.

DINETTE GROUP (CONTINUED)



1985 ITASCA TABLE OF CONTENTS

IC420RG	A-01 - B-24
IC/IF421RB	C-01 - E-04
IC424RB	E-05 - G-0 5
ICN26RH	G-07 - I-12

SWIVEL CHAIRS W/FOLD OUT TABLE AND OVERHEAD CABINETRY (OPTION)

Key 1 2 3 4 5	Part Number 078510-02-T03 078508-23-T09 M78512-05-T09 078510-01-T03 035036-04-000 035036-01-000 035036-05-000 M79602-01-T03	U/M EA EA EA EA EA EA	Pad - End - Dinette Overhead Cabinet - Left - Beige Vinyl Cabinet Asm Dinette Overhead - w/o Doors or Hardware Door Asm Dinette Overhead Cabinet - w/o Hardware Pad - End - Dinette Overhead Cabinet - Right - Beige Vinyl Base - w/Leg - Swivel Chair Plate - Tilt and Swivel - Swivel Chair Extension - 7" TT Chair Cabinet Asm Feldout
6		EA	
7	M01937-01-T03 Not Illustrated	EA	Fold Out Table - Sunset

1985 ICN26RH INDEX

Floor Plan	G-07 - G-08
Accessories Group	G-09 - G-11
Bath Group	G-12
Chassis Group	G-13 - G-14
Curtain, Cushion & Pad Group	G-15 - G-20
Dinette Group	G-21 - G-22
Driver's Compartment Group	G-23 - H-01
Electrical Group	H-02 - H-04
Exterior Body Group	H-05 - H-11
Galley Group	H-12 - H-14
Heating & Air Conditioning Group	H-15 - H-16
Interior Finish Group	H-17 - H-18
LP Group	H-19
Lounge Group	H-20 - H-21
Water & Sewage Group	H-22 - H-23
Window, Vent & Exterior Door Group	H-24 - I-12

ENTERTAINMENT CENTER & ICEMAKER

Part Number	U/M	Description
M77808-01-T03	EA	Cabinet Asm Icemaker - w/o Countertop
M01646-01-T09	EA	Countertop Asm Ice Maker - Sunset Oak
M01647-01-T09	EA	Countertop Asm Ice Maker Pullout - Sunset Oak
074489-01-000	EA	Beverage Holder - w/Tray - Oak
076799-01-000	EA	Ice Maker - Black Glass
M77807-02-T03	EA	Cabinet Asm Entertainment Center - w/o Countertop & Hardware
M01649-01-T09	EΑ	Countertop Asm Entertainment Center - Stanset Oak
077807-11-T03	EΑ	TV Stand - Entertainment Center
077773-01-T03	EA	Guide - Wine Glass - Entertainment Center
M78460-12-T03	EA	Door Asm Entertainment Center - Right
M78460-11-T03	EΑ	Door Asm Entertainment Center - Left
053248-02-T03	EA	Table Asm Dinette (Pedestal)
009049-03-000	EA	Table Base - Raised
041194-01-000	EA	Table Base - Flush Mount
009040-02-000	EA	Leg - Pedestal Table - 27.5" x 2 25" O.D Chrome
062046-01-000	EΑ	Clip - Pedestal Leg
	M01646-01-T09 M01647-01-T09 074489-01-000 076799-01-000 M77807-02-T03 M01649-01-T09 077807-11-T03 077773-01-T03 M78460-12-T03 M78460-11-T03 053248-02-T03 009040-03-000 041194-01-000	M77808-01-T03 EA M01646-01-T09 EA M01647-01-T09 EA 074489-01-000 EA 076799-01-000 EA M77807-02-T03 EA M01649-01-T09 EA 0777807-11-T03 EA 077773-01-T03 EA M78460-12-T03 EA M78460-11-T03 EA 053248-02-T03 EA 009040-03-000 EA 041194-01-000 EA

DRIVER'S COMPARTMENT GROUP

DRIVER'S COMPARTMENT GROUP (CONTINUED)

MISCELLANEOUS DRIVER'S COMPARTMENT COMPONENTS

	, middlebatted do britalità do mi Attività do mi diletto				
Key	Part Number	U/M	Description		
1	080085-02-T03	EA	Header Trim Asm Upper		
	040714-01-700	EΑ	Mirror - Inside Rear View - w/Button Support		
	M01113-12-T63	EA	Dash Asm Complete - w/Gauges & Switches (w/o Clock)		
	M01113-13-T03	EA	Dash Asm Complete - w/Gauges & Switches (w/o Clock) - Diesel		
•	038846-01-000	EA	Retainer - Dash - 1" x .25" - w/.188" Dia. Hole		
•	038846-02-000	EΑ	Retainer - Dash - 3" x .17" - w/.140" Dia. Hole		
•	079089-01-000	EΑ	Dash Pad - Passenger - Brown		
•	079088-01-000	, EA	Dash Pad - Drivers - Brown		
•	024990-02-000	EA	Outlet - Defroster w/Swivel - 2" Dark Ernwn		
4	076765-06-000	EA	Sunvisor Asm w/Mirror		
•	076765-05-000	EA	Sunvisor Asm w/o Mirror		
•	040695-02-000	EA	Clip - Sunvisor		
•	074912-01-000	EA	Clip - Sunvisor - Square - Pinch On		
5	039044-01-000		Lower Asm Air Conditioning Adjustable		
6	080355-03-000	ĒΑ	Side Trim - Front - Upper (w/o Bunk)		
•	080856-03-000	EA	Side Trim - Front - Lower (w/o Bunk)		
7	059414-06-000	EΑ	Pad - Sidewall Trim - Passenger - Vinyl		
8		EA	Side Panel - Passenger - Plastic		
•	059467-04-T03	EΑ	Pad - Map Pocket - Passenger - Vinyl		
9	022219-01-000	EA			
•	023892-01-000	EA	Glove Compartment Box - Black Fiberboard		
•	009118-01-000	EA			
•	024598-01-000	EΑ			
•	034303-01-000	EΑ	Glove Compartment Chain - Door		
10	079645-01-000	ĒΑ			
•	075564-01-000	EΑ			
•	039623-01-000	FT	Seal - Engine Cover - Neoprene		
•	Not illustrated				

MISCELLANEOUS DRIVER'S COMPARTMENT COMPONENTS (CONT.)

Key	Part Number	U/M	Description
12	060216-01-000	EΑ	Beverage Tray
13	023834-01-000	EA	Panel - Knee Kick - Bottom of Dash
14	076006-03-000	EA	Bezel - Entertainment Center - w/Radio & Generalor Switch
14	076006-02-000	EA	Bezel - Entertainment Center - w/Radio
15	059198-05-000	EA	Side Panel - Drivers - Plastic
15	064499-02-000	EA	Panel - Drivers Door - Inner - Plastic
•	059467-03-T03	EΑ	Pad - Map Pocket - Driver's - Vinyl
•	050796-01-000	ĒA	Pocket - Ash Tray - Plastic
•	046886-03-990	EΑ	Ash Tray - Chrome
16	071668-01-000	EΑ	Bezel - Control Panel
•	078581-01-000	EA	Trim - Instrument Panel - Front - Passenger
•	078582-01-000	EA	Trim - Instrument Panel - Front - Daver
•	052367-01-000	EA	Cigarette Lighter Asm 12 Volt
•	007041-01-000	EA	Bezel - Cigarette Lighter
•	061424-D1-000	EA	Lamp Asm Map/Gauge
•	061400-06-000	EA	Assist Strap - 12" - Medium Almond
17	059414-05-000	EΑ	Pad - Sidewall Trim - Driver - Vinyl
18	080855-04-000	EA	Side Trim - Front - Upper (w/o Bunk)
•	080856-04-000	ĒΑ	Side Trim - Front - Lower (w/o Bunk)
•	054250-01-007	EA	Support - Dimmer Switch - w/o Holes
•	078579-01-000	EA	Windshield Trim - Interior - Upper - Passenger
•	078579-02-000	EA	Windshield Trim - Interior - Upper - Driver
•	079765-01-000	EA	Windshield Trim - Center
•	079205-01-000	EA	Windshield Trim - Interior - Post - Passenger
•	079205-02-000	EA	
•	Not illustrated		

DASH SWITCHES & GAUGES

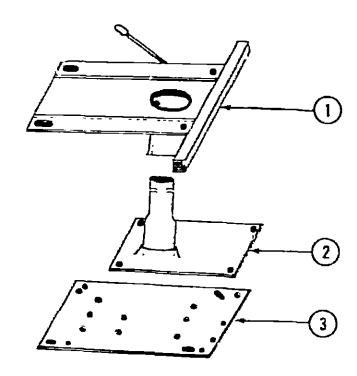
Key	Part Number	U/M	Description
	024461-01-000	EA	Switch - Battery
	024462-01-000	EA	Switch - Battery Condition
	024464-02-000	EA	Switch - Battery - Dual Boost
	024464-01-000	EA	Switch - Washer
	G24465-01-000	EA	Switch - Fuel
	024467-01-000	EA	Switch - Wiper
	024976-01-000	EA	Switch - Generator w/o Circuit Board
	074007-01-000	ËΑ	5 witch - Intermittent - Windshield Wiper
	024459-04-000	ΕÞ	Cauge - Voltmeter
	024460-04-000	ĘΑ	Gauge - Vacuum
	024460-02-000	EA	Mounting Bracket - Vacuum Gauge
	031035-02-000	EA	Gauge - Generator Hourmeter
	072363-01-000	EA	Water Detector Probe - Fuel Line
	072364-01-000	EΑ	Water Detector Module - Fuel Line

1985 ITASCA TABLE OF CONTENTS

IC420RG	A-01 - B-24
IC/IF421RB	C-01 - E-04
IC424RB	E-05 - G-06
ICN26RH	G-07 - 1-12

Floor Plan	G-07 - G-08
Accessories Group	G-09 - G-11
Bath Group	G-12
Chassis Group	G-13 - G-14
Curtain, Cushion & Pad Group	G-15 - G-20
Dinette Group	G-21 - G-22
Driver's Compartment Group	G-23 - H-01
Electrical Group	H-02 - H-04
Exterior Body Group	H-05 - H-11
Galley Group	H-12 - H-14
Heating & Air Conditioning Group	H-15 - H-16
Interior Finish Group	H-17 - H-18
LP Group	H-19
Lounge Group	H-20 - H-21
Water & Sewage Group	H-22 - H-23
Window, Vent & Exterior Door Group	H-24 - I-12

DRIVER'S COMPARTMENT GROUP (CONTINUED)



BUCKET SEAT PEDESTAL & SEAT BELTS

Eey	Part Number	U/M	Description
1	069565-04-000	EA	Plate - Top - Pedestal Asm Single Bucket Seat
1	06 9 585-10-000		Plate - Top - Pedestal Asm Double Bucket Seat
2	069585-08-000	ĒΑ	Plate - Sub - Pedestal Asm Bucket Seat
•	069585-25-000	EA	Hardware Kit - Bolt/Acorn Nut - 4 ea Pedestal Asm.
•	007019-01-000	ĒΑ	Belt Asm Seat - 2" x 84" - Black
•	007021-D1-000	EΑ	Belt Asm Seat - 2" x 90" - Black
•	056271-01-000	EΑ	Belt Asm Seat - 2" x 72" - Black
•	057759-01-000	ĒΑ	Bracket - Seat Belt Washer
•	069246-01-000	EA.	Adjuster Asm Seat - w/Lock
•	069246-02-000	EΑ	Adjuster Asm Seat - w/o Lock
•	Not illustrated		•

FRONT BUNK & PULL DOWN STORAGE

Key	Perl Number	U/M	Description
_	076760-02-000	ĒΑ	Overhead Bunk Hardware (Complete)
	079131-01-T03	EA	Bunk Board Asm.
	079144-02-T03	EA	Bunk Strep
	042541-04-000	EA	Latch Asm w/o Strike - Brass
	042541-05-000	EA	Latch Strike - Brass
	080855-01-000	EΑ	Bunk Trim - Upper Side - Right
	060855-02-000	EA	Bunk Trim - Upper Side - Left
	080356-01-000	EΑ	Bunk Trim - Lower Side - Right
	080856-02-000	EA	Bunk Trim - Lower Side - Left
	079098-01-000	EA	Pivot Asm Spring Loaded - Right (Storage Area)
	07909B-02-000	EA	Pivot Asm Spring Loaded - Left (Storage Area)
	078635-01-T03	EA	Panel Asm Front Bunk

ELECTRICAL GROUP

BULBS

			- • · · ·		
Key	Part Number		Description		
	009220-01-000	EA	Bulb - 12V - 25!W		
	008103-01-000	EA	Bulb - 53		
	008213-01-000 008214-01-000	EA	Bulb - 57 Bulb - 67		
	036195-01-000	FA		1985 ITASCA	
	008215-01-000	EA EA	Bulb - 194 Bulb - 1003		·c
	057479-01-000	EA	Bulb - 1003 Bulb - 1076	TABLE OF CONTENT	5
	063914-01-000	EA.	Bulb - 1139	10 1000	4 01 B 24
	003218-01-000	EA	Bulb - 1141	IC420RG	A-01 - B-24
	037935-01-000	EA	Bulb - 1157	IC/IF421RB	C-01 - E-04
	056288-02-000	EA	Bulb - 9431808	IC424RB	E-05 - G-05
	000220 52 555			ICN26RH	G-07 - I-12
			FUSES & CIRCUIT BREAKERS		
	Dark Marchae	17/84	Paradakan		
Key	Part Number		Description Figure 6.4 = 12 Volt		
	008233-01-000 008234-01-000	EA EA	Fuse - 6 Amp 12 Volt		-
	046893-01-000	EA	Fuse - 10 Amp 12 Volt Fuse - 13 Amp 12 Volt		
	008235-01-000	EA	Fuse - 15 Amp 12 Volt		
	008236-01-000	EA	Fuse - 20 Amp 12 Volt		
	008248-01-000	EA	Fuse - 30 Amp 110 Volt - AGU		
	D08252-01-000	EA	Fuse - 50 Amp 110 Volt		
	056473-02-000	EA	Fuse - 5 Amp Siove Blow		
	056473-01-600	EA	Fuse - 6 1/4 Amp Slow Blow		
	062901-02-000	EA	Fuse - 5 Amp Automotive		
	062901-05-000	EA	Fuse - 15 Amp Automotive		
	008211-01-000	EΑ	Circuit Breaker - 6 Amp 12 Volt		
	008208-01-000	EA	Circuit Breaker - 40 Amp 12 Volt		
	033573-02-000	EA	Circuit Breaker - 15 Amp 12 Volt - w/Mount		
	033573-01-000	EA	Circuit Breaker - 20 Amp 12 Volt - w/Mount		
	044466-03-000	EA	Cîrcuit Breaker - 25 Amp 12 Volt - w/Mount		
	066268-01-000	EA	Circuit Breaker - 30 Amp 12 Voit - w/ldount		
	040051-01-000	FA	Circuit Breaker - 20 Amp 110 Voit - TQL	4005 100100014 1005	
	008297-01-000	EA	Circuit Bigaker - 120 Amp TQL	1985 ICN26RH INDE	X.
	Ç08 29 3-01-000	EA	Circuit Breaker - 130 Amp TQL	Floor Plan	G-07 ∞ G-08
	075735-02-000	EA	Circuit Breaker - 15 Amp 120 Volt (Ground Fault Interrupter)	Accessories Group	G-09 - G-11
	071279-05-000	EA	Circuit Breaker - 20 Amp 120 Volt	Bath Group	G-12
	071279-04-000	EA	Circuit Breaker - 30 Amp 120 Volt	Chasgis Group	G-13 - G-14
	071279-02-000	E.A	Circuit Breaker - 15/15 Amp 120 Volt	Curtain, Cushion & Pad Group	G-15 - G-20
	071279-03-006	EA	Circuit Breaker - 15/20 Amp 120 Volt	Dinette Group	G-21 - G-22
	071279-01-000 071279-06-000	EA EA	Circuit Breaker - 15/30 Amp 120 Vott Circuit Breaker - 30/15 Amp 120 Vott	Driver's Compartment Group	
	071280 01-000	EA	Gircuit Breaker Blank	Electrical Group	G-23 - H-01
	050283-02-000	EA	•	•	H-02 - H-04
	030103 02 000		Onegh bisaker - buss bar	Extenor Body Group	H-05 - H-11
			ISCELLANEOUS ELECTRICAL COMPUNENTS	Galley Group	H-12 - H-14
		-		Heating & Air Conditioning Group	H-15 - H-16
Key	Part Number	11/14	Description	Interior Finish Group	H-17 - H-18
	047338-03-000	EA	Isolator - Dual Battery - 70 Amp.	LP Group	H-19
	038188-01-000	EA	Sciencid - Dual Battery - Relay	Lounge Group	H-20 - H-21
	063739-01-000	EA	_ ·	Water & Sewage Group	H-22 - H-23
	039861-01-000	EA	Sending Unit Kit - Wemac	Window, Vent & Exterior Door Group	H-24 - 1-12
	048812-12-000	, EA		·	
	067762-01-000	EA			
	071278-01-000	EA	Control Center - 32 Amp.		
	071278-02-000	EA	Control Center - 45 Amp.		
	071278-01-700	EA	Door w/Catch - Brown		
	071278-01-701	EA			
	071278-01-702	EA	Label - 45 Amp.		
	071278-01-703	EA	Catch - Door		
			Catch - Door		

ELECTRICAL GROUP (CONTINUED)

WIRE, SWITCHES & RECEPTACLES

			Description
Key	Part Number	U/M	Description Adapter - Power Cord
	008058-01-000	EA EA	Box - Electrical - 3" x 3.5" - Plastic
	008288-01-000 008289-01-000	EA	Box - Electrical - 4" x 4" - 1/2 & 3/4 Steel - UL
	008289-02-000	EA	Box - Electrical - 4" x 4" - 1/2 & 3/4 Steel - CSA
	058049-01-000	EA	Box - Electrical - 2" x 3" x 2.25" - Steel
	041953-01-000	EA	Conduit - Convolute Slit5" I.D.
	008353-01-000	EA	Connector - Clamping - 3/8 Cable - UL & CSA
	058028-01-000	ĒĀ	Connector - Pigtail - Clear Nylon
	008314-01-000	EA	Connector - Wire Nut - Gray
	008311-01-000	EA	Connector - Wire Nut - Red
	031968-01-000	EA	Contact Plug - Brass - Tin Plated
	031967-01-000	EA	Contact - Receptacle
	008054-01-000	EA	· · · · · · · · · · · · · · · · · · ·
	008052-01-000	EA	Cord - Power - 10-3 30 Amp 25" - CSA
	069238-01-000	EA	Cover - Electrical Box - 4" x 4"
	058048-01-000	EA	Cover - Electrical Box - 4.5" x 2.75" - Rain Tight (Exterior)
	024571-03-000	EA	Cover Plate - Receptacle - Jumbo - Brown Plastic
	024571-04-000	EΑ	Cover Plate - Receptacle - Jumbo - Ivory Plastic
	008164-01-000	EΑ	Cover Plate - Switch - Brown
	008294-01-000	EA	
	908294-02-000	EΑ	Cover - Flat Blank - 4" x 4" - Steel - CSA
	008250-91-000	EΑ	Fuse Hc!der - In Line - 10 Amp
	008250-02-000	ĒΑ	Fuse Holder - In Line - 15 Amp.
	008277-01-000	EΑ	Fuse Holder - Panel Mount - Black
	C64399-01-000	EA	Housing Asm Trailer Pin
	064450-01-000	ĒΑ	Housing Asm Trailer Plug
	064398-01-000	EΑ	Housing Asm Trailer Receptacle
	054532-01-000	EA	Housing Pin - 6 Position
	046835-01-000	EA	Plaque - Mounting Switch
	075736-01-000	E۶	Receptacle/Cover Asm Gray (Exterior)
	058708-01-000	EA	Receptacle - Duplex - Brown
	008157-01-000	EA	Receptacle - Duplex - Brown (Exterior Backwall)
	058708-02-000	EA	
	053126-01-000	EA	•
	024924-02-000	EA	•
	C58707-01-000	EA	
	063912-01-000	Αŝ	
	075723-01-000	EA	
	075723-02-000	EA	
	000162-01-000	EA	
	077942-02-000	EA	=
	056264-01-000 079362-01-000	EA EA	
	079363-01-000	EA	
	079364-01-000	EA	
	008195-91-000	ĒĀ	
	008163-01-000	EA	
	006050-01-000	EA	
	047443-02-000	EA	
	035417-01-000	EA	
	008348-01-000	EA	•
	008331-01-000	EA	- '
	008328-01-000	EA	<u>~</u>
	054865-01-000	EA	
	008028-01-000	FT	*
	008024-01-000	FT	Wire - 18,5 Bonded - Orange/White/Yellow/Blue/Brown
	008025-01-000	FT	
	008026-01-000	FI	

ELECTRICAL GROUP (CONTINUED)

U/M Description

Key Part Number

INTERIOR LIGHT

033508-02-00	00 EA	Light - Dome - Ivory - 1 Bulb - US	
033508-03-00	00 EA	Light - Dome - Ivory - 1 Bulb - CSA	
033509-02-00	00 EA	Light - Dome - Ivory - 2 Bulb - US	
033509-03-00	00 EA	Light - Dome - Ivory - 2 Bulb - CSA	
078424-01-00	00 EA	Light - Fluorescent - 12V	
061424-01-00	00 EA	Light - 12V Receptable - Aisle - IP	TAE
007309-01-D	00 EA	Light - Step Well	
072353-02-00	00 EA	Light - Reading - Double - 360° Swivel - Silver	IC420RG
072353-03-00			IC/IF421RB
068937-02-00	00 EA		IC424RB
		-	JCN26RH

EXTERIOR LIGHTS

			D J-M
Key	Part Number		Description
	007309-01-000	EΑ	
	076343-01-000	EΑ	
	076343-02-000	EΑ	
	079377-01-000	EΑ	
	079377-02-000	EA	Clearance Light Asm Upper Back Wall - Red
	075459-04-000	EΑ	
	075459-05-000	EΑ	Tail Lamp Asm Amber - Left or Right
	075459-05-000	EΑ	Tail Lamp Asm. (Back Up) Left or Right
	042405-03-000·	EΑ	Base - Rectangular Clearance Light
	079377-02-000	EΑ	Light - Clearance - Red
	042405-01-000	EΑ	Lens - Clearance Light - Red w/o Reflex
	079377-01-000	EA	Light - Clearance - Amber
	042405-02-000	EΑ	Light - Clearance Light - Amber w/o Rellex
	048817-01-000	EΑ	Assist Handle w/Light
	079941-01-000	EΑ	Lamp Asm Fog - Amber - w/Cover
	073352-01-000	EA	Bracket - License Plate - Front
	059540-01-000	EA	Bracket - License Plate - Rear
	049185-01-000	EΑ	2 1
	049186-01-000	EΑ	Headlight Capsule Asm High/Low Beam - Passenger
	049187-01-000	EΑ	Headlight Capsule Asm - High Beam - Driver
	049188-01-600	EA	Headlight Capsule Asm High Beam - Passenger

WINDSHIELD WIPERS & WASHER

	, , .		
Key	Part Number	U/M	Description
••	056000-02-000	EA	Washer Asm Windshield
••	057653-01-000	EA	Arm - Windshield Wiper - 18" - Black
	067191-02-000	EA	Motor Asm Windshield Wiper - 2 Speed
	067192-01-000	EA	Link Asm Connecting - Left
	067193-01-000	EA	Link Asm Connecting - Right
••	049464-03-000	EA	Blade - Windshield Wiper - 20" - Black
•-	067190-01-000		Shaft & Pivot Asm.
	074007-01-000		Switch - Wiper Delay
	057474-01-000	EΑ	· · · · · · · · · · · · · · · · · · ·
••			akdown for this item is provided on the Common Items Fight

1985 ITASCA TABLE OF CONTENTS

A-01 - B-24
C-01 - E-04
E-05 - G-06
G-07 - I-12

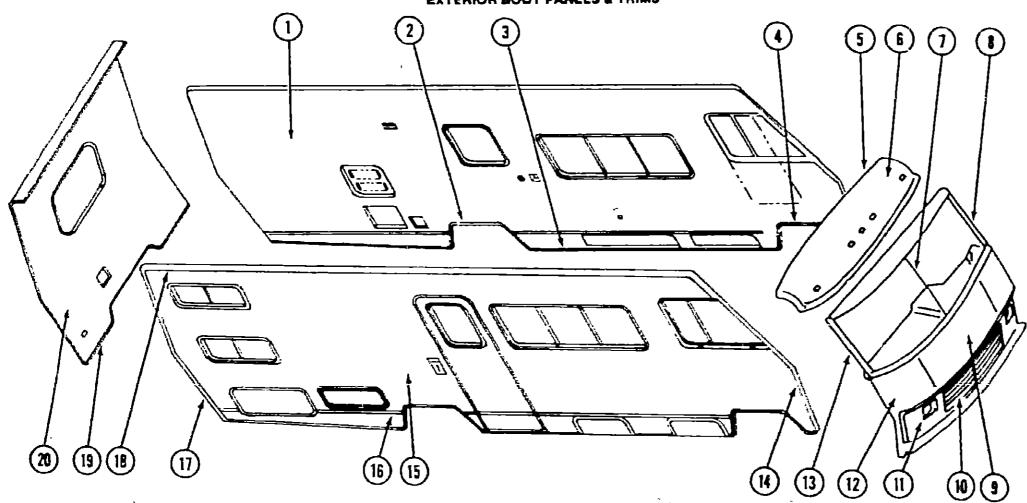
1985 ICN26RH INDEX

Floor Plan	G-07 - G-08
Accessories Group	G-09 - G-11
Bath Group	G-12
Chassis Group	G-13 - G-14
Curtain, Cushion & Pad Group	G-15 - G-20
Dinette Group	G-21 - G-22
Driver's Compartment Group	G-23 - H-01
Electrical Group	H-02 - H-04
Exterior Body Group	H-05 - H-11
Galley Group	H-12 - H-14
Heating & Air Conditioning Group	H-15 - H-16
Interior Finish Group	H-17 - H-16
LP Group	21-H
Lounge Group	H-20 - H-21
Water & Sewage Group	H-22 - H-23
Window, Vent & Exterior Door Group	H-24 - (-12

H-3

EXTERIOR BODY GROUP

EXTERIOR BODY PANELS & TRIMS



	- ⁴⁴ ,		
Key	Part Number	U/M	
1	M78263-01-T09	, EA	
1	M78263-01-T10	EA	
1	M78263-01-T11	EA	
2	058487-07-000		Trim - Wheel Well - Rear - U Channel - Left or Right
•	075070-05-000		Trim - Wheel Well - Rear - Plastic + Passenger Side
•	075070-06-000	EA	Trim - Wheel Well - Rear - Plastic - Driver Side
3	072639-01-001		Extr Rocker Panel
4	073647-02-000		Trim - Wheel Well - Front - U Channel - Left or Right
•	078556-02-000	EA	Trīm - Wheel Well - Front - Plastic - Passenger Side
•	078556-04-000	EA	Trim - Wheel Well - Front - Plastic - Drivers Side
5	078580-03-000	EA	Trim - Roof/Front Cap
6	M01B99-01-109	EA	Cap - Over Windshield - Gray
7	076675-02-000	EA	Trim - Molding - Windshield - Center
8	079225-02-000	EA	Trim - Contour - Windshield - Left
•	077944-02-000	EA	Trim - Molding - Windshield - Upper
•	077945-02-000	EA	Trim - Molding - Windshield - Lower
•	076910-02-000	EA	Headlamp Bezel - Left
9	078281-01-T09	EA	Access Panel - w/Hardware
10	078571-01-000	EA	Grille Panel
-	079793-01-000	EΑ	Grille Mesh (Under Headlamps)
•	079794-01-000	EΛ	Grille Mesh (Center Front)
-	060754-01-000	EA	Grille Trim - Chrome - 47.25"
•	080754-02-000	EA	Grille Trim - Chrome - 91.5"
•	076910-02/020	EΑ	Headlamp Bezel - Driver
	,		

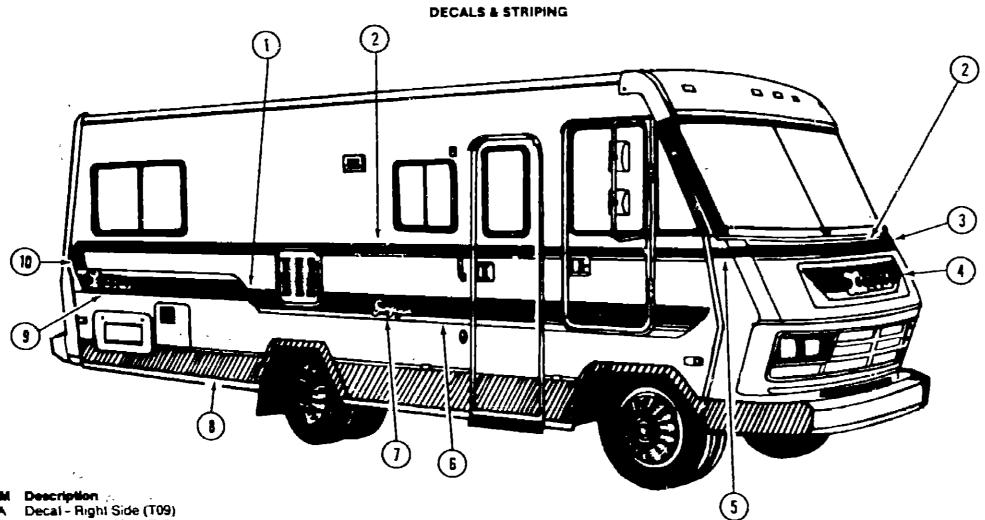
	~ , ~		
Key	Part Number	U/M	Description
11	076910-01-000	ĒΑ	Headlamp Bezel - Passenger
•	073308-01-000	EA	Screw Asm Headlamp - Adjusting
•	049359-01-000	EA	Spring - Headlamp Retainer
•	062207-01-000	EA	Headlamp Guard
12	M01115-09-T09	EA	Panel Asm Front Shroud (includes access panel)
13	079225-01-000	EA	Trim - Control - Windshield - Passenger
14	079224-03-000	EA	Trim - Fiberglass Panel - Right - Gray
•	079224-04-000	EA	Trim - Fiberglass Panel - Left - Gray
15	M78274-01-T09	EA	Sidewall Asm - Right
16	002444-01-009	, EA	, Feature Strip - Extr. Gray - 14' - w/o Insert
•	009731-01-000	ĒÁ	— ·
•	001030-02-004	EA	· · - F
17	073502-11-000	EA	Trim - Right Rear - Gray
•	073502-12-000	EΑ	Trim - Left Rear - Gray
18	078600-07-000	EA	Trim - Sidewall - Upper - Left or Right - Gray
19	050406-09-200	EA	Trim - Backwall - Lower - Left or Right
•	078981-01-T03	EA	Roof Asm.
20	078912-01-T09	EA	Backwall Asm.
20	078912-01-T10	EA	Backwall Asm.
29	078912-01-T11	EA	
•	078577-03-000	EA	Bumper End Cap - Front Right Hand - Gray
•	078577-04-000	EΑ	Bumper End Cap - Front Left Hand - Gray
•	078578-03-000	EA	
•	078578-04-000	EA	Bumper End Cap - Rear Left - Gray
•	Not illustrated		

1985 ITASCA TABLE OF CONTENTS

IC420RG	A-01 - B-24
IC/IF421RB	C-C; - E-04
IC424RB	E-05 - G-06
ICN26RH	G-07 - I-12

Floor Plan	G-07 - G-08
Accessories Group	G-09 - G-11
Bath Group	G-12
Chassis Group	G-13 - G-14
Curtain, Cushion & Pad Group	G-15 - G-20
Dinette Group	G-21 - G-22
Driver's Compartment Group	G-23 - H-01
Electrical Group	H-02 - H-04
Exterior Body Group	H-05 - H-11
Galley Group	H-12 - H-14
Heating & Air Conditioning Group	H-15 - H-16
Interior Finish Group	H-17 - H-18
LP Group	H-19
Lounge Group	H-20 - H-21
Water & Sewage Group	H-22 - H-23
Window, Vent & Exterior Door Group	H-24 - I-12

EXTERIOR BODY GROUP (CONTINUED)



1985 ITASCA TABLE OF CONTENTS

IC420RG	A-01 - B-24
IC/IF421RB	C-01 - E-04
IC424RB	E-05 - G-06
ICN26RH	G-07 - I-12

Floor Plan	G-07 - G-08
Accessories Group	G-09 - G-11
Bath Group	G-12
Chassis Group	G-13 - G-14
Curtain, Cushion & Pad Group	G-15 - G-20
Dinette Group	G-21 - G-22
Driver's Compartment Group	G-23 - H-01
Electrical Group	H-02 - H-04
Exterior Body Group	H-05 - H-11
Galley Group	H-12 - H-14
Heating & Air Conditioning Group	H-15 - H-16
Interior Finish Group	H-17 - H-18
LP Group	H-19
Lounge Group	H-20 - H-21
Water & Sewage Group	H-22 - H-23
Window, Vent & Exterior Door Group	H-24 - I-12

Key	Part Number	U/M	Description :
1	078867-01-000	EΑ	Decal - Right Side (T09)
1	078867-02-000	EA	Decal - Right Side (T10)
1	078867-03-000	EA	Decat - Right Side (T11)
•	078867-04-000	EA	Decal - Left Side (T09)
•	078867-05-000	EA	Decal - Left Side (T10)
•	078867-06-000	EA	Decal - Left Side (T11)
2	069245-54-000	FT	Film - Multi Stripe - 2.36" x 150' (T09)
2	0 69 245-55-000	FT '	Film - Multi Stripe - 2.36" x 150' (T10)
2	069245-56-000	FĪ	Film - Multi Stripe - 2.36" x 150' (T11)
3	079399-02-000	EA	Decal - Hood Corner - Left Hand (T09)
	079399-04-000	EA	Decal - Hood Corner - Left Hand (T10)
3	07 9399-06-00 0	EA	Decal - Hood Corner - Left Hand (T11)
4	000764-01-000	EA	Decal - Logo - "Itasca" - Hood (T09)
4	060764-02-000	EA	Decal - Logo - "Itasca" - Hood (T10)
4	000764-03-000	EA	Decal - Logo - "Itasca" - Hood (T11)
•	078852-01-000	EA	Decal - Logo - "Itasca" - 5.0" x 20" (Rear Cover)
5	079399-01-000	EA	Decal - Hood Comer - Right Hand (T09)
5	07 9399- 03-000	EA	Decal - Hood Corner - Right Hand (T10)
5	07 9399- 05-000	EA	Decat - Hood Corner - Right Hand (T11)
6	069245-47-000	EA	Film - Multi Stripe - 8" x 150' (T09)
6	069245-48-000	EA	Film - Multi Stripe - 8" x 150' (T10)
6	069245-49-000	EA	Film - Multi Stripe - 8" x 150" (T11)
7	058718-02-000	EA	Decal - "Sunfiyer"
8	041273-78-000	FT	Decal - Striping - 11" Dark Gray
9	078852-02-000	EA	Decal - Logo - "Itasca" - 6.50 x 26.5"
10	079651-01-000	EA	Decal - Rear Side - Right Hand (T09)
10	079651-03-000	EA	Decal - Rear Side - Right Hand (T10)
10	079651-05-000	EA	Decal - Rear Side - Right Hand (T11)
•	079651-02-000	EA	Decal - Rear Side - Left Hand (T09)
•	079651-04-000	EA	• •
•	079651-06-000	EA	Decal - Rear Side - Left Hand (T11)
•	Not illustrated		

EXTERIOR BODY GROUP (CONTINUED)

MISCELLANEOUS EXTERNALLY MOUNTED PARTS

Key	Pert Number	U/M	Description		
•••	011129-01-000	EA	Plumbing Seal - Roof Vent - 1.5"		
	D48817-01-000	EA	Assist Handle - Chrome		
	810230-04-000	EA	Fill - City Water - Recessed - Gray		
	058808-03-000	EA	Water Fill - Lockable		
	054530-01-000	EA	Exterior Door Holder		
••	** The illustrated parts breakdown for this item is provided on the Common Items Fiche.				

SHEET FIBERGLASS, ALUMINUM & STYROFOAM

Key	Part Number		Description
•	077517-15-001		Fiberglass Sidewall Skin - 46.12" x 378" - Mesa
	077517-15-002	EA	Fiberglass Sidewall Skin - 46.12" x 68" - Mesa
	001018-01-024	ĒA	Alum Beige - No Design - 48" x 96"
	044487-01-001	EA	Alum Mill Finish - No Design (Roof) - 96" x 350"
	000868-01-000	SF	Styrofoam75" x 24" x 96"
	000670-01-000	SF	Styrofoam - 1.50" x 24" x 96"
	000670-03-000	SF	Styrofoam - 1.34" x 48" x 96"

LABELS & EXTERIOR PAINT

	• • •		,
Key	Part Number		Description
	068383-01-000	EA	
	006195-01-000		Label - Electrical Test
	047731-01 -00 0		Label - Emergency Exit
	0061 99- 01-000	EA	Label - Exit - Escape Window
	057467-04-000	EA	Label - Exterior Loading Limit
	064378-01-000	EA	Label - Flying "W" w/Thermo Panel
	061417-01-000	EA	Label – Fuel
	006195-01-000	EA	
	054531-01-000		Label - LP Gas Only
	040944-01-000	EA	Label - Open - Entranca Door
	006015-01-000		Label - Patent Motor Home
	056259-01-000	EA	
	006064-01-000	EA	Label - Seat - w/o Seat Belts
	006187-01-000	EA	Label - Sewage
	006006-01-000	EA	
	075221-01-000	EA	Label - Trailer Hitch Capacity
	075220-01-000	EA	Label - Warning - Exterior Load Limit
	050225-01-000		Label - Warning - Stove Vent - US
	006188-01-000		Label - Waste Water
	006197-01-000		Label - Water Test
	072 86 3-01-000		Nameplate - Diesel - 6.2L
	006062-01-000	EA	Tag - Electrical - 110 Volt Connection
	006040-01-000	EA	Tag - Gas - Refueling Warning
	044486-03-000	EA	Paint - Beige Acrylic Enamel - 16 oz. Aerosol (7633A Dupont)
	045681-03-000	EA	Paint - Gloss Black - Acrylic Enamel - 16 oz. Aerosol (99 Dupont)
	058637-05-000	EA	Paint - Gray Acrylic Enamel - 16 oz. Aerosol (71537 Dupont)
	D41561-03-000	EA	
	074559-01-000	EA	Label "LPG" - 3.3" x 1.75" - (Calif Code)

EXTERIOR BODY GROUP (CONTINUED)

SEALANTS & ADHESIVES

EA Bracket - Hood Latch
EA Bolt - Hood Adjusting - 5/16" x 18 x 1 1/4"

			SEALANTS & ADRESIVES			
٠	Pert Number	11/6	Description			
Key	004020-01-000	OT	Adhesive - ABS Cement (Plastic Fittings)			
	004020-01-000		Adhesive - 1300 Tube - 3M (Windows)			
	004005-02-000		Adhesive - Swifts - Glue (Sidewalls)	1985 ITASCA		
	C53766-07-000	EA	Bedding Compound - Tube - Beige (Exterior)		_	
	053766-06-000	EA	Bedding Compound - Tube - Clear (Window)	TABLE OF CONTENT	S	
	053766-08-000	ĒĀ	Bedding Compound - Tube - Gray (Exterior)			
	053766-05-000	ĒA	Bedding Compound - Tube - Gray (Sidewalls to Floor)	IC420RG	A-01 - B-24	
	053766-02-000	EA	Bedding Compound - Tube - Off White (Exterior)	IC/IF421RB	C-01 - E-04	
	002328-02-000	EA	Block - Rubber Spacer (Windsnield)	IC424RB	E-05 - G-06	
	004336-01-000	EA		ICN26RH	G-07 - 1-12	
	072891-02-000	QT		10.120		
	072891-01-000		Primer - Glass - Clear			
	035024-01-000		Primer - Glass - Clear - Windshield			
	072890-01-000	QT				
	035023-01-000	ĞĹ				
	077967-01-000	EA	and the contract of the contra			
	034552-04-000	EA				
	034552-02-000		Sealant - Silicone - Clear			
	034552-07-000	EA				
	034552-06-000	EA				
	069637-01-000	EA	1			
	072889-01-000	EA				
	069640-01-000	FT	Sealer Ribbon25" Bead x 20'			
	059640-02-000	FT	•			
	069640-03-000	fΤ				
	069640-04-000		Sealer Ribbon - 2" x .09" x 45' (P Series)			
	069640-05-000	Fī	Sealer Ribbon - 2.5" x .09" x 50"			
	069640-06-000	FT	*			
	069640-07-000	FT	Sealer Ribbon - 2" x 3/32" x 30'			
	002316-01-000	FT	Seater Tape - 3/32" x 3/8" - White (Window)			
	002707-01-000	FT	Sealer Tape - 5/16" x 3/4"			
	002707-02-000	FI		1985 ICN26RH INDE	Y	
	040545-01-000	GL	Sealer - Seam Weld	, , , , , , , , , , , , , , , , , , , ,		
	053752-04-000	EA	Seam Sealer - Tube - Aluminum (Roof)	Floor Plan	G-07 - G-0 8	
	063642-01-000	FT		Accessories Group	G-09 - G-11	
	038886-01-000	EA	Tape - Butyl - 31" x .31" x 148" (Windshield)	Bath Group	G-12	
	076322-01-000	FT	Tape - Foam - Double Coated025 x 1" (Fiberglass Sidewall Seams)	Chassis Group	G-13 - G-14	
	076322-02-000	Fī	Tape - Foam - Double Coated045 x 1" (Fiberglass Sidewall Seams)	Curtain, Cushion & Pad Group	G-15 - G-20	
	009200-01-000	EA	Tape - Furnace - 1.5"	Dinette Group	G-21 - G-22	
	002825-01-000	FT	Weather Striping (Roof Vent)	Driver's Compartment Group	G-23 - H-01	
				Electrical Group	H-02 - H-04	
			LOOPED DENIEL MARDWARE		H-05 - H-11	
			ACCESS PANEL HARDWARE	Exterior Body Group		
	. Borthi .		1. Desertables.	Galley Group	H-12 - H-14	
Key			I Description	Heating & Air Conditioning Group	H-15 - H-16	
	072917-02-000	EA	•	Interior Finish Group	H-17 - H-18	
	062628-01-000	EA	- · · · ·	LP Group	H-19	
	058833-01-000	EA	* · = - · · · · · · · · · · · · · · · · ·	Lounge Group	H-20 - H-21	
	073340-01-000	EA		Water & Sewage Group	H-22 - H-23	
	073340-02-000	EA		Window, Vent & Exterior Door Group	H-24 - 1-12	
	058960-01-000	EA				
	059960-02-000	EA				
	R77006-68-721	EA				
	074178-01-000	. E4				
	R77007-01-950	E.4	_			
	R77006-59-931	E/				
	R77006-38-499	E/	- r · · v_			
	R77006-19-765					
	073333-01-000		A Bracket - Latch Support A Brace Latch - Hood			
	073337-01-000 073341-01-000		A Brace Latch - Hood A Bracket - Hood Latch			
	U1 (20) = 1 = 1 1 = 1 = 1	E-1	TO DIRECTO! TIDOU LEIGH			

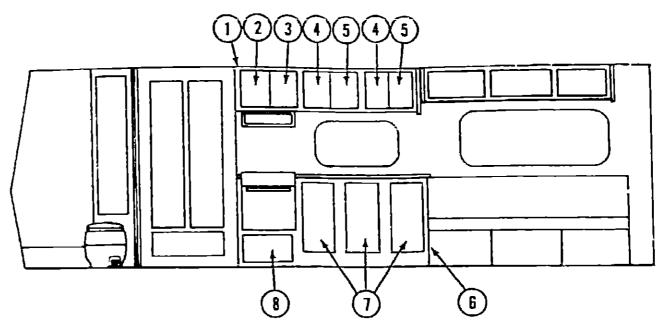
073341-01-000 058786-02-000

EXTERIOR BODY GROUP (CONTINUED)

INTERIOR/EXTERIOR SCREWS & FASTENERS

	Part Number	U/M	Description
y	005200-01-000	EA	Boll - Round Head - Square Neck w/SST Cap - 7/16" - 14 x 1 1/4"
	058279-01-000	EA	Clip - Mounting - Front Panel
	035628-01-000	EA	Fastener - Blind Well Nut - 1.05" x .38"
	000D15-06-00B	EA	Nut - Hex - 3/8" x 24 - Zinc -
	005081-01-000	EA	Nut - Speed - C Type - #8 Screw
	000G54-04-20B		Screw 1/4 - 20 x 1 1/4" PTH - Zinc
	000G54-04-22B	EA	Screw 1/4 - 20 x 1 3/8" PTH - Zinc
	000G53-04-06B	EA	Screw 1/4 - Machine - 20 x 3/8" PTH - Zinc
	000G13-06-12P	EA	Screw #6 - 20 x 3/4" PFH - Dark Brown
	000G13-06-28X	EA	Screw #6 - 20 x 3/4" PFH - Gray
	000G13-06-16R	EA	Screw #6 - 20 x 1" PFH - Beige
	000G11-07-08B	EA	Screw #7 - 19 x 1/2" PPH - Zinc
	000G12-08-12M	EA	Screw #8 - 18 x 3/4" POH - Gray
	000G11-08-12R	EA	Screw #8 - 18 x 3/4" PPH - Beige
	000G11-06-12X	EA	Screw #8 - 18 x 3/4" PPH - Gray
	000G11-06-12B	EA	Screw #8 - 18 x 3/4" PPH - Zinc
	000G39-06-12R		Screw #8 - 18 x 3/4" SDPH - Beige
	000G66-08-12M	EA	Screw #8 - 18 x 3/4" SDPH - Gray
	000G11-06-16R		-Screw #8 - 18 x 1" PFH - Gray
	000G66-D6-16R	EA	Screw #8 - 18 x 1" SDPH - Beige
	000G12-06-28R		Screw #8 - 18 x 1 3/4" POH - Beige
	000G36-08-08E		Screw #8 - 32 x 1/2" PFH - Chrome
	000G39-08-08B		'Screw #8 - Self Drilling - 18 x 1/2" PPH - Zinc
	000G39-08-12B	EA	Screw #B - Self Drilling - 18 x 3/4" PPH - Zinc
	000G39-08-12R	ĒΑ	Screw #8 - Self Drilling - 18 x 3/4" PPH - Beige
	000G39-08-16R		Screw #8 - Self Drilling - 18 x 1" PPH - Beige
	000G39-08-16T	EA	Screw #8 - Self Drilling - 18 x 1" PPH - Black
	000G39-08-16P	EA	
	000G39-08-16X	EA	
	000G39-08-16E		Screw #8 - Self Drilling - 18 x 1" FPH - Chrome
	000G64-08-16M	ĒΑ	· · · · · · · · · · · · · · · · · · ·
	000G67-10-08B		. Screw #10 - 12 x 1/2" PPH - Zinc
	000G67-19-10R	EA	
	000G67-10-16P	EA	Screw #10 - 12 x 1" PPH - Dark Brown
	000G67-10-16B	EA	Screw #10 - 12 x 1" PPH - Zinc
	000G67-10-20B	EA	Screw #10 - 12 x 1 1/4" - PPH - Zinc
	000G67-10-24B	ĒΑ	Screw #10 - 12 x 1 1/2" PPH - Zinc
	049465-04-000	EA	
	049465-05-000	EA	Screw #10 - 16 x 1" POH - w/Washer - Gray
	000G12-10-24E	EA	
	000G11-10-08D	EA	
	000G11-10-12R	ĒΑ	
	000G11-10-12S	EA	
	000G11-10-12B	EA	
	000G11-10-16B	EA	
	000G11-10-40B	EA	
	000G19-10-12B	EA	Screw #10 - Machine - 32 TPI x 3/4"
	075908-01-000	EA	
	000G19-10-20B	EA	
	000G39-12-12E	EA	. =
	000G39-10-10R	E.A	
	000G39-10-12R	EA	Screw #10 - Self Drilling - 16 x 3/4" PPH - Beige
	000G39-10-12P	EA	
	000G55-12-48C	EA	Screw #12 - Wood - 11 x 3" POH - CAD

GALLEY GROUP



1985 ITASCA TABLE OF CONTENTS

IC420RG	A-01 - B-24
IC/IF421RB	C-01 - E-04
IC424RB	E-05 - G-06
ICN26RH	G-07 - I-12

GALLEY CABINETRY

Key	Part Number	U/M	Description
1	M78953-02-T09	EA	Cabinet Asm Galley Overhead - w/o Doors or Hardware
2	M78460-01-T09	EA	Door Asm Galley Overhead w/o Hardware - Left
3	M78460-02-T09	EA	Door Asm Galley Overhead w/o hardware - Right
4	M78460-03-T09	EΑ	Door Asm Galley Overhead w/o Hardware - Left
5	M78460-04-T09	EA	Door Asm Galley Overhead w/o Hardware - Right
6	M78248-02-T09	EA	Cabinet Asm Galley - w/o Countertop, Doors, Drawers or Hardware
•	M01838-01-T09	EA	Countertop Asm Galley - Beige Cresent
7	M78459-12-T09	EA	Door Asm Galley Cabinet w/o Hardware
8	M78459-13-T09	EA	Door Asm Galley Cabinet - w/o Hardware
•	M78459-16-T09	EA	Door Asm Refrigerator Cabinet - 10" x 61" - w/o hardware
9	M78459-11-T09	EA	Door Asm Galley Cabinet - w/o Hardware
•	077404-01-000	EA	Drawer - Plastic - 20" x 12.7"
•	M78512-03-T09	EA	Door Asm Refrigerator Cabinet - Lower - w/o Hardware
•	Not illustrated		-

GALLEY HARDWARE

	15		
Key	Parl Number	U/M	
_	053424-04-T06	EA	
	068615-01-000	ĒA.	Sink - Stainless Steel - Double w/Bolls
••	011053-01-000	EA	Faucet - Swing Spout - 8" - US
••	011053-02-000	EA	Faucet - Swing Spout - 8" - CSA
	066437-01-000	EA	Strainer - Sink
••	011053-01-700	EA	Aerator - Swing Spout Faucet
	058334-01-000	EA	Wastebasket - 9 3/4" x 7" x 10" - White Rubbermaid
	059877-01-000	EA	Support - Wastebasket - Plastic - Galley Mount
	058478-01-000	EA	Support - Wastebasket - Metal - Door Mount
	058841-01-T09	ΈA	Cover - Wastebasket - Beige Cresent
	052932-01-M10	EA	Hinge Kit - Cabinet Door - Antique Brass
••	041939-01-000	EA	Hinge Kit - Double Acting - Overhead Door
••	057898-01-000	EΑ	Latch - Hidden - Cabinet Door
••	057898-02-000	EA	Strike - Hidden Latch - Cabinet Door
	037688-01-000	FT	Rail - Drawer Guide - Steel
	047744-01-000	EΑ	Kit - Drawer Guide - Plastic
	054450-01-000	EA	Level - Refrigerator
	075451-01-009	EA	Storage Rack - Canned Goods
	074490-02-T03	EA	-
	074981-01-000	EA	
••			akdown for this item is provided on the Common Items Fiche.

Toor Plan	G-07 - G-08
ccessories Group	G-09 - G-11
Bath Group ,	G-12
Chassis Group	G-13 - G-14
Curtain, Cushion & Pad Group	G-15 - G-20
Dinette Group	G-21 - G-22
Priver's Compartment Group	G-23 - H-01
Electrical Group	H-02 - H-04
Exterior Body Group	H-05 - H-11
Salley Group	H-12 - H-14
feating & Air Conditioning Group	H-15 - H-16
nterior Finish Group	H-17 - H-18
.P Group	H-19
Lounge Group	H-20 - H-21
Nater & Sewage Group	H-22 - H-23
Window, Vent & Exterior Door Group	H-24 - I-12

GALLEY GROUP (CONTINUED)

GALLEY AFPLIANCES

U/M Description Part Number EA Hood - Stove - w/Monitor - Almond - CSA 079353-02-009 EA Hood - Stove - w/Monitor - Almond -US 079353-01-000 EA Hood - Stove - Non Power w/Light - US 079352-01-000 079353-01-705 Monitor Panel 079353-01-701 Fan Blad - Stove Hood - LVS Filter & Lens - Stove Hood - LVS EΑ 079353-01-702 Motor - Stove Hood - LVS EA 079353-01-703 EA Fan Blade - Slove Hood - Jensen 048649-01-000 EA Filter - Stove Hood - Jensen 049930-01-700 EA Motor - Stove Hood - Jerisen 048648-01-000 049930-01-701 EA Lens - Stove Hood - Jensen EA Refrigerator - AC/DC/G as - Norcold 8' - 838-EG3 075217-01-000 Shell Asm. - Door - w/T m 075217-01-700 Gasket - Door - Freezer 075217-01-701 EA Frame Asm. - Door 075217-01-702 EA Decor Trim - Top & Bostom 075217-01-703 Gasket - Dod - - Refrigorator 075217-01-704 EΑ Cabinet Asm, - Urethane 075217-01-706 EA Bulb - Light - DC 075217-01-707 - EA Lamp Socket 075217-01-708 EA Eyebrow Asm. 075217-01-710 Breaker Strip - Top 075217-01-711 EA Crisper Drawer 075217-01-713 Thermostat Asm. 075217-01-714 EA Knob - Thermostat 075217-01-715 EA Front Divider Asm. 075217-01-716 EA Humidity Switch 075217-01-717 Light Switch 075217-01-718 EΑ Eyebrow Board EA 075217-01-719 075217-01-720 EA Eyebrow EA Lamp - Indicator - Amber 075217-01-721 EA Lamp - Indicator - Green 075217-01-722 EA Lamp - indicator - Red 075217-01-723 EA Lamp - Indicator -- Blue 075217-01-724 EA Rocker Switch - #615258 075217-01-725 EA Interface Board 075217-01-726 EA Cover - Interfacti Board 075217-01-728 075217-01-729 EA Fitting - Outlet 075217-01-730 Gas Valve EA 075217-01-731 EΑ Nipple 075217-01-732 EΑ Fitting - Inlet EA Shut-Off Cock-075217-01-733 075217-01-734 EA Fuse - 3 Amp. Ignition Electrode 075217-01-735 Sensing Electrode 075217-01-736 EΑ Control Module 075217-01-737 EA Rocker Switch - #615259 EΑ 075217-01-738 075217-01-739 EA Heater EA Screw #6 - 32" x 2 3/8" 075217-01-740 EA Wing - Nut #6 - 32 075217-01-741 EA Hex Nut 075217-01-742 EA Elbow - 90' 075217-01-743

GALLEY GROUP (CONTINUED)

GALLEY APPLIANCES (CONT.)

Key	Part Number	U/M	Description
	075217-01-744	[: 4	Cable - Wiring
	075217-01-745	EA	Liner Asm Foamed - Door
	075217-01-746		Battle Asm.
	075217-01-747	EA	Liner Asm Foamed - Lower - Door
	075217-01-000	EA	Retrigerator - 3-Way - 10' Norcold
	075218-01-700	EA	Gasket - Freezer Door
	075218-01-701	EA	Gasket - Refrigerator Door
	075218-01-702	EA	
	075218-01-703	EA	
	075218-01-704	EΑ	
	075218-01-705	ĒΑ	
	075218-01-707	EA	Divider - Front
	075218-01-708	ĒΑ	Cable - Wiring
	075218-01-709	EA	Door Liner Asm Foamed
	075218-01-710	ĒΑ	Door Liner Asm Foamed - Lower
	064782-02-000 '	ĒΑ	Range - 4 Burner - Almond Tor
	065782-01-700	EA	Frame - Upper Glass
	064782-01-701	EA	Glass - Outside
	064782-01-702	EΑ	Panel - Door - Black
	064782-01-703	EA	Trim - Cabinet - Right
	065782-01-704	EA	Trim - Cabinet - Left
	064782-01-705	ΕA	Washer - Door Handle
	065782-02-700	EA	Top - 4 Burner - Almond
	064782-02-701	EA	
	064782-02-702	EA	
	064782-02-703	EA	
	064782-02-704	EA	Trim - Glass - Lower Outside - Black
	064782-02-705	EA	Handle - Gven Door - Black
	064782-02-706	EA	Trim - Vertical - Black
	064782-02-797	EA	Panel - Manifold
	064782-02-708	EA	
	749045-01-740	EA	•
	075922-01-000	EA	
	075922-03-000	EA	-
	075922-04-000	EA	
	075930-02-000	EA	
	075930-01-000	EA	
	076253-02-000	EA	Bracket - 6" - Microwave

1985 ITASCA TABLE OF CONTENTS

1C420RG	A-01 - B-24
IC/IF421RB	C-01 - E-04
IC424RB	E-05 - G-06
ICN26RH	G-07 - I-12

Floor Plan	G-07 - G-08
Accessories Group	G-09 - G-11
Bath Group	G-12
Chassis Group	G-13 - G-14
Curtain, Cushion & Pad Group	G-15 - G-20
Dinette Group	G-21 - G-22
Driver's Compartment Group	G-23 - H-01
Electrical Group	H-02 - H-04
Exterior Body Group	H-05 - H-11
Galley Group	H-12 - H-14
Heating & Air Conditioning Group	H-15 - H-16
Interior Finish Group	H-17 - H-18
LP Group	H-19
Lounge Group	H-20 - H-21
Water & Sewage Group	H-22 - H-23
Window, Vent & Exterior Door Group	H-24 - 1-12

HEATING & AIR CONDITIONING GROUP

AUTOMOTIVE HEATER & AIR CONDITIONER

ley	Part Number	U/M	Description
	072341-04-000	EA	Heater/Evaporator Asm A.R.A.
	U72341-01-700	EA	Wheel,- w/Retainer & Index Clip
	072341-01-701	EΑ	Core - Heater - A.R.A.
	072341-01-702	EA	Coil - Evaporator - A.R.A.
	072341-01-703	ĘΑ	Valve - Expansion - A.R.A.
	072341-01-704	EA	Valve - Suction - A.R.A.
	072341-01-705	EΑ	
	072341-01-706	EA	
	072341-01-707	EA	
	072341-01-708	EA	
	0 564 55-01-702	EA	•
	R77005-81-129	EΑ	
	07 234 1-01-710	EA	
	072341-01-711	EA	·
	072341-01-712	EA	
	072341-01-713	ŁΑ	
	072341-01-714	EA	
	072341-01-715	EA	Escape & Louver Adapter Asm.
	072341-01-716	EA	Discharge Valve - 1/2"
	072341-06-000 ·	EA	Duct & Control Kit
	072342-01-000	EA	
	072342-02-700	EA	
	072343-01-000	EA	Compressor/Clutch - A.R.A.
	072344-01-000	EA	
	074026-01-000	EA	Package - Compressor Mount - 6.2 L Diesel
	039044-01-000	EA	Louver Asm A/C Adjustable
	007076-01-700	FT	
	007281-01-700	FT	
	007105-01-000	FT	
	062401-04-000	EA	Clamp - Worm Drive69" - 1.25" I.D.
	010227-01-000	ΕA	Tee - Plastic - Barb 5/8" or 3/4" Hose

- - N

AUXILIARY HEATER ASSEMBLY

Key	Part Mumber	U/M	Description -
-	049401-01-000	EA	Heater Asm Rear - Auxiliary
	049401-01-700	EA	Valve - Water Control
	049401-01-701	EA	Control Cable
	049401-01-702	EA	Motor Asm.
	049401-01-703	EA	Heater Core
	049401-01-704	EA	Switch
	058906-02-000	EA	Control Panel - Beige
	058893-01-000	EA	Bracket - Side Mount - Motor Aid
	076312-01-000	EA	Mesh - Grille - 7.38" x 6.75" - Gold Aluminum

٠, ١, -

HEATING & AIR CONDITIONING GROUP (CONTINUED)

EA Decal - Thermostat - TSR

073742-01-703 073742-01-704

FURNACES & ROOF AIR CONDITIONER

	-		·	
y	Part Number	U/M	Description	
	078182-03-000	EA	Furnace - 30,000 BTU - w/Electric Ignition	
	078182-01-000	EA	Furrace - 20,000 BTU - w/Electric Ignition	
	078182-01-740	EA	Thermostat - Furnace	
	078182-01-710	EA	Igniter Asm Furnace	4005
	078182-01-708	EA	Manifold Asm Furnace	1985
	078182-01-723	EA	Burner Asm Furnace	TABLE O
	078182-01-717	EΑ	Furnace Motor - 20,000 BTU	
	069636-01-000	EA	Connector - 4" Duct	IC420RG
	0091 98_ 01-000	FT	Duct - Flexible - 4" i.D. x 25"	IC/IF421RB
	056464-01-000	EA	Register - 4" Dia Plastic - w/Damper	IC424RB
	056464-02-000	EA	Register - 4" Dia Plastic - w/o Damper	ICN26RH
	009200-01-000	EA	Tape - Furnace - 1 1/2"	(Olvedill)
	023146-01-000	EA	Clamp - Screw Type - 4"	
	073743-01-000	EA	Shroud Asm Ceiling - Inside - Roof Air - 13,500 BTU - Cool Only	
	073744-01-000	EA	Shroud Asm Ceiling - Inside - Roof Air - 13,500 BTU - Heat & Cool	
	073742-01-000	EA	Air Conditioner - 110 Volt - Roof Mount - 13,500 BTU Rotary	
	073742-01-700	EA	Decal Package - Left & Right (Exterior)	
	073742-01-701	EA	Selector Switch (5 Terminal)	
	073742-01-702	EA	Decal - Cool Only	
	073742-01-703	EA	Decal - Heat & Cool	

B5 ITASCA OF CONTENTS

IC420RG	A-01 - B-24
IC/IF421RB	C-01 - E-04
IC424RB	E-05 - G-06
ICN26RH	G-07 - 1-12

1985 ICN26RH INDEX

Floor Plan	G-07 - G-08
Accessories Group	G-09 - G-11
Bath Group	G-12
Chassis Group	G-13 - G-14
Curtain, Cushion & Pad Group	G-15 - G-20
Dinette Group	G-21 - G-22
Driver's Compartment Group	G-23 - H-01
Electrical Group	H-02 - H-04
Exterior Body Group	H-05 - H-11
Galley Group	H-12 - H-14
Heating & Air Conditioning Group	H-15-H-16
Interior Finish Group	H-17 - H-18
LP Group	H-19
Lounge Group	H-20 - H-21
Water & Sewage Group	H-22 - H-23
Window, Vent & Exterior Door Group	· ·
	· · · · ·

H-15 H-16

INTERIOR FINISH GROUP

FABRICS & CARPETS

Key	- Part Number	U/M	Description
	072333-12-000	YD	Fabric - Drapery - Sands
	077498-01-000	YD .	
	077498-02-000	YD `	Fabric - Upholstery Accent w/Pattern - Cinnamon (T10)
	077498-03-000	YD	Fabric - Upholstery Accent w/Pattern - Island (T11)
	077498-04-000	YD	Fabric - Upholstery Accent - Stone (T09)
	077498-05-000	YD	Fabric - Upholstery Accent - Thistle (T10)
	077498-06-000	YD	Fabric - Upholstery Accent - Island (T11)
	077498-25-000	YD	Fabric - Upholstery Accent - Luffa (White)
	077498-13-000	YD	Fabric w/Pattern - Upholstery - Fawn (T09)
	077498-14-000	YD	Fabric w/Pattern - Upholstery - Cinnamon (T10)
	077498-15-000	YD	Fabric w/Pattern - Upholstery - Island (T11)
	038421-01-000	YD	Fabric - Mattress Ticking
	029012-01-000	BF	Foam - Rolled - 3/8"
	079680-01-000	YD	Vinyl - Expanded - 26 oz Buckskin
	079680-02-000	YD	Vinyl - Expanded - 26 oz Sandrift (T10, T11)
	079680-03-000	YĐ	Vinyl - Expanded - 26 oz - Lt. Froth (TO9)
	072960-27-000	YD	Carpet - Grayed Taupe (T09)
	072960-26-000	YD	Carpet - Red Brown (T10)
	072860-29-000	YD	Carpet - Apricot (T11)

INTERIOR MOLDING & TRIM

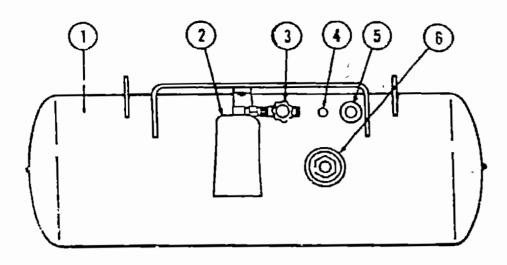
		-	INTERIOR MULDING & INIM
Key	Part Number	U/M	Description
_	024700-17-000	EA	Cover - Sidewall Rolf Bar - Beige
	079653-0 ¹ 7-000	EΑ	Molding - Batt Strip
	042430-02-T03	EΑ	Molding - Shelf - Wood
	009812-15-000	EΑ	Molding - Plastic - Cutside Corner - 1/2"
	045375-09-000	EA	Molding w/Holès - Comer - 77"
	042357-09-000	FT	Molding - Radius Corner - 7' Elm
	022992-01-000	FΥ	Molding - Reverse Cove - White
	022992-08-000	FT	Molding - Reverse Cove - Champaign White
	078376-01-000	FT	Molding - Sidewall to Roof - Interior
	069733-37-000	EA	Batt Strip - Sunset Oak - 8' (Bedroom)
	069733-42-000	EA	Batt Strip - Scrimshaw Sand - 8" (Wall)
	069733-41-000	ĒΑ	Batt Strip - Kenora "A" - 8' (Ceiling)
	069733-43-000	EA	Batt Strip - Liza - 8' (Galley & Bath) - Beige (T09)
	069733-44-000	EA	Batt Strip - Liza - 8' (Galley & Bath) - Brown (T10)
	069733-45-000	EA	Batt Strip - Liza - 8' (Galley & Bath) - Blue (T11)
	070504-01-000	Fī	U-Channel065" - Light Brown
	070504-02-000,	FT	U-Channel815" - Light Brown
	070504-03-000	FT	U-Channel815" - Grady Brown
	009778-04-000	FT	U-Channel - 1" - Grady Brown
	009815-03-000	FT	T-Molding72" - Light Brown
	009815-04-000	FT	
	075249-01-000	EA	Rail Asm Plain - 72"
	075250-01-000	EΑ	Corner Post - 1" x 1" x 2 1/2" - Oak
	078026-21-T03	EA	
	002774-02-001	EA	
	052859-05-T03	FT	
	052859-06-T03	FT	7 1200 II III DAIN 021(0) [[]
	021241-01-000	FT	and a second sec
	059352-01-000	FT	Insert - Vinyl - Style & Rail
	009767-06-000	FT	g-
	009767-07-000 074045-01-000	FT	
	041746-01-000	EA	
	V-11-0-01-000	FT	Vinyl - Extr Bubble Seal

INTERIOR FINISH GROUP (CONTINUED)

PANELING & COUNTERTOP MATERIAL

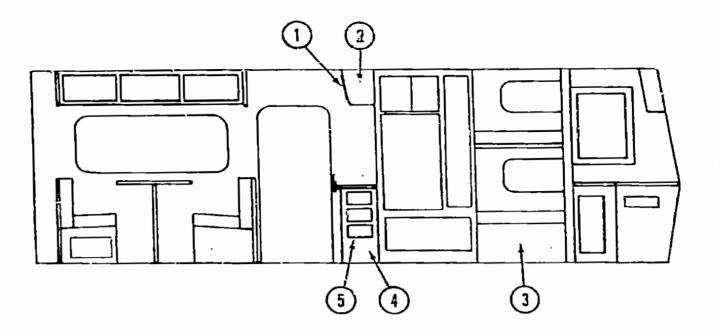
	•		ANTENNA & COURTER TOP MATERIAL						
Key	Part Number	U/M	Description 1						
•	074497-03-000	SF	Paneling - Decor - Sunset Oak - 48" x 84" (28 SF) (Cabinets & Bedroom)						
	074497-04-000	SF	Paneling - Decor - Scrimshaw Sand - 48" x 84" (28 SF) (Wall)						
	074496-15-000	SF	Paneling - Decor - Liza - 48" x 84" (28 SF) (Galley & Bath) (T09)						
	074496-16-000	SF	Paneling - Decor - Liza - 48" x 84" (28 SF) (Galley & Bath) (T10)						
	074496-17-000	SF	Paneling - Decor - Liza - 48" x 84" (28 SF) (Galley & Bath) (T11)	1985 ITASCA					
	074497-02-000	SF	Paneling - Kenora "A" - 48" x 96" (32 SF) (Ceiling)	TABLE OF CONTENT	·e				
	074498-05-000	SF	Plastic Laminate - Sunset Oak - 48" x 96" (32 SF) (Dinette Table)	INDEE OF CONTENT	3				
	074498-05-019	EA	Plastic Laminate - Sunset Oak - 1.19" x 96"	IC420RG	A 01 10 04				
	076325-04-000	FT	Molding - Edge Band - Sunset Oak - 1 5/16" x .030"	IC/IF421RB	A-01 - B-24				
	074498-06-000	SF	Plastic Laminate - Beige Cresent (Galley)		C-01 - E-04				
	074498-06-019	EA	Plastic Laminate - Beige Cresent 1.19" x 96"	IC424RB	E-05 - G-06				
	076325-05-000	FT	Molding - Edge Band - Beige Cresent - 1 5/16" x .030"	ICN26RH	G-07 - I-12				
	074498-04-000	SF	Plastic Laminate - Victorian Onyx - 48" x 96" (32 SF) (Bath)						
	074498-04-019	EA	Plastic Laminate - Victorian Onyx - 1.19" x 96"						
	076325-06-000	FT	Molding - Edge Band - Victorian Onyx - 1 5/16" x 030"						
			CABINETRY & TABLE HARDWARE						
Key	Part Number	U/M	Description						
	053200-05-000	EΑ	Bracket - Upper Wall Mount - 23.5" - Beige						
**	053201-03-000	EA	Bracket - Table Mount - 23"						
	024275-05-000	EA	Rod - Table Lift - 6" x 23.5" - Beige						
	024281-07-000	EA	Bracket - Lower Wall Mount - 22.12" - Beige						
	024276-14-000	EA	Leg Asm Table - 26.5" - Brown						
••	054050-01-000	EA	Hinge - Table Leg						
••	024282-01-000	EA	Brace - Table Leg						
	024283-01-000		Clip - 1" O.D. Tube						
	049493-02-000	EA	Catch - Table Leg - Mounts on Floor - Brown						
	009112-01-000 077409-01-000	EA	Flange - 1" - Chrome - Closet Rod						
	061604-01-GW	EA	Slide - Drawer - Plastic - 20.75"						
	074316-01-000	EA EA	Slide Bolt - Antique Brass						
	077523-01-000	EA	Slide Asm Full Extension (Pr.) Latch Asm Cabinet						
	079921-01-000	EA	Roller - Nylon - w/Shaft	1985 ICN26RH INDE	·V				
	059777-01-000	EA	Hinge - Antique Brass		.A				
	009059-02-000		Hinge - 2" - Brass	Floor Plan	G-07 - G-08				
••	047744-01-000	ĒA	Kit - Drawer Glide	Accessories Group	G-09 - G-11				
	064467-01-000	EA		Bath Group	G-12				
-	078210_01-000	EA	Knob - Antique Brass - w/Oak	Chassis Group	G-13 - G-14				
	076767-03-000	EA	Cable Asm SST (TV Table)	Curtain, Cushion & Pad Group	G-15 - G-20				
	009016-01-000	EA	Elbow - Catch - Spring Loaded	Dinette Group	G-21 - G-22				
	057671-05-000	EA	Screw Cover - #10 - Brown	Driver's Compartment Group	G-23 - H-01				
	072369-07-000	ĒΑ	Mesh - Grāle - 21.5" x 12" - Gold Aluminum	Electricat Group	H-02 - H-04				
••	052932-01-M10	EA	Hinge Kit - Cabinet Door - Antique Brass	Exterior Body Group	H-05 - H-11				
•••	041939-01-000	EA	Hinge Kit - Double Acting - Overhead Door	Galley Group	H-12 - H-14				
	074493-02-000	ΕA	Support - Sprung - Door	Heating & Air Conditioning Group	H-15 - H-16				
	075550 04 000		Hook - Cup - Bright	Interior Finish Group	H-17 - H-18				
••	075660-01-000 The illustrated or	EA odo bro	Clothes Rod - Adjustable - 27" x 36"	LP Group	H-19				
	the musicated ba	מו כז וופ	akdown for this item is provided on the Common Items Fiche.	Lounge Group					
			MICCELL ANEQUIC DADES	Water & Sewage Group	H-20 - H-21				
			MISCELLANEOUS PARTS		H-22 - H-23				
Key	Parl Number	U/N	Description	Window, Vent & Exterior Door Group	H-24 - I-12				
,	053552-02-T03	EA	•						
	041944-02-000	EA	A Bracket - Fire Extinguisher						
	041944-03-000	ĒĀ							
	054185-22-000	EA							
	040069-01-000	EA	Door Mat - 10 1/2" x 26" - Black Rubber						
	075907-02-000		Picture - Decor - Assorted Grasses						
	006069-01-000	EA	Case - Key - Leather						
	063886-03-000	EA	Handle - Assist - Door - Beige						
			-						

LP GROUP



Key	Part Number	U/M	Description
1	074142-01-000	ĒΑ	Tank Asm LP - Frame Mount - 80 Pound - 13" x 44"
1	074141-01-000	EA	Tank Asm LP - Frame Mount - 42 Pound - 12" x 28"
•	065741-01-000	EA	Detector - LP Gas Leak - Marshalltown Instruments
2	075277-01-000	EA	Cover - Regulator - Two Stage - Front
2	076278-01-000	EΑ	Cover - Regulator - Two Stage - Back
•	076301-01-000	EA	Regulator - Two Stage - US
•	076301-02-000	EA	Regulator - Two Stage - CSA
3	040421-01-703	EA	Valve - Vapor Relief
4	040421-01-700	EA	Gauge - Liquid Level - 20% LP
5	040421-01-701	EA	Valve - Filler - LP
•	040421-01-702	EA	Cap - Plastic Fill Valve
6	040421-01-707	EΑ	Gauge - Float - w/Visible Dial
-	040421-01-706	EA	Dial - Visible Face - Float Guage (Tank w/o Electric Transmitter)
•	040440-01-000	EΑ	Dial - Transmitter - 0 - 90 Ohm (Float Guage)
•	045703-01-000	EA	Hose Asm LP - 3/8" I.D. x 24" - US
-	045703-02-000	EA	Hose Asm LP - 3/8" i.D. x 24" - CSA
•	045703-03-003	EA	Hose Asm LP - 3/8" I.D. x 18" - US
•	0457U3-04-COO	EA	Hose Asm LP - 3/8" I.D. x 14" - CSA
•	068046-01-000	EA	Conversion Kit - LP - Onan Generator
•	Not illustrated		

LOUNGE GROUP



1985 ITASCA TABLE OF CONTENTS

IC420RG	A-01 - B-24
IC/IF421RB	C-01 - E-04
IC424RB	E-05 - G-06
ICN26RH	G-07 - I-12

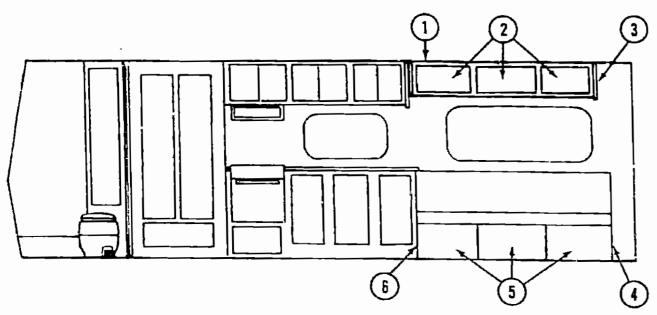
NIGHTSTAND & WARDROBE CABINETS

Key	Parl Number	U/M	Description .
•	078823-02-T09	EA ·	Cabinet Asm Nightstand Overhead - w/o Door or Hardware
1	M78512-06-T09	EA	Door Asm Nightstand Overhead Cabinet - w/o Hardware
2	079315-15-T03	EΑ	Pad - End - Nightstand Overhead - Brown Viny!
3	076166-01-T03	EΑ	Cabinet Asm Rear Bunk - w/o Heater Vent Hole
•	077404-01-000	EA	Drawer Asm Wardrobe Cabinet - 20" x 12.7"
•	009112-01-000	EA	Flange - 1" - Closet Rod
4	M79113-01-T03	EA	Cabinet Asm Nightstand - w/o Countertop, Drawers or Hardware
•	M01852-01-T03	ĒΑ	Countertop Asni Nightstand Cabinet - Sunset Oak
5	M59913-04-T03	EA	Drawer Asm Nightstand Cabinel - 5" x 11.3" x 24.4" Deep - w/o Hardware
•	074491-02-T03	ĒA	Magazine Rack - Oak
•	Not illustrated		-

1985 !CN26HH INDEX

-Toor Plan	G-07 - G-08
Accessories Group	G-09 - G-11
Ballı Group	G-12
Chassis Group	G-13 - G-14
Curtain, Cushion & Pad Group	G-15 - G-20
Dinette Group	G-21 - G-22
Driver's Compartment Group	G-23 - H-01
Electrical Group	H-02 - H-04
Exterior Body Group	H-05 - H-11
Galley Group	H-12 - H-14
Heating & Air Conditioning Group	H-15 - H-16
Interior Finish Group	H-17 - H-11
LP Group	H-1!
Lounge Group	H-20 - H-2
Water & Sewage Group	H-22 - H-2
Window, Vent & Exterior Door Group	H-24 - I-1:

LOUNGE GROUP (CONTINUED)



	00) I I	ъ.	G	_	^1	~1	t
- 31		ш	rv.	LT	L -1		t	۰

.			-
Key	Part Number	U/M	Description
1	07850 <u>8</u> -03-T09	ĒΑ	Cabinal Asm Overhead - Lounge - w/o Doors or Hardware
2	M78512-05-T09	EA	Door Asm Overhead Cabinet - w/o Hardware
3	078510-01-T03	EA	Pad - End - Lounge Overhead Cabinet - Right - Beige Vinyl
4	078821-01-T03	EA	End Panel – Sprung Couch - Right
5	NOTE	ĒΑ	Front Panel Asm Sprung Couch - (See Curtain, Cushion & Pad Group)
6	059750-02-T03	EA	End Panel - Sprung Couch - Left
•	057468-02-000	ĘΑ	Base Asm Sprung Couch - Right
•	057468-03-000	ĘΑ	Base Asm Sprung Couch - Left
•	057468-04-000	EA	Base Asm Spacers - Sprung Couch - 2 per Couch
•	057469-04-000	EA	Leg Asm Sprung Couch - 2 per Couch
•	Not illustrated		, -3

WATER & SEWAGE GROUP

PLUMBING & REPAIR PARTS

	,	,	
Key	Part Number		Description
	033302-02-000		Adapter Asm SWVC Strain - 1 1/2
	062422-01-000		Adapter - Hose Offset - Roducer - 3" x 1 1/2"
	062416-01-000		Adapter - Hose - 3"
	052954-01-000		Adapter - Nose Cone - 3/8 or 1/2 - Plastic
	010224-01-000	EA	Adapter - Plastic - 3/8 MPT x 3/8 Barb
	031602-02-000	EA	Adapter - Plastic - 1 1/2 H x FPT
	010134-01-000	EA	Adapter - Plastic - 1 1/2 Male x MPT
	004020-01-000	QT	Adhesive - ABS Cement
••	010121-01-000	EA	Bushing - Plastic - 1 1/2 S x 1 1/4 H
	010123-01-000	EA	Bushing - Plastic - 2S x 1 1/2 H
	036522-02-000	EA	Cap - 1/2 Flare - Brass
	075730-01-000	EA	Cap - End - Sewer Hose
	062415-01-000	EA	Cap - Sewer - 3" Connector - 1/2 F x 1/2 MPT - Plastic (In Tank Filter)
	052959-02-000	EA	Connector - 1/2 F x 3/8 MPT - Plastic
••	052959-03-000	ΞA	Continuous Waste - Double Sink - 11 7/8" - US
	011091-01-000	EA EA	Continuous Waste Asm Double Sink - CSA
••	053874-01-000	EA	Coupler Rubber - 3" x 3"
	050780-01-000 052960-01-000	EA	Drain Valve - 1/2 F x 1/2 F - Plast :
	010005-01-000	EA	Ethow - Plastic - 1/16 BD x 1 1/2
	010005-01-000	EA	Elbow - Plastic - 1/8 BD x 1 1/2 x 4.53 H x H
	010008-01-000	EA	Elbow - Plastic - 1/4 BD x 1 1/2 x 30 Left
	010051-01-000	EA	Elbow - ST - Plastic - 1/8 ED x 1 1/2 3450
	010219-01-000	EA	
	034250-01-000	EA	Elbow - Plastic - 1/4 Bit = 1 1/2 x 90° x H x H
	035539-01-000	EA	
	052957-01-000		Elbow - Plastic - 1/2 F x 3/8 MPT
-	052957-02-000	EA	Elbow - Plastic - 1/2 F x 1/2 MPT
	065120-01-000	EΑ	
	070924-01-000	EA	Elbow - Plastic - Swivel - 1/2 MPT x 1/2 FP
	075726-01-000	EA	
	010147-01-000	ĘΑ	
	010147-02-000	EA	
	077954-01-000	ĒA	
	044928-01-000	FT	Flexible Tubing - 1 1/4 I.D. x 10'
	061607-01-000		
	061507-02-000	EA	
	052961-01-000	EA	
••	046524-01-000	EA	
	040324-02-000	EA EA	
	052953-01-000 052952-01-000		
•			
			•
	053335-01-000		·
	075665-01-000		
	045729-01-000		· · · · · · · · · · · · · · · · · · ·
	045729-02-000		
•	010201-01-000		
	042989-04-000	E	A Spinweld Fittings - Plastic - 3/8 FPT
	042989-02-000) E	
	042989-03-000) E	
	010071-01-000) .E	
	010072-01-000) E	
•	·· 010079-01-000		
	046172-01-000		A Tee - Plastic - 3/8 B x 3/8 B x 3/8 MPT
	052355-01-030		A Tee - Plastic - 1/2 F x 1/2 F x 1/2 MPT
	052955-01-000		A Tee - Plastic - 1/2 F x 1/2 MPT x 1/2 F
	039800-01-000		T Tubing - Polybutyl - 1/2 O.D. (Water Line)
	074452-02-000	U F	T Tubing - Vinyl - 3/8" I.D.
	i ne iliustrated	parts t	reakdown for this item is provided on the Common Items Fiche.

1985 ITASCA TABLE OF CONTENTS

1C420RG	A-01 - B-24
IC/IF421RB	C-01 - E-04
IC424RB	E-05 - G-06
ICN26RH	G-07 - 1-12

Floor Plan	G-07 - G-08
Accessories Group	G-09 - G-11
Bath Group	G-12
Chassis Group	G-13 - G-14
Curtain, Cushion & Pad Group	G-15 - G-20
Dinette Group	G-21 - G-22
Driver's Compartment Group	G-23 - H-01
Electrical Group	H-02 - H-04
Exterior Body Group	H-05 - H-11
Galley Group	H-12 - H-14
Heating & Air Conditioning Group	H-15 - H-16
Interior Finish Group	H-17 - H-18
LP Group	H-19
Lounge Group	H-20 - H-21
Water & Sewage Group	H-22 - H-23
Window, Vent & Exterior Door Group	H-24 - I-12

WATER & SEWAGE GROUP (CONTINUED)

HOLDING TANKS & WATER HEATERS

Key	Part Number		Description
_	M01275-55-000		Tank Asm Water - 40 Gallon - w/Fittings
	078252-91-000	EA	Tank Asm Water - 40 Gallon - w/o Fittings
	0755 89 -01-000	EA	Tank Asm: - Holding - 33 Gallon - w/o Fittings - Waste Water
	075298-01-000	EA	Tank Asm Holding - 37 Gallon - w/o Fittings - Sewage
••	051391-01-000	EA	Water Heater - w/o Motor Aid - G6A3
••	051393-01-000	EA	Water Heater - w/Motor Aid - GH6-3E
••	The illustrated pa	rts brea	akdown for this item is provided on the Common Items Fiche.

WINDOW, VENT & EXTERIOR DOOR GROUP

ACCESS DOOR

	`		
Key	Part Number	U/M	Description
	079578-01-T09	EA	Door Asm Storage - Insulated - Gray - w/Key Lock
	079578-02- T 09	EA	Door Asm Storage - Gray - w/Key Lock (Gen.)
	079436-03-T09 -	EA	Door Asm Luggage - Gray - w/Key Lock
	078969-03-T09	ĒΑ	Door Asm Refrigerator Access - Gray - w/Twist Lock
	M79436-02-T09	EA	Door Asm Spare Tire Compartment - Gray - w/Key Lock
	079436-01-T09	EA	Door Asm Access - Gray - w/Key Lock (Battery)
	M01883-01-T09	EA	Door Asm Generator - Gray - w/Twist Lock
	052009-03-000	EA	Door Asm Water Heater - Gray
	052181-01-000	EA	Bafile - Generator Door
	052423-D3-000	EA	Door - Sewer Hose - Gray
	052424-03-000	EA	Jamb - Power Cord/Fuel Fill Door - Gray
	063742-03-000	EA	Door - Power Cord - Gray
	054543-03-000	EA	Hatch - Power Cord Door - Gray
	054530-01-000	EA	Door Holder
	042441-01-000	EA	Lock Asm key Type - Gas Fill
	047305-01-000	EA.	Lock Asm Key Type w/Clip - (Luggage)
	052950-01-700	÷Α	Lock Kit - Twist Type - w/Clip - (Puwer Cord)
	079366-01-000	EΑ	Lock Asm Key Type (Storage)
	079927-01-000	EA	Lock Asm Twist Type (Storage)
			WINDSHIFI D

WINDSHIELD

Key	Part Number	U/M	Description .
	077675-01-000	EΑ	Glass - Windshield - Right
	077675-02-000	EA	Glass - Windshield - Left

VENTS

Key	Part Number	U/M	Description .
_	071290-02-000	EA	Cover - Refrigerator Vent - 11 5/3" x 24 3/4" - Galv. Steel
	071290-01-000	EA	Roof Base - Refrigerator Vent - 7.5" x 26.5" - Galv. Steel
	079355-06-000	EA	Vent - Stovehood - Outside - Gray
	079537-01-000	EA	Vent Asm Roof - Powered - w/o Screen - Alum.
	075056-01-000	ĒΑ	Vent Asm Roof - Non Powered - w/o Screen - Alum.
	078786-01-T03	EA	Screen Asm Roof Vent - Non Powered - Of White
	078785-01-T03	FΔ	Screen Asm Roof Vent Powered - Off White

1985 ITASCA TABLE OF CONTENTS

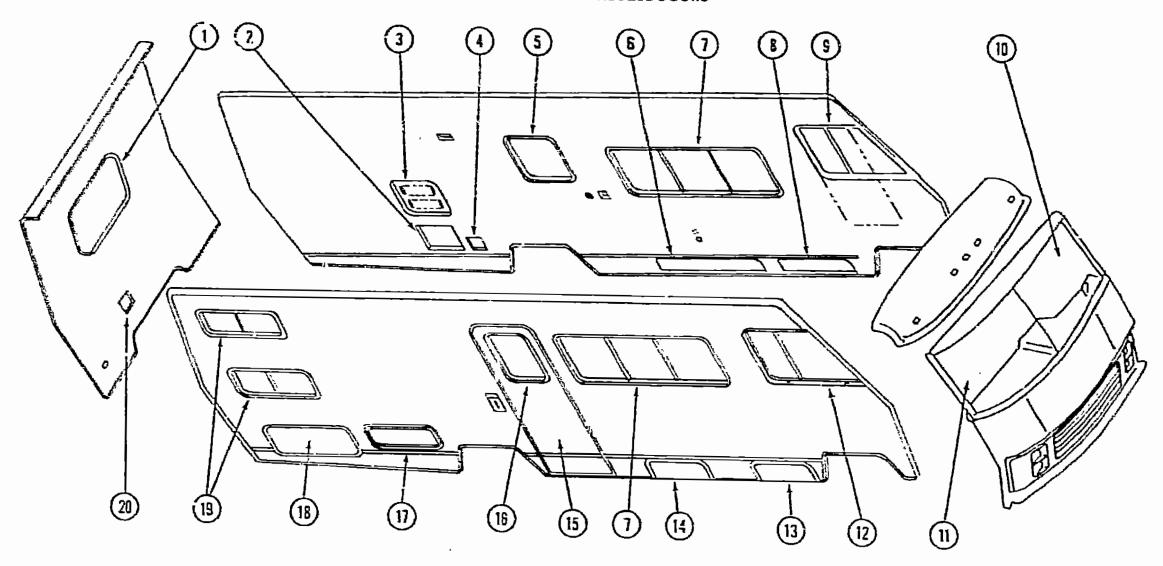
IC420RG	A-01 - B-24
IC/IF421RB	C-01 - E-04
IC424RB	E-05 - G-06
ICN26RH	G-07 - I-12

1985 ICN26RH INDEX

Floor Plan	G-07 - G-08
Accessories Group	G-09 - G-11
Bath Group	G-12
Chassis Group	G-13 - G-14
Curtain, Cushion & Pad Group	G-15 - G-20
Dinette Group	G-21 - G-22
Driver's Compartment Group	G-23 - H-01
Electrical Group	H-02 - H-04
Exterior Body Group	H-05 - H-11
Galley Group	H-12 - H-14
Heating & Air Conditioning Group	H-15 - H-16
Interior Finish Group	H-17 - H-18
LP Group	H-19
Lounge Group	H-20 - H-21
Water & Sewage Group	H-22 - H-23
Window, Vent & Exterior Door Group	H-24 - I-12

H-23

WILLDOWS & ACCESS DOORS

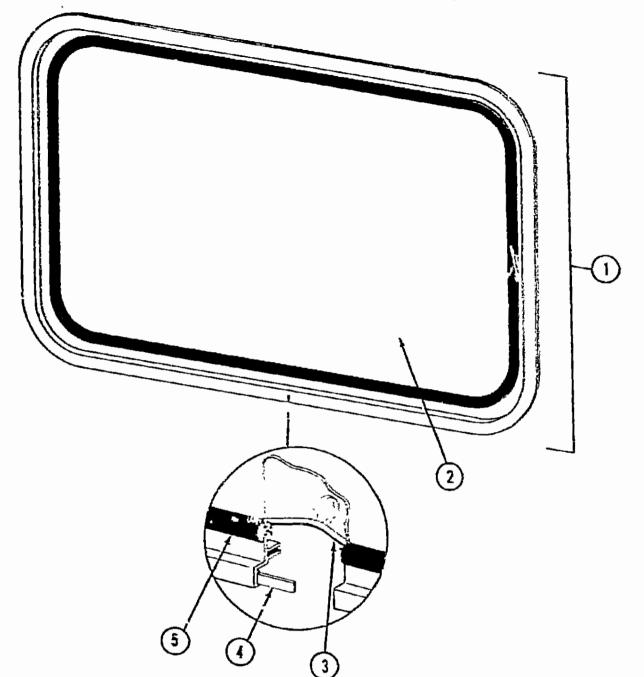


7 81	079415-01-T03 052009-03-000 079355-01-000 NOTE 048631-34-000 M79435-03-T09 075738-02-000	EA EA EA EA EA EA EA	Description Window Asm Rear Escape - 23" x 29" Door Asm Water Heater Vent - Stovehood - Outside Door Asm Power Cord (See Access Door) Window Asm. w/Charcoal Screen - Left - Single Stider Door Asm Luggage Window Asm w/Charcoal Screen Door Asm Spare Tire Compartment Window Asm Left Front Stant Stider - 23" x 39"	12 13 14 15 16 17 18 19	079436-01-T09 079436-03-T09 M01870-04-T09 079733-04-T03 078969-03-T03 079578-01-T09	EA EA EA EA EA EA EA	Description Glass - Windshield - Right Glass Windshield - Left Window Asm Right Front Slant Slider - 23" x 39" Door Asm Access - 25.3" x 9" w/Key Lock Door Asm Access - 25 3" x 9" w/Twist Lock Door Asm Radius Entry w/Screen Door Window Asm Picture - 17" x 25" Door Asm Refrigerator Access - w/Twist Lock Door Asm Insulated Storage Door Asm Generator - w/o Baffle Door Asm Luggage - Beige Window Asm 15" x 37" - w/Charcoal Screen
---------	--	--	---	--	--	----------------------	--

1985 ITASCA TABLE OF CONTENTS

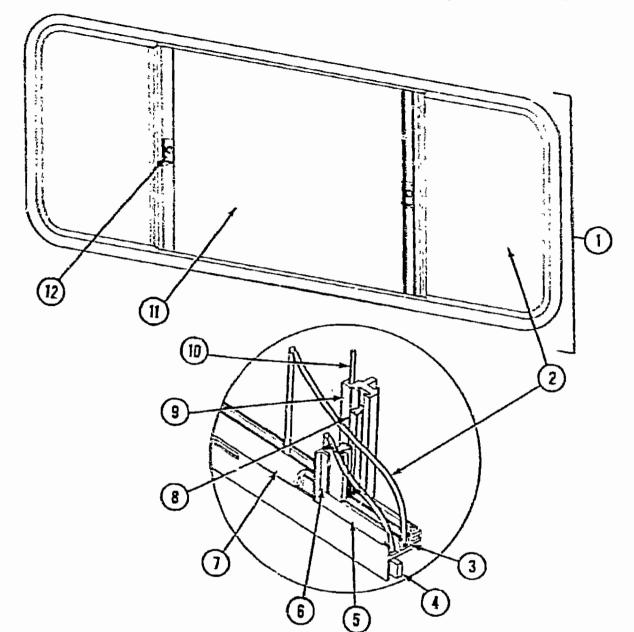
IC420RG	A-01 - B-24
IC/IF421RB	C-01 - E-04
IC424RB	E-05 - G-06
ICN26RH	G-07 - 1-12

Floor Plan	G-07 - G-08
Accessories Group	G-09 - G-11
Bath Group	G-12
Chassis Group	G-13 - G-14
Curtain, Cushion & Pad Group	G-15 - G-20
Dinette Group	G-21 - G-22
Drater's Compartment Group	G-23 - H-01
Electrical Group	H-02 - H-04
Extenor Body Group	H-05- H-11
Gatley Group	H-12 - H-14
Heating & Air Conditioning Group	H-15 - H-16
Interior Finish Group	H-17 - H-18
LP Group	H-19
Lounge Group	H-20 - H-21
Water & Sewage Group	H-22 - H-23
Window, Vent & Exterior Door Group	H-24 - I-12



Key	Part Number	U/M	Description
1	079415-01-T03	EA	Window Asm Rear Escape - 23" x 29" - Black (w/o inside frame)
2	002174-01-000	EA	Glass - 1/8" x 19 6" x 25 92"
3	002285-01-000	FT	Filler - Weatherstrip - Black
4	020395-01-000		Pull Ring - Escape Window
5	053767-02-000	FT	Tape - 3/16" Bead x 25" - Gray
6	002282-01-000	FT	Weatherstrip125" - Window
•	020749-05-000	EA	Inside Frame - Escape Window - Beige (not included in assembly)
•	006199-01-000	EA	Label - Exit - Escape Window
•	Not illustrated		

WINDOW, VENT & EXTERIOR DOOR GROUP (CONTINUED)

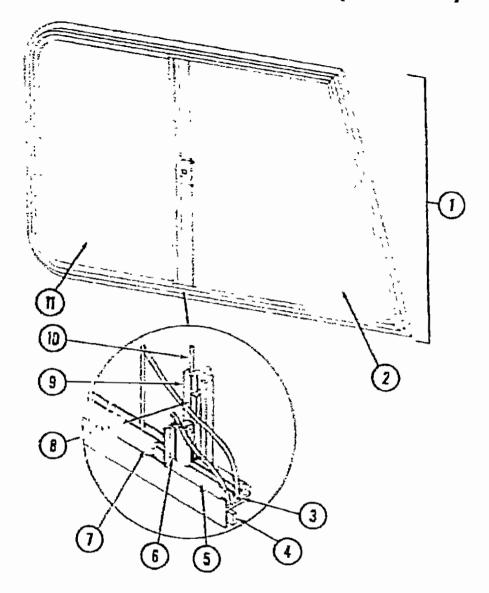


Key	Part Number	U/M	Description
1	075738-02-000	EA	Window Asm Double Slider - 25" x 65" - Black (w/o inside frame)
•	067609-06-000	ΞA	Inside Frame - Beige (not included in assembly)
2	047822-04-000	EA	Glass - Sliding - 1/8" x 24" x 21.03" - Gray
3	002324-02-000	FT	Channel - Weatherstrip - Glass Run - 1/8" Glass
4	069640-06-000	FT	Ribbon Sealer - 5/16" Bead x 15'
5	002309-02-000	FT	
6	M69886-03-003	EΑ	
7	057374-02-000	FT	Extr. Vinyl - Window Seal - Black
8	073740-01-000	Fī	
9	069896-02-000	EΑ	Inside Mullion - Slider Window - Black
10	002298-02-000	FT	Spline130" Dia Charcoal (Screen)
11	002188-05-000	EA	Glass - Stationary - 1/8" x 24" x 25.5"
12	047369-01-700	EA	
•	023713-02-000	ĒΑ	Weephole Cover - Black Plastic
•	002293-02-000	SF	Screen - Window - 26" - Charcoal
•	Not illustrated		

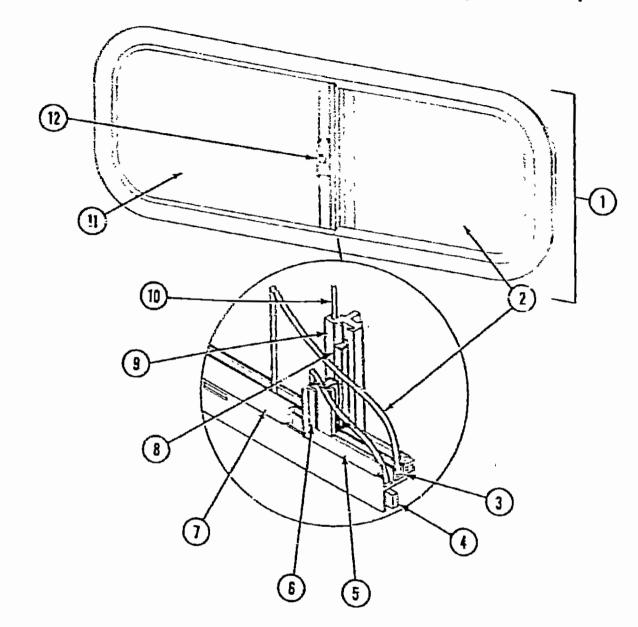
1985 ITASCA TABLE OF CONTENTS

1C420RG	A-01 - B-24
IC/IF421RB	C-01 - E-04
IC424RB	E-05 - G-06
ICN26RH	G-07 - I-12

loor Plan	G-07 - G-08
Accessories Group	G-09 - G-11
Bath Group	G-12
Chassis Group	G-13 - G-14
Curtain, Cushion & Pad Group	G-15 - G-20
Dinette Group	G-21 - G-22
Driver's Compartment Group	G-23 - H-01
Electrical Group	H-02 - H-04
xterior Body Group	H-05 - H-11
Salley Group	H-12 - H-14
leating & Air Conditioning Group	H-15 - H-16
nterior Finish Group	H-17 - H-18
.P Group	H-19
ounge Group	H-20 - H-21
Vater & Sewage Group	H-22 - H-23
Vindow, Vent & Exterior Door Group	
The second of th	H-24 - I-12



WINDOW, VENT & EXTERIOR DOOR GROUP (CONTINUED)



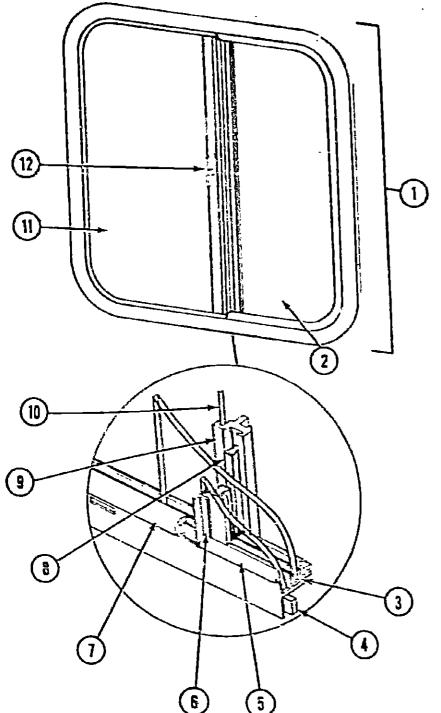
IC420RG A-01 - B-24 IC-IF421RB C-01 - E-04 IC424RB E-05 - G-06 ICN26RH G-07 - I-12

1985 ITASCA TABLE OF CONTENTS

Floor Plan	G-07 - G-08
Accessories Group	G-09 - G-11
Bath Group	G-12
Chassis Group	G-13 - G-14
Curtain, Cushion & Pad Group	G-15 - G-20
Dinette Group	G-21 - G-22
Driver's Compartment Group	G-23 - H-01
Electrical Group	H-02 - H-04
Exterior Body Group	H-05 - H-11
Galley Group	H-12 - H-14
Heating & Air Conditioning Group	H-15 - H-16
Interior Finish Group	H-17 - H-18
LP Group	!1-19
Lounge Group	H-20 - H-21
Water & Sewage Group	H-22 - H-23
Window, Vent & Exterior Door Group	
•	

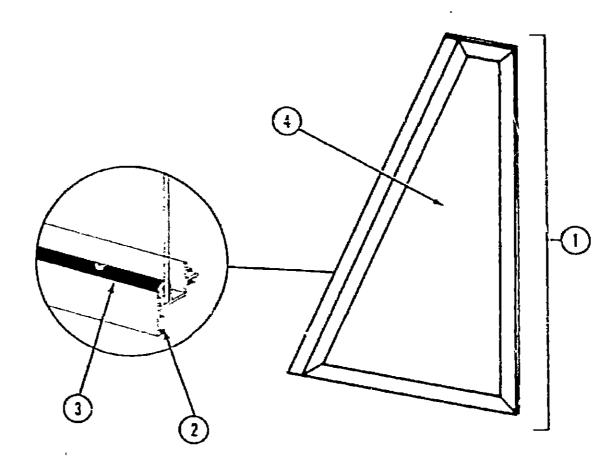
Kay	Part Number	U/M	Description
1	079429-01-T03	EΑ	Window Asm Front Slant Slider - Passenger (w/o inside frame)
1	079429-02-T03	EΑ	Window Asm Front Slant Slider - Driver (w/o inside frame)
•	079573-01-T03	EΑ	Inside Frame - Slant Slider - Passenger (not included in assembly)
•	079573-02-T03	EΑ	Inside Frame - Stant Stider - Driver (not included in assembly)
2	057656-03-000	EA	Glass19" x 28.11" x 27" - Stationary (Passenger)
2	057676-05-000	EΑ	Glass19" x 28.11" x 27" - Stationary (Driver)
3	002324-02-000	FI	Channel - Weatherstrip - 3/16" Glass
4	069640-01-000	FT	Ribbon Sealer - 1/4" Bead x 20"
5	050216-02-000	FT	Window Seal19" - Glass
6	002389-03-203	EA	Seal Holder w/Firi Seal - 27.12" - Black
7	041928-02-000	FT	Window Seal - Channel - 3/16" Glass
8	073740-01-000	FT	
9	078562-07-000	EA	Mullion - Slider Window - Black
10	002238-02-000	FT	
11	057657-03-000	EA	
•	079204-01-000	EA	
•	079574-01-T03	EA	
•	079574-02-T03	EA	Slider Screen Asm Driver
•	002292-02-000	SF	
•	016310-03-000	EA	Handle - Slider Screen - Black
•	Not illustrated		

Xey 1 2 3 4 5 6 7 8 9 10 11 12	002208-02-000	UME E AFFFFFAFFAFAAAS	(w/o inside frame) Inside Frame - Single Slider Window - Beige - 15" x 37" (not included in assembly) Glass - Sliding - 1/8" x 14.4" x 19" - Gray Channel - Weatherstop - Glass Run - 1/8" Glass Ribbon Sealer - 5/16" Bead x 15' Spline - Glass - 1/8" - Black Seal Holder w/Fin Seal - 13.60" - Black Seal - Window Channel - 1/8" Glass - Black Seal - Fin - Pile - 460" Mullion - Slider Window - Black Spline130" Dia Charcoal (Screen) Glass - Stationary - 1/8" x 14.4" x 19" - Gray Latch Kit - Window - Plastic w/Fastener
--------------------------------	---------------	-----------------------	---



1-7

WINDOW, VENT & EXTERIOR DOOR GROUP (CONTINUED)



1935 ITASCA TABLE OF CONTENTS

 IC420RG
 A-01 - B-24

 IC4F421RB
 C-51 - E-04

 IC424RB
 E-05 - G-06

 ICM26RH
 G-07 - 1-12

1985 ICN26RH INDEX

G-07 - G-03 G-09 - G-11

Bath Group	G-12
Chassis Group	G-13 - G-14
Curtain, Cushion & Pad Group	G-15 - G-20
Dinette Group	G-21 - G-22
Driver's Compartment Group	G-23 - H-01
Electrical Group	H-02 - H-04
Exterior Body Group	H-05 - H-11
Galley Group	H-12 - H-14
Heating & Air Conditionir g Group	H-15 - H-16
Interior Finish Group	H-17 - H-18
LP Group	H-43
Lounge Group	H-20 - H-21
Water & Sewage Group	H-22 - H-23
Window, Vent & Exterior Door Group	H-24 - I-12

	r Na sa Maranhara			
Key	Part Number	U/M	Description	
1	048631-34-000	ĒΑ	Window Asm Left Single Stider - 20" x 25" - Black (w/o inside frame)	
•	042147-12-000	EA	Inside Frame - Beige (not included in assembly)	
2	047820-01-000	EA	Glass - Sliding - 1/8" x 13/68" x 19"	
3	002324-02-000	FI	Channel - Weatherstrip - Glass Run - 1/8" Glass	
4	069640-06-000	Fī	Ribbon Sealer - 5/16* Bead x 15'	
5	002309-02-000	FT	Spline - Glass - 1/8" - Black	
6	M69886-03-011	EΑ	Seal Holder w/Fin Seal - 18.19" - Black	
7	057374-02-000	FT	Extr. Vinyl - Window Seal - Black	
8	041928-02-000	FT	Seal - Window Channel	
9	041894-12-000	EA	Inside Mullion - Slider Window - Black	
10	073740-01-000	FT	Seal - Fin - Pile460"	
11	002241-02-000	EA	Glass - Stationary 1/8" x 12.3" x 19°	
12	047359-01-700	EA	Latch Kit - Window - Plastic w/Fastener	
•	023713-02-000	EA	Weephole Cover - Black Plastic	
•	002293-02-000	SF	Screen - Window - 26" - Charcoal	
•	U02298-02-000	FT	Spline130" Dia Charcoal (Screen)	ŀ
•	Not illustrated		•	

y.	Part Number	U/M	Description
1	079421-01-T03	EA	Window Asm Front Stant - Passenger (w/o inside frame)
1	079421-02-T03	EA	Window Asm Front Stant - Drivers (w/o inside frame)
•	079215-01-000	EA	Inside Frame - Front Slant - Passenger - Beige (not included in assembly)
•	079215-02-000	EA	Inside Frame - Front Slant - Drivers - Beige (not included in assembly)
2	069640-01-000	FT	Tape - 1/4" Bead x 20"
3	002309-02-000	FT	Spline - Glass - 1/8" - Black
4	057656-04-000	E٩	Glass19" x 28.11" x 13.93"
•	Not illustrated		

Floor Plan

Accessories Group

Part Number

079624-01-T09

079624-02-T09

064088-03-000

064068-04-000

061400-06-000 046886-03-000

064499-02-000

064499-03-000

079214-03-000

079214-04-000 079250-03-000

079250-04-000

045017-06-000

045017-08-000

045017-05-700

041250-01-060

063731-01-000

039979-02-000

039540-02-000

039738-01-000 039539-01-000

063124-02-000

079248-03-000

079249-03-000

079248-04-000

079249-04-000

064184-01-000

063768-01-000

053993-03-000

063993-08-000

066109-02-000

064580-01-000

064219-01-000

063888-03-000

064075-01-000

079101-02-T03

079101-01-T03 079577-02-T03

079577-01-T03

057657-64-000

047369-01-700 002188-06-000 002324-01-000 069640-06-000

057374-02-000

002309-02-009

002389-03-203

002258-01-000

078562-07-000

002292-02-000

002298-02-000 016310-03-000

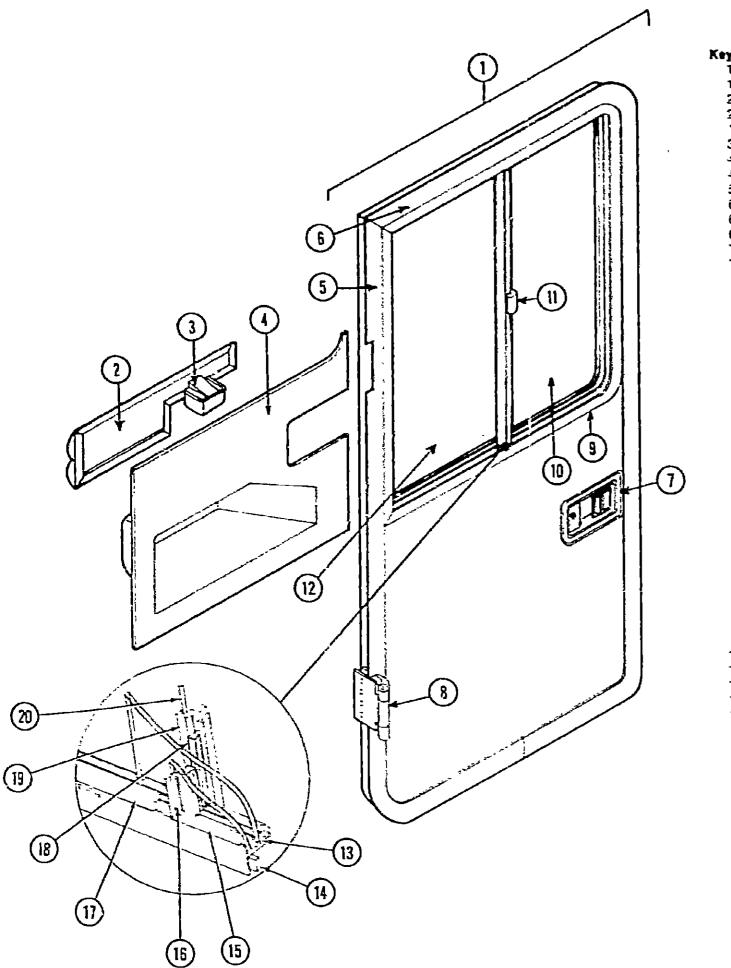
079204-01-000

073740-01-000

063977-03-000

Not illustrated

1-9



DRIVER & PASSENGER CAB DOORS

Pad Asm. - Trim - Beige Vinyl - Drivers Door

Panel - Driver Door - Inner - Light Oak Plastic

Door Frame - Front - Gray - Passenger Door Door Frame - Rear - Gray - Diwers Door

Door Frame - Rear - Gray - Passenger Door

Inside mate - Door Lock - wilnside Handle

Strike Bolt - Entrance Door (Jamb Mount)

Paddle Asm. - Door Lock - Exterior - Passenger

Paddle Asm. - Soor Lock - Drivers

Switch - Push Button - Door On/Off

Lock Cylinder w/Keys - Lynor

Latch Claw - Entry Door Lock

Deadboil - Entrance Door Lock

Plate - Strike : - 8 1/4" x 1" - Black

Jamb - Driver Door - Front - Gray

Jamb - Driver Door - Rear - Gray

Hinge Asm. - Driver Door - Gray

Drip Cap - Driver Door

Strap - Driver's Door

Bulb Seal - 145"

Sill Plate

Jamb - Passenger Door - Front - Gray

Jamb - Passenger Door - Rear - Gray

Hinge Asm. - Passenger Door - Gray

Retainer - Driver Door Check Strap

Glass - .19" x 28.11" x 12.25"

Seal - Window Ghannel - Black

Outside Mulion - 27.12" - Black

Inside Mullion - Slider Window - Black

Spline - Charcoal - Screen - _130" Dia.

Screen - Window - 20" - Charcoal

Tape - 5/16" Bead x 20"

Spline - Glass - Black

Weatherstrip - Glass Seal

Screen Handle - Black

Seal - Fin - Pile - 460"

EA Step Asm. - Upper - Door

Bracket - Mullion - Black

Check Strap - Driver Door - Seat Balt Webbing

Latch - Window - Plastic w/Fastener
Glass - .19" x 28.11" x 12" - Stationary
Channel - Weatherstrip - Glass Run - .19" Glass

Assist Handle - Beige Steel Tube (2 required per door)

Window Asm. - Driver Door - Black (w/o inside frame)

Window Asm. - Passenger Door - Black (w/o inside frame) Inside Frame - w/Slider Screen - Driver Door - Beige

Inside Frame - w/Slider Screen - Passenger Door - Beige

Panel - Passenger Door - Inner - Light Oak Plastic

Pad Asm. - Trim - Beige Vinyl - Passenger

Door Frame - Front - Gray - Drivers Door

Door Asm. - Driver - Gray

Door Asm. - Passenger - Gray

Assist Strap - 12" - Beige Vinyl Ash Tray Asm. - Chrome

U/M Description

EA

EΑ

ΕA

EΑ

EΑ

EA

EΑ

EA

FT

FΤ

FT

Fī

FT

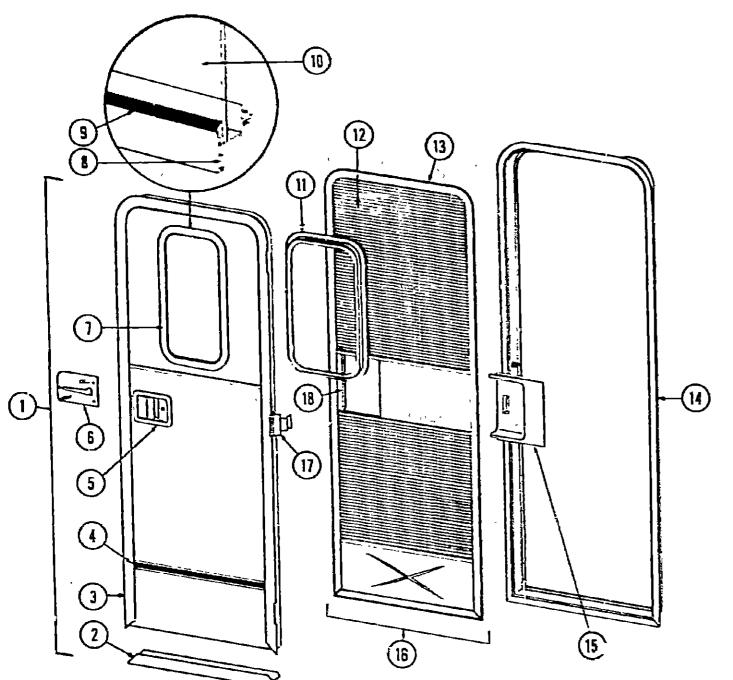
FT

1985 ITASCA TABLE OF CONTENTS

IC420RG	A-01 - B-24
IC/IF421RB	C-01 - E-04
IC424RB	E-05 - G-05
ICN26RH	G-07 - I-12

Floor Plan	G-07 - G-03
Accessories Group	G-09 - G-11
Bath Group	G-12
Chassis Group	G-13 - G-14
Curtain, Cushion & Pad Group	G-15 - G-20
Dinette Group	G-21 - G-22
Driver's Compartment Group	G-23 - H-01
Electrical Group	H-02 - H-04
Exterior Body Group	H-05 - H-11
Galley Group	H-12 - H-14
Heating & Air Conditioning Group	H-15 - H-16
Interior Finish Group	H-17 - H-18
LP Group	H-19
Lounge Group	H-20 - H-21
Water & Sewage Group	H-22 - H-23
Window, Vent & Exterior Date Group	H-24 - I-12

ENTRANCE & SCREEN DOOR



· ,						
Key	Part Number	U/M	Description			
1	M01870-04-T09	EA	Door Asm Radius Entry w/Screen Door			
2		EA	Frame - Entry Door (Bottom Portion Only)			
3	076563-03-000	EA	Frame - Entry Door (Except Bottom Portion)			
4	059576-09-000	EΑ	Feature Strip w/o Insert - Extr 14"			
•	001030-02-004	EA	Insert - Feature Strip - 17' - Stucco - Off White			
•	009731-01-000	EA	End Cap - Feature Strip			
5	945017-05-000	EA	Paddle Asm Deer Lock - Extenov			
•	045017-95-700	EΑ	Lock Cylinder w/Keys - Lynor			
•	039539-01-000	EA	Striker Boll - Entry Doors			
•	039540-01-000	EA	Laten Claw - Entry Door			
•	039738-01-000	EA	Dead Bolt - Entry Door			
6	039979-01-000	EA	Plate - Inside Lock - Includes Inside Handle			
•	052186-01-000		Lock Asm Complete - Lynor			
7	079733-04-T03		Window Asm Picture - 17" x 25" - Black (w/o inside frame)			
8	059540-06-000	FT	Ribbon Sealer - 5/16* Bead x 15'			
9	002309-02-000	FT	Spline - Glass - 1/8" Black			
10	002181-06-000	EA	Glass - Picture Window - 1/8" x 16.25" x 24" - Gray			
11	067609-03-000	EA	Inside Frame - Beige (not included in assembly)			
12		SF	Screen - Window - 26" - Charcoal			
13		FT	Seal Tapa - 1/8" x 3/8" - Press On			
14	078591-02-000	ĒΑ	Jamb Asm Entrance Door			
•	051049-01-000	EA	Jamb - Entrance Door - Bottom			
15		EA	Slider - Screen Door - Light Oak Plastic			
16		EA	, Door Asm Screen			
17		ĒΑ	Hinge - Entrance Door (3 used per door)			
18		EA	Cap - Screen Door - Light Oak Plastic			
•	009016-01-000	EA	Catch - Elbow - Spring Loaded - Screen Door			
•	039863-01-000	EA	Catch Asm Single Rotter wrStrike - Screen Dear			
•	076231-01-000	EA	Spacer - Latch - Screen Door			
•	011431-01-000	EA				
•	077332-00-000	EA	• • •			
•	0.3210 0.030	EA				
•	013030-01-000	FT				
•	0/3/35-02-000	EA	<u> </u>			
•	013013-01-000	FT	Seal - Pile - Adhesive Back			
	019911-01-000	Fī				
	002294-01-000	FT				
•	ひこうしつしている	EA				
	00332 3 04 00 0	EA				
	012022-01-000	EA				
	010440-01-000	ĒΑ	Deadbolt - Press Kit - 5"			
•	Not illustrated					

1965 ITASCA TABLE OF CONTENTS

C420RG	A-01 - B-24
IC/IF421RB	C-01 - E-04
C424RB	E-05 - G-06
ICN26RH	G-07 - I-12

Floor Plan	G-07 - G-08
Accessories Group	G-09 - G-11
Bath Group	G-12
Chassis Group	G-13 - G-14
Curtain, Cushion & Pad Group	G-15 - G-20
Dinette Group	G-21 - G-22
Driver's Compartment Group	G-23 - H-01
Electrical Group	H-02 - H-04
Exterior Body Group	H-05 - H-11
Galley Group	H-12 - H-14
Heating & Air Conditioning Group	H-15 - H-16
Interior Finish Group	H-17 - H-18
LP Group	H-19
Lounge Group	H-20 - H-2
Water & Sewage Group	H-22 - H-2
Window, Vent & Exterior Door Group	H-24 - I-1