

# 1985 ICN26RB

.

# 1985 ITASCA TABLE OF CONTENTS

.

ICN23RG ICN26RB ICP28RU T2 ICN31RT

.

A-01 - C-12 C-13 - E-20 E-21 - H-02 H-03 - J-12

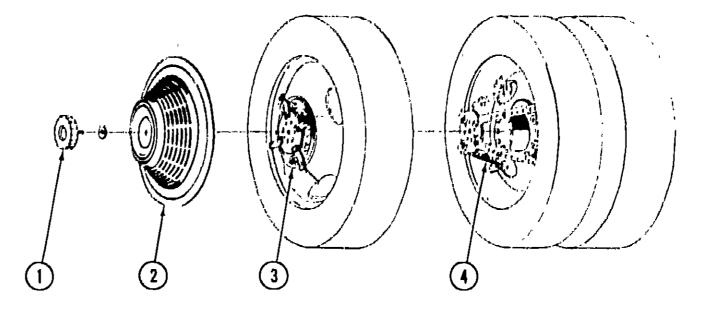
# 1985 ICN26RB INDEX

Floor Plan	C-13 - C-14
Accessories Group	C-15 - C-17
Bath Group	C-18
Chassis Group	C-19 - C-20
Curtain, Cushion & Pad Group	C-21 - D-03
Dinette Group	D-04 - D-07
Driver's Compartment Group	D-08 - D-10
Electrical Group	D-11 - D-13
Exterior Body Group	D-14 - D-20
Galley Group	D-21 - D-23
Heating & Alr Conditioning Group	D-24 - E-01
Interior Finish Group	E-02 - E-03
LP Group	E-04
Lounge Group	E-05
Water & Sewage Group	E-06 - E-07
Window, Vent & Exterior Door Group	E-08 - E-20

-

# ACCESSORIES GROUP

# ACCESSORIES GROUP (CONTINUED)



### WHEEL COVER & MOUNTING HAHDWARE

ey 1	Part Number 064082-02-000	U/M EA	Description Rotaining Nut - Delmet - Wheel Co
2	073426-01-700	EA	Wheel Cover - Bolt On - 16" x 16,5"
3	073426-04-700	EA	Retention Bracket Asm Wheel Co
4	073426-04-701	EA	Retention Brackot Asm Wheel Co
•	073426-04-000	EA	Retention Bracket Asm - Wheel Cr
•	Not illustrated		

# ELECTRIC STEP ASSEMBLY

Key	Part Number 075461-01-000 075461-01-700 041250-01-000 075461-01-704 075461-01-705 075461-01-706 075461-01-707 075461-01-708 075461-01-709 075461-01-710 075461-01-711 075241-01-000 075723-02-000		Description Electric Step Asm, w/Light Motor Door Switch Under Step Control Unit 4-Way Plug (Dash End) Kill Switch Step Light 4-Way Plug (Control Box End) 90 Degree Plug Gear Drive Link Support Asm Step Block - Support Spacer w/Holes
	075723-02-000	EA	Block - Support Spacer w/Holes

# **GENERATORS & COMPONENTS**

Part Number	U/M	Description
054429-01-000	EA	Generator - Onan - 4,0 kw
052168-01-000	EA	Generator - Onan - 4,25 kw
054433-01-000	EA	Generator - Onan - 6.5 kw
069229-01-000	EA	Generator - Kohler - 4.5 kw
072332-01-000	EA	Generator - Kohler - LP - 4.5 kw
701629-02-000	EA	Installation Package
024732-01-016	EA	Tailpipe - 1.5" O.D. x 43.50"
067753-01-000	EA	Muffler - Generator - w/Spark Arres
007067-01-000	EA	Insulation - Fiberglass - 1"

# (2) 3

### EXTERIOR MIRRORS

### Key

•

- ey
   Part Number

   1
   049347-01-000

   2
   049348-03-000

   3
   049944-04-000

   065116-01-000

   0055116-01-000
   U/M Description Mirror Head - 7 1/2" x 10 1/2" EA EA Arm - Low Mount Mirror - Black EA Bracket - Mirror - Outside - Black EA Mirror - West Coast - Double - Passenger EA Mirror - West Coast - Double - Driver
  - 065116-02-000
    - EA Mirror Convex Adhesive Back
- 006043-01-000 Not illustrated •

# RADIO & RELATED COMPONENTS

Key	Part Number	U/M	Description
	031105-01-000	EA	Antenna - Radio - Side Mount
	031105-01-700	EA	Antenna Holder - Radio - Upper
	064792-01-000	EA	Grille - Speaker - 5.25" - w/Mesh - Brown
	075903-01-000	EA	Radio - AM/FM/MPX w/Cassette
	075904-01-000	EA	Radio - AM/FM/MPX w/Cassette - Electronic Tuning
	073741-02-000	EA	Speaker - 4″ x 6″ - Oval
	073431-01-000	EA	Speaker - 5.25 - 3/Way (Pair)
	004704 04 000	-	fleaster Despected 5.05"

064791-01-000 EA Speaker - Recessed - 5.25" Key

Key

# 1985 ITASCA TABLE OF CONTENTS

ICN23RG ICN26RB ICP28RU T2 (CN31RT

A-01 - C-12 C-13 - E-20 E-21 - H-02 H-03 - J-12

over 5" - Delmet (1) Cover Support - Heavy Duty - Front (1) Cover Support - Heavy Duty - Rear (1) Cover Support - Heavy Duty - (Set/4)

	^
Floor Plan	C-13 - C-14
Accessories Group	C-15 - C-17
Bath Group	C-18
Chassis Group	C-19 - C-20
Curtain, Cushion & Pad Group	C-21 - D-03
Dinette Group	D-04 - D-07
Driver's Compartment Group	D-08 - D-10
Electrical Group	D-11 - D-13
Exterior Body Group	D-14 - D-20
Galley Group	D-21 - D-23
Heating & Air Conditioning Group	D-24 - E-01
Interlor Finish Group	E-02 - E-03
LP Group	E-04
Lounge Group	E-05
Waler & Sewage Group	E-06 - E-07
Window, Vent & Exterior Door Group	E-08 - E-20

# ACCESSORIES GROUP (CONTINUED)

ŧ.

- .

# MISCELLANEOUS ACCESSORIES

	MISCELLANEOUS ACCESSORIES					
<b>.</b>		11/14	Description			
Key	Part Number 054185-22-000	U/M, EA	Description Owners Manual - 1985 - Itasca & Winnebago			
	070319-01-000	EA	Antenna - TV - (Winoguard Antonna)			
	076319-03-000	FT	Conxial Cable - 75 Ohm (Wineguard Antonna)			
	076319-04-000	ĒÁ	Connector & Ferrule (Wineguard Antenna)			
	076310-09-000	EA	Wall Plato/Receptacle - Brown (Wineguard Antenna)			
	078319-05-000	EA	Wallplato - Power Supply - Ivery			
	070319-06-000	ĒA	Adapter - Cablo Rool Plate			
	076319-07-000	EA	Wallplate - Power Supply - Brown			
	076319-08-000	ĒΛ	Wallplate - Receptacle - Ivory			
	076319-09-000	ĒĂ	Wallplate - Receptacie - Brown			
	017518-01-000	ΕA	Mud Flap w/Holes - 14" x 18" - Black			
	041944-03-000	EA	Fire Extinguisher - 5BC			
	041944-02-000	ΕA	Brackot - Fire Extinguisher			
	075922-01-000	EA	Microwave Ovon - Litten - 1450			
	078977-01-000	EA	Brackel Asm Microwave - Right			
	078977-02-000	EA	Brackot Asm Microwaya - Loft			
	076253-02-000	EA	Bracket Asm, - Microwave - Bottom (2 required)			
	075922-03-000	EA	Trim Ring - Microwave Ovon			
	075922-04-000	EΛ	Air Exhaust Duct - Microwave Oven			
	079940-01-000	EA	Ladder Asm.			
	079940-02-00()	EA	Luggage Rack Asm,			
	080752-05-000	EA	Steering Wheel - Custom			
	080752-06-000	EA	Adapter Hub - Steering Wheel			
	080752-07-000	EA	Horn Button - Steering Wheel			
	080752-08-000	EA				
	067130-01-000	EA	Ladder Step			
	076980-01-000	EA	End Cap - Ladder Step			
	067125-01-000	EA ·				
	064093-01-000	EA	Luggage Carrier Assembly - 14" x 30" x 60" - Plastic			
	039881-01-000	EA	Catch & Strike - Luggage Carrier			
	072366-01-000	EA	Speed Control Package - Electric - Diesel - Dana			
	072366-01-700 072366-01-701	EA EA	Hex Fittings			
		EA	Cable Only Vacuum Regulator			
	072366-01-702 072366-01-703	EA	Control Switch & Lever Asm.			
	069629-01-000	EA	Speed Control Packago - Electric Dana			
	069629-01-700	EA				
	069629-01-701	ĒA	Vacuum Valve & Electric Switch			
	069629-01-702	EA	Control Switch & Lever Asm.			
	069629-01-703	EA	Harness Asm. (Main Wiring)			
	069629-01-704	EA				
	069629-01-705		Adapter Key			
	074481-01-000		Valve Asm Switch - Speed Control			
	074483-01-000	EA				
	072852-01-000	EA				
	079664-02-000	EA	Weather Center - 8.5" x 8,5"			
	079664-01-000	EA				
	006069-01-000	EA				
	007038-01-000	EA				
	080208-01-000	EA				
	080208-02-000	EA				
	006113-01-000	EA	•			
	079941-01-000	EA	Lamp Asm Fog w/Cover - Amber			

# BATH GROUP

•

### **BATH CABINETRY**

	·		
Key	Part Number M80690-02-T09 M02083-01-T03 076073-01-000 076353-01-T03 M01879-01-T03 077358-02-T09 M76459-27-T09	U/M EA EA EA EA EA EA	Description Cabinot Asm, - Vanity - w/o Counterto Countertop Asm, - Vanity Cabinot - Vi Cabinet Asm, - Medicine - w/o Door o Door Asm Medicine Cabinet w/Mirro Door Asm Bath - 77" x 25.5" - w/o H Drawer Asm Lavatory Door Asm Lavatory
			BATH HARDWARE
Кеу	Parl Numbar M01817-01-T03 075242-02-000 031558-01-000 011048-02-000 011048-04-000 075606-01-000 076137-01-000 066729-01-000 066435-01-000 066436-01-000 066436-01-000 069735-01-000 069735-01-000 011069-02-000 011069-02-000 011069-02-000 011056-02-000 011056-02-000 011056-02-000 011083-01-000 075452-01-000 075453-01-000 075453-01-000 075454-01-000 052563-03-T03 058335-02-000 009112-01-000 0756B0-01-000		<b>Description</b> Bathtub Asm. w/Strainer Faucet - Tub & Shower - Antique Bras Faucet - Tub & Shower - CSA Adapter - Shower Hose/Faucet Shower Head - w/60" Hose Vacuum Breaker - 1/8 MPT - Nylon - Shower Panel - Faucet - Plastic Trim - Jamb - Bathtub Asm. Strainer - Bathtub Asm. Strainer - Bathtub Asm. Nut - Strainer - Plastic - Bathtub Asm Slip Nut - 1,5" Tall Plece - Bathtub Asm Slip Nut - 1,5" Tall Plece - Bathtub Asm Slip Nut - 1,5" Tall Plece - Bathtub Asm Slip Nut - 1,5" x 1,25" x 4" - Brass - Sink - Oval - Ivory Plastic Faucet - Lavatory - Antique Brass Faucet - Lavatory - CSA Tail Plece w/Stopper - 1.25" x 5" - Pla Toilet - Thetford - Aqua Magic - Ivory Tissue Holder - Antique Brass Towel Bar - 18" - Antique Brass Towel Rack Asm Wood Latch - Bathroom Door - w/o Lock Flange - 1" Closet Rod Hinge - Overlay - Antique Brass - Bat Closet Rod - Adjustable Warp Guard - 64"
	058331-05-000 057671-01-000	EA EA	Mirror - Tempered Glass - 12" x 26" Screw Cover - #8 - Antique White
	066433-01-000 071632-01-000 The illustrated ac	EA EA	Cup Hook - Bright Hamper Bag - 49" - w/Elastic

\*\* The illustrated parts breakdown for this item is provided on the Common Items Fiche.

ertop & Doors Victorian Onyx r or Hardware Irror - 16.1" x 30,1" - w/o Hardware Hardwaro

# 0

85**9** 

Shower Head

m. \sm. Bathtub Asm. - Bathtub Asm.

Plastic - Sink ory - 8420 SH

ath Door

-

# 1985 ITASCA **TABLE OF CONTENTS**

ICN23NG ICN26RB ICP28RU T2 ICN31RT

A-01 - C-12 C-13 - E-20 E-21 - H-02 H-03 - J-12

Floor Plan	C-13 - C-14
Accessories Group	C-15 - C-17
Bath Group	C-18
Chassis Group	C-19 - C-20
Curtain, Cushlon & Pad Group	C-21 - D-03
Dinette Group	D-04 - D-07
Driver's Compartment Group	D-08 - D-10
Electrical Group	D-11 - D-13
Exterior Body Group	D-14 - D-20
Galley Group	D-21 - D-23
Heating & Air Conditioning Group	D-24 - E-01
Interior Finish Group	E-02 - E-03
LP Group	E-04
Lounge Group	E-05
Water & Sewage Group	E-06 - E-07
Window, Vent & Exterior Door Group	E-08 - E-20

# CHASSIS GROUP (CONTINUED)

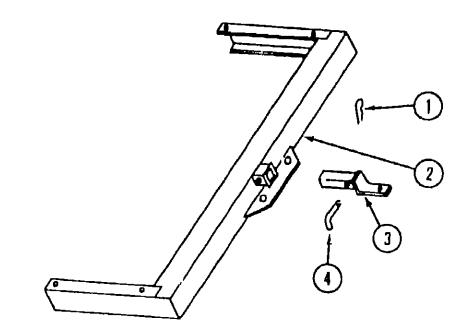
# CHASSIS GROUP

# MICCELLANEOUS CHASCIS

1 5

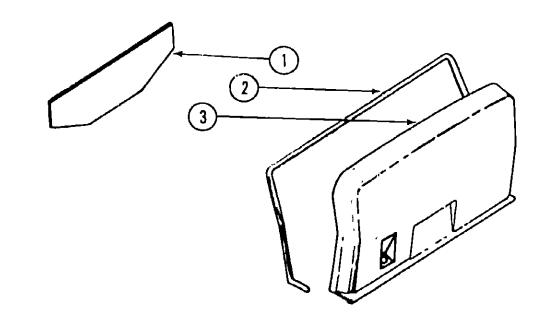
--

	~	_	~ 1 S
Key	Parl Number	U/M	Description
	047441-01-000	EΛ	Battery Terminal • Horizontal Lug
	075723-01-000	EΛ	Block - Switch - Spacer w/o Holes
	078670-02-000	E٨	Bracket - Bumper - Rear
	077852-01-000	EA	Bracket - Front Bumper
	073352-01-000	ΕA	Brackat - Lisense Plate - Front
	072359-01-000	EA	Bottle - Expansion Coolant
	077850-04-000	ΕA	Bumper - Front - Plain
	077850-05-000	ĒA	Bumper - Front - Bright Dip
	077850-09-000	ĒA	Bumper - Front - Chrome
	078584-03-000	ĒA	Bumper - Roar - Dark Gray
	078584-08-000	ĒA	Bumper - Rear - Chromo
	007125-07-000	ĒA	Clamp Asm Muller - 2.25"
	007125-01-000	EA	Clamp Asm, - Muller - 1.62"
	010497-01-000	EA	Clamp - Close - 5/8 (.D.)
	007161-01-000	EA	Clamp - Hose - Spring Type 112
	002401-01-000	ËA	
			Clamp - Hosa - Wormgear22" I.D. ). 1" I.D.
	062401-02-000	EA	Clamp - Hose - Wormgear - 1,56" J.D 2,5" J.D.
	062401-03-000	EA	Clamp - Hose - Wormgear - ,25" I.D 1" I.D.
	062401-04-000	EA	Clamp - Hose - Wormgear - ,69" I.D - 1,25" I.D.
	062401-05-000	EA	Clamp - Hose - Wormgear - 2" (.D 3" ) D.
	062401-06-000	EA	Clamp - Hose - Wormgear22" I.D 62" I.D.
	023146-01-000	EA	Clamp - Screw Type - 4"
	024490-01-000	EA	Compartment - Power Cord - Black Plastic
	071656-01-000	EA	Cover - Radiator - Rear
	071657-01-000	EA	Cover - Radiator - Rear Back (Fan Shroud)
	020167-03-000	EA	Dirl Guard - Rear Wheel
	024138-01-000	EA	Hose - Fuel - 5/16" I.D. SAE 30RI
	006113-01-000	EA	Jack - Hydraulic - 6 Ton - w/Handle
	080208-02-000	EA	Leverage Bar - 21" - Lug Wrench
	080208-01-000	EA	Lug Wrench - 1,06" x 1,0"
	064962-02-000	EA	Rim - Wheel - 16 x 6,00 - 8 Hole Chev.
	075145-06-000	EA	Shield - Heat Muller
	079942-01-000	EA	Shock Absorber - Stabilizer - Front
	079942-02-000	EA	Shock Absorber - Stabilizer - Rear
	079942-07-000	EA	Bracket - Mounting Stabilizer
	063977-03-000	EA	Step Asm Driver Door
	063977-08-000	EA	Step Asm Passenger Door
	024652-01-700	EA	Step Asm Entry
	076241-02-000	EA	Support Asm Electric Step
	061411-03-000	EA	Tailpipe Extension - 2.25" x 10.5'
	065450-04-000	EA	Tledown - Battery
	040546-01-000	EA	Tire - 7.50" x 16 - 8 Ply Poly
	050273-01-000	EA	Tire - 7.50 x 16 - Michelin
	052431-02-000	EA	Tray - Luggage
	080212-01-000	EA	Valve Asm Fuel - 6 Port Select - Aux.
	051377-01-000	EA	Valve Step Asm TR500
	057724-01-000	EA	Wheelwell - Plastic
	008343-01-000	EA	Wire Tie - 6"



# TRAILER HITCH

	' <u>-</u>		
Key	Part Number	U/M	Description
1	034513-01-000	EA	Pln - Hitch - 3/16 Wire
2	077617-01-000	EA	Drawbar Asın.
3	077613-01-000	EA	Drawbar - Ball Mount
4	034512-01-000	EA	Locking Pin - Drawbar



•

1

# 1985 ITASCA TABLE OF CONTENTS

ICN23RG ICN26RB ICP28RU T2 ICN31RT

A-01 - C-12 C-13 - E-20 E-21 - H-02 H-03 - J-12

# 1985 ICN26RB INDEX

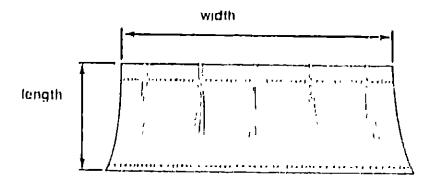
Floor Plan	C-13 - C-14
Accessorles Group	C-15 - C-17
Bath Group	C-18
Chassis Group	C-19 - C-20
Curtain, Cushlon & Pad Group	C-21 - D-03
Dinette Group	D-04 - D-07
Driver's Compartment Group	D-08 - D-10
Electrical Group	D-11 - D-13
Exterior Body Group	D-14 - D-20
Galley Group	D-21 - D-23
Heating & Air Conditioning Group	D-24 - E-01
Interior Finish Group	E-02 - E-03
LP Group	E-04
Lounge Group	E-05
Water & Sewage Group	E-06 - E-07
Window, Vent & Exterior Door Group	E-08 - E-20

•

# NOTICE

In order to assist our Parts Sales Dupt, in providing Interior software items, please include the serial number and the color code number from the vehicle certification label when ordering. This lubel is located on the left sidewall at the end of the dash (A-Body), or on the driver's door latch plate (C-Body).

An example of a color code number is P31, which designates an overall color scheme of a particular unit. The color listed after the item description on the microfiche, indicates the overall unit color. Order the item you desire according to unit color code,



# NOTE:

Key

2

Part Number

029130-01-000

029155-01-000

048395-01-000

Use this illustration when determining length and width measurements for curtains. You will note the width measurement is taken on the top of the curtain with the curtain fully extended. The length measurement is taken from top to bottom.



Cap - Snap - 156" Dia x .17' Barrel

YD Tape Loop - 1" x 25 YD - Beige (Velcro)

3	029156-01-000	EA	Sockel - Snap Fastener
4	029092-01-000	EA	Stud - Nickel Finish
5	029093-01-000	ΈA	Eyelet - Nickel Finish
			CURTAIN HARDWARE
Key	Part Number	U/M	Description
	079946-01-000	EA	Track - Curtain - Front Wraparound - Right
	078846-02-000	EA	Track - Curtain - Front Wraparound - Left
	056001-01-000	EA	Bracket - Shade - Leit
	056002-01-000	EA	Bracket - Shade - Right
	056003-01-000	EA	Bracket - Drapery Relainer - Right
	056003-02-000	EA	Bracket - Drapery Retainer - Left
	056003-03-000	EA	Bracket - Drapery Retainer - Universal
	056784-01-000	EA	Pull - Window Shade - Antique Brass
	056115-01-000	YD	Tape - Clear Plastic - w/Guides
	048394-01-000	YD	Tape Hook - 1" x 25 YD - Beige (Velcro)

U/M Description

EA

EA Socket - Snap Fastener



# BUCKET SEATS

Koy	Part Number	U/M	Description
	079300-02-709	ΕA	Sont Asm Vinyl - Boige
	079300-02-T10	EA	Sent Asm Vinyl - Brown
	079300-02-T11	ĒĀ	Sont Asin, - Vinyl - Blue
	M01862-03-T09	ΕĄ	Cover Asm, - Sent Bollom - Vinyl -
	M01862-03-T10	ĒΛ	Covor Asin Soat Bottom - Vinyl -
	M01862-03-T11	EΛ	Cover Asm Seat Bottom - Vinyl -
	M01862-04-T09	ΕA	Cover Asm Sent Back - Vinyl - Be
	M01862-04-T10	ΕA	Cover Asm Seat Back - Vinyl - Br
	M01882-04-T11	EΛ	Covar Asm Soat Back - Vinyl - Bl
	078804-08-T09	EA	Sent Asm Granduer - Bolgo
	078804-08-T10	EA	Sent Asm Granduer - Brown
	078804-08-T11	ËA	Seat Asm Granduer - Blue
	M01863-03-T09	ĒA	Cover Asm Bucket Seat Bottom -
	M01863-03-T10	ΕA	Cover Asm Bucket Seat Boltom -
	M01863-03-T11	ĒA	Cover Asm Bucket Seat Bottom -
	M01803-C4-T09	EA	Cover Asni - Bucket Sent Back - B
	M01863-04-T10	ĒA	Cover Asm Bucket Seat Back - B
	M01863-04-T11	EA	Cover Asm Bucket Seat Back - B
	071126-13-T09	ĒA	Skirt - Single Bucket - Belge
	071126-13-T10	EA	Skirl - Single Bucket - Brown
	071126-13-T11	EA	Skirt - Single Bucket - Blue
	079281-01-T09	ĒA	Sent Asm Double Bucket - Beige
	079281-01-T10	EA	Seal Asm Double Bucket - Brow
	079281-01-T11	EA	Seat Asm Double Bucket - Blue
	M01874-01-T09	EA	Cover Asm Bucket Seat Bottom -
	M01874-01-T10	EA	Cover Asm Bucket Seat Bottom -
	M01874-01-T11	EA	
		EA	Cover Asm - Bucket Seat Boltom
	M01874-02-T09		Cover Asm Bucket Seat Back - C
	M01874-02-T10	EA	Cover Asm Bucket Seat Back - D
	M01874-02-T11	EA	Cover Asm Bucket Seal Back - D
	071690-05-T09	EA	Skirt - Double Bucket - Beige
	071690-05-T10	EA	Skirt - Double Bucket - Brown
	071690-05-T11	EA	Skirt - Double Bucket - Blue
	080243-03-T09	EA	Armrest Asm Alght - Beige
	080243-03-T10	EA	Armrest Asm Right - Brown
	080243-03-T11	EA	Armrest Asm Right - Blue
	080243-04-T09	EA	Armrest Asm Left - Beige
	080243-04-T10	EA	Armrest Asm Left - Brown
	080243-04-T11	EA	Armrest Asm Left - Blue
	M80243-03-T09	EA	Cover Asm Armrest - Right Hand
	M80243-03-T10	EA	Cover Asm Armrest - Right Hand
	M80243-03-T11	EA	Cover Asm Armrest - Right Hand
	M80243-04-T09	EA	Cover Asm Armrest - Left Hand
	M80243-04-T10	EA	Cover Asm Armrest - Left Hand
	M80243-04-T11	EA	Cover Asm Armrest - Left Hand
	080242-05-T09	EA	Headrest Asm Beige
	080242-05-T10	EA	Headrest Asm Brown
	080242-05-T11	EA	Headrest Asm Blue
	M80242-02-T09	EA	Cover Asm Headrest - Beige
	M80282-02-T10	EA	Cover Asm Headrest - Brown
	M80282-02-T11	EA	Cover Asm Headrest - Blue

# 1985 ITASCA TABLE OF CONTENTS

- Belga - Brown - Blug Boigo Brown Blue

n - Bulgo m - Brown m - Blue Beige Brown Blue

ge nwc

m - Double Bucket - Beige m - Double Bucket - Brown m - Double Bucket - Blue Double Bucket - Beige Double Bucket - Brown Double Bucket - Blue

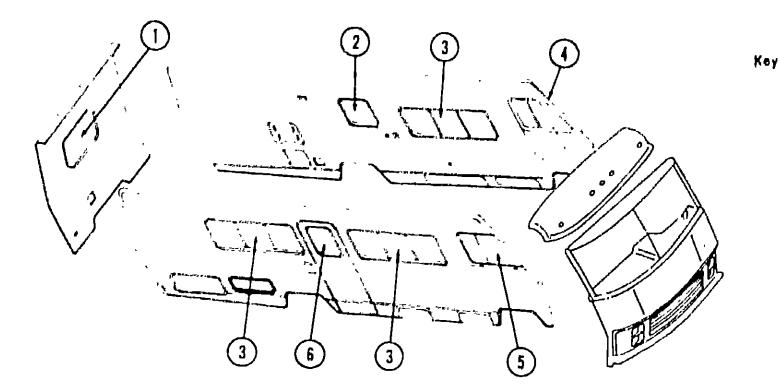
• . and - Beige and - Brown and - Blue nd - Beige

ıd - Brown nd - Blue

ICiV23RG A-01 - C-12 ICN26RB C-13 - E-20 ICP28RU T2 E-21 - H-02 ICN31RT H-03 - J-12

Floor Plan	C-13 - C-14
Accessories Group	C-15 - C-17
Bath Group	C-18
Chassis Group	C-19 - C-20
Curtain, Cushion & Pad Group	C-21 - D-03
Dinette Group	D-04 - D-07
Driver's Compartment Group	D-08 - D-10
Electrical Group	D-11 - D-13
Exterior Body Group	D-14 - D-20
Galley Group	D-21 - D-23
Healing & Air Conditioning Group	D-24 - E-01
Interior Finish Group	E-02 - E-03
LP Group	E-04
Lounge Group	E-05
Water & Sewage Group	E-06 - E-07
Window, Vent & Exterior Door Group	E-08 - E-20

# CURTAIN, CUSHION & PAD GROUP (CONTINUED)



### CURTAINS, VALANCES, SHADES & TIEBACKS

	۰, ۲		
Key	Part Number	U/M	Description
1	078377-13-000	ΕA	Woven Wood Shade - 32" Wide x 26" - Beige
1	078377-14-000	EA	Woven Wood Shade - 32" Wide x 26" - Brown
1	078377-15-000		Woven Wood Shade - 32" Wide x 26" - Blue
2	078377-04-000	EA	Woven Wood Shade - 28" Wide x 23" - Beige
2	078377-05-000	ΕĄ	, Woven Wood Shade - 28" Wide x 23" - Brown
2	078377-06-000	EA	Woven Wood Shade - 28" Wide x 23" - Blue
3	079543-02-T09	EA	Curtain Asm 30,5" x 20" (Woven Wood Shades) Belge
3	079543-02-T10	EA	Curtain Asm 30.5" x 20" (Woven Wood Shades) Brown
3	079543-02-T11	EA	Curtain Asm 30,5" x 20" (Woven Wood Shades) Blue
3	078377-19-000	EA	Woven Wood Shade - 68" Wide x 29" - Belge
3	078377-20-000	EA	Woven Wood Shade - 68" Wide x 29" - Brown
3	078377-21-000	EA	Woven Wood Shade - 68" Wide x 29" - Blue
4	073304-32-T06	EA	Front Wraparound Curtain - 32.5" x 86" - Snap Top - Sand - Left
5	073304-31-T06	EA	Front Wraparound Curtain - 32.5" x 86" - Snap Top - Sand - Right
•	077591-06-T03	EA	Blackout Curtain - 60" x 50" - Velcro Top - Sand - Leit
•	077591-05-T03	EA	Blackout Curtain - 60" x 50" - Velcro Top - Sand - Right
•	073304-29-T03	EA	Curtain Asm 64" x 40" - Room Divider - Sand
6	M01681-15-T09	EA	Valance Asm 4.2" x 27.4" - Padded - Beige
6	M01661-15-T10	EA	Valance Asm 4.2" x 27.4" - Padded - Brown
6	M01681-15-T11	EA	Valance Asm, - 4.2" x 27.4" - Padded - Blue
6	079091-28-000	EA	Pull Shade Asm 24" x 40" - Beige
6	079091-30-000	EA	Pull Shade Asm 24" x 40" - Brown
6	079091-29-000	EA	Pull Shade Asm 24" x 40" - Blue
•	073260-16-T09	ÉA	Tieback Asm - 3" 💈 20" - Beige
•	073260-16-T10	EA	Tieback Asm 3" x 20" - Brown
•	073260-16-T11	EA	Tieback Asm 3" x 20" - Blue
•	057534-04-000	EA	Tieback Asm Clear - 20"
•	057534-01-000	EA	Tieback Asm Clear - 6"
•	Not illustrated		

# CURTAIN, CUSHION & PAD GROUP (CONTINUED)

# FABRICS, TRIMS & PADS

•		L
Part Number	U/M	Description
072333-12-000	YD	Fabric - Drapery - Sand
077498-13-000	YD	Fabric w/Pattern - Upholstery - Baigo
077498-14-000	YD	Fabric w/Pattern - Upholstery - Brown
077408-15-000	YD	Fabric w/Pattern - Upholstery - Blue (
077498-04-000	YD	Fabric - Uphoistery Accent - Belge (T
077498-05-000	YD	Fabric - Upholstory Accoul - Brown (
077498-06-000	YD	Fabric - Upholstory Accont - Blue (T1
038421-01-000	YD	Fabric - Mattross Ticking
052859-01 <b>-</b> T03	FT	Trim Asm, - Accent - Sandrift
052859-06-T03	FT	Trim Asm Accent - Buckskin
079680-01-000	YD	Vinyl - Expanded - 26 oz Buckskin
079680-02-000	YD	Vinyl - Expanded - 26 oz Sandrift
057550-03-T03	EĄ	Button Asm Nail - #38 - 7/8" Shank
057550-05-103	Е٨	Button Anm Nall - #36 - 3/8" Shank
070578-04-T09	EA	Button Asm Screw Stud - #30 - Beig
070578-04-T10	EA	Button Asm Screw Stud - #30 - Bro
070578-04-T11	E٨	Button Asm Scrow Stud - #30 - Blu
070578-06-T03	EA	Button Asm Screw Stud - #30 - Bud
071127-06-T09	EA	Bullon Asm Square - #65 - Belga
071127-06-T10	EA	Button Asm Square - #65 - Brown
071127-06-T11	EA	Button Asm Square - #65 - Blue
057093-01-T03	EΑ	Button Asm Nall Back - #60 - Vinyl
078155-01-000	ΕA	Strap Asm Cushion
079144-02-000	EĄ	Strap Asm Bunk
078510-01-T03	EA	Pad Asm End Cap - Overhead - Dri
074549-01-T09	EA	Pad Asm Dinette Seat Back - Front
074549-01-T10	ΕA	Pad Asm, - Dinette Seat Back - Front
074549-01-T11	EA	Pad Asm Dinette Seat Back - Front
074549-02-T09	ΕA	Pad Asm - Dinette Seat Back - Rear
074549-02-T10	EA	Pad Asm, - Dinette Seat Back - Rear
074549-02-T11	EA	Pad Asm - Dinette Seat Back - Rear
077641-46-000	ΕA	Pad Asm Dinette Wall - 12" x 12" -
077641-48-000	EA	Pad Asm Dinette Wall - 12" x 12" -
077641-50-000	EA	Pad Asm Dinette Wall - 12" x 12" -
677642-17-000	EA	Pad Asm, - Dinetie Wall - Table - Bei
077342-19-000	EA	Pad Asm Dinette Wall - Table - Bro
077642-21-000	EA	Pad Asm Dinette Wall - Table - Blu

# FRONT OVERHEAD BUNK CUSHIONS

Key	Part Number	U/M	Description
-	079145-04-000	EA	Cushion Asm Front Bunk - 34'
	M79145-04-000	EA	Cover - Front Bunk Cushion - 34

pholslery - Beige (T09) pholstery - Brown (T10) pholstery - Blue (T11) Accent - Belgo (TO9) Accent - Brown (T10) Accent - Blue (T11)

- 6 oz. Buckskin 26 oz. - Sandrilt - #36 - 7/8" Shank - Vinyl - #36 - 3/8" Shank - Vinyl Stud - #30 - Beigo Stud - #30 - Brown / Stud - #30 - Blue / Stud - #30 - Buckskin re - #65 - Beiga
- Back #60 Vinyl
- p Overhead Driver Vinyl Seat Back Front Belge Seat Back - Front - Brown Seat Back - Front - Blue Seat Back - Rear - Belge Seat Back - Rear - Brown Seat Back - Rear - Blue Wall - 12" x 12" - Belge (T09) Wall - 12" x 12" - Brown (T10) Wall - 12" x 12" - Blue (T11) Wall - Table - Beige (T09) Wall - Table - Brown (T10) Wall - Table - Blue (T11)

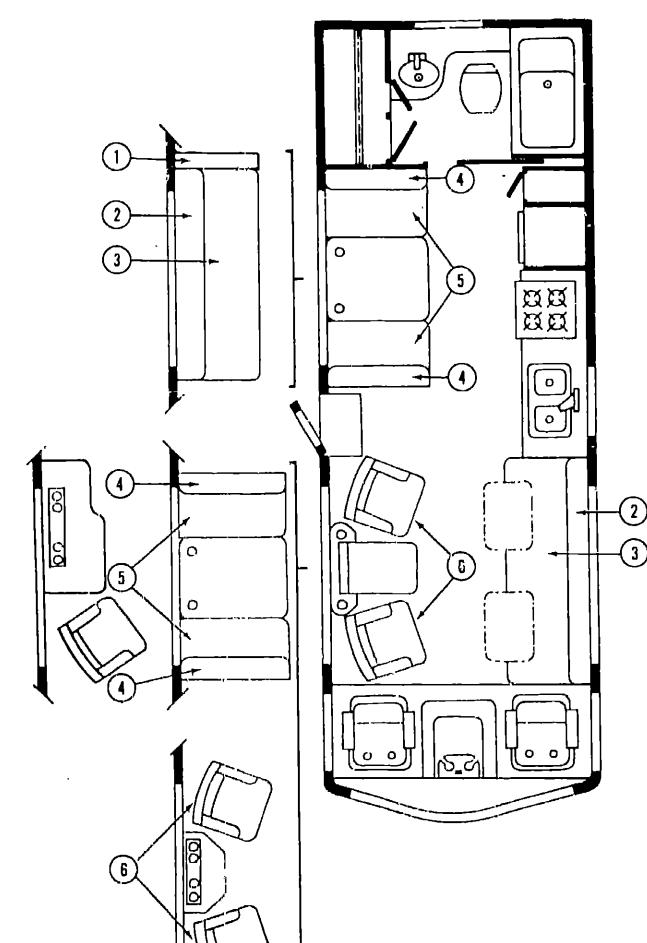
1" x 78" x 4" 14" x 78" x 4"

# 1985 ITASCA TABLE OF CONTENTS

ICN23AG	A-01 - C-12
ICN26RB	C-13 - E-20
ICP28RU T2	E-21 - H-02
ICN31RT	H-03 - J-12

Floor Plan	C-13 - C-14
Accessories Group	C-15 - C-17
Bath Group	C-18
Chassis Group	C-19 - C-20
Curtain, Cushion & Pad Group	C-21 - D-03
Dinette Group	D-04 - D-07
Driver's Compartment Group	D-08 - D-10
Electrical Group	D-11 - D-13
Exterior Body Group	D-14 - D-20
Galley Group	D-21 - D-23
Heating & Air Conditioning Group	D-24 - E-01
Interior Finish Group	E-02 - E-03
LP Group	E-04
Lounge Group	E-05
Water & Sewage Group	E-06 - E-07
Window, Vent & Exterior Door Group	E-08 - E-20

# CURTAIN, CUSHION & PAD GROUP (CONTINUED)



# CURTAIN, CUSHION & PAD GROUP (CONTINUED)

# SPRUNG COUCH CUSHIONS (REAR)

			•
Key 1 1 2 2 2 3 3 3	Part Number 058860-02-T09 058860-02-T10 058860-02-T11 073630-04-T09 073630-04-T10 073630-04-T10 073630-04-T11 M73630-04-T10 M73630-04-T11 073631-05-T09 073631-05-T10 073631-05-T11 M73631-05-T10 M73631-05-T10 M73631-05-T10	<b>U/M</b> E E E E E E E E E E E E E E E E E E E	Description Pad Asm Armrest Cabinet - 32" x 6 Pad Asm Armrest Cabinet - 32" x 6 Pad Asm Armrest Cabinet - 32" x 6 Cushion Asm 3 Pillow Back - 15" x Cushion Asm 3 Pillow Back - 15" x Cover Asm 3 Pillow Back - 15" x Cover Asm 3 Pillow Back - 15" x 7 Cover Asm 3 Pillow Back - 15" x 7 Cover Asm 3 Pillow Back - 15" x 7 Cushion Asm 3 Pillow Back - 15" x 7 Cushion Asm 3 Pillow Seat - 23.5" Cushion Asm 3 Pillow Seat - 23.5" Cover Asm 3 Pillow Seat - 23.5" x Cover Asm 3 Pillow Seat - 23.5" x Cover Asm 3 Pillow Seat - 23.5" x Cover Asm 3 Pillow Seat - 23.5" x
			DINETTE CUSHIONS
			- -
Key	Part Number	U/M	Description
4	072430-57-T09 072430-57-T10	EA EA	Cushion - Dinette Back - 19.2" x 38 Cushion - Dinette Back - 19.2" x 38
4	072430-57-T11	EA	Cushion - Dinette Back - 19 2" x 38
-	M72430-57-T09	EA	Cover - Dinette Back Cushion - 19.2
	M72430-57-T10	ĒA	Cover - Dinette Back Cushion - 19.2
	M72430-57-T11	EA	Cover - Dinette Back Cushion - 192
5	072430-58-T09	EA	Cushlon - Dinette Bottom - 17,5" x 3
5	072430-58-T10	EA	Cushion - Dinette Bottom - 17.5" x 3
5	072430-58-T11	EΑ	Cushion - Dinotte Bottom - 17.5" x :
	M./2430-58-T09	EA	Cover - Dinette Bottom Cushion - 1
	M72430-5B-T10	EA	Cover - Dinelle Bottom Cushion - 1
	M72430-58-T11	EA	Cover - Dinette Bottom Cushion - 1
			SWIVEL CHAIRS
Key	Part Number	U/M	Description
6		EA	Chair Asm. w/Pillow Back - Swivel/
ō		EA	Chair Asm. w/Pillow Back - Swivol/
6		EA	Chair Asm w/Pillow Back - Swivel/
•	075174-02-709	EΛ	Skirt Asm Swivel Chair - Belge
•	075174-02-T10	EA	Skirl Asm Swive) Chair - Brown
	07E174 07 T11	EA	Rivit Arm Rudual Chair Diug

EA Skirt Asm. - Swivel Chair - Blue EA Plate - Till & Swivel - Swivel Chair - High Base Extension - 7" - Swivel Chair EΑ

EA Brise w/Legs - Swivel Chair

075174-02-T11

Not illustrated.

035038-01-000

035036-05-000

035036-04-000

.

•

•

x 6.2" x 3" - Beige ' x 6.2" x 3" - Brown ' x 6 2" x 3" - Blue 5" x 76" x 5" - Beige 5" x 76" x 5" - Brown 5" x 76" x 5" - Blue x 76" x 5" - Beige x 76" x 5" - Brown x 76" x 5" - Blue 3.5" x 76" x 5" - Beige 3.5" x 76" x 5" - Brown 1.5" x 76" x 5" - Blue " x 76" x 5" - Beige " x 76" x 5" - Brown " x 76" x 5" - Blue

- 36" x 5" Beige 38" x 5" - Brown 36" x 5" - Blue 19,2" x 38" x 5" - Belge 19.2" x 38" x 5" - Brown 19 2" x 38" x 5" - Blue x 28" x 5" - Beige x 38' x 5" - Brown x 38" x 5" - Blue - 17 5" x 38" x 5" - Beige - 17 5" x 38" x 5" - Brown i - 17.5" x 38" x 5" - Blue
- /el/Recline Belge /ol/Recline - Brown /ol/Recline - Blue

# 1985 ITASCA TABLE OF CONTENTS

ICN23RG ICN26RB ICP28RU T2 ICN31RT

A-01 - C-12 C-13 - E-20 E-21 - H-02 H-03 - J-12

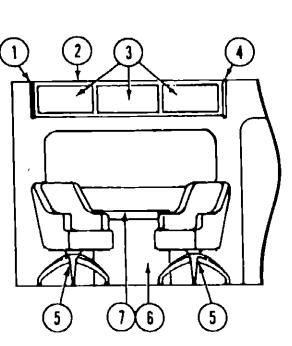
Floor Plan	C-13 - C-14
Accessories Group	C-15 - C-17
Bath Group	C-18
Chassis Group	C-19 - C-20
Curtain, Cushion & Pad Group	C-21 - D-03
Dinotto Group	D-04 - D-07
Driver's Compartment Group	D-08 - D-10
Electrical Group	D-11 - D-13
Exterior Body Group	D-14 - D-20
Galley Group	D-21 - D-23
Heating & Air Conditioning Group	D-24 - E-01
Interior Finish Group	E-02 - E-03
LP Group	E-04
Lounge Group	E-05
Water & Sewage Group	E-06 - E-07
Window, Vent & Exterior Door Group	E-08 - E-20

# CURTAIN, CUSHION & PAD GROUP (CONTINUED)

### SPRUNG COUCH CUSHIONS (FRONT)

	· · · · ·		
Key	Part Number	U/M	Description
7	073630-04-T09	EA	Cushion Asm, - 3 Pillow Back - 15" x 76" x 5" - Beige
7	073630-04-T10	EA	Cushion Asm 3 Pillow Back - 15" x 76" x 5" - Brown
7	073630-04-T11	EA	Cushion Asm 3 Pillow Back - 15" x 76" x 5" - Blue
	M73630-04-T09	EA	Cover Asm 3 Pillow Back - 15" x 76" x 5" - Beige
	M73630-04-T10	EA	Cover Asm 3 Pillow Back - 15" x 76" x 5" - Brown
	M73630-04-T11	EA	Cover Asm 3 Pillow Back - 15" x 76" x 5" - Blue
8	073631-05-T09	EA	Cushion Asm 3 Pillow Seat - 23.5" x 76" x 5" - Beige
8	073631-05-T10	EA	Cushlon Asm 3 Pillow Seat - 23.5" x 76" x 5" - Brown
8	073631-05-T11	EA	Cushion Asm, - 3 Pillow Seat - 23.5" x 76" x 5" - Blue
	M73631-05-T09	EA	Cover Asm 3 Pillow Seat - 23.5" x 76" x 5" - Beige
	M73631-05-T10	EA	Cover Asm 3 Pillow Sent - 23.5" x 76" x 5" - Brown
	M73631-05-T11	EA	Cover Asm 3 Pillow Seat - 23,5" x 76" x 5" - Blue
	M01846-01-T09	EA	Front Panel - Left Hand - Beige
	M01846-01-T10	EA	Front Panel - Left Hand - Brown
	M01846-01-T11	EA	Front Panei - Left Hand - Blue
	M01846-02-T09	EA	Front Panel - Center - Beige
	M01846-02-T10	EA	Front Panel - Center - Brown
	M01846-02-T11	EA	Front Panel - Center - Blue
	M01846-03-T09	EA	Front Panel - Right Hand - Beige
	M01846-03-T10	EA	Front Panel - Right Hand - Brown
	M01846-03-T11	EA	Front Panel - Right Hand - Blue

,



# SWIVEL CHAIRS W/FOLD OUT TABLE AND OVERHEAD CABINETRY

Key Part Number 1 078510-02-T03

2 078508-23-T09 3 M78512-05-T09

4 078510-01-T03

5 035036-04-000 035036-01-000 035036-05-000 6 M79602-01-T03

7 M01937-01-T03

Not Illustrated

- U/M Description
  - ~
- EA Base w/Leg Swivel Chair EA Plate Tilt and Swivel Swivel Chair EA Extension 7" TT Chair
- EA Cabinet Asm. Foldout
- EA Fold Out Table Sunset

# **1985 ITASCA** TABLE OF CONTENTS

ICN23RG ICN26RB ICP28RU T2 ICN31RT

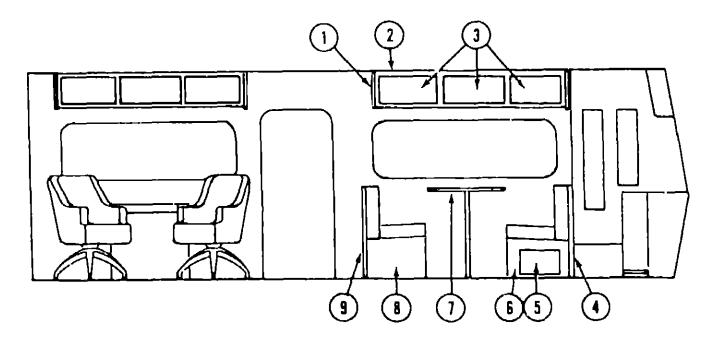
A-01 - C-12 C-13 - E-20 E-21 - H-02 H-03 - J-12

EA Pad - End - Dinette Overhead Cabinet - Left - Belge Vinyl EA Cabinet Asm. - Dinette Overhead - w/o Doors or Hardware EA Door Asm. - Dinette Overhead Cabinet - w/o Hardware EA Pad - End - Dinette Overhead Cabinet - Right - Beige Vinyl

Floor Plan	C-13 - C-14
Accessories Group	C-15 - C-17
Bath Group	C-18
Chassis Group	C-19 - C-20
Curtain, Cushion & Pad Group	C-21 - D-03
Dinetle Group	D-04 - D-07
Driver's Compartment Group	D-08 - D-10
Electrical Group	D-11 - D-13
Exterior Body Group	D-14 - D-20
Galley Group	D-21 - D-23
Heating & Air Conditioning Group	D-24 - E-01
Interlor Finish Group	E-02 - E-03
LP Group	E-04
Lounge Groùp	E-05
Water & Sewage Group	E-06 - E-07
Window, Vent & Exterior Door Group	E-08 - E-20

# DINETTE GROUP (CONTINUED)

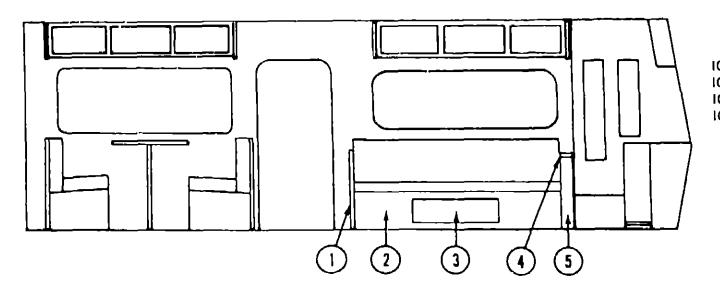
# DINETTE GROUP (CONTINUED)



# CONVENTIONAL DINETTE & OVERHEAD CABINETRY

Key	Part Number	U/M	
1	078510-02-T03	EA	Pad - End - Dinette Overhead Cabinet - Left - Belgo Vinyl
2	078508-25-T09	ΕA	Cabinet Asm Dinette Overhead - w/o Doors or Hardware
3	M78512-05-T09	EA	Door Asm Dinette Overhead Cabinet - w/o Hardware
4	M01528-04-T09	EA	Cabinet Asm Dinette Back - Right
5	M78459-18-TGJ	EA	Door Asm Dinette Cabinet
6	M01527-04-T09	EA	Cabinet Asm Dinette Seat - Right
7	M01291-50-T03	EA	Table Asm, - Dinette - w/o Hardware - Harbor Oak
8	M01527-02-T03	EA	Cabinet Asm Dinette Seat - Left
9	M01528-02-T03	EA	Cabinet Asm Dinette Back - Left
•	053200-05-000	EA	Bracket - Upper Wall Mount - ?? 5" - Beige
•	074491-02-R10	EA	Magazine Rack - Oak
••	053201-03-000	EA	Bracket - Table Mount - 23" - Anod.
•	024275-05-0(10	E٨	Rod - Table Lift - 8" x 23 5" - Beige
•	024281-07-000	ΕA	Bracket - Lower Wall Mount - Beige - 22.12"
•	024276-14-000	EA	Leg Asm Table - 29.5" - Brown
••	064050-01-000	EA	Hingo - Table Log
••	024282-01-000	EA	Brace - Table Leg
••	024283-01-000	EA	
•	049493-04-000	ËA	Catch - Table Leg - Mounts on Floor - Brown
•	064781-03-000	EA	Cup Holder - 3.47" O D ix 2 75" I.D ix 1.5"
•	Not illustrated		
			and the state of t

\*\* The illustrated parts breakdown for this item is provided on the Common Items Fiche.



# SPRUNG COUCH (REAR OPTION)

Key	Part Number	U/M	Description
1	057618-04-T03	EA	End Panel - Sprung Couch - Left
2	M70635-05-T09	EA	Front Panel Asm Sprung Couc
3	M78459-48-T09	EA	Door Asm Couch Cabinet - w/c
4	058860-02-T09	EA	Pad Asm Armrest Cabinet - 31.
4	058B60-02-T10	EA	Pad Asm Arnirest Cabinet - 31.
4	056860-02-T11	EA	Pad Asm Armrest Cabinet - 31.
5	076283-01-T03	EA	Cabinet Asm Armrest - w/o Pa
•	057468-02-000	EA	Base Asm Sprung Couch - Rig
•	057468-03-000	EA	Base Asm Sprung Couch - Lef
•	057468-04-000	EA	Base Asm - Spacers - Sprung C
•	057469-01-000	EA	Leg Asm Sprung Couch - 2 pe
•	Not illustrated		,

# **ENTERTAINMENT CENTER & ICEMAKER (FRONT OPTIONS)**

Key	Parl Number	U/M	Description
•	M772D8-01-T03	EA	Cobinet Asm Icemaker - w/o
	MD1646-01-T09	EΛ	Counterlop Asm Ice Maker -
	M01847-01-T09	EA	Countertop Asm Ice Maker P
	074489-01-000	EA	Beverage Holdor - w/Tray - Oa
	076799-01-000	EA	Ico Mnkor - Black Glass
	M77807-02-T03	EA	Cabinet Asm Entertainment (
	MD1649-01-T09	E٨	Counterlop Asm, -, Entertainme
	077807-11-T03	EΛ	TV Stand - Entertainment Cent
	077773-01-T03	EΛ	Guide - Wine Glass - Entertain
	M78460-12-T03	EΛ	Door Asm Entertainment Ce.
	M78460-11-T03	EA	Door Asm Entertainment Ce
	053248-02-T03	EA	Table Asin Dinotte (Pedestal
	009040-03-000	EA	Table Base - Anised
	041194-01-000	EA	Table Base - Flush Mount
	009040-02-000	EA	Leg - Podestal Table - 27 5" x 1
	062048-01-000	EA	Clip - Podestal Leg

# 1985 ITASCA TABLE OF CONTENTS

ICN23RG ICN26RB ICP28RU T2 ICN31RT

.

A-01 - C-12 C-13 - E-20 E-21 - H-02 H-03 - J-12

ft ch - w/o Door or Hardware /o Hardware 1.4" x 6.2" x 3" 1.4" x 6.2" x 3" 1.4" x 6.2" x 3" nd ght eft Couch - 2 per Couch

er Couch

Countertop - Sunsel Oak Pullout - Sunset Oak ak

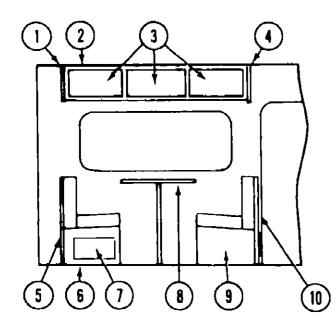
Center - w/o Countertop & Hardware nent Conter - Sunsel Oak nter nment Center enter - Right entor - Left al) –

## 2.25" O.D. - Chrome

-

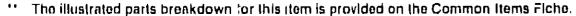
Floor Plan	C-13 - C-14
Accessories Group	C-15 - C-17
Bath Group	C-18
Chassis Group	C-19 - C-20
Curtain, Cushion & Pad Group	C-21 - D-03
Dinette Group	D-04 - D-07
Driver's Compariment Group	D-08 - D-10
Electrical Group	D-11 - D-13
Exterior Body Group	D-14 - D-20
Galley Group	D-21 - D-23
Heating & Air Conditioning Group	D-24 - E-01
Interior Flaish Group	E-02 - E-03
LP Group	E-04
Lounge Group	E-05
Water & Sowage Group	E-06 - E-07
Window, Vent & Exterior Door Group	E-08 - E-20

# **DINETTE GROUP (CONTINUED)**

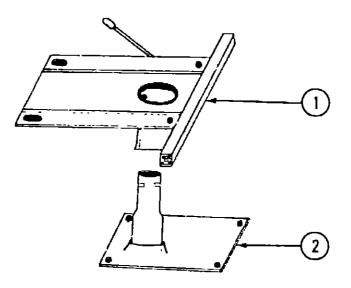


### DINETTE OVERHEAD CABINETRY (FRONT OPTION)

Key	Part Number	U/M	Description
1	078510-02-T03	EA	Pad - Érid - Dinette Overhead Cabinet - Left - Brown Vinyl
2	078508-23-T09	EA	Cabinet Asm, - Dinette Overhead - w/o Doors or Hardware
3	M78512-05-T09	EA	Door Asm, - Dinette Overhead Cabinet - w/o Hardware
4	078510-01-T03	EA	Pad - End - Dinette Overhead Cabinet - Right - Brown Vinyl
5	M01853-03-T03	EĄ	Cabinet Asm Dinette Back - Left
6	M01854-04-T03	EA	Cabinet Asm, - Dinette Seat - Left
7	M78459-18-T09	EA	Door Asm. – Dinette Cabinet - w/o Hardware – Left
6	M75501-01-T03	EĄ	Table Asm Dinette - w/o Hardware - Sunset Oak
9	M01854-01-T03	EA	- Cabinet Asm, - Dinette Seat - Right - w/o Door or Hardware
•	M78459-19-T09	EA	Door Asm Dinetto Seat - w/o Hardware - Right
10	M01853-02-T03	EA	Cabinet Asm, - Dinette Back - Right - w/o Door or Hardware
•	053200-05-000	EA	Bracket - Upper Wall Mount - 23,5" - Belge
••	053201-03-000	EA	Brackel - Table Mount - 23" - Anod.
•	024275-05-000	EA	Rod - Table Lilt - 8" x 23.5" - Beige
٩	024281-07-000	EA	Brackel - Lower Wall Mount - Boige - 22.12"
•	024276-14-000	E۸	Leg Asm, - Table - Beige - 29.5"
••	064050-01-000	EA	Hinge - Table Leg
••	024282-01-000	EA	Brace - Table Leg
••	024283-01-000	EA	Clip - 1" O.D, Tube
•	049493-02-000	EA	Catch - Table Leg - Mounts on Floor - Brown
•	064781-03-000	EA	Cup Holder - 3.47" O.D. x 2.75" I.D. x 1.5"
•	Not illustrated		







# BUCKET SEAT PEDESTAL & SEAT BELTS

	1		
iy i	Part Number	U/M	Description
i	069585-04-000	EA	Plate - Top - Pedestal Asm Single
1	069585-10-000	EA	Plate - Top - Pedestal Asm, - Doubl
2	069585-08-000	EA	Plate - Sub - Pedestal Asm, - Bucke
•	069585-05-000	EA	Hardware Kit - Bolt/Acorn Nut - 4 e
•	007019-01-000	EA	Belt Asm Seat - 2" x 84" - Black
•	007021-01-000	EA	Belt Asm Seat - 2" x 90" - Black
•	056271-01-000	EA	Belt Asm Seat - 2" x 72" - Black
•	057759-01-000	EA	Brackel - Seal Bell Washer
•	069246-01-000	EA	Adjuster Asm Seat - w/Lock
•	069246-02-000	EA	Adjuster Asm Seat - w/o Lock
•	Not illustrated		:

Key

2

Key

# FRONT BUNK & PULL DOWN STORAGE

		7
Parl Number	U/M	Description
076760-02-000	ĖΑ	Overhead Bunk Hardware (Complete
079131-01-T03	EΛ	Bunk Board Asm.
079144-02-T03	EA	Bunk Strap
042541-04-000	EA	Latch Asm w/o Strike - Brass
042541-05-000	EA	Latch Strike - Brass
080855-01-000	EA	Bunk Trim - Upper Side - Right
080855-02-000	EA	Bunk Trim - Upper Side - Left
080856-01-000	EA	Bunk Trim - Lower Side - Right
080856-02-000	EA	Bunk Trim - Lower Side - Lett
079098-01-000	ËA	Pivot Asm Spring Loaded - Right
079098-02-000	ΕA	Pivot Asm Spring Loaded - Left (
078635-01-T03	EA	Panel Asm Front Bunk

# **1985 ITASCA TABLE OF CONTENTS**

ICN23RG ICN26RB ICP285U T2 ICN31RT

A-01 - C-12 C-13 - E-20 E-21 - H-02 H-03 - J-12

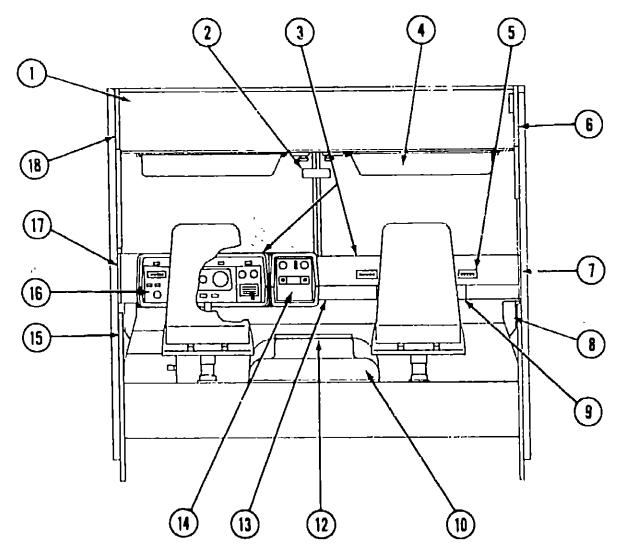
e Bucket Seat ble Bucket Seat et Seat ea. - Pedestal Asm.

ete)

ht (Storage Area) I (Storage Area)

Floor Plan	C-13 - C-14
Accessories Group	C-15 - C-17
Bath Group	C-18
Chassis Group	C-19 - C-20
Curtain, Cushion & Pad Group	C-21 - D-03
Dinette Group	D-04 - D-07
Driver's Compartment Group	D-08 - D-10
Electrical Group	D-11 - D-13
Exterior Body Group	D-14 - D-20
Galley Group	D-21 - D-23
Heating & Air Conditioning Group	D-24 - E-01
Interior Finish Group	E-02 - E-03
LP Group	E-04
Lounge Group	E-05
Water & Sewage Group	E-06 - E-07
Window, Vent & Exterior Door Group	E-08 - E-20

# DRIVER'S COMPARTMENT GROUP (CONTINUED)



# MISCELLANEOUS DRIVER'S COMPARTMENT COMPONENTS

Key	Part Number	U/M	Description
1	080085-02-T03	EA	Header Trim Asni Upper
2	040714-01-700	EA	Mirror - Inside Rear View - w/Button Support
••3	M01113-12-T03	EA	Dash Asm, - Complete - w/Gauges & Switches (w/o Clock)
••	M01113-13-T03	EA	Dash Asm, - Complete - w/Gauges & Switches (w/o Clock) - Diesel
•	038846-01-000	EA	Retainer - Dash - 1" x .25" - w/.188" Dia. Holo
•	038846-02-000	EA	Retainer - Dash - 3" x ,17" - w/.140" Dia. Hole
•	079089-01-000	EA	Dash Fad - Passonger - Brown
•	079088-01-000	ÉEA	Dash Pad - Drivers - Brown
•	024990-02-000	EA	Outjet - Defroster w/Swivel - 2" - Dark Brown
4	076765-06-000	EA	Sunvisor Asm, - w/Mirror
•	076765-05-000	EA	Sunvisor Asm w/o Mirror
•	040695-02-000	EA	Clip - Sunvisor
•	0/4012-01-000	EA	Clip - Sunvisor - Square - Pinch On
5	039044-01-000	EA	Lower Asm, - Air Conditioning Adjustable
6	080855-03-000	EA	Side Trim - Front - Upper (w/o Bunk)
٠	080856-03-000	EA	Side Trim - Front - Lower (w/o Bunk)
7	059414-06-000	ΕA	Pad • Sídewall Trím - Passenger - Vinyl
8	072811-01-000	EA	Side Panel - Passenger - Plastic
•	059467-04-T03	EA	Pad - Map Pockel - Passenger - Vinyl
9	022219-01-000	EĄ	Glove Compartment Door
٠	023892-01-000	EA	Glove Compartment Box - Black Fiberboard
•	009118-01-000	EA	Glove Compariment Twist Lock
•	024598-01-000	ЕΛ	Glove Compariment Hinge
-	034309-01-000	EA	Glove Compartment Chain - Door
-	• • · · · · · · · · · · · · · · · · · ·		Ŧ

Not illustrated
 NOTE: To be special ordered only.

# DRIVER'S COMPARTMENT GROUP (CONTINUED)

# MISCELLANEOUS DRIVER'S COMPARTMENT COMPONENTS (CONT.)

Part Number	Ů/M <sup>°</sup>	Description
079645-01-000	EA	Motor Cover - Fiberglass
075564-01-000	EA	Mounting Bracket - Motor Cover
039623-01-000	FT	Seal - Engine Cover - Neoprene
080216-01-000	EA	Beverage Tray
023834-01-000	EA	Panel - Knee Kick - Bottom of Das
076006-03-000	EA	Bezel - Entertainment Center - w/F
076006-02-000	EA	Bezel - Entertainment Center - w/F
059198-05-000	ͺEA	Side Panel - Drivers - Plastic
064499-02-000	EA	Panel - Drivers Door - Inner - Plast
059467-03-T03	EA	Pad - Map Pocket - Driver's - Vinyl
050796-01-000	EA	Pocket - Ash Tray - Plastic
046885-03-000	EA	Ash Tray - Chrome
07166ኒ-01-000	EA	Bezel - Control Panel
078581-01-000	EA	Trim - Instrument Panel - Front - P
078582-01-000	EA j	Trim - Instrument Panel - Front - D
052367-01-000	EA '	
007041-01-000	EP,	Pezel - Cigarette Lighter
061424-01-000	ΈA	Lamp Asm Map/Gauge
061400-06-000	ΨA.	Assist Strap - 12" - Medium Almor
059414-05-000	ËA	Pad - Sldewall Trim - Driver - Viny
080855-04-000	EA	Side Trim - Front - Upper (w/o Bu
080855-04-000	EA	Slde Trim - Front - Lower (w/o Bu
054250-01-000	, EA	Support - Dimmer Switch - w/o Ho
078579-01-000	EA	Windshield Trim - Interior - Upper
078579-02-000	EA	Windshield Trim - Interlor - Upper
079765-01-000	EA	Windshield Trim - Center
079206-01-000	EA	Windshield Trim - Interior - Post -
079206-02-000	EA	Windshield Trim - Interior - Post -
Not illustrated		

# DASH SWITCHES & GAUGES

Key	Part Number	U/M	Description
•	024461-01-000	EA	Switch - Battery
	024462-01-000	EA -	
	024464-02-000	EA	Switch - Battery - Dual Boost
	024464-01-000	EA	Switch - Washer
	024465-01-000	EA	Switch - Fuel
	024467-01-000	EA	Switch - Wiper
	024978-01-000	ĒA	Switch - Generator w/o Circuit B
	074007-01-000	EA	Switch - Intermittent - Windshield
	024459-04 000	EA	Gauge - Voltmeter
	024460-01-000	ĒA	Gaugo - Vacuum
	024460-02-000	EA	Mounting Bracket - Vacuum Gau
	031035-02-000	EA	Gauge - Generator Hourmeler
	072363-01-000	EA	Water Delector Probe - Fuel Line
	072364-01-000	EA	Water Detector Module - Fuel Li

Key

10 .

.

12

13 14

14 15 15

.

. . 16

17

18

-

# **1985 ITASCA** TABLE OF CONTENTS

sh Radio & Generator Switch 'Radio

stic /

Passenger Driver

- nd yl unk)
- unk)
- loles
- er Passenger
- er Driver
- Passenger Driver

Board Id Wiper

uge

10 ino ICN23RG ICN26RB ICP28RU T2 ICN31RT

A-01 - C-12 C-13 - E-20 E-21 - H-02 H-03 - J-12

.

Floor Plan	C-13 - C-14
Accessories Group	C-15 - C-17
Bath Group	C-18
Chassis Group	C-19 - C-20
Curtain, Cushion & Pad Group	C-21 - D-03
Dinette Group	D-04 - D-07
Driver's Compartment Group	D-08 - D-10
Electrical Group	D-11 - D-13
Exterior Body Group	D-14 - D-20
Galley Group	D-21 - D-23
Heating & Air Conditioning Group	D-24 - E-01
Interior Finish Group	E-02 - E-03
LP Group	E-04
Lounge Group	E-05
Water & Sewage Group	E-06 - E-07
Window, Vent & Exterior Door Group	E-08 - E-20

# **ELECTRICAL GROUP**

# BULBS

.

	·		
Key	Part Number	U/M	Description
,	008220-01-000	EA	Bulb - 12V - 25W
	008103-01-000	EA	Bulb - 53
	008213-01-000	EA	Bulb - 57
	008214-01-000	EA	Bulb - 67
	036196-01-000	EA	Bulb - 194
	008215-01-000	EA	Bulb - 1003
	067479-01-000	EA	Bulb - 1076
	063914-01-000	EA	Bulb - 1139
	008218-01-000	EA	Bulb - 1141
	037935-01-000	EA	Bulb - 1157
	056288-02-000	EA	Bulb - 9431808
	030200-02-000	E.A	
	•		FUSES & CIRCUIT BREAKERS
Key	Part Number	U/M	Description
	008233-01-000	EA	Fuse - 6 Amp, - 12 Volt
	008234-01-000	ΈA	Fuse - 10 Amp 12 Voll
	046893-01-000	EA	Fuse - 13 Amp 12 Volt
	008235-01-000	EA	Fuse - 15 Amp 12 Voll
	008236-01-000	EA	Fuse - 20 Amp, - 12 Volt
	008248-01-000	EĄ	Fuse - 30 Amp 110 Volt - AGU
	008252-01-000	EA	Fuse - 50 Amp, - 110 Volt
	056473-02-000	EA	Fuse - 5 Amp Slow Blow
	056473-01-000	EA	Fuse - 6 1/4 Amp Slow Blow
	062901-02-000	EA	Fuse - 5 Amp Automotive
	062901-05-000	EA	Fuse - 15 Amp, - Automotive
	008211-01-000	EA	Circuit Breaker - 6 Amp 12 Volt
	008208-01-000	EA	Circuit Breaker - 40 Amp 12 Volt
	033573-02-000	EA	Circuit Breaker - 15 Amp, - 12 Volt - w/Mount
	033573-01-000	EA	Circuit Breaker - 20 Amp 12 Volt - w/Mount
	044466-03-000	EA	Circuit Breaker - 25 Amp 12 Volt - w/Mount
	008268-01-000	EA	Circuit Breaker - 30 Amp, - 12 Volt - w/Mount
	040051-01-000	EA	Circuit Breaker - 20 Amp 110 Volt - TQL
	008297-01-000	EA	Circuit Breaker - 120 Amp TOL
	008293-01-000	EA	
	075735-02-000	EA	
	071279-05-000	EA	Circuit Breaker - 20 Amp, - 120 Volt
	071279-04-000	EA	Circuit Breaker - 30 Amp, - 120 Volt
	071279-02-000	EA	
	071279-03-000	EA	
	071279-01-000	EA	
	071279-06-000	EA	
	071280-01-000	EA	
	050283-02-000	EA	
	J	N	IISCELLANEOUS ELECTRICAL COMPONENTS
Key	Part Number	U/N	·
	047338-03-000	EA	
	008188-01-000	EA	
	063739-01-000	EA	· · · · · · · · · · · · · · · · · · ·
	039861-01-000	EA	
	048812-12-000	EA	- · · · · · · · · · · · · · · · · · · ·
	067762-01-000	EA	
	071278-01-000	EA	
	071278-02-000	EA	
	071278-01-700	EA	
	071070 01 701		Converter Module

- 071278-01-700 071278-01-701 Converter Module EA
- EA Label 45 Amp 071278-01-702
- 071278-01-703 EA Calch - Door
- 039950-01-702 EA Circuit Board - Control Center

# ELECTRICAL GROUP (CONTINUED)

# INTERIOR LIGHT

			-
Key	Part Number	U/M	Description -
•	033508-02-000	EA	Light - Dome'- Ivory - 1 Bulb - US
	033508-03-000	EA	Light - Dome - Ivory - 1 Bulb - CSA
	033509-02-000	EA	Light - Dome - Ivory - 2 Bulb - US
	033509-03-000	EA	Light - Dome - Ivory - 2 Bulb - CSA
	078424-01-000	EA	Light - Fluorescent - 12V
	061424-01-000	EA	Light - 12V Receptacle - Aisle - IP
	007309-01-000	EA	Light - Step Well
	072353-02-000	EA	Light - Reading - Double - 360° Swi
	072353-03-000	EA	Light - Reading - Single - 360° Swiv
	068937-02-000	EA	Dome Light - Surface - w/o Switch

-

-

# **EXTERIOR LIGHTS**

	•		
Key	Part Number	U/M	Description
-	007309-01-000	EA	Light - Step Well
	076343-01-000	EA	Lamp Asm Park & Turn - Clear -
	076343-02-000	· EA '	Lamp Asm Park & Turn - Clear -
	079377-01-000	EA	Clearance Light Asm Upper From
	079377-02-000	EA	Clearance Light Asm Upper Bac
	075459-04-000	EA	Tail Lamp Asm Red - Left or Rig
	075459-05-000	EA	Tail Lamp Asm Amber - Left or F
	075459-06-000	EA	Tail Lamp Asm, (Back Up) Left or
	042405-03-000	ÈEA	Base - Rectangular Clearance Ligi
	079377-02-000	EA	Light - Clearance - Red
	042405-01-000	EA	Lens - Clearance Light - Red w/o l
	079377-01-000	EA	Light - Clearance - Amber
	042405-02-000	EA	Light - Clearance Light - Amber w
	048817-01-000	EA	Assist Handle w/Light
	079941-01-000	ËA	Lamp Asm Fog - Amber - w/Cov
	073352-01-000	EA	Bracket - License Plate - Front
	059540-01-000	EA	Bracket - License Plate - Rear
	049185-01-000	EA	Headlight Capsule Asm High/Lo
	049186-01-000	EA	Headlight Capsule Asm, - High/Lo
	049187-01-000	EA	Headlight Capsule Asm High Be
	049169-01-000	EA	Headlight Capsule Asm High Be
	0,0100 0,000	<b>_</b> .,	( loudight especie / and / high es
			WINDSHIELD WIPERS & WAS
	1		• • •
Key	Part Number	U/M	Description _
•4	056000-02-000	EA	Washer Asm Windshield

	056000-02-000	EA	Washer Asm, - Windshlold
• •	057653-01-000	EA	Arm - Windshield Wiper - 18" - Bla
	067191-02-000	EA	Motor Asm Windshield Wiper - 2
	067192-01-000	EA	Link Asm Connecting - Leit
	067193-01-000	EA	Link Asm Connecting - Right
••	049464-03-000	EA	Blado - Windshield Wiper - 20" - E
• •	067190-01-000	EA	Shaft & Pivot Asm.
	074007-01-000	ÉA	Switch - Wiper Delay
	057474-01-000	EΛ	Wiper Asm.

\*\* The illustrated parts breakdown for this item is provided on the Common Items Fiche.

wivel - Silver vivel - Almond

- Left Hand - Right Hand ont Cap - Amber ick Wall - Red ght Right or Right ght

Reflex

w/o Reflex

over

low Beam - Driver ow Beam - Passenger Beam - Driver Beam - Passenger

# SHER

ack 2 Speed

Black

.

# 1985 ITASCA TABLE OF CONTENTS

ICN23RG ICN26RB ICP28RU T2 ICN31RT

-

A-01 - C-12 C-13 - E-20 E-21 - H-02 H-03 - J-12

# 1985 ICN26RB INDEX

**'**.

Floor Plan	C-13 - C-14
Accessories Group	C-15 - C-17
Bath Group	C-18
Chassis Group	C-19 - C-20
Curtain, Cushion & Pad Group	C-21 - D-03
Dinette Group	D-04 - D-07
Driver's Compartment Group	D-08 - D-10
Electrical Group	D-11 - D-13
Exterior Body Group	D-14 - D-20
Galley Group	D-21 - D-23
Heating & Air Conditioning Group	D-24 - E-01
Interior Finish Group	E-02 - E-03
LP Group	E-04
Lounge Group	E-05
Water & Sewage Group	E-06 - E-07
Window, Vent & Exterior Door Group	E-08 - E-20

# ELECTRICAL GROUP (CONTINUED)

# WIRE, SWITCHES & RECEPTACLES

# **EXTERIOR BODY GROUP**

# INTERIOR/EXTERIOR SCREWS & FASTENERS

	1.	-	WIRE, SWITCHES & RECEPTACLES			IN	TERIOR/EXTERIOR SCREWS & FAS
Key	Part Number		Description	Key	Part Number	U/M	Description
	008058-01-000	EA	Adapter - Power Cord		005200-01-000	EA	Bolt - Round Head - Square Neck w/
	008288-01-000	EA	Box - Electrical - 3" x 3.5" - Plastic		058279-01-000		Clip - Mounting - Front Panel
	008289-01-000	EA	Box - Electrical - 4" x 4" - 1/2 & 3/4 Steel - UL		035628-01-000	EA	Fastener - Blind Well Nut - 1.05" x .38
	008289-02-000	EA	Box - Electrical - 4" x 4" - 1/2 & 3/4 Steel - CSA		000D15-06-00B	ĒĄ	Nul - Hex - 3/8" x 24 - Zinc
	058049-01-000	EA			005081-01-000	ΕA	Nul - Speed - C Type - #8 Screw
	041953-01-000	EA			000G54-04-20B	EA	Screw 1/4 - 20 x 1 1/4" PTH - Zinc
	008353-01-000	ËA			000G54-04-22B	EA	Screw 1/4 - 20 x 1 3/8" PTH - Zinc
	058028-01-000	EA	· ·		000G53-04-06B	EA	Screw 1/4 - Machine - 20 x 3/8" PTH
	008314-01-000	EA			000G13-06-12P	EA	Screw #6 - 20 x 3/4" PFH - Dark Brov
	008311-01-000		Connector - Wire Nut - Red		000G13-06-28X	EA	
	031968-01-000		Contact Plug - Brass - Tin Plated		000G13-06-16R		Screw #6 - 20 x 1" PFH - Beige
	031967-01-000	EA			000G11-07-08B		Screw #7 - 19 x 1/2" PPH - Zinc
	008054-01-000		Cord - Power - 10-3 30 Amp 25' - UL		000G12-08-12M		Screw #8 - 18 x 3/4" POH - Gray
	008052-01-000	EA	Cord - Power - 10-3 30 Amp, - 25' - CSA		000G11-08-12R		Screw #8 - 18 x 3/4" PPH - Belge
	069238-01-000	EA	Cover - Electrical Box - 4" x 4" Cover - Electrical Box - 4.5" x 2.75" - Rain Tight (Exterior)		000G11-08-12X		Screw #8 - 18 x 3/4" PPH - Gray
	058048-01-000	EA EA	Cover Plate - Receptacle - Jumbo - Brown Plastic		000G11-08-12B		Screw #8 - 18 x 3/4" PPH - Zinc
	024571-03-000	EA	Cover Plate - Receptacle - Jumbo - Ivory Plastic		000G39-08-12R		Screw #8 - 18 x 3/4" SDPH - Belge
	024571-04-000 008164-01-000	EA	Cover Plate - Switch - Brown		000G66-08-12M		Screw #8 - 18 x 3/4" SDPH - Gray
	008294-01-000	EA	Cover - Flat Blank - 4", x 4" - Steel - US		000G11-08-16R		Screw #8 - 18 x 1", PFH - Gray
	008294-01-000	EA			000G66-08-16R		Screw #8 - 18 x 1" SDPH - Belge
	008250-01-000		Fuse Holder - In Line - 10 Amp		000G12-08-28R		Screw #8 - 18 x 1 3/4" POH - Belge
	008250-02-000	ËA			000G36-08-08E	EA	
	008277-01-000	EA			000G39-08-08B		Screw #8 - Self Drilling - 18 x 1/2" P
	064399-01-000	EA			000G39-08-12B 000G39-08-12R	EA	
	064450-01-000	EA			000G39-08-16R		Screw #8 - Self Drilling - 18 x 3/4" P Screw #8 - Self Drilling - 18 x 1" PP
	064398-01-000		Housing Asm Traller Receptacle		000G39-08-16T		Screw #8 - Self Drilling - 18 x 1" PPI
	054532-01-000	EA			000G39-08-16P		Screw #8 - Self Drilling - 18 x 1" PP
	046885-01-000		Plaque - Mounting Switch		000G39-08-16X	ĒA	
	075736-01-000		Receptacle/Cover Asm Gray (Exterior)		000G39-08-16E	EA	· · · · ·
	058708-01-000	EA			000G64-08-16M	ĒA	Screw #8 - Self Drilling - 18 x 1" SD
	008157-01-000	EA			000G67-10-08B	EA	
	058708-02-000	EA			000G67-10-10R		Screw #10 - 12 x 5/8" FPH - Belge
	053126-01-000	EA			000G67-10-16P	ĒA	
	024924-02-000	EA			000G67-10-16B		. Screw #10 - 12 x 1" PPH - Zinc
	058707-01-000	ΕÂ			000G67-10-20B		Screw #10 - 12 x 1 1/4" - PPH - Zinc
	063012-01-000	EA			000G67-10-24B	EA	
	075723-01-000	EA			049465-04-000	ĒA	
	075723-02-000	EA			049465-05-000	ĒA	
	008162-01-000	EA			000G12-10-24E	EA	
	077942-02-000	EA	Switch - Dummy - Brown		000G11-10-08D	EA	· · · · · · · · · · · · · · · · · · ·
	056264-01-000	EA	Switch - Leaf Actualor		000G11-10-12R	EA	
	079362-01-000	EA	Switch Plate - 3 Gang - 2 Switches		000G11-10-12S	EA	· · · · · · · · · · · · · · · · · · ·
	079363-01-000	EA	Switch Plate - Single - w/Switches		000G11-10-12B	EA	
	079364-01-000	EA	Switch - On/Olf Rocker - Brown		000G11-10-16B	EA	•
	008195-01-000	EA	Switch - Push Bulton - 12 Volt		000G11-10-40B	EA	
	008163-01-000	EA	Switch - Toggle - Brown		000G19-10-12B	EA	
	006050-01-000	EA	TV Jack - Ivory		075908-01-000	EA	
	047443-02-000	EA	V Terminal - 250 Receptacle - 12-10 AWG		000G19-10-20B	EA	
	035417-01-000	EA	Terminal - Pin Receptacle - ,125 Dia.		000G39-12-12E	EA	
	008348-01-000	EA	Terminal Ring - 2 - w/3/8 Stud		000G39-10-10R	EA	
	ODB331-01-000	EA			000G39-10-12R	ĒΛ	· · · · · · · · · · · · · · · · · · ·
	008328-01-000	EA	Terminal Ring - 12/10 Wire		000G39-10-12P	EA	
	054865-01-000	EA			000G56-12-48C	ĒA	
	008028-01-000	FT	Wiro - 18.5 Bonded - Blue/Red/Yellow/Orange/While				
	008024-01-000	FŢ	Wire - 18.5 Bondod - Orange/White/Yellow/Blue/Brown				
	008025-01-000	FT	Wire - 18.5 Bonded - Orange/White/Yellow/Blue/Green				
	008026-01-000	F 1	· · · · · · · · · · · · · · · · · · ·				

W/SST Cap - 7/16" - 14 x 1 1/4"

.38″

H - Zinc rown

# 1985 ITASCA TABLE OF CONTENTS

ICN23RG	
ICN26RB	
ICP28RU <sup>+</sup>	Γ2
ICN31RT	

A-01 - C-12 C-13 - E-20 E-21 - H-02 H-03 - J-12

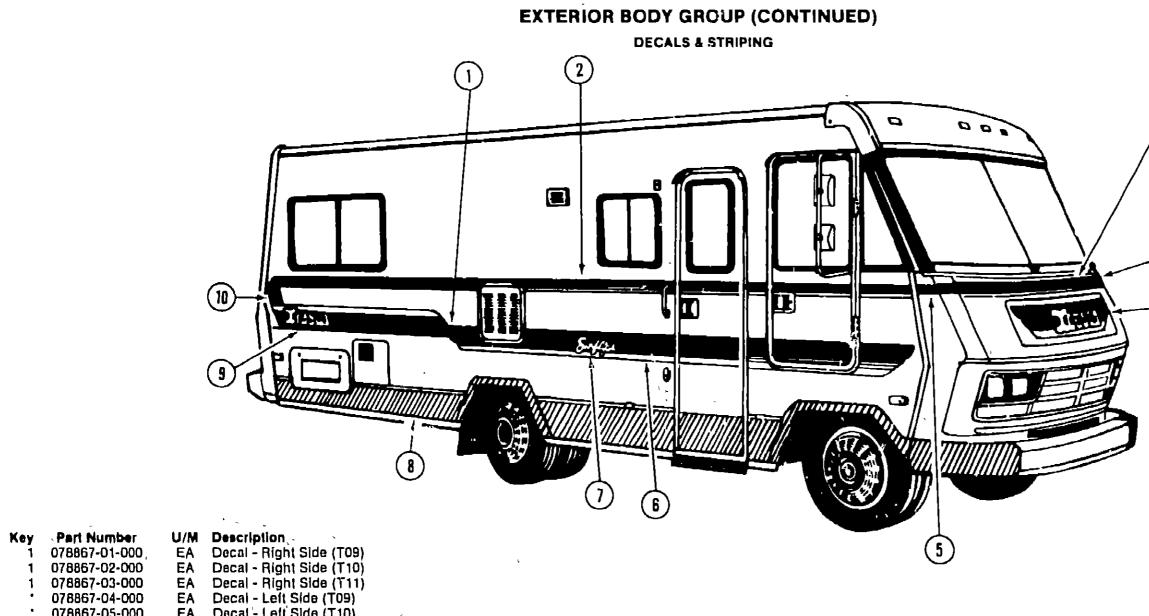
# Ð e'. te / " PPH - Zinc " PPH - Zinc " PPH - Beige PH - Beige PH - Black PH - Dark Brown PH - Gray PH - Chrome OPH - Gray rown nc C her - Belge her - Gray rome Brown

Vhilo

-

# D /4" 974 PTH - Zinc 1" PPH - Zinc /4" PPH - Chrome 32" PPH - Beige /4" PPH - Beige /4" PPH - Dark Brown - CAD

Floor Plan	C-13 - C-14
Accessories Group	C-15 - C-17
Bath Group	C-18
Chassis Group	C-19 - C-20
Curtain, Cushion & Pad Group	C-21 - D-03
Dinette Group	D-04 - D-07
Driver's Compartment Group	D-08 - D-10
Electrical Group	D-11 - D-13
Exterior Body Group	D-14 - D-20
Galley Group	D-21 - D-23
Heating & Air Conditioning Group	D-24 - E-01
Interior Finish Group	E-02 - E-03
LP Group	E-04
Lounge Group	E-05
Water & Sewage Group	E-06 - E-07
Window, Vent & Exterior Door Group	E-08 - E-20



1	078867-02-000	EA	Decal - Right Side (T10)
1	078867-03-000	EA	Decal - Right Side (T11)
•	078867-04-000	EA	Decal - Left Side (T09)
•	078867-05-000	EA	Decal - Left Side (T10)
• 1	078867-06-000	EA	Decal - Left Side (T11)
2	069245-54-000	FT	Film - Multi Stripe - 2.36" x 150' (T09)
2	069245-55-000	FT	Film - Multi Stripe - 2.36" x 150' (T10)
2	069245-56-000	FT	Film - Mulli Stripe - 2.36" x 150' (T11)
3	079399-02-000	ΕA	Decal - Hood Corner - Left Hand (T09)
3	079399-04-000	EA	Decal - Hood Corner - Left Hand (T10)
3	079399-06-000	EA	Decal - Hood Corner - Left Hand (T11)
4	080764-01-000	EA	Decal - Logo - "Itasca" - Hood (T09)
4	080704-02-000	EA	Decal - Logo - "Itasca" - Hood (T10)
4	080764-03-000	EA	Decal - Logo - "Ilasca" - Hood (T11)
•	078852-01-000	EA	Decal - Logo - "Itasca" - 5.0" x 20" (Rear Cover)
5	079399-01-000	EA	Decal - Hood Corner - Right Hand (T09)
5	079399-03-000	EA	Decal - Hood Corner - Right Hand (T10)
5	079399-05-000	EA	Decal - Hood Corner - Right Hand (T11)
6	069245-47-000	EA	Film - Multi Stripe - 8" x 150' (T09)
G	069245-48-000	EA	Film - Mulli Stripe - 8" x 150' (T10)
6	069245-49-000	EA	Film - Mulli Stripe - 8" x 150' (T11)
7	058718-02-000	EA	Decal - "Sunflyer"
8	041273-78-000	FT	Decal - Striping - 11" Dark Gray
9	078852-02-000	EA	Decal - Logo - "Itasca" - 6.50 x 26.6"
10	079651-01-000	EA	Decal - Rear Side - Right Hand (T09)
10	079651-03-000	EA	Decal - Rear Side - Right Hand (T10)
10	079651-05-000	EA	Decal - Roar Sido - Right Hand (T11)
•	079651-02-000	EA	Decal - Roar Side - Loft Hand (T09)
•	079651-04-000	EA	Docal - Roar Side - Left Hand (T10)
•	079651-08-000	EA	Decal - Rear Side - Lolt Hand (T11)
•	Not Illustrated		



ICN23RG ICN26AB ICP28RU T2 ICN31RT

(2)

3

 $(\mathbf{4})$ 

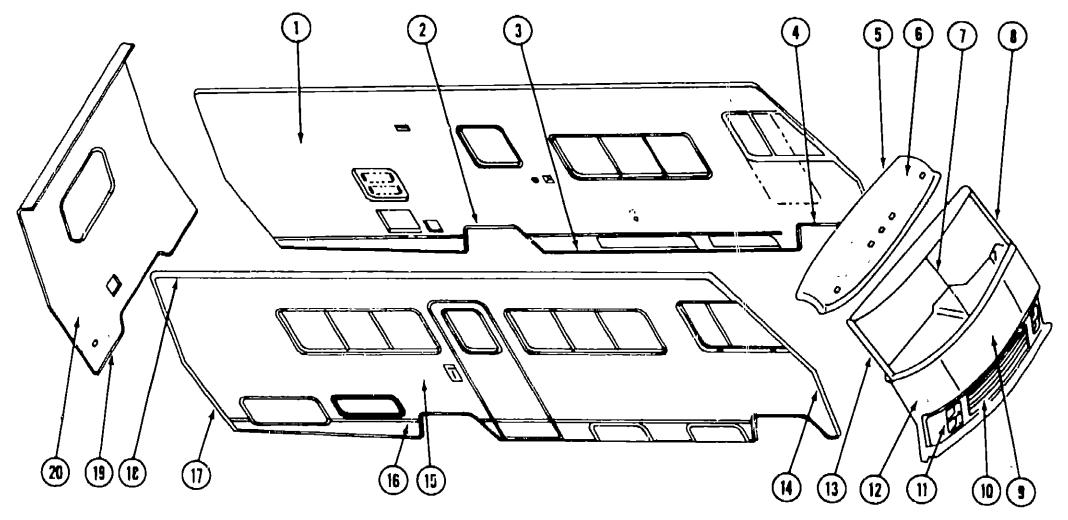
A-01 - C-12 C-13 - E-20 E-21 - H-02 H-03 - J-12

Floor Plan	C-13 - C-14
Accessories Group	C-15 - C-17
Bath Group	C-18
Chassis Group	C-19 - C-20
Curtain, Cushion & Pad Group	C-21 - D-03
Dinette Group	D-04 - D-07
Driver's Compartment Group	D-08 - D-10
Electrical Group	D-11 - D-13
Exterior Borly Group	D-14 - D-20
Galley Group	D-21 - D-23
Heating & Air Conditioning Group	D-24 - E-01
Interior Finish Group	E-02 - E-03
LP Group	E-04
Lounge Group	E-05
Water & Sewage Group	E-06 - E-07
Window, Vent & Exterior Door Group	E-08 - E-20

D-16

# **EXTERIOR BODY GROUP (CONTINUED)**

# EXTERIOR BODY PANELS & TRIMS



Key	Part Number	U/M	Description
1	M78293-01-T09	EA	Sidewall Asm Left
1	M78293-01-T10	Έ <b>Α</b>	Sidewall Asm Left
1	M78293-01-T11	EA	Sidewall Asm Loft
2	038487-07-000	EA	Trim - Wheel Well'- Rear - U Channel - Left or Right
•	075070-05-000	EA	Trim - Wheel Well - Rear - Plastic - Passenger Side
•	075070-06-000	EΑ	Trim - Wheel Well - Rear - Plastic - Driver Side
3	072639-01-001	EA	Extr Rocker Panel
4	073647-()2-000	EA	Trim - Wheel Well - Front - U Channel - Left or Right
•	078556-02-000	EA	Trim - Wheel Well - Front - Plastic - Passenger Side
٩	078556-04-000	EA	Trim - Wheel Well - Front - Plastic - Drivers Side
5	078580-03-000	EA	Trim - Roof/Front Cap
6	M01899-01-T09	EA	Cap - Over Windshield - Gray
7	076676-02-000	EA	Trim - Molding - Windshield - Center
8	079225-02-000	EA	Trim - Contour - Windshield - Left
•	077944-02-000	EA	Trim - Molding - Windshield - Upper
•	077945-02-000	EA	Trim - Molding - Windshield - Lower
•	076910-02-000	EA	Hoadlamp Bozel - Lett
9	078281-01-T09	EĄ	Access Panel - w/Hardware
10	078571-01-000	EA	Grille Panel
•	079793-01-000	EA	Grille Mosh (Under Headlamps)
٠	079794-01-000	EA	Grille Mesh (Center Front)
•	080754-01-000	EA	Grille Trim - Chrome - 47.25"
•	080754-02-000	EA	Grille Trim - Chrome - 91,5"
•	076910-02-000	EA	Headlamp Bozol - Driver
6 7 8 • • 9 10 • •	078556-04-000 078580-03-000 M01899-01-T09 076876-02-000 079225-02-000 077944-02-000 077945-02-000 076910-02-000 076910-02-000 078281-01-T09 078571-01-000 079793-01-000 079794-01-000 080754-02-000		Trim - Wheel Well - Front - Plastic - Drivers Side Trim - Roof/Front Cap Cap - Over Windshield - Gray Trim - Molding - Windshield - Center Trim - Contour - Windshield - Left Trim - Molding - Windshield - Upper Trim - Molding - Windshield - Lower Hoadiamp Bezel - Left Access Panel - W/Hardware Grille Panel Grille Mesh (Under Headlamps) Grille Mesh (Center Front) Grille Trim - Chrome - 47.25" Grille Trim - Chrome - 91,5"

	· .	,	
Key	Part Number	U/M	Description
11	076910-01-000	EA	Headlamp Bezel - Passenger
•	073308-01-000	EA	Screw Asm Headlamp - Adjustin
•	049359-01-000	EA	Spring - Headlamp Retainer
٠	062207-01-000	EA	Headlamp Guard
12	M01115-09-T09	EA	Panel Asm Front Shroud (w/Buil
13	079225-01-000	EA	Trim - Contour - Windshield - Pass
14	079224-03-000	ΕA	Trim - Fiberglass Panel - Right - G
•	079224-04-000	EA	Trim - Fiberglass Panel - Left - Gra
15	M78292-01-T09	EA	Sidewall Asm Right
16	002444-01-000	EA	Foaturo Strip - Extr. Gray - 14' - w/
•	009731-01-000	EA	End Cap - Feature Strip Insert
•	001030-02-004	EA	Insert - Feature Strip - Off White -
17	073502-11-000	EA	Trim - Right Rear - Gray
•	073502-12-000	EA	Trim - Left Rear - Gray
18	078600-07-000	EA	Trim - Sidewall - Upper - Left or R
19	050406-09-000	EA	Trim - Backwall - Lower - Left or F
•	079176-01-T03	EΑ	Roof Asm,
20	078912-01-T09	EA	Backwall Asm.
20	078912-01-T10	EA	Backwall Asm.
20	078912-01-T11	EA	Backwall Asm.'
•	078573-01-000	EA	Backwall Cap - Fiborglass
•	078577-03-000	EA	Bumper End Cap - Front Right Ha
•	078577-04-000	EA	Bumper End Cap - Front Left Han
•	078578-03-000	EA	Bumper End Cap - Rear Right - G
•	078578-04-000	EA	Bumper End Cap - Rear Loft - Gra
•	Not Illustrated		

. .

# 1985 ITASCA TABLE OF CONTENTS

ICN23RG ICN26RB ICP28RU T2 ICN31RT A-01 - C-12 C-13 - E-20 E-21 - H-02 H-03 - J-12

# 1985 ICN26RB INDEX

Floor Plan	C-13 - C-14
Accessories Group	C-15 - C-17
Bath Group	C-18
Chassis Group	C-19 - C-20
Curtain, Cushion & Pad Group	C-21 - D-03
Dinette Group	D-04 - D-07
Driver's Compartment Group	D-08 - D-10
Electrical Group	D-11 - D-13
Exterior Body Group	D-14 - D-20
Galley Group	D-21 - D-23
Healing & Air Conditioning Group	D-24 - E-01
Interior Finish Group	E-02 - E-03
LP Group	E-04
Lounge Group	E-05
Water & Sewage Group	E-06 - E-07
Window, Vent & Exterlor Door Group	E-08 - E-20

.

ng

uilt In Grill) ssenger Gray ray

v/o Insert

17'

Alghi - Gray Right

łand - Gray Ind - Gray Gray ray

# **EXTERIOR BODY GROUP (CONTINUED)**

### ACCESS PANEL HARDWARE

-

Key	Part Number	U/M	Description
•	072917-02-000	ĒΑ	Rod - Hood Prop
	062628-01-000	EA	Clip - Prop Rod
	058833-01-000	EA	Brackel - Prop Rod
	073340-01-000	EA	Hinge - Access Panel - Passenger
	073340-02-000	EA -	Hinge - Access Panel - Drivers
	058960-01-000	EA	Bracket - Hinge Asm Hood - Drivers
	058960-02-000	EA	Bracket - Hinge Asm Hood - Passenger
	R77006-68-721	EA	Cable - Release (Access Panel)
	074178-01-000	EA	Bracket - Cable Release - Inside
	R77007-01-950	EA	Striker - Hood Latch
	R77006-59-931	EA	Latch - Hood
	R77006-38-499	EA	Spring
	R77006-19-765	EA	Cable Sheath
	073333-01-000	EA	Bracket - Latch Support
	073337-01-000	EA	Brace Latch - Hood
	073341-01-000	EA	Bracket - Hood Latch
	058786-02-000	EA	Boll - Hood Adjusting - 5/16" x 18 x 1 1/4"

-. .

-

# SEALANTS & ADHESIVES

		LABELS & EXTERIOR PAINT					,		
Key		U/M	Description		î a		······································		
•	004020-01-000		Adhesive - ABS Cement (Plastic Fittings)	Key	Part Number	U/M	Description		,
	002337-01-000		Adhesive - 1300 Tube - 3M (Windows)	-	068383-01-000		Label - Diesel Fuel		,
	004005-02-000		Adhesive - Swifts - Glue (Sidewalls)		006195-0(-000		Label - Electrical Test		,
	053766-07-000		Bedding Compound - Tube - Beige (Exterior)		047731-01-000		Label - Emergency Exit		,
	053766-06-000		Bedding Compound - Tuhe - Clear (Window)		006199-01-000	EA	Label - Exit - Escape Window		,
	053766-08-000		Bedding Compound - Tube - Gray (Exterior)		057467-04-000	EA	Label - Exterior Loading Limit		,
	053766-05-000	EA	Bedding Compound - Tube - Gray (Sidewalls to Floor)		064378-01-000	EA	Label - Flying "W" w/Thermo Panel		,
	053765-02-000		Bedding Compound - Tube - Off While (Exterior)		061417-01-000	EA	Label - Fuel		,
	002328-02-000		Block - Rubber Spacer (Windshield)		006196-01-000		Label - Gas Test		,
	004336-01-000		Caulk - Latex - Golden Walnut (Sidewalls)		054531-01-000	EA	Label - LP Gas Only		
	072891-02-000		Primer - Glass - Black		040944-01-000		Label - Open - Entrance Door	1985 ICN26RB INDE)	K '
	072891-01-000		Primer - Glass - Clear		006015-01-000		Label - Patent Motor Home	Floor Plan	C-13 - C-14
	035024-01-000		Primer - Glass - Clear - Windshield		056259-01-000	EA	Label - Salety Check List		C-15 - C-17
	072890-01-000		Primer - Metal - Black		006064-01-000		Label - Seat - w/o Seat Belts	Bath Group	C-18
	035023-01-000		Primer - Metal - Windshield		006187-01-000		Label - Sewage		C-18 C-19 - C-20
	077967-01-000		Sealant - Acrylic Latex - Tube - Off White (Interior Sealant)		006006-01-000	EA	Labol - Thermo Panel - 2 1/4" x 2 1/4"	•	
	034552-04-000		Sealant - Silicone - Belge		075221-01-000	EA	Label - Trailer Hitch Capacity	· · ·	C-21 - D-03
	034552-02-000		Sealant - Silicone - Clear		075220-01-000	EA	Label - Warning - Exterior Load Limit	•	D-04 - D-07
	034552-07-000	EA			050225-01-000		Label - Warning - Stove Vent - US		D-08 - D-10
	034552-06-000	EA			006188-01-000		Label - Waste Water		D-11 - D-13
	069637-01-000	ËA			006197-01-000		Label - Water Test	· • •	D-14 - D-20
	072889-01-000		Sealant - Urethane - Black (Windshield)		072863-01-000		Nameplato - Diesel - 6.2L	Galley Group	D-21 - D-23
	069640-01-000	FT			006062-01-000		Tag - Electrical - 110 Voll Connection	Heating & Air Conditioning Group	D-24 - E-01
	069640-02-000	FT			006040-01-000		Tag - Gas - Refueling Warning	Interior Finish Group	E-02 - E-03
	069640-03-000	FT			044486-03-000	EA	Paint - Beige Acrylic Enamel - 16 oz, Aerosol (7633A Dupont)	LP Group	E-04
	069640-04-000		Sealer Ribbon - 2" x .09" x 45' (P Series) Sealer Ribbon - 2.5" x .09" x 50		045681-03-000		Paint - Gloss Black - Acrylic Enamel - 16 oz. Aerosol (99 Duporit)	Lounge Group	E-05
	069640-05-000	FT			058637-05-000	EA	Paint - Gray Acrylic Enamel - 16 oz. Aerosol (71537 Dupont)	Water & Sewage Group	E-06 - E-07
	069640-06-000 069640-07-000	FT	Sealer Ribbon - 5/16" Bead x 15' Sealer Ribbon - 2" x 3/32" x 30'		041561-03-000	EA	Paint - Off White Acrylic Enamel - 16 oz. Aerosol (45396A Dupont)	Window, Vent & Exterior Door Group	
	002316-01-000		Sealer Tape - 3/32" x 3/8" - White (Window)		074559-01-000	ĽĄ	Label "LPG" - 3,3" x 1,75" - (Calif. Code)	WITTOM' ABUT & EXISTIN DOD CLOTH	E-V0 - E-20
	002707-01-000		Sealer Tape - 5/16" x 3/4"						
	002707-02-000	FT			1-				
	040545-01-000		Sealer - Seam Weld		N				
	053752-04-000		Seam Sealer - Tube - Aluminum (Rool)						
	063642-01-000		Tape - Adhesive - ,10 mm, $x_1$ ,6" Wide						
	036886-01-000		Tape - Butyl31" x .31" x 148" (Windshield)	L					
	076322-01-000		Tapo - Foam - Double Coated025 x 1" (Fiberglass Sidewall Soams)						
	076322-02-000		Tape - Foam - Double Coaled045 x 1" (Fiberglass Sidewall Seams)						
	009200-01-000		Tape - Furnace - 1.5"						
	002825-01-000		Weather Striping (Roof Vent)						P
		• •							

# **EXTERIOR BODY GROUP (CONTINUED)**

# MISCELLANEOUS EXTERNALLY MOUNTED PARTS

	•		-
Key	Part Number	U/M	Description
**	011129-01-000	ΕĄ	Plumbing Seal - Roof Vent - 1.5"
	048817-01-000	ΕA	Assist Handle - w/Light
	010230-0.{-000	EΑ	Fill - City Water - Recessed - Gray
	058808-03-000	EA	Water Fill - Lockable
	054530-01-000	ĘΑ	Exterior Door Holder

\*\* The illustrated parts breakdown for this item is provided on the Common Items Fiche

# SHEET FIBERGLASS, ALUMINUM & STYROFOAM

Part Number	U/M	Description
077517-15-001	EA	Fiberglass Sidewall Skin - 46.12" x
077517-15-002	EA	Fiberglass Sidewall Skin - 46,12" x
001054-03-003	ΕA	Alum, - Gray - No Design - 48" x 9
044487-01-001	EA	Alum Mill Finish - No Design (Ro
000868-01-000	SF	Styroloam75" x 24" x 96"
000870-01-000	SF	Styrofoam - 1.50" x 24" x 96"
000870-03-000	SF	Styroloam - 1.34" x 48" x 96"
		• • • • • • • • • • • • • • • • • • • •

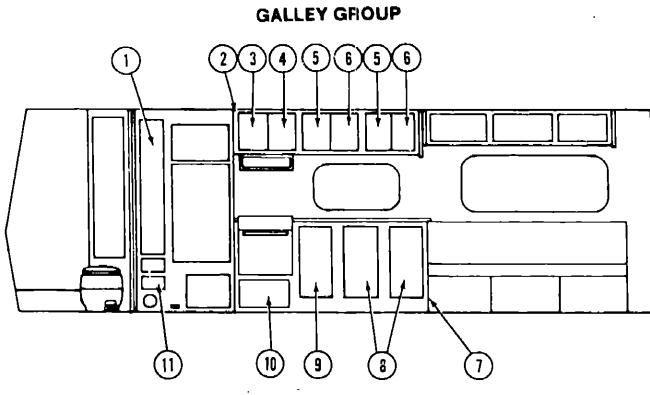
# LABELS & EXTERIOR PAINT

Key

x 378" - Mesa x 68" - Mesa 96" Roof) - 96" x 360" ~

# 1985 ITASCA TABLE OF CONTENTS

	ICN23RG	A-01 - C-12
	ICN26RB	C-13 - E-20
1e.	ICP28RU T2	E-21 - H-02
	ICN31RT	H-03 - J-12



### GALLEY CABINETRY

,

		,	· ····································
Key	Part Number	U/M	Description
1	M78459-04-T09	EA	Door Asm Refrigerator Cabinet - w/o Hardware
2	M78953-02-T09	EA	Cabinet Asm, - Galley Overhead - w/o Doors or Hardware
3	M78460-01-T09	ΈA '	Door Asm, - Galley Overhead - w/o Hardware - Lell
4	M78460-02-T09	EA	Door Asm, - Galley Overhead - w/o Hardware - Right
5	M78460-03-T09	EA	Door Asm Galley Overhead - w/o Hardware - Left
6	M78460-04-T09	EA	Door Asm Galley Overhead - w/o Hardware - Right
7	M78248-02-T09	EA	Cabinet Asm Galley - w/o Countertop, Doors, Drawers or Hardware
•	M01838-01-T09	EA	Countertop Asm Galley - Beige Cresent
8	M78459-12-T09	ĒΑ	Door Asm Galley Cabinet - w/o Hardware
9	M78459-13-T09	EA	Door Asm Galley Cabinet - w/o Hardware
10	M78459-16-T09	EA	Door Asm Galley Cabinet - w/o Hardware
11	M78459-11-T09	EA	Drawer Asm, - Refrigerator Cabinet - 5" x 8.7" x 17.2" Deep - w/o Hardware
•	077404-01-000	EA	Drawer - Plastic - 20" x 12.7"
12	M59913-15-T03	EA	Drawer Asm Refrigerator Cabinet - w/o Hardware
•	Not illustrated		-

# GALLEY HARDWARE

			-
Key	Part Number	U/M	Description
	053424-04-T06	EA	Sink Cover - Large - Beige Cresent
	068615-01-000	EA	Sink - Stainless Steel - Double w/Bolts
	011053-01-000	EA	Faucet - Swing Spout - 8" - US
	011053-02-000	EA	Faucet - Swing Spout - 8" - CSA
	066437-01-000	EA	Strainer - Sink
• •	011053-01-700	EA	Aerator - Swing Spout Faucet
	058334-01-000	EA	Wastebasket - 9 3/4" x 7" x 10" - While Rubbermald
	053877-01-000	EA	Support - Wastebasket - Plastic - Galley Mount
	058478-01-000	EA	Support - Wastebasket - Melal - Door Mount
	058841-01-709	EA	Covor - Wastebaskot - Bolgo Crosont
	052932-01-M10	EA	Hinge Klt - Cabinet Door - Antique Brass
• •	041939-01-000	ËA	Hings Kit - Double Acting - Overhead Door
	057898-01-000	ΈA	Latch - Hidden - Cabinet Door
• •	057898-02-000	EA	Strike - Hidden Latch - Cabinet Door
	037688-01-000	FT	Rall - Drawer Guide - Steel
	047744-01-000	ËÁ	
	054450-01-000	EA	Level - Refrigerator
	075451-01-000	ĒA	Storage Rack - Canned Goods
	074490-02-T03	EA	Spice Rack - Oak
	074981-01-000	FA	Cutting Board - Maple

		GALLEY APPLIANCES
Part Number	U/M	Description
079353-02-000	EA	Hood - Stove - w/Monitor - Almon
079353-01-000	EA	Hood - Stove - w/Monitor - Almon
079352-01-000	EA	Hood - Stove - Non Power w/Light
079353-01-705	EA	Monitor Panel
079353-01-701	EA	Fan Blad - Stove Hood - LVS
079353-01-702	EA	Filter & Lens - Stove Hood - LVS
079353-01-703	EA	Motor - Stove Hood - LVS
048649-01-000	EA	Fan Blade - Stove Hood - Jensen
049930-01-700	ĒA	Filter - Stove Hood - Jensen
048648-01-000	EA	Motor - Stove Hood - Jensen
049930-01-701	EA	Lens - Stove Hood - Jensen
075217-01-000	EA	Refrigerator - AC/DC/Gas - Norco
075217-01-700	ĒA	Shelf Asm Door - w/Trim
075217-01-701	EA	Gasket - Door - Freezer
075217-01-702	EA	Frame Asm Door
075217-01-703	EA	Decor Trim - Top & Bottom
075217-01-704	ĒA	Gasket - Door - Refrigerator
075217-01-706	EA	Cabinet Asm Urethane
075217-01-707	EA	Bulb - Light - DC
075217-01-708	ĒA	Lamp Socket
075217-01-710	EA	Eyebrow Asm.
075217-01-711		Eyeuruw Asili. Brooker Strip Ten
	EA,	Breaker Strip - Top
075217-01-713	EA	Crisper Drawer
075217-01-714	EA	Thermostat Asm,
075217-01-715	EA	Knob - Thermostat
075217-01-716	EA	Front Divider Asm.
075217-01-717	EA	Humidity Switch
075217-01-718	EA	Light Switch
075217-01-719	EA	Eyebrow Board
075217-01-720	EA	Eyebrow
075217-01-721	EA	Lamp - Indicator - Amber
075217-01-722	EA	Lamp - Indicator - Green
075217-01-723	, EA	Lamp - Indicator - Red
075217-01-724	, EA	Lamp - Indicator - Blue
075217-01-725	EA	Rocker Switch - #615258
075217-01-726	EA	Interface Board
075217-01-728	EA	Cover - Interface Board
075217-01-729	EA	Fitting - Outlet
075217-01-730	ΕĄ	Gns Valve
075217-01-731	EA	Nipple
075217-01-732	EA	Fitting - Inlet
075217-01-733	ΕA	Shut-Off Cock
075217-01-734	EA	Fuse - 3 Amp,
075217-01-735	EA	Ignition Electrode
075217-01-736	EA	Sensing Electrode
075217-01-737	EA	Control Module
075217-01-738	EA	Rocker Switch - #615259
075217-01-739	ĒĄ	Heater
075217-01-740	ĒA	Screw #6 - 32" x 2 3/8"

- EA Screw #6 32" x 2 3/8" EA Wing - Nul #6 - 32 EA Hox Nut
- EA Elbow 90°

075217-01-741 075217-01-742 075217-01-743

074981-01-000 EA Cutting Board - Maple \*\* The illustrated parts breakdown for this item is provided on the Common Items Fiche. Key

# GALLEY GROUP (CONTINUED)

iond - CSA iond -US ght - US

# 1985 ITASCA TABLE OF CONTENTS

ICN23RG ICN26RB ICP28RU T2 ICN31RT A-01 - C-12 C-13 - E-20 E-21 - H-02 H-03 - J-12

rcold 8' - 838-EG3

# **1985 ICN26RB INDEX**

Floor Plan	C-13 - C-14
Accessories Group	C-15 - C-17
Bath Group	C-18
Chassis Group	C-19 - C-20
Curtain, Cushion & Pad Group	C-21 - D-03
Dinette Group	D-04 - D-07
Driver's Compartment Group	D-08 - D-10
Electrical Group	D-11 - D-13
Exterior Body Group	D-14 - D-20
Galley Group	D-21 - D-23
Heating & Air Conditioning Group	D-24 - E-01
Interior Finish Group	E-02 - E-03
LP Group	E-04
Lounge Group	E-05
Waler & Sewage Group	E-06 - E-07
Window, Vent & Exterior Door Group	E-08 - E-20

,

# GALLEY GROUP (CONTINUED)

### GALLEY APPLIANCES (CONT.)

# HEATING & AIR CONDITIONING GROUP

AUTO	MOTIYE	HEATER	å	6 IF	<u>ra</u> oi

.

049401-01-702

049401-01-703

049401-01-704

058906-02-000

058893-01,-000 076312-01-000

,

ΕA

EA

EA Switch

Motor Asm.

Heator Core

EA Control Panel - Beige

GALLEY APPLIANCES (CONT.)				AUTOMOTIVE HEATER & AND GOND			
<b>.</b>	Cont Number	1.17 <b>84</b>	Description	Key	Part Number	U/M	Description
Key	Part Number 075217-01-744	EA	Cable - Wiring	-	072341-04-000	· EA	Heater/Evaporator Asm A.R.A.
	075217-01-745	EA	Liner Asm Foamed - Door		072341-01-700	EA	Wheel - w/Retainer & Index Clip
	075217-01-745	EA	Baffle Asm.		072341-01-701	EA	Core - Heater - A.R.A.
	075217-01-747	EA	Liner Asm Foamed - Lower - Door		072341-01-702	EA	Coil - Evaporator - A.R.A.
	075217-01-000	ĒA	Refrigerator - 3-Way - 10' Norcold		072341-01-703	FA	Valve - Expansion - A.R.A.
	075218-01-700	ËA	Gasket - Freezer Door		072341-01-704	EΑ	Valve - Suction - A.R.A.
	075218-01-701	ĒA	Gasket - Refrigerator Door		072341-01-705	EA	Switch - Pressure - Low Cut Out
	075218-01-702	ĒA	Connector, Rod		072341-01-706	EA	Resistor - A.R.A.
	075218-01-703	EA	Frame Asm.		072341-01-707	EA	Thermostat - A.R.A.
	075218-01-704	EA	Cabinet - Urethane		072341-01-708	EA	Motor - Vacuum - A.R.A.
	075218-01-705	EA	Breaker Strip - Bottom		056455-01-702	EA	Blower - Evaporator Motor
	075218-01-707	ĒA	Divider - Front		R77005-81-129	EA	. Relay - Glow Plug
	075218-01-708		Cable - Wiring		072341-01-710	EA	Control Asm Heater A/C - A.R.A.
	075218-01-709	ËA	Door Liner Asm Foamed		072341-01-711	EA	Cable - Bowden - 72", - A.R.A.
	075218-01-710	EA	Door Liner Asm Foamed - Lower		072341-01-712	EA	Switch - Vacuum - A.R.A.
	064782-02-000	EA	Range - 4 Burner - Almond Top		072341-01-713	EA	Switch - Jumper Control - A.R.A.
	065782-01-700	EA			072341-01-714	EA	Valve - Heater - Water Flow Contro
	064782-01-701		Glass - Outside		072341-01-715	EA	Escape & Louver Adapter Asm.
	064782-01-702	EA			072341-01-716	ΕA	Discharge Valve - 1/2"
	064782-01-702	EA	Trim - Cabinet - Right		072341-06-000	EA	
	065782-01-704	EA	Trim - Cabinet - Left		072342-01-000	EA	Condenser Asm A.R.A.
	064782-01-705	EA	Washer - Door Handle		072342-02-700	EA	Receiver Drier - Condenser Asm.
	065782-02-700	ĒA			072343-01-000	EA	Compressor/Clutch - A.R.A.
	064782-02-701	EA	•		072344-01-000	EA	
	064782-02-702	EA	Trim - Cabinet - Right - Black		074026-01-000	EA	Package - Compressor Mount - 6.2
	064782-02-703	EA	· –		039044-01-000	EA	
	064782-02-704	ĒA			007076-01-700	FT	Hose - Flexible PVC - 2" I.D.
	064782-02-705	EA			007281-01-700	FT	Hose - Flexible PVC - 2 1/2" I.D.
	064782-02-706	ĒA			007108-01-000	FT	
	064782-02-707	EA			062401-04-000	EA	
	064782-02-708	EA			010227-01-000	ÉA	Tee - Plastic - Barb 5/3" or 3/4" Ho
	749045-01-740	EA					
	075922-01-000	EA					AUXILIARY HEATER ASSEMI
	075922-03-000	ĒA			·		
	075922-04-000	ĒA		Key		U/M	Description
	075930-02-000	EA			049401-01-000	EA	•
	075930-01-000	EA			049401-01-700	E۸	
	076253-02-000	EA	· · · · · · · · · · · · · · · · · · ·		049401-01-701	EA	
			• • • •		040401 01 700	F A	Malar Arm

D-23

NDITIONER

# **1985 ITASCA TABLE OF CONTENTS**

.

ICN23RG	A-01 - C-12
ICN26RB	C-13 - E-20
ICP28RU T2	E-21 - H-02
ICN31RT	H-03 - J-12

R.A.

ntrol - A,R.A,

m.

- 6.2 L Diesei

0R3 25" I.D. ' Hose

# EMBLY

EA Bracket - Side Mount - Motor Aid EA Mesh - Grille - 7.38" x 6.75" - Gold Aluminum

Floor Plan	C-13 - C-14
Accessories Group	C-15 - C-17
Bath Group	C-18
Chassis Group	C-19 - C-20
Curtain, Cushion & Pad Group	C-21 - D-03
Dinette Group	D-04 - D-07
Driver's Compartment Group	D-08 - D-10
Electrical Group	D-11 - D-13
Exterior Body Group	D-14 - D-20
Galley Group	D-21 - D-23
Heating & Air Conditioning Group	D-24 - E-01
Interlor Finish Group	E-02 - E-03
LP Group	E-04
Lounge Group	E-05
Water & Sewage Group	E-06 - E-07
Window, Vent & Exterlor Door Group	E-08 - E-20

# HEATING & AIR CONDITIONING GROUP (CONTINUED)

۰.

,

# FURNACES & ROOF AIR CONDITIONER

		1	
Key	Parl Number	U/M	Description
-	078182-03-000	EA	Furnace - 30,000 BTU - w/Electric Ignition
	078182-01-000	EA	Furnace - 20,000 BTU - w/Electric Ignilion
	078182-01-740	EA	Thermostal - Furnace
	078182-01-710	EΛ	Ignitor Asm Furnace
	078182-01-708	EA.	Manifold Asm Furnace
	078182-01-723	EA	Burner Asm Furnace
	078182-01-717	ΕĄ	Furnace Motor - 30,000 BTU
	069636-01-000	×ΕΛ	Connector • 4" Duct
	009198-01-000	FT	Duct - Flexible - 4" J.D. x 25'
	056464-01-000	EA	Register - 4" Dia Plastic - w/Damper
	058464-02-000	EA	Register - 4" Dia Plastic - w/o Damper
	009200-01-000	EA	Tape - Furnace - 1 1/2"
	023146-01-000	EA	Clamp - Screw Type - 4"
	073743-01-000	EA	Shroud Asm Ceiling - Inside - Roof Air - 13,500 BTU - Cool Only
	073744-01-000	EA	Shroud Asm Ceiling - Inside - Roof Air - 13,500 BTU - Heat & Cool
	073742-01-000	EA	Air Conditioner - 110 Volt - Roof Mount - 13,500 BTU Rotary
	073742-01-700	EA	Decal Package - Left & Right (Exterior)
	073742-01-701	EA	Selector Switch (5 Terminal)
	073742-01-702	EA	Decal - Cool Only
	073742-01-703	EA	Decal - Heat & Cool
	073742-01-704	EA	Decal - Thermostat - TSR

# INTERIOR FINISH GROUP

# FABRICS & CARPETS

Parl Number	U/M	Description
072333-12-000	YD	Fabric - Drapory - Sands
077498-01-000	YD	Fabric - Upholstery Accent w/Pal
077498-02-000	YD	Fabric - Upholstery Accent w/Pat
077498-03-000	YD	Fabric - Upholstery Accent w/Pat
077498-04-000	YD	Fabric - Upholstery Accent - Stor
077498-05-000	YD	Fabric - Uphoistery Accent - This
077498-06-000	YD	Fabric - Upholstery Accent - Islai
077498-25-000	YD	Fabric - Upholstory Accent - Lull
077498-13-000	YD	Fabric w/Pattern - Uphoistery - F
077498-14-000	YD	Fabric w/Pattern - Upholslery - C
077498-15-000	YD	Fabric w/Pattern - Upholstery - Is
038421-01-000	YD	Fabric - Mattress Ticking
029012-01-000	BF	Foam - Rolled - 3/8"
079680-01-000	YD	Vinyl - Expanded - 26 oz Bucks
079680-02-000	YD	Vinyl - Expanded - 26 oz Sandi
079680-03-000	YD	Vinyl - Expanded - 26 oz Lt. Fr
072860-27-000	YD	Carpet - Grayed Taupe (T09)
072860-28-000	YD	Carpet - Red Brown (T10)
072860-29-000	YD	Carpet - Apricot (T11)

# INTERIOR MOLDING & TRIM

	1		i .
Key	Part Number	U/M	Description
-	024700-17-000	EA	Cover - Sidewall Roll Bar - Beig
	079653-01-000	EΑ	Molding - Batt Strip
	042430-02 <b>-</b> T03	EA	Molding - Shelf - Wood
	009812-15-000	EA	Molding - Plastic - Outside Cor
	045375-09-000	EA	Molding w/Holes - Corner - 77
	042357-09-000	FT	Molding - Radius Corner - 7' E
	022992-01-000	FT	Molding - Reverse Cove - Whit
	022992-08-000	FT	Molding - Reverse Cove - Char
	078376-01-000	FT	Molding - Sidewall to Roof - In
	069733-37-000	EA	Batt Strip - Sunset Oak - 8' (Be
	069733-42-000	EA	Batt Strip · Scrimshaw Sand -
	069733-41-000	EA	Batt Strip - Kenora "A" - 8' (Ce
	069733-43-000	EA	Batt Strip - Liza - 8' (Galley & I
	069733-44-000	EA	Batt Strip - Liza - 8' (Galley & I
	069733-45-000	EA	Batt Strip - Liza - 8' (Galley & I
	070504-01-000	FT	U-Channel065" - Light Brov
	070504-02-000	΄ FΤ	U-Channel815" - Light Brov
	070504-03-000	FT	U-Channel815" - Grady Bro
	009778-04-000	FT	U-Channel - 1" - Grady Brown
	009815-03-000	FT	T-Molding75" - Light Brown
	009815-04-000	FT	T-Molding75" - Grady Brow
	075249-01-000	EA	Rail Asm Plain - 72"
	075250-01-000	EA	- Corner Post - 1" x 1" x 2 1/2" -
	078026-21-T03	EA	Trim - Valance - 82''
	002774-02-001	EA	Trim - Carpet - 192"
	052859-05-TO3	FT	Accent Trim – Buckskin
	052859-06-T03	FT	Accent Trim - Dark Sandrift
	021241-01-000	FT	Vinyl - Extr White
	059352-01-000	FΤ	Insert - Vinyl - Style & Rail
	009767-06-000	FT	Welting - Belge
	009767-07-000	FT	Welting - Grady Brown
	074045-01-000	EA	Plug - 1/2" Dia Oak
	041746-01-000	FT	Vinyl - Extr Bubble Seal

-

Key

- .

Pattern - Fawn (T09) Pattern - Cinnamon (T10) Pattern - Island (T11) tone (T09) histle (T10) iland (T11) ulla (Whito) Fawn (T00) Fawn (T09) Cinnamon (T10) Island (T11)

skin drift (T10, T11) roth (T09)

.

eige

orner - 1/2" Elm ite ampaign White Interior Bedroom) - 8" (Wall) Ceilíng) & Bath) - Beige (T09) & Bath) - Brown (T10) & Bath) - Blue (T11) DWD own rown vn. νn wn

- Oak

# 1985 ITASCA TABLE OF CONTENTS

ICN23RG ICN26RB ICP28RU T2 ICN31RT

A-01 - C-12 C-13 - E-20 E-21 - H-02 H-03 - J-12

•

Floor Plan	C-13 - C-14
Accessories Group	C-15 - C-17
Bath Group	C-18
Chassis Group	C-19 - C-20
Curtain, Cushion & Pad Group	C-21 - D-03
Dinette Group	D-04 - D-07
Driver's Compartment Group	D-08 - D-10
Electrical Group	D-11 - D-13
Exterior Body Group	D-14 - D-20
Galley Group	D-21 - D-23
Heating & Air Conditioning Group	D-24 - E-01
Interior Finish Group	E-02 - E-03
LP Group	E-04
Lounge Group	E-05
Water & Sewage Group	E-06 - E-07
Window, Vent & Exterior Door Group	E-08 - E-20

# INTERIOR FINISH GROUP (CONTINUED)

``

# PANELING & COUNTERTOP MATERIAL

.

Key	Part Number	U/M	Description
	074497-03-000	SF	Paneling - Decor - Sunset Oak - 48" x 84" (28 SF) (Cabinets & Bedroom)
	074497-04-000	SF	Paneling - Decor - Scrimshaw Sand - 48" x 84" (28 SF) (Wall)
	074496-15-000	SF	Paneling - Decor - Liza - 48" x 84" (28 SF) (Galley & Bath) (T09)
	074496-16-000	SF	Paneling - Decor - Liza - 48" x 84" (28 SF) (Galley & Bath) (T10)
	074496-17-000	SF	Paneling - Decor - Liza - 48" x 84" (28 SF) (Galley & Bath) (T11)
	074497-02-000	SF	Paneling - Kenora "A" - 48" x 96" (32 SF) (Ceiling)
	074498-05-000	SF	Plastic Laminate - Sunset Oak - 48" x 96" (32 SF) (Dinatte Table)
	074498-05-019	EA	Plastic Laminate - Surset Oak - 1.19" x 96"
	076325-04-000	FT	Molding - Edge Band - Sunset Oak - 1 5/16" x .030"
	074498-06-000	SF	Plastic Lominate - Beige Crosent (Galley)
	074498-06-019	EA	Plastic Laminate - Beige Cresent 1,19" > 96"
	076325-05-000	FT	Molding - Edge Band - Bolge Crosent - 1 5/16" x 030"
	074498-04-000	SF	Plastic Laminato - Victorian Onyx - 48" x 96" (32 SF) (Bath)
	074498-04-019	EA	Plastic Laminate - Victorian Onyx - 1,19" x 96"
	076325-06-000	FT	Molding - Edge Band - Victorian Onyx - 1 5/16" x ,030"

### CABINETRY & TABLE HARDWARE

	1		
Key	Parl Number	U/M	Description
-	053200-05-000	EA	Bracket - Upper Wall Mount - 23 5" - Beige
••	053201-03-000	EA	Bracket - Table Mount - 23"
	024275-05-000	EA	Rod - Table Lift - 8" x 23.5" - Belge
	024281-07-000	EA	
	024276-14-000	EA	Leg Asm Table - 26.5" - Brown
	064050-01-000	EA	Hinge - Table Leg
••	024282-01-000	ΕA	Brace - Table Leg
••	024283-01-000	EA	Clip - 1" O D. Tube
	049493-02-000	EA	
	009112-01-000	EA	Flange - 1" - Chrome - Closet Rod
	077409-01-000	EA	
	061604-01-000	EA	
	074316-01-000	EA	
	077523-01-000	ΕA	
	079921-01-000	EA	Roller - Nylon - w/Shaft
	059777-01-000	EA	Hinge - Antique Brass
	009059-02-000	EA	
••	047744-01-000	EA	
	064467-01-000	EA	
	078210-01-000	EA	•
	076767-03-000	EA	
	009016-01-000	EA	· •
	057671-05-000	EA	
	072369-07-000	EA	
• •	035335-01-14110	EA	Hinge Kit - Cabinet Door - Antique Brass
••	041939-01-000	EA	Hinge Kit - Double Acting - Overhead Door
	074493-02-000	EA	
	066433-01-000	EA	Hook - Cup - Bright
	075680-01-000	EA	Clothes Rod - Adjustable - 27" x 36"

075680-01-000 EA Clothes Rod - Adjustable - 27" x 36" The illustrated parts breakdown for this item is provided on the Common Items Fiche.

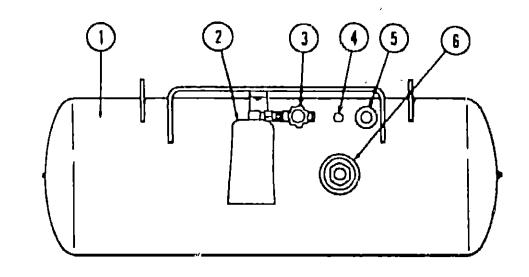
### MISCELLANEOUS PARTS

Key	Part Number	U/M	Description
-	053552-02-T03	EA	Handle Asm Interior Assist - Medium Almond Vinyl
	041944-02-000	EA	Bracket - Fire Extinguisher
	041944-03-000	EA	Fire Extinguisher - 5 BC
	054185-22-000	ΕA	Owner's Manual - 1985 Itasca & Winnebago
	040069-01-000	EA	Door Mat - 10 1/2" x 26" - Black Rubber
	075907-02-000	EA	Picture - Decor - Assorted Grasses
	006069-01-000	E۵	Case - Key - Leather

006069-01-000 EA Case - Key - Leather

1

063886-03-000 EA Handle - Ássist - Door - Beige



LP GROUP

	¢		
Key	Part Number	U/M	Description
1	074142-01-000	ĒΑ	Tank Asm, - LP - Frame Mount - 80
1	074141-01-000	EA	Tank Asm LP · Frame Mount - 42
•	065741-01-000	EA	Detector - LP Gas Leak - Marshall
2	076277-01-000	EA	Cover - Regulator - Two Stage - Fr
2	076278-01-000	EA	Cover - Regulator - Two Stage - Ba
•	076301-01-000	EA	Regulator - Two Stage - US
•	076301-02-000	EA	Regulator - Two Stage - CSA
3	040421-01-703	EA	Valve - Vapor Reliel
4	040421-01-700	EA	Gauge - Liquid Level - 20% LP
5	040421-01-701	EA	Valve - Filler - LP
•	040421-01-702	EA	Cap - Plastic Fill Valve
6	040421-01-707	EA	Gauge - Float - w/Visible Dial
•	040421-01-706	EA	Dial - Visible Face - Float Guage (
•	040440-01-000	EA	Dial - Transmitter - 0 - 90 Ohm (Flo
•	045703-01-000	EA	Hose Asm LP - 3/8" J.D. x 24" - 1
•	045703-02-000	EA	Hose Asm LP - 3/8" I.D. x 24" - (
•	045703-03-000	EA	Hose Asm LP - 3'8" I.D. x 18" - L
•	045703-04-000	EA	- Hose Asm LP - 3/8" I.D. x 14" - (
•	068046-01-000	EA	Conversion Kit - LP - Onan Genera
•	Not illustrated		

ć

E-3

# 1985 ITASCA TABLE OF CONTENTS

ICN23RG ICN26RB ICP28RU T2 ICN31RT A·01 - C-12 C-13 - E-20 E-21 - H·02 H·03 - J-12

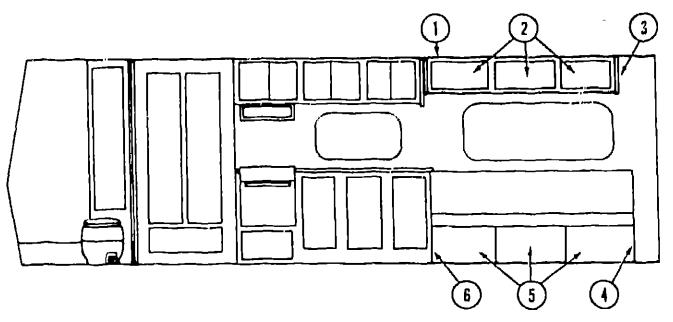
80 Pound - 13" x 44" 42 Pound - 12" x 28" Nitown Instruments Front Back

e (Tank w/o Elecítric Transmitter) Float Guage) - US - CSA - US - CSA - CSA

-

Floor Plan	C-13 - C-14
Accessories Group	C-15 - C-17
Bath Group	C-18
Chassis Group	C-19 - C-20
Curtain, Cushion & Pad Group	C-21 - D-03
Dinette Group	D-04 - D-07
Driver's Compartment Group	D-08 - D-10
Ecctrical Group	D-11 - D-13
Exterior Rody Group	D-14 - D-20
Galley Group	D-21 - D-23
Heating & Air Conditioning Group	D-24 - E-01
Interior Finish Group	E-02 - E-03
LP Group	E-04
Lounge Group	E-05
Water & Sewage Group	E-06 - E-07
Window, Vent & Exterior Door Group	E-08 - E-20

# LOUNGE GROUP



# SPRUNG COUCH

Key	Part Number	U/M	Description
i	078508-03-T09	EA	Cabinet Asm Overhead - Lounge - w/o Doors or Hardware
2	M78512-05-T09	EA	Door Asm Overhead Cabinet - w/o Hardware
3	078510-01-T03	EA	Pad - End - Lounge Overhead Cabinet - Right - Beige Vinyl
4	078821-01-T03	ΕA	End Panel - Sprung Couch - Right
5	· NOTE	ΕA	Front Panel Asm Sprung Couch - (See Curtain, Cushion & Pad Group)
6	059750-02-T03	EA	End Panel - Sprung Couch - Left
•	057468-02-000	EA	Base Asm Sprung Couch - Right
4	057468-03-000	EA	Base Asm, - Syrung Couch - Left
•	057468-04-000	ËA	Base Asm Spacers - Sprung Couch - 2 per Couch
•	057469-04-000	EA	Leg Asm Sprung Couch - 2 per Couch

Not illustrated

# WATER & SEWAGE GROUP

# PLUMBING & REPAIR PARTS

			1
Key	Part Number		Description
	033302-02-000	EA	Adapter Asm SWVC Strain - 1 1/2
	062422-01-000	EA	Adapter - Hose Ollset - Reducer - 3" x 1 1/2"
	062416-01-000	EΛ	Adaptor - Hose - 3"
	052954-01-000	EΛ	Adapter - Nose Cone - 3/8 or 1/2 - Plastic
	010224-01-000	EΛ	Adapter - Plastic - 3/8 MPT x 3/8 Barb
	031602-02-000	ΕA	Adapter - Plastic - 1 1/2 H x FPT
	010134-01-000	EΛ	Adaptor - Pinstic - 1 1/2 Malo x MPT
	004020-01-000	QT	Adhesive - ABS Cement
••	010121-01-000	EA	Bushing - Plastic - 1 1/2 S x 1 1/4 H
	010123-01-000	EA	Bushing - Plastic - 2S x 1 1/2 H
	036522-02-000	EA	Cap - 1/2 Flaro - Brass
	075730-01-000	EA	Cap - End - Sewer Hose
	062415-01-000	EA	Cap - Sewer - 3"
	052959-02-000	EA	Connector - 1/2 F x 1/2 MPT - Plastic (In Tank Filler)
4.1	052959-03-000	EA	Connector - 1/2 F x 3/8 MPT - Plastic
	011091-01-000	EA	Continuous Waste - Double Sink - 11 7/8" - US Continuous Waste Asm Double Sink - CSA
	053874-01-000	EA EA	Coupler Rubber - 3" x 3"
	050780-01-000 052960-01-000	EA	Drain Valve - 1/2 F x 1/2 F - Plastic
	010005-01-000	EA EA	Elbow - Plastic - 1/16 BD x 1 1/2
	010006-01-000	EA	Elbow - Plastic - 1/8 BD x 1 1/2 x 45° H x H
	010008-01-000	EA	Elbow - Plastic - 1/4 BD x 1 1/2 x 90° Left
	010051-01-000	EA	Elbow - ST - Plastic - 1/8 BD x 1 1/2 x 45°
	010219-01-000	EA	Elbow - 1 1/4 Barb x 1 1/4 MPT x 90°
	034250-01-000	EA	Elbow - Plastic - 1/4 BD x 1 1/2 x 90° x H x H
	035539-01-000	EA	Elbow - Plastic - 3/8 MPT x 3/8 Barb
	052957-01-000	EA	Elbow - Plastic - 1/2 F x 3/8 MPT
	052957-02-000	EA	Elbow - Plastic - 1/2 F x 1/2 MPT
	065120;01-000	EA	Elbow - Plastic - Swivel50"
	070924-01-000	EA.	Elbow - Plastic - Swivel - 1/2 MPT x 1/2 FP
	075726-01-000	EA	Extension - Outlet - Sewer Hose
	010147-01-000	EA	Flange - Closet - 4" F x 3" FPT - US
	010147-02-000	EA	Flange - Closet - 4" F x 3" , PT - CSA
	077954-01-000	EA	Filter/Screen (In Water Tank)
	044928-01-000	FT	Flexible Tubing - 1 1/4 I.D. x 10'
	061607-01-000	EA	Grommet - Holding Tank Coupler - 1 1/2"
	061607-02-000	EA	Grommet - Holding Tank Coupler - 3"
	052961-01-000	• EA	Header - 1/2 F x 1/2 F x 1/2 F x 1/2 F
••	040324-01-000	'EA	Kit - Holding Tank Fittings - Blank Tank
	040324-02-000	EA	Kit - Water Tank Fittings - Blank Tank
	052953-01-000	ÉA	Nut - Faucet - 1/2 Tube x 1/2 FPT
	052952-01-000	EA EA	Nut - 1/2 F - Plastic P-Trap - 1 1/4" - Plastic - ÚS
••		EA	
	053335-01-000	EA	•
	075666-01-000	EA	
	045729-01-000	EA	
	045729-02-000	EA	
•		ĒA	•
	042989-04-000	EA	•
	042989-02-000	EA	
	042989-03-000	EA	
	010071-01-000	EA	•
	010072-01-000	EA	
•	010079-01-000	EA	
	046172-01-000	ΕA	Tee - Plastic - 3/8 B x 3/8 B x 3/8 MPT
	052955-01-000	EA	Tee - Plastic - 1/2 F x 1/2 F x 1/2 MPT
	052956-01-000	EA	Tee - Plastic - 1/2 F x 1/2 MPT x 1/2 F
	039800-01-000		
	074462-02-000		
•	<ul> <li>The illustrated p</li> </ul>	parts br	eakdown for this item is provided on the Common Items Fich

# 1985 ITASCA TABLE OF CONTENTS

A-01 - C-12 ICN23RG C-13 - E-20 ICN26AB E-21 - H-02 ICP28RU T2 ICN31RT H-03 - J-12

# 1985 ICN26RB INDEX

*	
Floor Plan	C-13 - C-14
Accessories Group	C-15 - C-17
Bath Group	C-1B
Chassis Group	C-19 - C-20
Curtain, Cushion & Pad Group	C-21 - D-03
Dinette Group	D-04 - D <u>-</u> 07
Driver's Compartment Group	D-08 - D-10
Electrical Group	D-11 - D-13
Exterior Body Group	D-14 - D-20
Galley Group	D-21 - D-23
Heating & Alr Conditioning Group	D-24 - E-01
Interior Finish Group	E-02 - E-03
LP Group	E-04
Lounge Group	E-05
Water & Sewage Group	E-06 - E-07
Window, Vent & Exterior Door Group	E-08 - E-20

ns Fiche.

# WATER & SEWAGE GROUP (CONTINUED)

•

-

-

1

# HOLDING TANKS & WATER HEATERS

	. `			Key	Part Number	U
Key	Parl Number	U/M	Description	•••••	079578-01-T09	F
	M01275-55-000	EA	Tank Asm Water - 40 Crallon - w/Fittings		078966-01-T09	Ī
	078252-01-000	EA	Tank Asm Water - 40 Gallon - w/o Fittings		079578-02-109	ī
	075589-01-000	EA	Tank Asm Holding - 33 Gallon - w/o Fitlings - Waste Water		079436-03-109	
	075298-01-000	EA	Tank Asm Holding - 37 Gallon - w/o Fillings - Sewage		078969-03-T09	, I
	051391-01-000	EA	Water Heater - w/o Motor Ald - G6A3		M79436-02-T09	
••	051393-01-000	ΕA	Water Heater - w/Motor Aid - GH6-3E		079436-01-T09	1
	The illustrated pa	rts brei	nkdown for this itom is provided on the Common Items Fiche.		M01883-01-T09	
	••••••••				052009-03-000	
					052181-01-000	
					052423-03-000	
					052423-03-000	

# WINDOW, VENT & EXTERIOR DOOR GROUP

### ACCESS DOOR

Key	Part Number	U/M	Description
•	079578-01-T09	ΕĄ	Door Ásm, - Storage - Insulated - G
	078966-01-T09	EΑ	Door Asm - Storage - Insulated (Co
	079578-02-T09	EA	Door Asm - Storage - Gray - w/Key
	079436-03-109	ΕA	Door Asm Luggago - Gray - W/Ke
	078969-03-T09	EA	Door Asm Refrigerator Access - (
	M79436-02-T09	EA	Door Asm - Spare Tire Comparime
	079436-01-T09	ΕĄ	Door Asm Access - Gray - w/Key
	M01883-01-T09	EA	Door Asm - Generator - Gray • w/1
	052009-03-000	EA	Door Asm Water Heater - Gray
	052181-01-000	EA	Baifle - Generator Door
	052423-03-000	EA	Door - Sewer Hose - Gray
	052424-03-000	EA	Jamb - Power Cord/Fuel Fill Door -
	063742-03-000	EA	Door - Power Cord - Gray
	054543-03-000	EA	Hatch - Power Cord Door - Gray
	054530-01-000	EA	Door Holder
	042441-01-000	EA	Lock Asm Key Type - Gas Fill
	047305-01-000	EA	Lock Asm Key Type w/Clip - (Lu
	052950-01-700	EA	Lock Kit - Twist Type - w/Clip - (Pe
	079366-01-000	EA	Lock Asm Key Type (Storage)
	079927-01-000	EA	Lock Asm Twist Type (Storage)
			WINDSHIELD

U/M	Description
	Glass - Windshield - Right

.

Part Number 077675-01-000 077675-02-000 EA Glass - Windshield - Left

# VENTS

Kéy	Parl Number	U/M	Description ,
	071290-02-000	EA	Cover - Refrigerator Vent - 11 5/8"
	071290-01-000	EA	Roof Base - Refrigerator Vent - 7.5
	079355-06-000	EA	Vent - Stovehood - Outside - Gray
	079537-01-000	ΈĄ	Vent Asm Roof - Powered - w/o
	075056-01-000	EA	Vent Asm Roof - Non Powered -
	078786-01-T03	EA	Screen Asm Roof Vent - Non Po
	078785-01-T03	EA	Screen Asm Roof Vent - Powere

Key

,

Gray - w/Kay Lock Couch Option) ay Lock (Gan.) Key Lock - Gray - w/Twist Lock nent - Gray - w/Koy Lock y Lock (Battery) /Twist Lock

# 1985 ITASCA TABLE OF CONTENTS

ICN23RG ICN26RB ICP28RU T2 ICN31RT

1

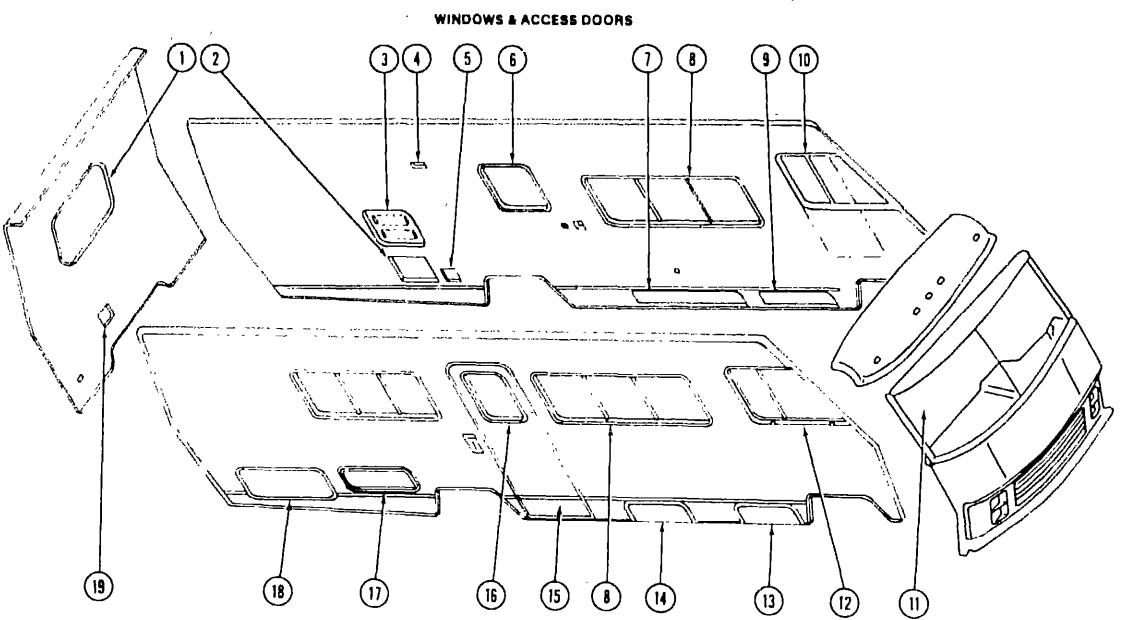
A-01 - C-12 C-13 - E-20 E-21 - H-02 H-03 - J-12

- Gray

.uggage) Power Cord)

3" x 24 3/4" - Galv, Steel .5" x 26 5" - Galv. Steel Screen - Alum. - w/o Screen - Alum. Powered - Off White red - Off White

Floor Plan	C-13 - C-14
Accessories Group	C-15 - C-17
Bath Group	C-18
Chassis Group	C-19 - C-20
Curtain, Cushion & Pad Group	C-21 - D-03
Dinette Group	D-04 - D-07
Driver's Compartment Group	D-08 - D-10
Electrical Group	D-11 - D-13
Exterior Body Group	D-14 - D-20
Galley Group	D-21 - D-23
Heating & Air Conditioning Group	D-24 - E-01
Interior Finish Group	E-02 - E-03
LP Group	E-04
Lounge Group	E-05
Water & Sewage Group	E-06 - E-07
Window, Vent & Exterior Door Group	E-08 - E-20



### • Key Part Number U/M Description

4

5

6

7

- 079415-01-T03 EA Window Asm. - Rear Escape - 23" x 29"
- 2 052009-03-000 EΑ Door Asm. - Water Heater
- Door Asm. Refrigerator Access w/Twist Lock Vent Stovehood Outside 3 078969-03-T03 EA
  - 079355-01-000 EA
    - NOTE
  - EA Door Asm. Power Cord (See Access Door) EA Window Asm. w/Charcoal Screen Left Single Slider 048631-34-000
  - M79435-03-T09 EA Door Asm. - Luggage
- 075738-02-000 EA Window Asm. - w/Charcoal Screen 8 9
  - EA Door Asm. Spare Tire Compartment M79436-02-T09
- 10 079429-02-T03 EA Window Asm. - Left Front Slant Slider - 23" x 39"

Key	Pari Number	U/M
11	077675-01-000	EA
•	077675-02-000	EA
12	079429-01-T03	EA
13	079436-01-T09	EA
14	079436-03-T09	EA
15	M01870-04-T09	EA
16	079733-04-T03	EA
17	078966-01-T09	ΕA
18	M01883-01-T09	EA
18	079578-02-T09	EA
•	Not illustrated	

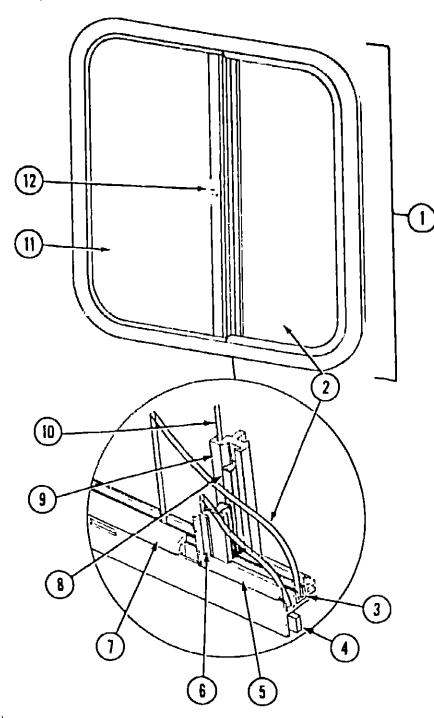
			-	
A	Des	crip	tion	

- Glass Windshield Right EA
- Glass Windshield Left EA
- Window Asm. Right Front Slant Slider 23" x 39" EA
- EA
- Door Asm. Access 25.3" x 9" w/Key Lock Door Asm. Access 25.3" x 9" w/Twist Lock EA
- Door Asm. Radius Entry w/Screen Door EA
- Window Asm. Picture 17" x 25" EA
- EA Door Asm. Insulated Storage
- EA Door Asm. Generator w/o Baille
- EA Door Asm. Luggage Beige

# 1985 ITASCA **TABLE OF CONTENTS**

ICN23RG	A-01 - C-12
ICN26RB	C-13 - E-20
ICP28RU T2	E-21 - H-02
ICN31RT	H-03 - J-12

Floor Plan	C-13 - C-14
Accessories Group	C-15 - C-17
Bath Group	C-18
Chassis Group	C-19 - C-20
Curtain, Cushion & Pad Group	C-21 - D-03
Dinette Group	D-04 - D-07
Driver's Compartment Group	D-08 - D-10
Electrical Group	D-11 - D-13
Exterior Body Group	D-14 - D-20
Galley Group	D-21 - D-23
Heating & Air Conditioning Group	D-24 - E-01
Interior Finish Group	E-02 - E-03
LP Group	E-04
Lounge Group	E-05
Water & Sewage Group	E-06 - E-07
Window, Vent & Exterior Door Group	E-08 - E-20



	`		
Key	Part Number	U/M	Description
1	048631-34-000	EA	Window Asm Left Single Slider - 20" x 25" - Black (w/o inside frame)
•	042147-12-000	EA	Inside Frame - Beige (not included in assembly)
2	047820-01-000	EA	Glass - Sliding - 1/8" x 13/68" x 19"
3	002324-02-000	FT	Channel - Weatherstrip - Glass Run - 1/8" Glass
4	069640-06-000	FT	Ribbon Sealer - 5/16" Bead x 15'
5	002309-02-000	FT	Spline - Glass - 1/8" - Black
6	M69886-03-011	EA	Seal Holder w/Fin Seal - 18.19" - Black
7	057374-02-000	FT	Extr. Vinyl - Window Seal - Black
8	041928-02-000	.FT	Seal - Window Channel
9	041894-12-000	EA	Inside Mullion - Slider Window - Black
10	073740-01-000	FT	Seal - Fin - Pile460"
11	002241-02-000	EA	Glass - Stationary 1/8" x 12.3" x 19"
12	047369-01-700	EA	Latch Kit - Window - Plastic w/Fastener
•	023713-02-000	EA	Weephole Cover - Black Plastic

- Weephole Cover Black Plastic 002293-02-000 SF Screen - Window - 26" - Charcoal
- 002298-02-000 FT Spline - .130" Dia. - Charcoal (Screen)
- Not illustrated

Key	Parl Number
1	079415-01-T03
2	002174-01-000
3	002285-01-000
4	020395-01-000
5	053767-02-000
6	002282-01-000
•	020749-05-000
•	006199-01-000
•	Not illustrated

# U/M Description

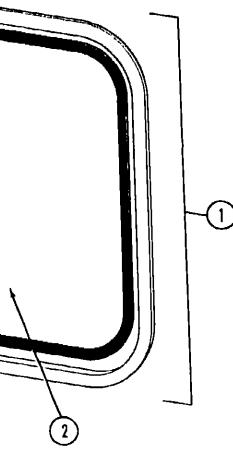
5

3

- Glass 1/8" x 19.6" x 25.92" EA
- FT Filler - Weatherstrip - Black
- Pull Ring Escape Window EA FT
- Tape 3/16" Bead x 25' Gray Weatherstrip .125" Window FT
- EA Label Exit Escape Window

E-11

# WINDOW, VENT & EXTERIOR DOOR GROUP (CONTINUED)



# 1985 ITASCA TABLE OF CONTENTS

ICN23RG ICN26RB ICP28RU T2 ICN31RT

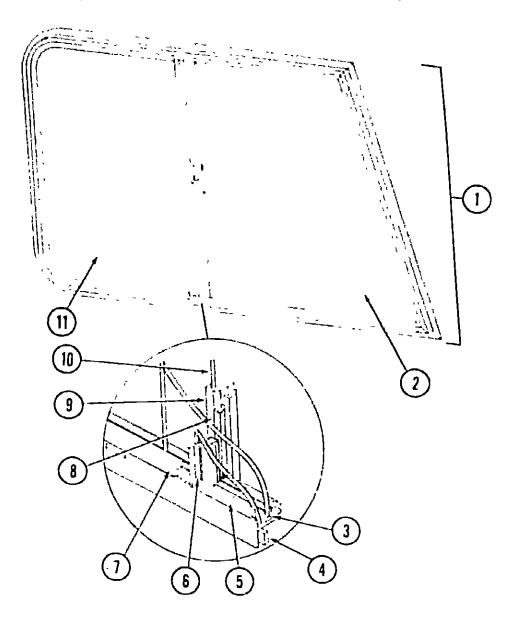
A-01 - C-12 C-13 - E-20 E-21 - H-02 H-03 - J-12

# 1985 ICN26RB INDEX

Floor Plan	C-13 - C-14
Accessories Group	C-15 - C-17
Bath Groùp	C-18
Chassis Group	C-19 - C-20
Curtain, Cushion & Pad Group	C-21 - D-03
Dinetle Group	D-04 - D-07
Driver's Compartment Group	D-08 - D-10
Electrical Group	D-11 - D-13
Exterior Body Group	D-14 - D-20
Galley Group	D-21 - D-23
Heating & Air ConditionIng Group	D-24 - E-01
Interior Finish Group	E-02 - E-03
LP Group	E-04
Lounge Group	E-05
Water & Sewage Group	E-06 - E-07
Window, Vent & Exterior Door Group	E-08 - E-20
Lounge Group Water & Sewage Group	E-05 E-06 - E-07

EA \_ Window Asm. - Rear Escape - 23" x 29" - Black (w/o inside frame)

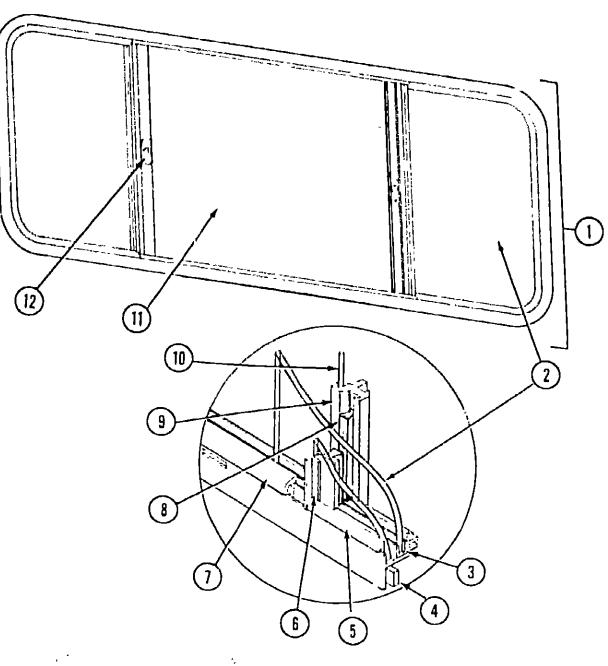
EA Inside Frame - Escape Window - Beige (not included in assembly)



	, , <sup>1</sup> , <sup>1</sup>		· · · ,
Key	Pert Number	U/M	Description
1	079429-01-T03	EA	Window Asm Front Slant Slider - Passenger (w/o inside frame)
1	079429-02-T03	ĒΑ	Window Asm Front Slant Slider - Driver (w/o inside frame)
•	079573-01-T03	EA	Inside Frame - Slant Slider - Passenger (not included in assembly)
-	079573-02-T03	EA	Inside Frame - Slant Slider - Driver (not included in assembly)
2	057656-03-000	EA	Glass19" x 28.11" x 27" - Stationary (Passenger)
2	057676-05-000	EA	Glass19" x 28.11" x 27" - Stationary (Driver)
3	002324-02-000	FT	Channel - Weatherstrip - 3/16" Glass
4	069640-01-000	FT	Ribbon Sealer - 1/4" Bead x 20'
5	050216-02-000	FT	Window Seal19" - Glass
6	002389-03-203	EA	Seal Holder w/Fin Seal - 27.12" - Black
7	041928-02-000	FT	Window Seal - Channel - 3/16" Glass
8	073740-01-000	FT	Seal - Fin - Pile460"
9	078562-07-000	EA	Mullion - Slider Window - Black
10	002298-02-000	FT	Spline - 130" Dia Charcoal (Screen)
11	057657-03-000	EA	Glass19" x 28.11" x 14.83" - Sliding
•	079204-01-000	EA	Bracket - Mullion - Black
•	079574-01-T03	EA	Slider Screen Asm Passenger
•	079574-02-T03	EA	Slider Screen Asm Driver
•	002292-02-000	SF	Screen - Window - 20" - Charcoal

# 016310-03-000 Not illustrated EA Handle - Slider Screen - Black

# WINDOW, VENT & EXTERIOR DOOR GROUP (CONTINUED)



	2	
Key	Part Number	U/M
Ĩ	075738-02-000	EA
•	067609-06-000	EA
2	047822-04-000	EA
3	002324-02-000	FT
4	069640-06-000	FT
5	002309-02-000	FT
6	M69886-03-003	ËA
7	057374-02-000	FT
8	073740-01-000	FT
9	069896-02-000	ËA
10	002298-02-000	FT
11	002188-05-000	EA
12	047369-01-700	EA
•	023713-02-000	EA
•	002293-02-000	SF
•	Not illustrated	

# Description

Resetticuati "
Window Asm Double Slider - 25
Inside Frame - Beige (not include
Glass - Sliding - 1/8" x 24" x 21.0
Channel - Weatherstrip - Glass R
Ribbon Sealer - 5/16" Bead x 15'
Spline - Glass - 1/8" - Black
Seal Holder w/Fin Seal - 23.19" -
Extr. Vinyl - Window Seal - Black
Seal - Fin - Pile460"
Inside Mullion - Slider Window -
Spline130" Dia Charcoal (Sc
Glass - Stationary - 1/8" x 24" x 2
Latch Kit - Window - Plastle w/Fa
Weephole Cover - Black Plastic
Carpon Window Off Charpon

Screen - Window - 26" - Charcoal

25" x 65" - Black (w/o inside frame) led in assembly) 03" - Gray Run - 1/8" Glass

Black

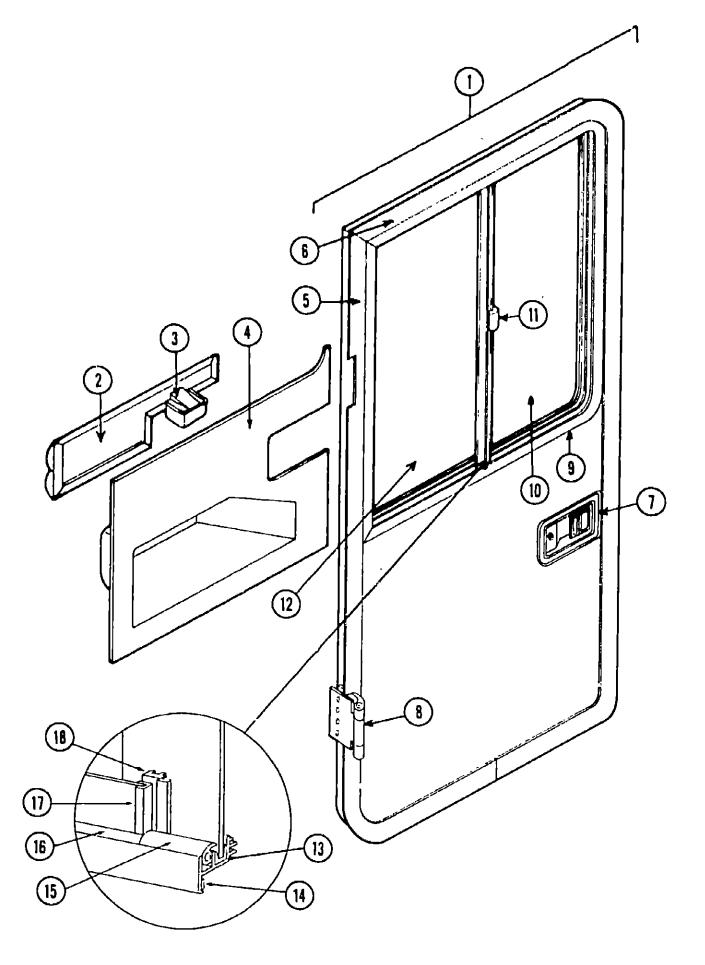
Black Screen) 25.5" astener

# 1985 ITASCA TABLE OF CONTENTS

ICN23RG
ICN26RB
ICP2BRU T2
ICN31RT

A-01 - C-12 C-13 - E-20 E-21 - H-02 H-03 - J-12

	1
Floor Plan	C-13 - C-14
Accessories Group	C-15 - C-17
Bath Group	C-18
Chassis Group	C-19 - C-20
Curtain, Cushion & Pad Group	C-21 - D-03
Dinette Group	D-04 - D-07
Driver's Compartment Group	D-08 - D-10
Electrical Group	D-11 - D-13
Exterior Body Group	D-14 - D-20
Galley Group	D-21 - D-23
Heating & Air Conditioning Group	D-24 - E-01
Interior Finish Group	E-02 - E-03
LP Group	E-04
Lounge Group	E-05
Water & Sewage Group	E-06 - E-07
Window, Vent & Exterior Door Group	E-08 • E-20



	•		DHIVEN & PASSENGER CAR DOI
Key 1 1 2 2 · 3 4 4 5 6 6 6 7 7 · · · · · · · · · · · · 8 8 · · · ·	047369-01-700 002188-06-000 002324-01-000 069640-06-000 057374-02-000 002309-02-000 002389-03-203 002288-01-000 078562-07-000 002292-02-000 002298-02-000	E A A A A A A A A A A A A A A A A A A A	Inside Plate - Door Lock - w/Inside Latch Claw - Entry Door Lock Deadbolt - Entrance Door Lock Strike Bolt - Entrance Door (Jamb M Plate - Striker - 8 1/4" x 1" - Black Jamb - Driver Door - Front - Gray Jamb - Driver Door - Rear - Gray Jamb - Passenger Door - Front - Gr Jamb - Passenger Door - Rear - Gray Jamb - Passenger Door - Rear - Gray Jill Plate Hinge Asm Driver Door - Gray Hinge Asm Driver Door - Gray Hinge Asm Passenger Door - Gray Strap - Driver's Door Check Strap - Driver Door - Seat Be Retainer - Driver Door Check Strap Assist Handle - Beige Steel Tube (2 Bulb Seal - 145" Window Asm Driver Door - Black Window Asm Passenger Door - B Inside Frame - w/Slider Screen - De Inside Frame - w/Slider Screen - De Glass19" x 28.11" x 12.25" Latch - Window - Plastic w/Fastene Glass19" x 28.11" x 12" - Slation Channel - Weatherstrip - Glass Rur Tape - 5/16" Bead x 20' Seal - Window Channel - Black Spline - Glass - Black Outside Mullion - 27.12" - Black Weatherstrip - Glass Seal Inside Mullion - Slider Window - Bl Screen - Window - 20" - Charcoal Spline - Charcoal - Screen130"
	002003-03-203	EA	
	078562-07-000	EA	Inside Mullion - Silder Window - Bl
•	002298-02-000	FT	Spline - Charcoal - Screen130"
		EA FT	
-	073740-01-000	FT	Seal - Fin - Pile - 460"
•	063977-03-000 Not illustrated	ΕA	Step Asm Upper - Door

# DRIVER & PASSENGER CAB DOORS

1

/I - Drivers Door /I - Passenger

- Light Oak Plastic ner - Light Oak Plastic Drivers Door Passenger Door Drivers Door Passenger Door Passenger Door rivers xterior - Passenger

On/Olf

Inside Handle

(Jamb Mount) Black

ont - Gray ear - Gray

Gray or - Gray

Seat Belt Webbing ck Strap Tube (2 required per door)

r - Black (w/o inside frame) Door. - Black (w/o inside frame) reen - Driver Door - Beige reen - Passenger Door - Beige

Fastener Slationary lass Run - ,19" Glass

fow - Black arcoal - .130" Dia.

ICN23RG ICN26RB ICP28RU 1'2 ICN31RT

A-01 - C-12 C-13 - E 20 E-21 - H-02 H-03 - J-12

# **1985 ICN26RB INDEX**

1985 ITASCA

TABLE OF CONTENTS

Floor Plan	C-13 - C-14
Accessorles Group	C-15 - C-17
Bath Group	C-18
Chassis Group	C-19 - C-20
Curtain, Cushion & Pad Group	C-21 - D-03
Dinette Group	D-04 - D-07
Driver's Compartment Group	D-08 - D-10
Electrical Group	D-11 - D-13
Exterior Body Group	D-14 - D-20
Galley Group	D-21 - D-23
Heating & Air Conditioning Group	D-24 - E-01
Interior Finish Group	E-02 - E-03
LP Group	E-04
Lounge Group	E-05
Water & Sewage Group	E-06 - E-07
Window, Vent & Exterior Door Group	E-08 - E-20

•

Key 1

2 З

6

7 8 9

14

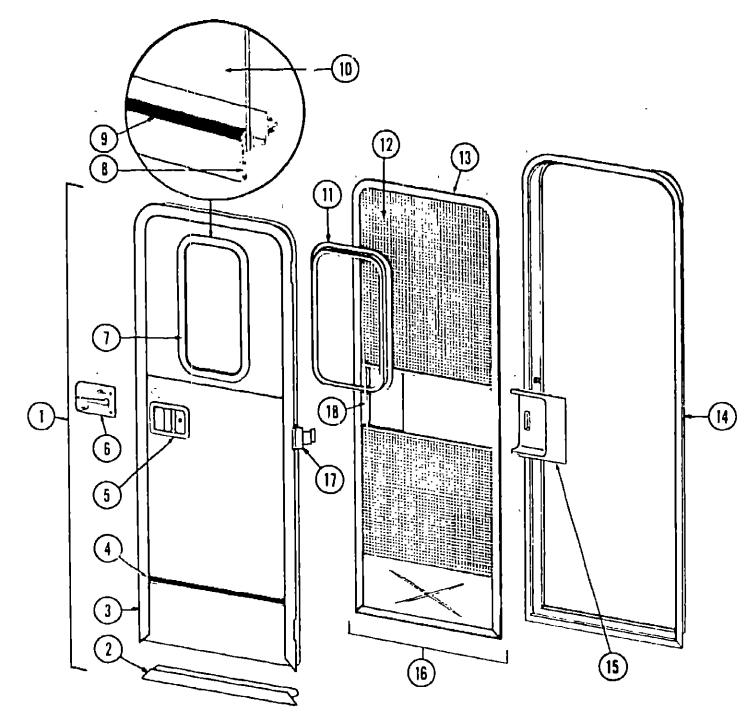
15 16 17

18

.

Not illustrated

,



۰. ۲. ۲. ۲. ۲. ۲. ۲. ۲. ۲. ۲. ۲. ۲. ۲. ۲.		•
Parl Number	U/M	Description.
M01870-04-TU9	EA	Door Asm Radius Entry w/Screen
077998-03-000	EA	Frame - Entry Door (Bottom Portion
076863-03-000	EA	Franio - Entry Door (Except Bottom
059576-09-000	EA	Feature Strip w/o Insert - Extr 14"
001030-02-004	EA	Insert - Feature Strip - 17' - Stucco
009731-01-000	EA	End Cap - Feature Strip
045017-05-000	EA	Paddle Asm Door Lock - Exterior
045017-05-700	EĄ	Lock Cylinder w/Keys - Lynor
039539-01-000	ΕĄ	Striker Bolt - Entry Doors
039540-01-000	EA	Latch Claw - Entry Door
039738-01-000	EA	Dead Bolt - Entry Door
039979-01-000	EA	Plate - Inside Lock - Includes Inside
052186-01-000	ΕĄ	Lock Asm Complete - Lynor
079733 <u>-</u> 04-T03	EA	Window Asm Picture - 17" x 25" -
069640-06-000	FT	Ribbon Sealer - 5/16" Bead x 15'
002309-02-000	FT	Spline - Glass - 1/8" Black
002181-06-000	ΕA	Glass - Picture Window - 1/8" x 16.
067609-03-000	EA	Inside Frame - Beige (not Included
002293-02-000	SF	Screen - Wilfdow - 26" - Charcoal
056795-01-000	FT	Seal Tape - 1/8" x 3/8" - Press On
078591-02-000	ΕA	Jamb Asm Entrance Door
051049-01-000	EA	Jamb - Entrance Door - Bottom
079086-01-000	EA	Slider - Screen Door - Light Oak Pla
079012-01-T03	EA	Door Asm Screen
079361-02-000	EA	Hinge - Entrance Door (3 used per
079087-01-000	EA	Cap - Screen Door - Light Oak Plas
009016-01-000	EA	Catch - Elbow - Spring Loaded - Sc
039863-01-000	EA	Catch Asm Single Roller w/Strike
076231-01-000	EA	Spacer - Latch - Screen Door
077437-01-000	EA	Strike - Roller Catch
044582-06-000	EA	Drlp Cap - Gray
079278-01-000	EA	Seal - Mucket - Entrance Door
073090-01-000	FT	Seal - Entrance Door
075739-02-000	EA	Stillener - Entrance Door - Beige
075673-01-000	FT	Seal - Pile - Adhesive Back
075671-01-000	FT	Seal - Sponge - Lazy "T" Shaped
002294-01-000	FT	Spline - Black135 x .138 (Screen
063638-02-000	EA	Strike - Screen Door
063729-04-000	EA	Rivnut - 10-32 UNF010080
075639-01-000	EA	Garnish - Radius - Entrance Door
078448-01-000	EA	Deadbolt - Press Kit - 5"
أمصله منازية فصنح		

# ENTRANCE & SCREEN DOOR

reen Door orlion Only) 11om Porlion) · 14" cco - Off White

nor

1985 ITASCA **TABLE OF CONTENTS** 

ICN23RG ICN26RB ICP28RU T2 ICN31RT

.

A-01 - C-12 C-13 - E-20 E-21 - H-02 H-03 - J-12

nside Handle

25" - Black (w/o inside frame)

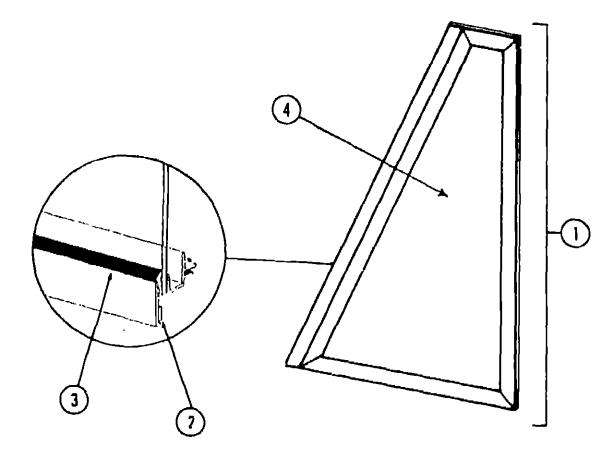
( 16.25" x 24" - Gray ded in assembly) bal On

k Plastic

l per door) c Plastic d - Screen Door Strike - Screen Door

reen Door)

Floor Plan	C-13 - C-14
Accessories Group	C-15 - C-17
Bath Group	C-18
Chassis Group	C-19 - C-20
Curtain, Cushion & Pad Group	C-21 - D-03
Dinette Group	D-04 - D-07
Driver's Compartment Group	D-08 - D-10
Electrical Group	D-11 - D-13
Exterior Body Group	D-14 - D-20
Galley Group	D-21 - D-23
Heating & Air Conditioning Group	D-24 - E-01
Interior Finish Group	E-02 - E-03
LP Group	E-04
Lounge Group	E-05
Water & Sewage Group	E-06 - E-07
Window, Vent & Exterior Door Group	E-08 - E-20



	<b>L</b> 1		·
	Part Number	U/M	Description
	079421-01-T03	EA	
	079421-02-T03	EA	Window Asm, - Front Slant - Drivers (w/o inside frame)
	079215-01-000	E٨	Inside Frame - Front Slant - Passenger - Beige (not Included in assembly)
	079215-02-000	EA	Inside Frame - Front Slant - Drivers - Beige (not included in assembly)
!	069640-01-000	FT	Tape - 1/4" Bead x 20'
	002309-02-000	FT	Spline - Glass - 1/8" - Black
	DE7666 04 000	<b>T</b> A	

- I-000 EA Glass .19" x 28.11" x 13.98"
- 4 057656-04-000 Not illustrated

Key 1

1

2 3 4

# 1985 ITASCA TABLE OF CONTENTS

-

.

.

ICN23RG	A-01 - C-12
ICN26RB	C-13 - E-20
ICP28RU T2	E-21 - H-02
ICN31RT	H-03 - J-12

Floor Plan	C-13 - C-14
Accessories Group	C-15 - C-17
Bath Group	C-18
Chassis Group	C-19 - C-20
Curtain, Cushion & Pad Group	C-21 - D-03
Dinette Group	D-04 - D-07
Driver's Compartment Group	D-08 - D-10
Electrical Group	D-11 - D-13
Exlerior Body Group	D-14 - D-20
Galley Group	D-21 - D-23
Heating & Air ConditionIng Group	D-24 - E-U1
Interior Finish Group	E-02 - E-03
LP Group	E-04
Lounge Group	E-05
Water & Sewage Group	E-06 - E-07
Window, Vent & Exterior Door Group	E-08 - E-20