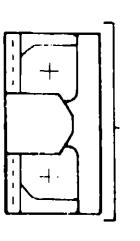
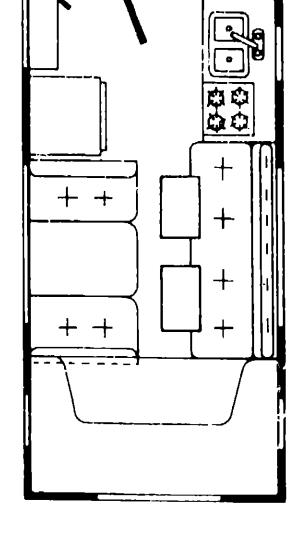
1983 WC621RB



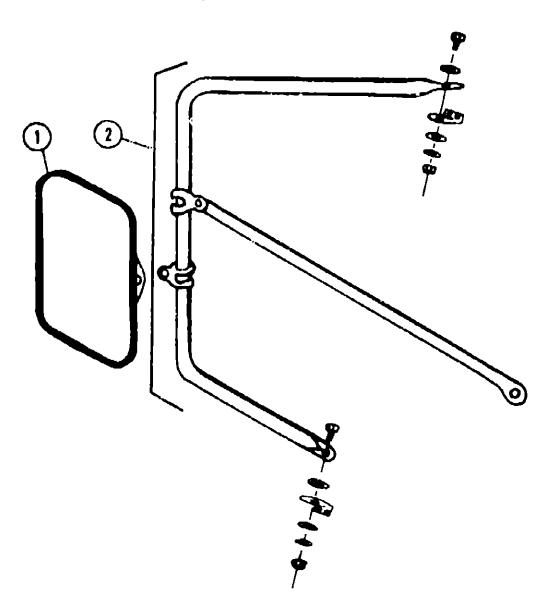


1983 WINNEBAGO TABLE OF CONTENTS

WC621RB	A-1 - B-16
WC723RH	B-17 - D-8
WC723RB	D-9 - E-24
VC823RH	F-1 - G-16
WC623RB	G-17 - I-8

Floor Plan	A-1 - A-2
Accessories Group	A-3 - A-5
Bath Group	A-6
Chassis Group	A-7
Curtain, Cushion & Pad Group	A-8 - A-13
Dinette Group	A-14
Driver's Compartment Group	A-15 - A-16
Electrical Group	A-17 - A-19
Exterior Body Group	A-20 - A-24
Galley Group	B-1
Heating & Air Conditioning Group	B-2
Interior Finish Group	B-3 - B-4
LP Group	B-5
Lounge Group	B-6
Water & Sewage Group	B-7 - B-6
Window, Vent & Exterior Door Group	B-9 - B-16

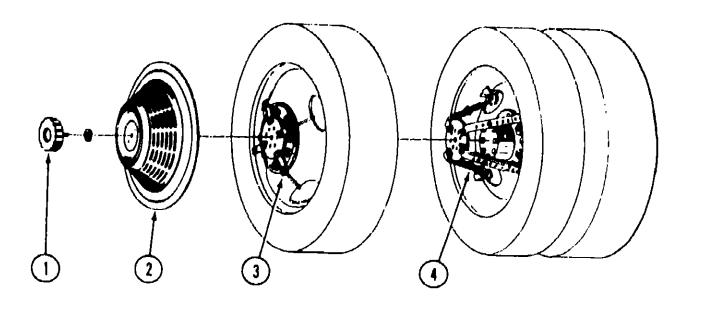
ACCESSORIES GROUP (CONTINUED)



Key	Part Number	U/M	Description
	049347-01-000	EA	Mirror Head - 7 1/2" x 10 1/2" - Stainless Steel
	062047-01-000	EA	Arm - West Coast Mirror

GENERATOR AND COMPONENTS

Key	Part Number	U/M	Description
-	054427-01-000	EΑ	Generator - 3.0 kw - Onan
	701629-02-000	EA	Package - Onan Installation
	057652-01-000	EA	Muffler - Generator - AJ



1983 WINNEBAGO TABLE OF CONTENTS

WC621RB	A-1 - B-16
WC723RH	B-17 - U-8
WC723RB	D-9 - E-24
WC823RH	F-1 - G-16
WC823RB	G-17 - I-A

WHEEL COVER AND MOUNTING HARDWARE

Key	Part Number	U/M	Description
1	064082-02-000	EA	Retaining Nut - Delmet - Wheel Cover
2	073426-01-700	EA	Wheel Cover - Bolt On - 16" or 16.5" - Delmet (1)
· 3	073426-04-700	EA	Retention Bracket Asm Wheel Cover Support - Heavy Duty - Front (1)
4	073426-01-701	ĒΑ	Retention Bracket Asm Wheel Cover Support - Heavy Duty - Front (1)
•	073426-04-000	EA	Retention Bracket Asm Wheel Cover Support - Heavy Duty - Hear (1)
••	031396-04-000	EA	Wheel Cover - 16" - Clip On.
•	Not illustrated		Timber Sover 10 - Onp On.
••		irts brea	ikdown for this item is provided on the Common Items Fiche.

RADIOS AND RELATED COMPONENTS

Key	Part Number	U/M	Description
	064785-01-000	EA	Radio - AM - Audiovox
	064787-01-000	EA	Radio - AM/FM/MPX - w/Cassette
	007004-01-000	EA	Antenna - Radio - Cab Mount
	048153-01-000	EA	Antenna - CB - Camper Style
	064791-01-000	EA	Speaker - Recessed - 5 1/4" x 10 oz.
	073431-01-000	EA	Speaker - Recessed - 5 1/4" - 3 Way
	064792-01-000	EA	Grille - Speaker - 5 1/4"
	073430-01-000	EA	Radio - AM/FM/MPX - w/Cassette - Electrically Tuned
	073432-01-000	EA	Amplifier - 4 x 15 Watts
	073433-01-000	EA	Adapter - Radio to Amplifler
	064790-01-000	EA	Speaker - 4 x 6 - Oval - 12 Watts
	073741-01-000	EA	Speaker - 4 x 6 - Oval - 20 Watts
	066037-01-P07	EA	Speaker Box - Left
	066037-02-P07	. EA	Speaker Box - Right
	074979-01-000	EA	Speaker Cover - Plastic

Floor Plan	A-1 - A-2
Accessories Group	A-3 - A-5
Bath Group	A-6
Chassis Group	A-7
Curtain, Cushion & Pad Group	A-8 - A-13
Dinette Group	A-14
Driver's Compartment Group	A-15 - A-16
Electrical Group	A-17 - A-19
Exterior Body Group	A-20 - A-24
Galley Group	B-1
Heating & Air Conditioning Group	B -2
Interior Finish Group	B-3 - B-4
LP Group	B-5
Lounge Group	B-6
Water & Sewage Group	B-7 - B-8
Window, Vent & Exterior Door Group	B-9 - B-16

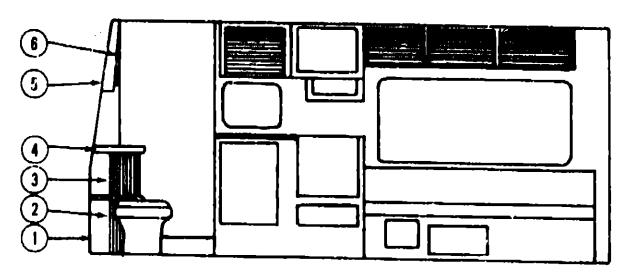
ACCESSORIES GROUP (CONTINUED)

MISCELLANEOUS ACCESSORIES

•
60"
00
•
•

⁰⁶⁴⁰⁸²⁻⁰²⁻⁰⁰⁰ EA Nut - Spare Tire Cover
The illustrated parts breakdown for this item is provided on the Common Items Fiche.

BATH GROUP



1983 WINNEBAGO TABLE OF CONTENTS

WC621RB WC723RH	A-1 - B-16 B-17 - D-8
WC723RB	D-9 - E-24
WC823RH	F-1 - G-16
WC823RB	G-17 - I-8

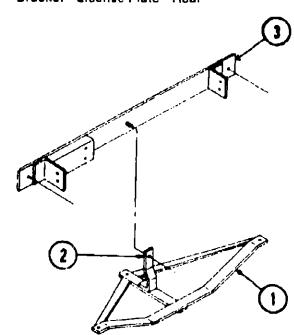
BATH CABINETRY AND HARDWARE

(ey	Part Number	U/M	Description
1	M73615-01-P07	EA	Cabinet Asm Vanity - w/o Countertop & Doors
2	063224-22-P07	EA	Door Asm Rolled - 13.1" x 30" Lower
3	063224-21-P07	· EA	Door Asm Rolled - 12.8" x 30" Upper
4	067401-01-P07	EA	Countertop Asm Vanity Cabinet - Polomino
5	MG7100-02-PO7	EA	Cabinet Asm Medicine
6	M71646-01-P07	EA	Door Asm w/Mirror - w/o Hardware
•	072232-03-P07		Pad Asm End Panel - Medicine Cabinet
•	M68593-03-P07		Door Asm Bath - 23.5" x 74"
•	060852-49-P07		Door Asm Vanity Cabinet - 19.8" x 15.1" - w/o Hardware
•	069852-67-P07	EA	Door Asm Wardrobe Cabinet - 43.1" x 16.5" - w/o Hardware
•	069859-07-P07	EA	Door Asm Wardrobe Cabinet - 15" x 56.2" w/Mirror - w/o Hardware
•	058713-01-000	EA	Sink - Cval - Ivory Plastic
•	033580-01-000	, EA	Towel Ring
•	009133-01-000	EA	Towel Bar - 12" Plastic
•	023449-01-000		Support - Towel Rack - Chrome
•	M59913-10-P07	EA	
•	058331-02-000	EA	Mirror - Medicine Cabinet Door - 12" x 36"
•	058331-03-000	EΑ	Mirror - Wardrobe Door
•	057898-01-000		Hidden Latch
•	058335-02-000	EA	Bath Door Latch
•	009134-01-000		Holder - Tissue & Towel Bar
•	011056-02-000	EA	Faucet - Lavatory - CSA
••	011056-01-000	EA	Faucet - Lavatory - US
•	011083-01-000	EA	Plug w/Chain - 1 1/4"
•	011048-02-000	EΑ	Shower Head - w/60" Hose
••	011070-01-000		Tailpiece - 1 1/4" x 6" - Brass
•	066435-01-000	EΑ	Shower Pan
••			Faucet - Shower USA
••			Toilet - Thetford Aqua Magric - Ivory
•		_	
••	The illustrated pa	irts brea	kdown for this item is provided on the Common Items Ficho.

1983 WC621RB INDEX				
Floor Plan	A-1 - A-2			
Accessories Group	A-3 - A-5			
Bath Group	A-6			
Chassis Group	A-7			
Curtain, Cushion & Pad Group	A-U - A-13			
Dinette Group	A-14			
Driver's Compartment Group	A-15 - A-16			
Electrical Group	A-17 - A-19			
Exterior Body Group	A-20 - A-24			
Galley Group	B-1			
Heating & Air Conditioning Group	B-2			
Interior Finish Group	B-3 - B-4			
LP Group	B-5			
Lounge Group	B-6			
Water & Sewage Group	B-7 - B-8			
Window, Vent & Exterior Door Group	B-9 - B-16			

CHASSIS GROUP

Key	Pari Number	U/M	Description
	059859-01-000	EA	Wheel Well - Plastic - Rear - Left or Right
	061411-01-000	EA	Tall Pipe Extention - 2" O.D. x 10"
	007125-05-000	EΑ	Clamp Asm Muffler - 2" Dia,
	064551-02-000	EΑ	Tray - Luggage Compartment
	065366-01-000	EA	Tray - Battery
	051697-02-000	EΑ	Bracket - Battery Tie Down
	049912-01-000	EA	Step Asm. Assist - Cab
	017516-01-000	EA	Mud Flap - 14" x 16" - w/Holes
	064089-01-000	EA	Splashguard - Front - Black Rubber
	045012-01-000	EA	Bumper - Front - Chrome
	064379-01-000	EA	Bumper - Rear - Chrome
	061189-01-000	EA	Bracket Asm Rear Bumper Mount - Left
	061189-02-000	EA	Bracket Asm Rear Bumper Mount - Right
	064213-01-000	EA	Box - Power Cord
	049407-01-000	EA	Tire - 8.75 x 16.5 - 8 Ply - Black Tubeless
	062400-02-000	EA	Wheel - 6.00 x 16.5 - Chevy
	047441-01-000	EA	Battery Terminal - Horizontal Lug
	007131-01-000	EA	Hanger - Tall Pipe
	064487-01-000	EA	Spare Tire Support Asm.
	040784-01-000	EA	Bladr: Asm Windshield Wiper
	059784-02-000	EA	Controller - Wiper - Intermittent
	059784-03-000	EA	Switch - Wiper - Intermittent
	024652-01-700	EA	Step Asm Pullout
	059540-01-000	EA	Bracket - License Plate - Rear



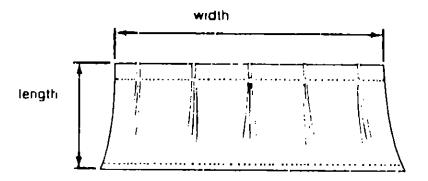
Part Number	U/M	Description
064833-01-000		Trailer Hitch Asm w/Support
064824-01-000		Support - Trailer Hitch
065237-01-000		Bracket - Bumper Mount - Rear
	064833-01-000 064824-01-000	064833-01-000 EA 064824-01-000 EA

CURTAIN, CUSHION AND PAD GROUP

NOTICE

In order to assist our Parts Sales Dept. In providing interior software items, please include the serial number and the color code number from the vehicle certification label when ordering. This label is located on the left sidewall at the end of the dash (A-Body), or on the driver's door latch plate (C-Body).

An example of a color code number is P31, which designates an overall color scheme of a particular unit. The color listed after the item description on the microfiche, indicates the overall unit color. Order the item you desire according to unit color code



NOTE:

Use this illustration when determining length and width measurements for curtains. You will note the width measurement is taken on the top of the curtain with the curtain fully extended. The length measurement is taken from top to bottom.



Part Number

029130-01-000

029155-01-000

029156-01-000

029092-01-000

029093-01-000



U/M Description

ĘΑ

EΑ

EA

EA Socket - Snap Fastener

Stud - Nickel Finish

EA Eyelet - Nickel Finish



Cap - Snap - .156" Dia. x .17" Barrel Socket - Snap Fastener





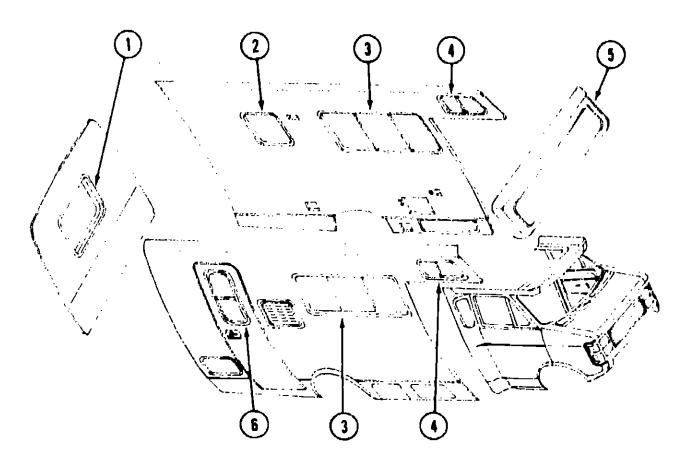
TABLE OF CONTENTS

	- · · -
WC621RB	A-1 - B-16
WC723RH	B-17 - D-6
WC723RB	D-9 - E-24
WC823RH	F-1 - G-16
WCE23RB	G-17 - 1-8

1983 WINNEBAGO

A-1 - A-2
A-3 - A-5
A-6
A-7
A-8 - A-13
A-14
A-15 - A-16
A-17 - A-19
A-20 - A-24
B-1
B-2
B-3 - B-4
B-5
3-6
B-7 - B-8
B-9 - B-16

CURTAIN, CUSHION & PAD GROUP (CONTINUED)



CURTAIN, VALANCE, SHADES & TIEBACKS

Key	Pert Nurr.ber	U/M	Description
1	073251-17-P07	EA	Curtain w/Tape Top - 28.5" x 12" - Navy (P37)
1	073251-17-P08	EA	Curtain w/Tape Top - 26.5" x 12" - Rose (P38)
1	073251-17-P09	EA	Curtain w/Tape Top - 28.5" x 12" - Rust (P39)
1	07 06 51-28-P07	EA	Valance Asm 6" x 49" Pleated - Navy (P37)
1	070651-28-P08	EA	Valance Asm 6" x 49" Pleated - Rose (P38)
1	070651-28-P09	EΛ	Valance Asm. ~ 6" x 49" Pleated - Rust (P39)
1	067780-25-000	EΑ	Blind - 39" x 29" (P07, P37)
1	067780-16-000	EA	Blind - 39" x 29" (P08, P38, P09, P39)
1	065522-09-000	EA	Shade Asm 40.25" x 38"
2	073251-16-P07	EΑ	Curtain w/Tape Top - 20" x 9" - Navy (P37)
2	073251-1 6-P08	EA	Curtain w/Tape Top - 20" x 9" - Rose (P38)
2	073251-16-P09	EA	Curtain w/Tape Top - 20" x 9" - Rust (P39)
2	070651-27-P07	EA	Valance Asm 6" x 29" Pleated - Navy (P37)
2	070651-27-P08	EA	Valance Asm 6" x 29" Pleated - Rose (P38)
2	070651-27-P09	EA	Valance Asm 6" x 29" Pleated - Rust (P39)
2	067780-30-000	EA	Blind - 23" x 23" (P07, P37)
2	067780-21-000	EA	Blind - 23" x 23" (P08, P38, P09, P39)
2	065522-02-000	EA	Shade Asm 21.25" x 38"
3	070652-08-P07	EA	Curtain w/Darts Top - 29" x 24" - Navy (P37)
3	070652-08-P08	EA	Curtain w/Darts Top - 29" x 24" - Rose (P38)
3	070652-08-P09	EA	Curtain w/Darts Top - 29" x 24" - Rust (P39)
3	073323-06-P07	EΛ	Curtain - Sheers - 29" x 66" - Champagne
3	070651-25-P07	EA	Valance Asm 6" x 80" - Pleated - Navy (P37)
3	070651-25-P08	EA	Valance Asm 6" x 80" - Pleated - Rose (P38)
3	070651-25-P09	EA	Valance Asm 6" x 80" - Pleated - Rust (P39)
3	067780-22-000	EA	Blind - 70" x 31" (P07, P37)
3	067780-13-000	EA	Blind - 70" x 31" (P06, P38, P09, P39)
3	065522-12-000	EA	Shade Asm 69.25" x 38"

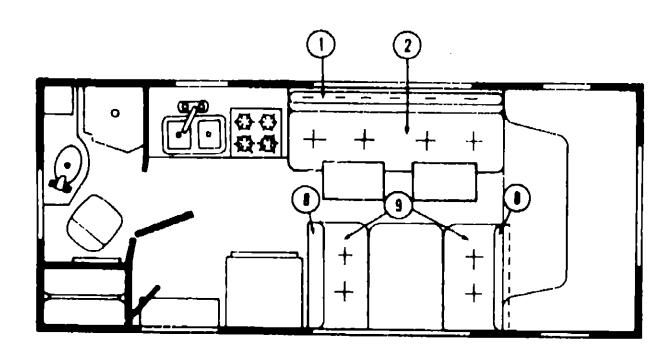
CURTAIN, CUSHION & PAD GROUP (CONTINUED)

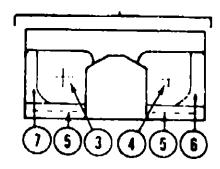
CURTAIN, VALANCE, SHADES & TIEBACKS (CONT.)

Key	Part Number	U/M	Description		
4	073304-17-P07	EA	Curtain w/Snap Top - 12" x 38" - Navy (P37)		
4	073304-17-P08	EA	Curtain w/Snap Top - 12" x 38" - Rose (P38)		
4	073304-17-P09	EA	Curtain w/Snap Top - 12" x 38" - Rust (P39)	1983 WINN	FRAGO
5		EΑ	Curtain w/Snap Top and Bottom - 18" x 44" - Navy (P37)	TABLE OF C	CNTENTO
5	073226-10-P08	EA	Curtain w/Snap Top and Bottom - 16" x 44" - Rose (P38)	, INDEE OF C	CHIENIA
5	073226-10-P09	EA	Curtain w/Snap Top and Bottom - 18" x 44" - Rust (P39)	WC621RB	A-1 - B-16
•	073295-03-P07	EA	Curtain Asm Front Wrapsround - 25" x 80"	WC723RH	B-17 - D-8
•	073304-25-P07	EA	Curtain w/Snaps Top - 60" x 86" - Privacy	WC723RB	D-9 - E-24
6	073304-15-P07	EA	Curtain w/Snap Top - 34" x 31" - Navy (P37)	WC823RH	F-1 - G-16
6	073304-15-P08	EA	Curtain w/Snap Top - 34" x 31" - Rose (P38)	WC823RB	
6	073304-15-P09	ĒΑ	Curtain w/Snap Top - 34" x 31" - Rust (P39)	**************************************	G-17 - I-8
•	073304-16-P07	EA	Curtain w/Snap Top - Bunk Privacy - 25" x 86"		
•	073260-07-P07	EA	Tie Back Asm Curtain - 2" x 16" - Bunk Privacy		
•	073260-09-P07	EA	Tie Back Asm Curtain - 2" x 18"		
•	073280-02-P07	EA	Tie Back Asm Curtain - 2" x 16" - Navy (P37)		
•	073260-02-P08	EA	Tie Back Asm Curtain - 2" x 16" - Rose (P36)		
•	073260-02-P09	EA	Tie Back Asm Curtain - 2" x 16" - Rust (P39)		
•	057534-03-000	EA	Tie Back - Clear Plastic - 7.5"		
•	Notillustrated	_			

•	Not illustrated		The Death County and the County and		
			CURTAIN HARDWARE		
Key	Part Number 053272-01-000 056116-01-000 059430-05-000 059430-07-000 056001-01-000 056002-01-000 009107-01-000 018031-48-000 009701-01-000 039175-01-000 039175-02-000 056115-02-000 048394-01-000 048395-01-000 056003-01-000 056003-02-000 056003-03-000 052327-05-008	MAAAA AAAAAAAADDDAAAA	Description Track - Curtain - Alum, - 16' - w/Holes Track - Curtain - Brown Plastic Track - Curtain - Front Wraparound (2 per unit) - 36" x 43.75" - Beige Track - Curtain - Front Wraparound - 36" x 86.2" (w/Drivers Door) - Beige Bracket - Shade - Left Bracket - Shade - Right Guide - Nylon Snap - Curtain Track - Curtain - "L" Rod - Alum, Extr 192" Carrier - "L" Rod - Curtain	1983 WC621RB INDE Floor Plan Accessories Group Bath Group Chassis Group Curtain, Cushion & Pad Group Dinette Group Driver's Compartment Group Electrical Group Exterior Body Group Galley Group Heating & Air Conditioning Group Interior Finish Group LP Group Lounge Group	A-1 - A-2 A-3 - A-5 A-6 A-7 A-8 - A-13 A-14 A-15 - A-16 A-17 - A-19 A-20 - A-24 B-1 B-2 B-3 - B-4 B-5 B-6
				Water & Sewage Group Window, Vent & Exterior Door Group	B-7 - B-8 B-9 - B-16

CURTAIN, CUSHION & PAD GROUP (CONTINUED)





SPRUNG COUCH CUSHIONS

Key	Part Number	U/M	Description
1	073630-01-P07	EA	Cushlon Asm Sprung Couch - Back - Navy (P37)
1	073630-01-P08	EA	Cushlon Asm Sprung Couch - Back - Rose (P38)
1	073630-01-P09	EA	Cushion Asm Sprung Couch - Back - Rust (P39)
	M73630-01-P07	EA	Cover - Sprung Couch Back - Navy (P37)
	M73630-01-P08	EA	Cover - Sprung Couch Back - Rose (P38)
	M73630-01-P09	EA	Cover - Sprung Couch Back - Rust (P39)
2	073631-01-P07	EA	Cushion Asm Sprung Couch - Bottom - Navy (P37)
2	073631-01-P08	EA	Cushion Asm Sprung Couch - Bottom - Rose (P38)
2	073631-01-P09	EA	Cushion Asm Sprung Couch - Bottom - Rust (P39)
	M73631-01-P07	EA	Cover - Sprung Couch Bottom - Navy (P37)
	M73631-01-P08	EA	Cover - Sprung Couch Bottom - Rose (P38)
	M73631-01-P09	EA	Cover - Sprung Couch Bottom - Rust (P39)

CURTAIN, CUSHION & PAD GROUP (CONTINUED)

CORNER LOUNGE CHAIR CUSHIONS

Key	Perl Number	U/M	Description		
3	059743-09-P37	EA	Cushion - Lounge Chair Bottom - Navy (P07)		
3	059743-09-P38	EA	Cushion - Lounge Chair Bottom - Rose (P08)		
3	059743-09-P39	EA	Cushion - Lounge Chair Bottom - Rust (P09)	1000 WINNER 4 0 0	
	059748-07-P37	EA	Cover - Lounge Chair Bottom Cushion - Navy (P07)	1983 WINNEBAGO	
	059746-07-P38	EA	Cover - Lourige Chair Bottom Cushion - Rose (P08)	TABLE OF CONTENT	18
	059746-07-P39	ĒA	Cover - Lounge Chair Bottom Cushion - Rust (P09)	WC621AB	A-1 - B-16
4	059743-08-P37	ĽΑ	Cushion - Lounge Chair Bottom Right - Navy (P07)	WC723RH	B-17 - D-8
4	059743-06-P38	EA	Cushlon - L.c. o Chair Bottom Right - Rose (P08)	'NC723RB	
r,	059743-08-P39	EA	Cushion - L. Chair Bottom Right - Rust (P09)	WCB23HH	D-9 - E-24
	059746-06-P37	EA	Cover - Louis & Chair Bottom Cushion - Right - Navy (P07)	WC823AB	F-1 - G-16
	059746-06-P38	EA	Cover - Lounge Chair Bottom Cushion - Right - Rose (P08)	**C023FID	G-17 - I-8
	059746-06-P39	EA	Cover - Lounge Chair Bottom Cushion - Right - Rust (P09)		
5	059742-08-P07	EA	Cushlon - Lounge Chair Back - Navy (P37)		
5	059742-08-P08	EA	Cushion - Lounge Chair Back - Rose (P38)		
5	059742-08-P09	ĒΑ	Cushlon - Lounge Chair Back - Rust (P39)		
	059745-06-P07	EA	Cover - Lounge Chair Back Cushion - Navy (P37)		
	059745-06-P08	EΑ	Cover - Lounge Chair Back Cushion - Rose (P38)		
	059745-06-P09	EA	Cover - Lounge Chair Back Cushion - Rust (P39)		
6	059744-16-P07	EA	Cushion - Chair Wedge - Left - Navy (P37)		
6	059744-16-P08	EΑ	Cushion - Chair Wedge - Left - Rose (P38)		
6	059744-16-P09	EA	Cushion - Chair Wedge - Left - Rust (P39)		
	059747-12-P07	EA	Cover - Chair Wedge - Leit - Navy (P37)		
	059747-12-P08	EA	Cover - Chair Wedge - Left - Rose (P38)		
	059747-12-P09	EA	Cover - Chair Wedge - Left - Rust (P39)		
7	059744-15-P07	EA	Cushlon - Chair Wedge - Right - Navy (P37)		
7	059744-15-P08	EA	Cushlon - Chair Wedge - Right - Rose (P38)		
7	059744-15-P09	EA	Cushion - Chair Wedge - Right - Rust (P39)		
	059747-11-P07	EA	Cover - Chair Wedge Cushion - Right - Navy (P37)		
	059747-11-P08	EA	Cover - Chair Wedge Cushion - Right - Hose (P38)	·	
	059747-11-P09	EA	Cover - Chair Wedge Cushion - Right - Rust (P39)		
			DINETTE CUSHIONS		
				1983 WC621RB INDE	Y
Key	Part Number	U/M	Description		-^
8	072430-03-P07	EΑ	Cushion - Dinette Back - 19.25" x 38" x 5" - Navy (P37)	Floor Plan	A-1 - A-2
8	072430-03-P08	EA	Cushion - Dinette Back - 19.25" x 38" x 5" - Rose (P38)	Accessories Group	A-3 - A-5
8	072430-03-P09	EA	Cushion - Dinette Back - 19.25" x 38" x 5" - Rust (P39)	Bath Group	A-6
	M72430-03-P07	EA	Cover - Dinette Back Cushion - 19" x 38" x 5" - Nevv (P37)	Chassis Group	A-7
	M72430-03-P08	EA	Cover - Dinette Back Cushion - 19" x 38" x 5" - Rose (Pag)	Curtain, Cushion & Pad Group	A-8 - A-13
	M72430-03-P09	EA	Cover - Dinette Back Cushion - 19" x 38" x 5" - Rust (P39)	Dinette Group	
9	072430-04-P07	EA	Cushlon - Dinetto Bottom - 17.5" x 38" x 5" - Navy (P37)	Driver's Compartment Group	A-14
9	072430-04-P08	EA	Cushion - Dinette Bottom - 17.5" x 38" x 5" - Rose (P38)	Electrical Group	A-15 - A-16
9	072430-04-P39	EA	Cushion - Dinette Bottom - 17.5" x 38" x 5" - Rust (P39)		A-17 - A-19
	M72430-04-P07	EA	Cover - Dinette Bottom Cushion - 17.5" x 38" x 5" - Navy (P37)	Exterior Body Group	A-20 - A-24
	M72430-04-P08	EA	Cover - Dinette Bottom Cushion - 17.5" x 38" x 5" - Rose (P38)	Galley Group	B-1
	M72430-04-P09	ĘΑ	Cover - Dinette Bottom Cushion - 17.5" x 38" x 5" - Rust (P39)	Heating & Air Conditioning Group	B-2
			The Man	Interior Finish Group	B-3 - B-4
			FRONT OVERHEAD BUNK MATTRESS	LP Group	B-5
	•			Lounge Group	B-6
Key	Part Number	U/M	Description	Water & Sewage Group	B-7 - B-8
	073310-02-P07	ĒΑ	Mattress - Overhead Bunk - Two Fold - 19" x 34" x 75" x 4" - Navy (P37)	Window, Vent & Exterior Door Group	B-9 - B-16
	073310-02-P08	EΑ	Mattress - Overhead Bunk - Two Fold - 19" x 34" x 75" x 4" - Rose (P38)	Times in vein a Extensi Book Group	0-3 - 0-10
	073310-02-P09	EA	Mattress - Overhead Bunk - Two Fold - 19" x 34" x 75" x 4" - Rust (P39)		
	M73310-02-P07	EA	Cover - Overhead Bunk Mattress - Two Fold - 19" x 34" x 75" x 4" -		
			Navy (P37)		

Navy (P37)
EA Cover - Overhead Bunk Mattress - Two Fold - 19" x 34" x 75" x 4" -

Rose (P38)

EA Cover - Overhead Bunk Mattress - Two Fold - 19" x 34" x 75" x 4"

M73310-02-P08

M73310-02-P09

Rust (P39)

CURTAIN, CUSHION & PAD GROUP (CONTINUED)

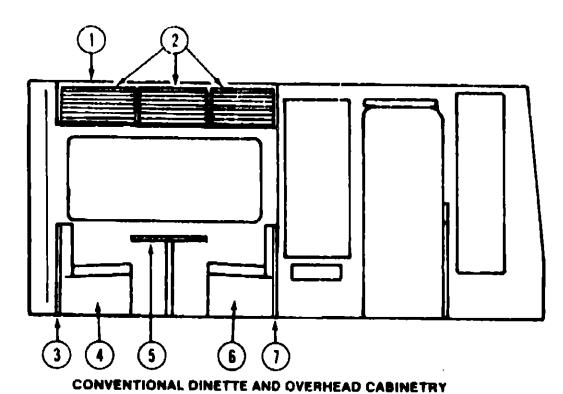
BUCKET SEATS

Key	Part Number	U/M	Description
•	073619-03-P07	EA	Seat Asm Single Bucket - Youth Bed - Left - Navy (237)
	073619-03-P06	EA	Seat Asm Single Bucket - Youth Bed - Left - Rose (P35)
	073610-03-P09	EA	Seat Asm Single Bucket - Youth Bed - Left - Rust (P39)
	073619-04-P07	EΑ	Seat Asm Single Bucket - Youth Bed - Right - Nevy (P37
	073619-04-P06	EA	Seat Asm Single Bucket - Youth Bed - Right - Rose (P36
	073619-04-P09	EA	Seat Asm Single Bucket - Youth Bed - Right - Rust (P39
	M00784-06-P07	EA	Cover - Back - Youth Bed - Navy (P37)
	M00784-06-P08	EA	Cover - Back - Youth Bed - Rose (P35)
	M00784-06-P09	EA	Cover - Back - Youth Bed - Rust (P39)
	M00784-05-P07	EA	Cover - Bottom - Youth Bed - Navy (1/37)
	M00784-05-P08	EA	Cover - Bottom - Youth Bed - Rose (P38)
	M00784-05-P09	EA	Cover - Bottom - Youth Bed - Rust (P39)
	070553-01-P07	EA	Cushlon Asm Wedge - Youth Bed - Navy (P37)
	070554-01-P08	EA	Cushion Asm Wedge - Youth Bed - Rose (P38)
	070554-01-P09	EA	Cushlon Asm Wedge - Youth Bed - Rust (P39)
	M70553-01-P07	EA	Cover - Wedge - Youth Bed - Navy (P37)
	M70553-01-P08	EA	Cover - Wedge - Youth Bed - Rose (P38)
	M70553-01-P09	ĒΑ	Cover - Wedge - Youth Bed - Rust (P39)
	071122-12-P07	EA	Armrest Asm Left - Navy (P37)
	071122-12-P08	EΑ	Armrest Asm Left - Rose (P38)
	071122-12-P09	. EA	Armrest Asm Left - Rust (P39)
	071122-11-P07	EA	Armrest Asm Right - Navy (P37)
	071122-11-P08	EA	Armrest Asm Right - Rose (P38)
	071122-11-P09	EA	Armrest Asm Right - Rust (P39)
	071123-06-P07	EA	Cover - Armrest - Navy (P37)
	071123-06-P08	EA	Cover - Armrest - Rose (P38)
	071123-06-P09	EA	Cover - Armrest - Rust (P39)

FABRICS AND TRIMS

Key	Part Number	U/M	Description
	072333-04-000	YD	Fabric - Drapery - Wraparound
	072333-02-000	YD	Fabric - Drapery - Sheers
	072334-02-000	YD	Fabric - Drapery - Accents - Rose (P08, P38)
	072334-13-000	ΥD	Fabric - Drapery - Accents - Navy (P07, P37)
	072334-14-000	YD	Fabric - Drapery - Accents - Rust (P09, P39)
	069729-02-000	YD	Fabric - Drapery - Bedspread - Navy (P07, P37)
	069729-03-000	YD	Fabric - Drapery - Bedspread - Rose (P08, P38)
	069729-04-000	YD	Fabric - Drapery - Bedspread - Rust (P09, P39)
	072334-16-000	YD	Fabric - Upholstery - Navy (P07, P37)
	072334-15-000	YD	Fabric - Upholstery - Rose (P08, P38)
	072334-17-000	YD	Fabric - Upholstery - Rust (P09, P39)
	038421-01-000	YD	Ticking - Mattress - Gold
	059859-01-N01	FT	Trim Asm Medium Almond Vinyl
	070502-01-000	ΥD	Vinyl - Medium Almond
	057093-01-N07	EΑ	Button Asm Cover #60 - Nail - Vinyl
	057550-03-P07	EA	Button Asm Nail - #36 - Short - Vinyl
	075269-01-P07	EA	Button Asin Square - #65 - w/3/4" Stud - Navy (P37)
	075269-01-P08	EΑ	Button Asm Square - #65 - w/3/4" Stud - Rose (P38)
	075269-01-P09	EA	Button Asm Square - #65 - w/3/4" Stud - Rust (P39)
	071127-03-P07	EA	Button Asm Square - #65 - Navy (P37)
	071127-03-P08	EA	Button Asm Square - #65 - Rose (P38)
	071127-03-P09	ĒA	Button Asm Square - #65 - Rust (P39)
			· · · · · · · · · · · · · · · · · · ·

DINETTE GROUP



Key	Part Number	U/M	Description
1	M56046-01-P07	EA	Cabinet Asm Overhead - Right Front
2	063224-08-P07	EA	Door Asm Dinette Overhead Cabinat - Rolled - 23.9" x 16"
3	M01151-02-P07	ĒΑ	
4,	MU1150-02-P07	EA	
5	M75195-02-P07	EA	Table Asm Dinette - w/o Hardware - Almond Butcher Block w/o Cupholders
6	M01150-01-P07	ĒΑ	Cabinet Asm Dinette Seat - Right Hand
7	M01151-01-P07	EA	Cabinet Asm Dinette Back - Right Hand
•	074549-06-P37	EA	
•	074549-06-P38	EA	
•	074549-06-P39	EA	
•	074549-07-P37	EA	
•	074549-07-P38	EA	Pad Asm Dinette Seat - Right - Rose (P08)
•	074549-07-P39	EA	Pad Asm Dinette Seat - Right - Rust (P09)
•	053200-05-000	EA	Bracket - Upper Wall Mount - 23.5" - Beige
•	053201-03-000	EA	Bracket - Table Mount - 23"
•	024275-05-000	EA	Rod - Table Lift - 6" x 23.5" - Beige
•	024281-07-000	EA	Bracket - Lower Wall Mount - 22.12"
•	024276-08-000	EA	Leg Asm Table - 28.38" - Beige
•	064050-01-000	EA	Hinge - Table Leg - Beige
•	024282-01-000	EA	
•	024283-01-000	EA	
	049493-03-000	EA	Catch - Table Leg - Mounts on Floor - Beige
•	Not illustrated		

CORNER LOUNGE CHAIRS

Key	Part Number	U/M	Description
	066235-01-L07	EA	Cabinet Asm Corner Lounge Chair - Right
	065924-01-L07	EA	Cabinet Asm Corner Lounge Chair - Left
	063224-07-N07	EA	Door Asm Rolled - 15.5" x 12.9" - Left or Right
	M71206-01-P07	EA	Table Asm Lourige - Almond
	061882-02-000	ĘΑ	Leg Asm Table - Pivot
	061879-02-000	EΑ	Leg :\sm Table - Fixed
	024275-06-000	EA	Rod - Table Lift
	024281-08-000	EA	Bracket - Table Lift - Mounts on Table
	053200-06-000	EΑ	Support - Table - 14.5" - Mounts on Wall
	061880-01~000	EΑ	Plug - Leg Cupler
	053201-04-000	EA	Hanger Bracket - 13.5" (Mounts on Table)

1983 WINNEBAGO TABLE OF CONTENTS

WC621RB	A-1 - B-16
WC723RH	B-17 - D-8
WC723RB	D-9 - E-24
WC823RH	F-1 - G-16
WC023RB	G-17 - J-8

1983 WC621RB INDEX

Floor Plan	A-1 - A-2
Accessories Group	A-3 - A-5
Bath Group	A-6
Chassis Group	A -7
Curtain, Cushion & Pad Group	A-8 - A-13
Dinette Group	A-14
Driver's Compartment Group	A-15 - A-16
Electrical Group	A-17 - A-19
Exterior Body Group	A-20 - A-24
Galley Group	B-1
Heating & Air Conditioning Group	B-2
Interior Finish Group	B-3 - B-4
LP Group	B -5
Lounge Group	8-6
Water & Sewage Group	B-7 - B-8
Window, Vent & Exterior Door Group	B-9 - B-16

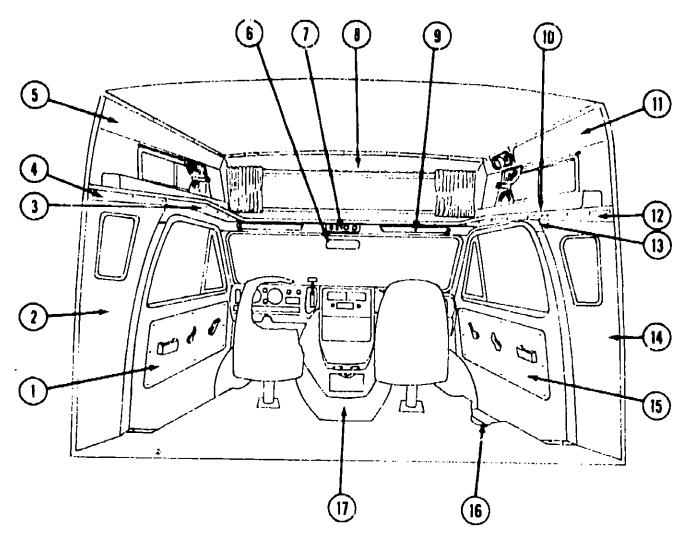
A-13

A-14

DRIVER'S COMPARTMENT GROUP

DRIVER'S COMPARTMENT GROUP (CONTINUED)

MISCELLANEOUS DRIVER'S COMPARTMENT COMPONENTS (CON'T)



Key	Part Number	U/M	Description
15	059491-01-P07	EA	Side Panel - Cab Door - Right - Navy (P37)
15	059491-01-P08	EA	Side Pariel - Cab Door - Right - Rose (P38)
15	059491-01-P09	EA	Side Panel - Cab Door - Right - Rust (P39)
•	074139-02-P07	EA	Side Panel Lower - Cab Door - Right - Navy (P37)
•	07413 9 -02-F08	EA	Side Panel Lower - Cab Door - Right - Rose (P38)
•	074139-02-P09	EA	Side Panel Lower - Cab Door - Right - Rust (P39)
•	044860-01-000	EA	Step Matt - Rubber - Black - Left Hand
16	044860-02-000	EA	Step Matt - Rubber - Black - Right Hand
17	071645-01-000	EA	Motor Cover
•	Not illustrated		

1983 WINNEBAGO TABLE OF CONTENTS

A-1 - B-16
8-17 - D-6
D-9 - E-24
F-1 - G-16
G-17 - I-6

BUCKET SEAT PEDESTAL AND SEAT BELTS

Cey	Part Number	U/M	Description
1	069585-06-000	EA	Plate - Top - Pedestal Asm Single - Bucket Seat
2	069585-03-000	EΑ	Plate - Sub - Pedestal Asm Bucket Seat
3	069585-02-000	EΑ	Plate - Base - Pedestal Asm Bucket Seat
•	069585-05-000	ĒΑ	Hardware Kit - Bolt/Acorn Nut - 4 ea Pedcsial Asm.
•	056271-02-000	EA	Beit Asm Seat - 2" x 72" - Black
•	041322-01-000	EA	Washer - Flat 15/32" I.D. x 2 3/8" O.D Seat Belt
•	007021-01-000	EA	Belt Asm Seat - 2" x 90" - Black
•	007222-01-000	EA	Belt Asm Seat - 2" x 60" - Black
•	043910-01-000	EA	Bracket Asm Seat Belt
•	058375-01-000	EA	Bracket - Seat Belt - Washer
•	069246-01-000	EA	Adjuster Asm Seat w/Lock
•	059246-02-000	EA	Adjuster Asm Seat w/c Lock
•	Not illustrated		Polosies Main Seat W/O LUCK

MISCELLANEOUS DRIVER'S COMPARTMENT COMPONENTS

Key	Part Number	U/M	Description
1	059492-01-P07	EA	Description Side Recol. Cab Recol. Lett. No. 1999
i	059492-01-P08		Side Panel - Cab Door - Left - Navy (P37)
i	059492-01-P09	EA	Side Panel - Cab Door - Left - Rose (P38)
:		EA	Side Panel - Cab Door - Left - Rust (P39)
	074139-03-P07	EA	Side Panel Lower - Cab Door - Left - Navy (P37)
	074139-03-P08	ĒΑ	Side Panel Lower - Cab Door - Left - Rose (P38)
_	074139-03-P09	EA	Side Panel Lower - Cab Door - Left - Rust (P39)
2	052818-05-000	EA	Panel Asm Wingwall Transition - Inner Left Hand
3	M53719-01-P07	EA	Pad Asm Headliner
4	056051-01-P07	EA	Pad Asm Sleeper Board - Left
5	064185-02-000	EA	Panel - Left - Light Oak
6	040714-01-000	EA	Mirror - Inside - Rear View - Glare Proof
•	067490-01-000	EA	Button - Mirror - Rear View - Support
7	049360-10-000		Console - Overhead - w/Cut-out (Dome Light & Hours:eter)
7	049360-11-000	EA	Console - Overhead - w/Cut-out (Dome Light & Voltmeter)
7	049360-12-000	EA	Console - Overhead - Light Oak (No Cut-Out)
•	056288-01-000	EA	Dome Light Asm.
8	054893-03-000	ĒA	
9	056802-04-000	EA	Cap - Upper Front - Inner - Light Oak
10	066246-01-P07	EA	Sunvisor Asm Almond - Left or Right
11	064186-02-000	EA	Sleeper Board Asm.
12			Panel - Right - Light Oak
13		EA	Pad Asm Sleeper Board - Right
	071615-02-P07	EA	Pad Asm Headliner - Right
4.4	071615-01-P07	EA	Pad Asm Headliner - Left
14	052818-06-000	EA.	Panel Asm Wingwall Transition - Inner Right Hand

rioor Plan	A-1 - A-2
Accessories Group	A-3 - A-5
Bath Group	A-6
Chassis Group	A-7
Curtain, Cushion & Pad Group	A-8 - A-13
Dinette Group	A-14
Driver's Compartment Group	A-15 - A-16
Electrical Group	A-17 - A-19
exterior Body Group	A-20 - A-24
Salley Group	B-1
leating & Air Conditioning Group	B-2
nterior Finish Group	B-0 - B-4
.P Group	B -5
ounge Group	B-6
Vater & Sewage Group	B-7 - B-8
Vindow, Vent & Exterior Door Group	B-9 - B-16

ELECTRICAL GROUP

BULBS

ELECTRICAL GROUP (CONTINUED)

EXTERIOR LIGHTS

037936- 038010- 008103- 008213- 008214- 008215- 008216- 008217- 008218- 008219- 008220- 036196-	-01-000 -01-000 -01-000 -01-000 -01-000 -01-000 -01-000 -01-000 -01-000 -01-000 -01-000	EAAAAAAAAAAAAAAA	Description Bulb - 1157 Bulb - 1157 A Bulb - 1143 Bulb - 53 Bulb - 57 Bulb - 67 Bulb - 67 Bulb - 1003 flulb - 1034 Bulb - 1073 Bulb - 1141 Bulb - 656 Eulb - 12V - 25W Bulb - 194	Key	Part Number 058030-01-000 058030-01-700 058030-01-701 058030-01-702 042405-03-000 042405-01-000 042405-04-000 042405-05-000 042405-05-000 063735-01-000		Description Tall Lamp Asm 3 Bulb - Chrome - Right Tall Lamp Asm 3 Bulb - Chrome - Left Lens - Tail Lamp - Red Lens - Tail Lamp - Back Up Lens - Tail Lamp - Amber Base - Rectangular Clearance Light Lens - Clearance Light - Red w/Reflex Lens - Clearance Light - Red w/o Reflex Lens - Clearance Light - Amber w/Reflex Lens - Clearance Light - Amber w/o Reflex Reflector - Stick On - Amber	1983 WIN TABLE OF WC621HB WC723RH WC723RB WC823RH WC823RB	INEBAGO CONTENTS A-1 - B-16 B-17 - D-8 D-9 - E-24 F-1 - G-18 G-17 - -8
700020-	-01-000	EA	Bulb - 12V - 20W - 1383				WIRE, SWITCHES AND RECEPTACLES		
			FUSES AND CIRCUIT BREAKERS	Key	Part Number 008024-01-000	FΤ	Description Wire - 18.5 Bonded - Orange/White/Yellow/Blue/Brown		

Key Part Number U/M Description 056473-01-000 EA Fuse - Slow Blow - 6 1/4 Amp 008233-01-000 EA Fuse - 12 Volt - 6 Amμ. 008235-01-000 EA Fuse - 12 Volt - 10 Amp. 008236-01-000 EA Fuse - 12 Volt - 15 Amp. 008248-01-000 EA Fuse - 12 Volt - 20 Amp. 008252-01-000 EA Fuse - 110 Volt - 30 Amp. - AGU 008208-01-000 EA Circuit Breaker - 12 Volt - 40 Amp. 008211-01-000 EA Circuit Breaker - 12 Volt - 30 Amp. w/Mount 033573-01-000 EA Circuit Breaker - 12 Volt - 20 Amp. w/Mount 071279-01-000 EA Circuit Breaker - 12 Volt - 20 Amp. w/Mount EA Circuit Breaker - 30/15 Amp. - 120 Volt

0006-10-01-000		ruse - 110 Volt - 30 Anip AGO
008252-01-000	EA	Fuse - 110 Volt - 50 Amp
008208-01-000	EΑ	Circuit Breaker - 12 Volt - 40 Amp.
008211-01-000	EA	Circuit Breaker - 12 Volt - 6 Amp.
008268-01-000	EA	Circuit Breaker - 12 Volt - 30 Amp. w/Mo
033573-01-000	EA	Circuit Breaker - 12 Volt - 20 Amp. w/Mo
071279-01-000	EA	Circuit Breaker - 30/15 Amp 120 Volt
071279-02-000	EA	Circuit Breaker - 15/15 Amp 120 Volt
071279-03-000	EA	Circuit Breaker - 15/20 Amp 120 Volt
071279-04-000	EA	Circuit Breaker - 30 Amp 120 Volt
071279-05-000	EA	Circuit Breaker - 20 Amp 120 Volt
071279-06-000	EA	Circuit Breaker - 30/15 Amp 120 Volt
071279-07-000	EA	Circuit Breaker - 20/20 Amp - 120 Volt
071280-01-000	Ea	Circuit Breaker Blank

INTERIOR LIGHTS

Key	Part Number	U/M	Description
•	056288-01-000	EA	Light - Dome - Drivers Compartment
	033508-02-000	EA	Light - Dome - Ivory - 1 Bulb - US - Progressive Dynamics, Inc.
	033508-03-000	EA	Light - Dome - Ivory - 1 Bulb - CSA - Progressive Dynamics, Inc.
	03350!-02-000	EA	Light - Dome - Ivory - 2 Bulb - US - Progressive Dynamics, Inc.
	033509-03-000	EA	Light - Dome - Ivory - 2 Bulb - CSA - Progressive Dynamics, Inc.
	061424-01-000	EA	Light - 12 V Receptacle - Aisle - IP
	024418-01-000	EΑ	Lamp Asm Map/Gauge/Aisle
	053346-01-000	EA	Light - High Intensity - Brown
	007309-01-000	EA	Light - Step Well
	072353-01-000	EA	Light - Reading - 360 Swivel - Single

(ey	Part Number	U/M	
	008024-01-000	FΤ	Wire - 18.5 Bonded - Orange/White/Yellow/Blue/Brown
	008025-01-000	FT	Wire - 18.5 Bunded - Orange/White/Yellow/Blue/Green
	008028-01-000	FT	Wire - 18.5 Bonded - Blue/Red/Yellow/Orange/White
	008030-01-000	FT	Wire - 18.5 Bonded - Red/Blue/Orange/Green
	008251-01-000	EA	Holder - Fuse - Black - Screw Type
	008277-01-000	EA	Holder - Fuse - Black - Panel Mount
	008195-01-000	EA	Switch - Push Button - 12 Voit
	006077-01-000	EA	Plaque - Compressor Switch
	008054-01-000	EA	Cord - Power - 10-3 Amp 25' - UL
	034818-05-000	EA	Holder - Receptacle - Plastic
	039342-02-000	EA	Receptacle - Single Ivory
	039342-01-000	EA	Receptacle - Duplex Brown - T Junction
	024571-03-000	EA	Cover Plate - Receptacle - Jumbo Brown Plastic
	024571-01-000	EA	Cover Plate - Receptacle - Jumbo Steel Brown
	008294-01-000	EA	Cover Plate - Brown Steel - 4" x 4"
	008289-01-000	EA	Box - Electrical - Steel - 4" x 4"
	039343-01-030	EA	Cap - End - Receptacle
	008162-01-000	EA	Switch - Double Toggle - Spade Brown
	008163-01-000	EA	Switch - Toggle Brown
	031144-01-000	EA	Switch - Center Off - DPDT - Black 30A
	054532-01-000	EA	Housing Pin Asm 6 Position
	064398-01-000	EA	Housing Asm Trailer Receptical Plug - Female
	064450-01-000	ĒΑ	Housing Asm Trailer Receptical Plug - Male
	008164-01-000	EA	Cover Plate - Switch - Brown
	024924-01-000	EA	Receptacle - Power Cord
	008058-01-000	EA	Adaptor - Power Cord
	047353-01-0 0 0	EA	Cover - Receptacle - Ground Fault
	053126-02-000	EA	Receptacle - Ground Fault - Interrupter - 125 Volt - Brow
	058707-01-000	ĘΑ	Receptacle - Single - Brown - Thomas & Eelts
	058708-01-000	EA	Receptacle - Duplex - Brown - Thomas & Belts
	058048-01-000	EA	Cover - Electrical - Rain Tight (Exterior)
	008157-01-000	EA	Receptacle - Singe (Exterior)
	061405-02-000	EA	Plate - Receptacle - Duplex - Pewter
	059784-03-000	EA	Switch - Intermittent Wiper
	059784-02-000	ĘΑ	Controller - Intermittent Wiper
	024461-01-000	EA	Switch - Battery - STMP

1983 WC621RB INDEX

A-1 - A-2

Floor Plan

Accessories Group	A-3 - A-5
Bath Group	A-6
Chassis Group	A-7
Curtain, Cushion & Pad Group	A-8 - A-13
Dinette Group	A-14
Driver's Compartment Group	A-15 - A-16
Electrical Group	A-17 - A-19
Exterior Body Group	A-20 - A-24
Galley Group	B-1
Heating & Alr Conditioning Group	B-2
Interior Fin. 'n Group	B-3 - B-4
LP Group	B -5
Lounge Group	B-6
Water & Sewage Group	B-7 - B-8
Window, Vent & Exterior Door Group	B-9 - B-16

ELECTRICAL GROUP (CONTINUED)

MISCELLANEOUS ELECTRICAL COMPONENTS

Key	Part Number 047338-01-000 047369-01-700 057899-01-000 008168-01-000 046775-01-000	U/M EA EA EA EA	Description Isolator - Dual Battery Battery - 12 Volt - 103 Amp. Deep Cycle - Dry Battery - 12 Volt - Maintenance Free Solenoid - Dual Battery - Relay Valve - Gas - Change Over
	024459-02-000	EA	Gauge - Voltmeter - w/Bracket
	024462-01-000	EA	Switch - Battery Condition
	031035-01-000	EA	Gauge - Hourmeter - Generator
	02 49 76-01-000	EA	Switch - Generator w/o Circuit Board
	024460-01-000	EΑ	Gauge - Vacuum
	024461-01-100	EA	Switch - Battery - Changeover
	048885-01-(100	EA	Plaque - Switch Mounting
	039861-01-000	EΑ	Sending Unit - Wemac
	031720-01-000	EA	Spacer - Receptacle - Brown Plastic - CSA
	0712 78- 01-000	EA	Control Center 32 Amp 120V/12V
	048812-04-000	EA	Control Panel - Basic
	048812-09-0CO	EA	Control Panel - Insert - w/LP Gauge - Digital Alarm - Refrigerator Alarm
	072351-01-000	EA	Control Panel Complete - Digital Alarm - LP Gauge - Retrigerator Alarm
	072351-03-00k)	EA	Control Panel Complete - Digital Alarm - LP Gauge
	063739-01-000	EA	Battery - 12 Volt - 90 Amp.

EXTERIOR BY AN AROUP

SEALANTS, ADHESIVES AND FASTENERS

Key	Part Number	U/M	Description
	034552-06-000	EA	Sealant - Off White Silicone
	034552-04-000	EA	Sealant - Beige Cilicone
	034552-02-000	EA	Sealant - Clear Silicone
	004349-01-000	EA	Sealant - Black Silicone
	069637-01-000	EA	Sealant - Weatherban 404 Tube - 3M
	004346-02-000	EA	Sealant - White Silicone
	009200-01-000	EA	Tape - Furnace - 1 1/2"
	004353-01-000	FT	Tape - Gasket - 1/8" x 3/4" - White
	002825-01-000	FT	Weather Stripping - Roof Vent
	002337-01-000	ĒΑ	Adhesive - 3M - 1300 Tubo
	004005-01-000	GL	Adhesive - Swifts - Green - Glue (Sidewalls)
	004020-01-000	OT	Adhesive - ABS Cement (Plastic Fillings)
	029051-01-000	EA	Adhesive - Spray Vinyi
	000G66-08-12R	ĒΑ	Screw - #8 - 18 x 3/4" SDPH - Beige
	COOG66-08-12S		Screw - #8 - 18 x 3/4" SDPH - Off White
	U00G66-08-12M	EΛ	Screw - #8 - 18 x 3/4" SDPH - Gray
	000G66-08-16A	EΑ	Screw - #8 - 18 x 1" SDPH - Beige
	000G66-08-16S	EA	Screw - #8 - 18 x 1" SDPH - Off White
	000G66-08-16M	EA	Screw - #8 - 18 x 1" SDPH - Gray
	000G64-08-16R	EA	Screw - #6 - 16 x 1" SDPH - SF/DR - Beige
	000G64-08-16S	ĒΑ	Screw - #8 - 18 x 1" SDPH - SF/DR - Off White
	000G64-08-16M	EA	Screw - #8 - 18 x 1" SDPH - SF/DR - Gray
	053766-01-000	EA	Bedding Compound - Tube Black - Schnee Moorehead
	069640-02-000	FT	Tape - 1/2" x 1/8" x 50' - Gray - 3M
	069640-01-000	FT	Tape - 1/4" Bead x 20' - Gray - 3M
	069640-03-000	FT	Tape - 3/4" x 1/8" x 50' - Gray - 3M
	069640-04-000	FT	Tape - 2" x 3/32" x 45' - Gray - 3M

MISCELLANEOUS EXTERNALLY MOUNTED PARTS

Key	Part Number	U/M	Description
••	011129-01-000		Plumbing Seal - Roof Vent - 1 1/2"
	948817-01-000	EA	Assist Handle - w/Light
	048817-01-700		Lens - Assist Handle
	010230-03-000	EA	Fill - City Water - Recessed - Belge
	058808-02-000	EA	Water Fill - Lockable - Beige
	009101-01-000	EA	Door Holder - Male
	009101-02-000		Door Holder - Female
••	The illustrated pa	rts brea	kdown for this item is provided on the Common trans Sight

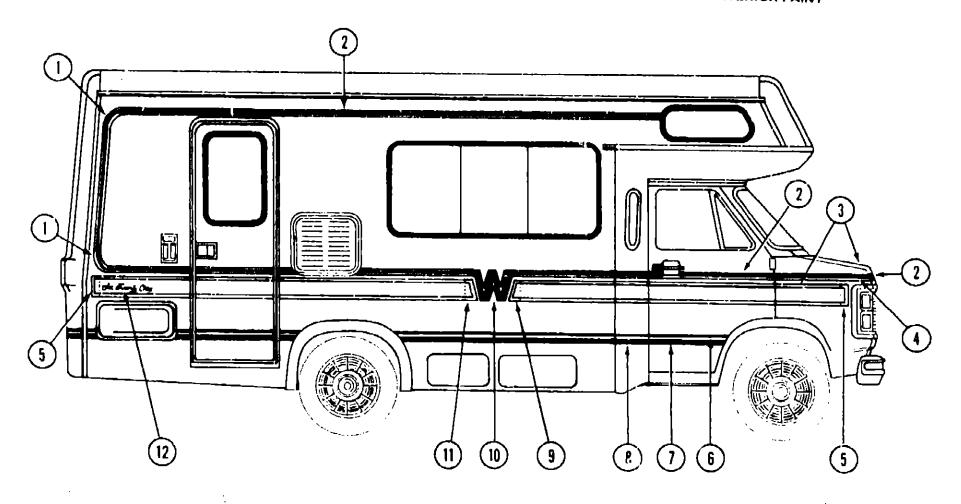
1983 WINNEBAGO TABLE OF CONTENTS

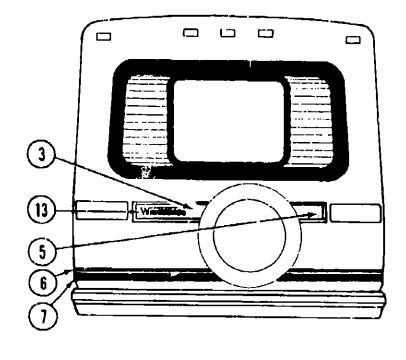
WC621RB	A-1 - B-16
WC723RH	B-17 - D-8
WC723RB	D-9 - E-24
WC823RH	F-1 - G-16
WC823RB	G-17 - I-8

loor Plan	A-1 - A-2
ccessories Group	A-3 - A-5
ath Group	A-6
hassis Group	A-7
urtain, Cushion & Pad Group	A-8 - A-13
inette Group	A-14
river's Compartment Group	A-15 - A-16
lectrical Group	A-17 - A-19
xterior Body Group	A-20 - A-24
ialley Group	B-1
leating & Air Conditioning Group	B -2
nterior Finish Group	B-3 - B-4
P Group	B -5
ounge Group	B-6
Vater & Sewage Group	B-7 - B-8
Vindow, Vent & Exterior Door Group	B-9 - B-16

EXTERIOR BODY GROUP (CONTINUED)

LABELS, DECALS AND EXTERIOR PAINT





1983 WINNEBAGO TABLE OF CONTENTS

 WC6218B
 A-1 - B-16

 WC723RH
 B-17 - D-8

 WC723RB
 D-9 - E-24

 WC823RH
 F-1 - G-16

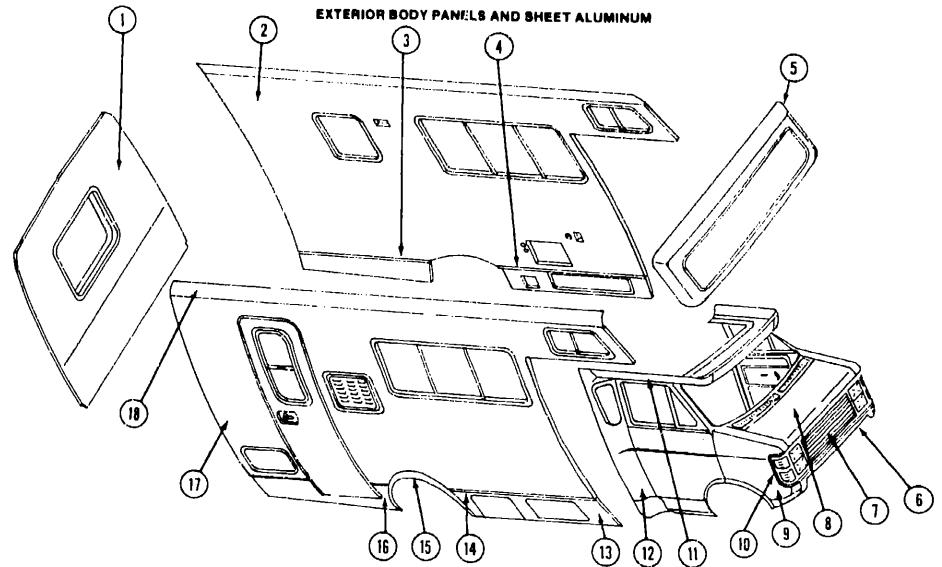
 WC823RB
 G-17 - I-8

Key	Part Number	U/M	Description
1	073718-01-000	EA	Decal - 90° - Dark Brown Metallic
2	069245-08-000	FT	Decal - 1.69" - Dark Brown Metallic
3	069245-09-000	FT	Decal - 6" - Light Blue Metallic
3	069245-10-000	FŢ	Decal - 6" - Burgundy Metallic
3	069245-11-000	FT	Decal - 6" - Orange Matallic
•	073730-01-000	· EA	Decal - 6" End - Hood - Right - Light Blue Metallic
•	073730-02-000	EA	Decal - 6" End - Hood - Left - Light Blue Metallic
•	073730-03-000.	EA	Decal - 6" End - Hood - Right - Burgundy Metallic
•	073730-04-000	ĒΑ	Decal - 6" End - Hood - Left - Burgundy Metallic
•	073730-05-000	EA	Decal - 6" End - Hood - Right - Orange Metallic
•	073730-06-000	EA	Decal - 6" End - Hood - Left - Orange Metallic
•	069745-01-000	EA	Decal - Winne
•	069745-02-000	EΑ	Decal - Bago
4	073729-01 -00 0	EA	Decal - Right Fender - Dark Brown Metallic
4	073729-02-000	EA	Decal - Left Fender - Dark Brown Metallic
5	073722-01-000	EA	Decal - 6" End - Light Blue Metallic
5	073722-02-000	ĘΑ	Decal - 6" End - Burgundy Metallic
5	073722-03-000	EA	Decal - 6" End - Orange Metallic
6	041273-59-000	FT	Decal - 1" - Light Blue Metallic
6	041273-60-000	FT	Decal - 1" - Burgundy Metallic
6	041273-61-000	FT	Decal - 1" - Oranga Metallic
7	041273-62-000	FT	Decal - 2.5" - Dark Brown Metallic
8	073731-01-000	EA	Decal - 2.5" - Right - Dark Brown Metallic
8	073731-02-000	ĘΑ	Decal - 2.5" - Left - Dark Brown Metallic
9	073719-02-000	EA	Decal - 6" Cap - Right - Light Blue Metallic
9	073719-04-000	EA	Decal - 6" Cap - Right - Burgundy Metallic
9	073719-06-000	EΑ	Decal - 6" Cap - Right - Orange Metallic
10	073725-01-000	E.A	Decal - W - Dark Brown Metallic

Key	Part Number	Ų/ M	Description
11	073719-01-000	EA	Decal - 6" Cap - Left - Light Blue Metallic
11	073719-03-000	EΑ	Decal - 6" Cap - Left - Burgundy Metallic
11	073719-05-000	ĒΑ	Decal - 6" Cap - Left - Orange Metallic
12	067794-01-000	EΑ	Decal - Six Twenty One
13	050313-21-000	EA	Decal - Winnebago
•	006031-01-000	ĒΑ	
•	C06187-01-000	EΑ	Label - Sewage
•	006188-01-000	EA	Label - Waste Water
•	006199-01-000	EA	
•	006028-01-000	ĘΑ	Label - Drain Cap - 2" x 3"
•	040944-01-000	EΑ	Label - Open - Entrance Door
•	047731-01-000	EA	Label - Emergency Exit
•	054531-01-000	EA	Label - LP Gas Only
•	061417-01-000	EA	
•	050225-01-000	EA	Label - Warning - Stove Vent - US
•	006015-01-000	EA.	Label - Patent Motor Home
•	006064-01-000	EA	Label - Seat - w/o Seat Belt
•	064378-01-000	EA	Label - Flying W w/Thermo Panel
•	006040-01-000	EΑ	Tag - Gas - Refueling Warning
•	006062-01-000	EA	Tag - Electrical - 110 V Connection
•	045681-01-000	EA	Paint - Gloss Black - Acrylic Enamel - 1 Gallon (99A Dupont)
•	045681-03-000	EΑ	Paint - Gloss Black - Acrylic Enamel - 16 oz. Aerosol (99A Dupont)
•	Not illustrated		Dupont)

	•
Floor Plan	A-1 - A-2
Accessories Group	A-3 - A-5
Bath Group	A-6
Chassis Group	A-7
Curtain, Cushion & Pad Group	A-8 - A-13
Dinette Group	A-14
Driver's Compartment Group	A-15 - A-16
Electrical Group	A-17 - A-19
Exterior Body Group	A-20 - A-24
Galley Group	B-1
Heating & Air Conditioning Group	B-1
Interior Finish Group	
LP Group	B-3 - B-4
Lounge Group	B-5
Water & Sewage Group	B-6
	B-7 - B-8
Window, Vent & Exterior Door Group	B-9 - B-16

EXTERIOR BODY GROUP (CONTINUED)



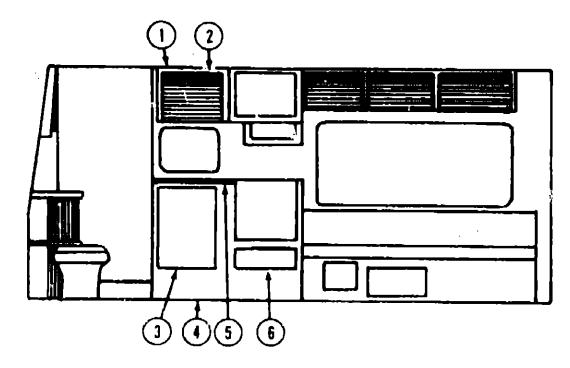
			_				/
Key	Part Number	Ų/M	Description				
1	065031-03-000	EA	Cap - Backwall - Beige - Fiberglass	Key	Part Number	U/M	Description
2	073883-01-P07	EA	Sidewall Asm Left - Navy (P37)	10	057668-01-000	EΑ	Lamp Asm Side Marker - Right
2	073883-01-P08	EA	Sidewall Asm Left - Rose (P38)	•	057 6 68-02-000	EA	Lamp Asm Side Marker - Left
2	073883-01-P09	EA	Sidewall Asm Left - Rust (P39)	•	062765-01-000	EA	Trim Front Cap
3	064346-04-000	EΑ	Valance Panel Asm Left Rear - Beige	•	[,] 75514C-01-000	ĒΑ	Insert - Black Flexible Vinyl (Front Cap)
•	073694-01-P07	EA	Roof Asm.	11	054920-02-000	EA	Panel Asm Transition - Upper
•	055633-06-000	EA	Trim - Roof Front and Rear - Beige - 12' 3"	•	054920-01-000	EA	Panel Asm Transition - Upper Left
4	0643:7-04-000	EA	Valance Panel Asm Left Front - Beige	•	05491 9- 01-000	EA	Panel Asm Transition - Upper Front
5	054894-02-000	EA	Cap - Upper Front - Outer - Beige - Fiberglass	12	ე54896-02-000	EA	Panel Asm Transition - Outer - Right
6	054898-01-000	EA	Panel - Lower Grille - Valance	•	054896-01-000	EA	Panel Asm Transition - Outer - Left
7	052847-01-000	EA	Grille Asm.	13	064349-02-ე00	ΕÀ	Valance Panel Asm Right Front - Beige
•	054901-02-000	EA	Bezel - Headlamp - Right	14	052650-01 - 003	EA	Trim - Sidewall - 150"
•	054901-01-000	EA	Bezel - Headlamp - Left	15	054933-02-000	EA	Fender Trin: - Rear Wheel Well - Left & Right
•	049185-01-000	EA	Capsule Asm Headlamp Rectangular - Left - High/Low Beam	16	064348-04-000	ËΑ	Valance Panel Asm - Right Rear - Beige
•	049186-01-000	EA	Capsule Asm Headlamp Rectangular - Right - High/Low Beam	17	073882-01-P07	EΑ	Sidewall Asm Right
•	067786-01-000	EΑ	Capsule Asm Headlamp Rectangular - Left - High Beam	18	067928-04-000	EΑ	Roof Joint - Outer Cap
•	067787-01-000	EA	Capsule Asm Headlamp Rectangular - Right - High Beam	•	044487-01-001	EΑ	Plain Roof Metal - 96" x 360"
•	050030-01-000	EΑ	Housing Asm Headlamp	•	00868-01-000	SF	Styrofoam - 3/4" x 24" x 96"
8	052395-01-000	EΑ	Hood	•	00870-01-000	SF	Slyrofoam - 1 1/2" x 24" x 96"
•	057896-02-000	ĘΑ	Hinge Asm Hood	•	Not illustrated		,
•	054863-02-000	EΑ	Wheel Well Housing - Front Half - Right				
•	054863-01-000	EΑ	Wheel Well Housing - Front Half - Left				
9	052394-02-000	EΑ	Fender - Right Hand				
•	052394-01-000	EA	Fender - Left Hand				
•	058360-02-000	EA	Front End Asm Fiberglass - Includes Hood w/o Front Grille				
•	Not illustrated		3 Judos 11000 W/O 1 Julie	A-23			

1983 WINNEBAGO TABLE OF CONTENTS

WC621RB	A-1 - B-16
WC723RH	P-17 - D-8
WC723RB	D-9 - E-24
WC823RH	F-1 - G-16
WC823RB	G-17 - I-8
	G-17-1-0

Floor Plan	A-1 - A-2
Accessories Group	A-3 - A-5
Bath Group	A-6
Chassis Group	A-7
Curtain, Cushlor, & Pad Group	A-8 - A-13
Dinette Group	A-14
Driver's Compartment Group	A-15 - A-16
Electrical Group	A-17 - A-19
Exterior Body Group	A-20 - 4-24
Galley Group	B-1
Heating & Air Conditioning Group	B-2
Interior Finish Group	ß-3 - B-4
LP Group	B-5
Lounge Group	B-6
Water & Sewage Group	D-7 - B-8
Window, Vent & Exterior Door Group	B-9 - B-15
•	

GALLEY GROUP



GALLEY CABINETRY

Key	Part Number	U/M	Description
1	M67170-01-P07	EΑ	Cabinet Asm Galley Overhead - w/o Microwave
•	M67171-01-P07	EΑ	Cabinet Asm Galley Overhead - w/Microwave
•	063224-09-P07	EA	Door Asm Galley Overhead Cabinet - Rolled - 23.9" x 22"
2	063224-17-P07	EA	Door Asm Gallay Overhead Cabinet - Rolled - 21.9" x 22"
•	M69609-01-P07	EA	Cabinet Asm Refrigerator
3	089852-50-P07	EA	Door Asm Galley CAbinet - 18.2" x 23.1" - w/o Hardware
4	M73616-01-P07	EA	Cabinet Asm Galley - w/o Countertop, Doors or Hardware
5	M01136-01-P07	ĒΑ	Countertop Asm Galley Cabinet - Almond Loom
6	M59913-11-P07	EA	Drawer Asm Galley and Refrigerator Cabinet - 18.9" x 23.6" - w/o Hardware
•	Not illustrated		

GALLEY HARDWARE AND APPLIANCES

Key	Part Number	U/M	Description
	068615-01-000	EA	Sink - Double - Stainless Steel w/Bolts
••	011053-01-000	EA	Faucot - 8" - Swing Spout - US
	011053-02-000	EA	Faucet - 8" - Swing Spout - CSA
	067051-01-000	E۸	Stove Spatter Guard - Safety Glass
	037688-03-000	FT	Rail - Drawer V Gilde
••	066437-01-000	EA	Strainer - Sink - w/Basket
	053424-04-P07	EA	Sink Cover - Large - Palomino
• •	046954-03-000	EA	Hood - Stove - Powered w/Spice Rack - Black Face - US
• •	046954-04-000	EΑ	Hood - Stove - Powered w/Spice Rack - Black Face - CSA
••	055282-03-000	EA	Range - 4 Burner - Small Oven - Chrome - Magic Chef
••	075217-01-000	EA	Refrigerator - 3 way - 5.9 cu. ft. Norcold
	054450-01-000	E۸	Lovel - Refrigorator
	087578-03-000	EA	Bracket Asm Refrigerator Tie Down - Left
	067578-04-000	ĒΑ	Bracket Asn: - Refrigerator Tie Down - Right
	052771-02-000	ĒA	Oven - Microwave - Magic Chef 207-4
	071734-01-P07	EA	Pad Asm Wemac Panel - Vinyl
	074981-01-000	ĒĀ	Cutting Board - Maple
••			kdown for this item is provided on the Common Items Fiche

HEATING & AIR CONDITIONING GROUP

Key	Part Number	U/M	Description
	074025-01-000	EA	A/C - Compressor Mount Package - 350 C.I.D.
	072343-01-000	EA	A/C - Compressor - Sankyo 510
	073716-01 -00 0	EA	A/C - Condenser Asm 350 C.I.D. C-Body
	056455-02-000	EA	A/C - Evaporator Asm.
	049401-01-000	EA	Heater Asm Rear (Auxillary)
	049401-01-700	EA	Valve - Water Control (Auxiliary Heater)
	049401-01-701	EA	Control Cable (Auxiliary Heater)
	049401-01-702	Ea	Motor Asm. (Auxiliary Heater)
	049401-01-703	EA	Heater Core (Auxiliary Heater)
	049401-01-704	ĒΑ	Switch (Auxillary Heater)
	058906-01-000	EA	Control Panel (Auxiliary Rear Heater)
	056464-01-000	EA	Register - w/Damper - 4" Round
	056464-02-000	EA	Register - w/o Damper - 4" Round
	058119-04-000	EA	Control Asm Heater A/C
	009198-01-000	EA	Duct - Flexible - 4" I.D. x 25"
	031604-01-000	EA	Bonnet - Heat Register
	069634-01-723	EA	Thermostat - Horizontal Wall Mount
	009200-01-000	EA	Tape - Furnace - 1 1/2"
	023146-01-000	EA	Clamp - Screw Type - 4"
	050784-01-000	EA	Vent Package - Furnace - 3-6" Wall
	051391-01-000	EA	Water Heater - w/o Motor Ald
	075695 01-000	EA	Furnace - 24,000 BTU - w/Direct Ignition
••	073743-01-000	EA	Shroud Asm Celling - Inside - Roof Air - Cool Only
	073744-01-000		13,500 BTU - Coleman
	0/3/44-01-000	EA	Shroud Asm Celling Inside - Roof Air - Heat and Cool 13,500 BTU - Coleman
	073742-01-000	EA	Air Conditioner - 110 Volt - Roof Air -
	7 5.00	_	13,500 BTU - Rotary
••	ine illustrated pa	arts brea	akdown for this item is provided on the Common Items Fiche.

1963 WINNEBAGO TABLE OF CONTENTS

•	 ~ ~
WC621RB	A-1 - B-18
WC723RH	B-17 - D-8
WC723RB	D-9 - E-24
WC823RH	F-1 - G-18
WC823RB	G-17 - I-8

loor Plan	A-1 - A-2
Accessories Group	A-3 - A-5
Bath Group	A-6
Chassis Group	A-7
Curtain, Cushion & Pad Group	A-8 - A-13
)inette Group	A-14
Priver's Compartment Group	A-15 - A-16
lectical Group	A-17 - A-19
xterior Body Group	A-20 - A-24
Salley Group	B-1
leating & Air Conditioning Group	B-2
nterior Finish Group	B-3 - B-4
P Group	B-5
ounge Group	B-6
Vator & Sewage Group	B-7 - B-8
Vindow, Vent & Exterior Door Group	B-9 - B-16

INTERIOR FINISH GROUP

PANELING AND COUNTERTOP MATERIALS

	i	-	
Key	Part Number	U/M	Description
_	068344-05-000	SF	Paneling - 159 Eli, (- 48" × 96"
	072336-12-000	SF	Paneling - Jakarti Eurlap - 48" x 64" (Wall)
	045963-01-000	SF	Paneling - 825 Buff - 48" x 96" (Celling)
	072336-17-000	SF	Paneling - Decor - Yarn Strips - 45" x 84" (Galley) (P37)
	072336-16-000	SF	Paneling - Decor - Yarn Stripe - 48 ' x 84" (Galley) (P38)
	072336-18-000	SF	Paneling - Decor - Yarn Stripe - 48" x 84" (Galley) (P39)
	072336-19-000	SF	Paneling - Wicker Weave - 48" x 84" (Refrigerator Door Insert)
	057880-03-000	SF	Paneling - Wicker Weave - 48" x 84" (Style & Rall Door Insert)
	069731-03-000	SF	Plastic Laminate - Almond Butcher Block - 48" x 96"
	072337-03-000	SF	Plastic Laminate - Almond Loom - 48" x 96"
	072337-03-01 9	EA	Plastic Laminate - Almond Loom - 1 19" x 96"
	069731-03-019	EA	Plastic Laminate - Almond Butcher Block - 1 i9" x 96"
			INTERIOR MOLDINGS AND TRIMS
Key	Part Number	U/M	Description
	009812-08-000	FT	Molding - Outside Corner - 50"
	009767-06-000	FT	Weiting - Beige
	009815-03-000	FΥ	T-Molding - 75" - Light Brown
	02 2992-08-00 0	FT	Molding - Reverse Cove
	070504-02-000	FT	U-Channel - ,82" - Light Brown
	009779-03-000	FT	U-Channel - 1 1/8" - Light Brown
	017768-05-000	FT	U-Channel - 3/16" - Light Brown
	052859-01-N01	FT	Accent Trim - Medium Almond Vinyl (Beige)
	059352-01-000	FT	Insert - Vinyl - Style and Rail Door
	047354-01-000	EA	Batt Strip - 825 Buff - 8' (Celling)
	069733-23-000	EA	Batt Strip - Jakarti Burlap - 8' (Wall)
	058204-01-000	EA	Batt Strip - 159 Elm - 8'
	064382-01-000	FT	Extrusion - Plastic Trim - Rolled Door
	042356-01-000	ĘΑ	Plug - Button - Mahogany - 3/8" Diameter
			FABRICS AND CARPET
Key	Part Number	U/M	Description
•	072333-04-000	YD	Fabric - Drapery - Wraparound
	072333-02-000	YD	Fabric - Drapery - Sheers
	072334-02-000	YD	Fabric - Drapery - Accent Rose (P38)
	072334-13-000	YD	Fabric - Drapery - Accent Navy (P37)
	072334-14-000	YD	Fabric - Drapery - Accent Rust (P39)
	069729-02-000	YD	Fabric - Drapery - Bedspread - Navy (P37)
	069729-03-000	YD	Fabric - Drapery - Bedspread - Rose (P38)
	069729-04-000	YD	Fabric - Drapery - Bedspread - Rust (P39)
	072334-16-000	YD	Fabric - Upholstery - Navy (P37)
	072334-15-000	YD	Fabric - Upholstery - Rose (P38)
	072334-17-000	YD	Fabric - Upholstery - Rust (P39)
	038421-01-000	YD	Ticking - Mattrais - Gold
			5 At 136 to

SY Carpet - Navy (P37)

SY Carpet - Rose (F38)

SY Carpet - Rust (P39)

072860-02-000

069730-08-000

068340-06-000

INTERIOR FINISH GROUP (CONTINUED)

CURTAIN HARDWARE

EA Track - Curtain - Alum 16' - w/Holes

EA Bracket - Drapery Retainer - Universal

EA Leg Asm - Table - 29 5" - Beige

EA Latch - Hidden - Cabinet Door

EA Strike - Hidden Latch - Cabinet Door

EA Hinge - Double Acting - Overhead Doors

Mesh - Grill - Brass - 13 8" x 8 8"

EA Flange - 1" - Chrome - Closet Rod

CABINETRY AND TABLE HARDWARE

Bracket - Upper Wall Mount - 23 5" - Belge

Bracket - Lower Wall Mount - 22 12" - Beige

EA Catch - Table Leg - Mounts on Floor - Beige

U/M Description

U/M Description

EA Brace - Table Leg

EA Clip - 1" O D Tube

EA Silde - Drawer - Left

EA Kit - Drawer Glide

Silde - Drawer

Catch - Nylon

EA Leg - Fold Up

EA Hinge - Tablu ' eg

EA Brace - Table Leg

EA Clip - Table Leg

EA Strike - Nylon Catch

EA Hinge - Offset Side Mount EA Cup Holder - Plastic

EA Hinge - Table - Wall Mount

EA Catch - Table Leg - Floor

** The Illustrated parts breakdown for this Item is provided on the Common Items Fiche

EA Slide - Drawer - Right

FT Rail - Drawer Gulde - Steel

EA Catch & Strike - Furrace Door

Screw Cover - #8 - Belge

EΑ

EA

EΑ

EΑ

Part Number 053272-01-001

056003 03-000

Part Number 053200-05-000

053201-03-000

024275-05-000

024281-07-000

024276-08-000

024282-01-000 024283-01-000

049493-03-000

057898-01-000

057898-02-000

009112-01-000

059753-01-000

059753-02-000

037688-01-000

047744-01-000

041434-01-000

039873-01-000

072393-04-000

057671-01-000

072369-02-000 009021-01-000

009021-02-000

053331-01-000

064781-02-000

041389-02-000

024276-11-000

064050-01-000

024282-01-000

024283-01 000

049493-03-000

056116-01-000	EA	Track - Curtain - Brown Plastic		
056001-01-000	EA	Bracket - Shade - Left		
056002-01-000	EA	Bracket - Shade - Right	1 96 3 WINI	MERAGO
009107-01-000	EA	Guide - Nylon Snap - Curtain	TABLE OF	
018031-42-000	EΑ	Track - Curtain - "L" Rod - Alum Extr - 90"	THE OF C	CHIENTS
009701-01-000	EA	Carrier - "L" Rod - Curtain	WC621RB	A-1 - B-16
009702-01-000	EA	End Stop - "L" Rod - Curtain	WC723RH	B-17 - D-8
056784-01-000	EA	Pull - Window Shade - Antique Brass	WC723AB	D-9 - E-24
039175-01-000	EA	Curtain Rod - Ext. 48" - 84"	WC823RH	F-1 - G-16
039175-02-000	EA	Bracket - Curtain Rod	WC823R9	G-17 - I-8
056115-02-000	YD	Tape - Clear Plastic - w/Guides	***************************************	G-17 - 1-6
048394-01-000	YD	Tape - Hook - 1" x 25 YD - Beige		
048395-01-000	YD	Tape - Loop - 1" x 25 YD - Beige		
056003-01-000	EA	Bracket - Drapery Retainer - Right		
056003-02-000	EA	Bracket - Drapery Retainer - Left		

Bracket- Table Mount - 23" Rod - Table Lift - 8" x 23 5" - Belge

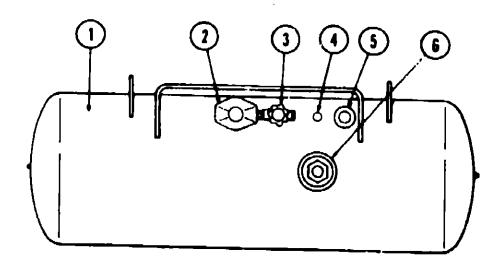
1983 WC621RB INDEX

Floor Plan	A-1 - A-2
Accessories Group	A-3 - A-5
Bath Group	A-6
Chassis Group	A-7
Curtain, Cushion & Pad Group	A-8 - A-13
Dinette Group	A-14
Driver's Compartment Group	A-15 - A-16
Electrical Group	A-17 - A-19
Exterior Body Group	A-20 - A-24
Galley Group	B-1
Heating & Air Conditioning Group	G-2
Interior Finish Group	B-3 - B-4
LP Group	B-5
Lounge Group	8-6
Water & Sewage Group	
Window, Vent & Exterior Door Group	B-7 - B-8
THE THE PARTY OF T	8-9 - B -16

MISCELLANEOUS PARTS

Key	Part Number	U/M	Description
	053552-01-P07	E/	Handle Asm Interlor Assist - Medium Almond Vinyl
	041944-03-000	EA	Fire Extinguisher - w/Bracket - 5BC
	054185-19-000	EΑ	Owner's Manual - Itasca - Winnebago
	007038-01-000	ĒΑ	

LP GROUP

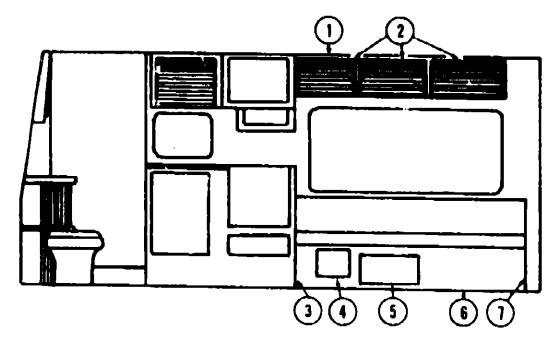


Key	Parl Number	U/M	Description
1	074141-01-000	EA	Tank Asm LP - Frame Mount - 42 Pound - 12" x 26"
1	074142-01-000	EA	Tank Asm LP - Frame Mount - 80 Pound - 13" x 44"
1	074143-01-000	EA	Tank Asm LP - Frame Mount - 85 Pound - 14" x 40"
2	065741-01-000	EA	Detector - LP Gas Leak - Marshalltown Instruments
3	058706-01-000	EA	Cover - Regulator - 2 Stage
•	058705-01-000	EA	Regulator - Two Stage - LP Gas
4	040421-01-703	EA	Valve - Vapor Relief
5	040421-01-700	EA	Gauge - Liquid Level - 20% LP
6	040421-01-701	EA	Valve - Filler - LP
•	040421-01-702	EA	Cap - Plastic Fill Valve
7	040421-01-707	EA	Gauge - Float - w/Visible Dial - 85 Pound Tank
•	042281-01-700	EA	Gauge - Float - w/Visible Dial - 42 Pound Tank
•	040421-01-706	EΛ	Dial - Visible Face - Float Gauge (Tank w/o Electric Transmitter)
•	040440-01-000	EA	Dial - Transmitter - 0 - 90 Ohm (Float Gauge)
•	045703-01-000	EA	Hose Asm LP - 3/8" I.D. x 24"
•	047737-02-000	EA	Support - LP Tank - 89.25"
•	053112-01-000	EA	Support - LP Tank - 2" x 2" x 8"
•	Not illustrated		THE POST OF THE PARTY OF THE PA

WINN AIR WITH LANDI-HARTOG (C-BODY)

Key	Part Number 065279-01-000 065287-02-000 065820-02-000 067290-01-001 068050-07-000 068197-01-000 068144-01-000 068143-01-000 065802-01-000	U/M EAAAAA EAAAAA EA	Pescription Releif Valve - Hydrostatic - Sherwood Valve - Gasoline Shut-Off Hose Asm High Pressure - 36" Hose - Vapor 5/8" x 51" LP Mixer (350 Engine) Instrument Asm LP Bracket - Angle - Converter Tube Asm Converter - Copper w/Flare Nuts - 5/16" x 270° Bend Gauge - LP Level w/Hardware Switch - LP/Gas Changeoner
	065802-01-000		Tube Asm Converter - Copper w/Flare Nuts - 5/16" x 270° Bend

LOUNGE GROUP



SPRUNG COUCH AND OVERHEAD CABINET

Key	Part Number	U/M	Description
1	M66042-01-P07	EA	Cabinet Asm Overhead - Left Front
2	063224-08-P07	EA	Door Asm Rolled - 23.9" x 16"
3	067029-01-P07	EA	Panel Asm Sprung Couch - Galley Side
4	M69856-04-P07	ĒA	Furnace Grill Asm 13.4" x 14.4" - w/o Hardware
5	M72633-01-P07	ΞΑ	Cabinet Face - Sprung Couch - w/o Door or Hardware
6	067030-01-P07	ĒA	Pane! Asm Sprung Couch - Forward End
•	057468-02-000	EA	Frame Asm Sprung Couch - Right
•	U57468-03-000	ĒA	Frame Asm Sprung Couch - Left
•	057458-04-000	EA	Frame Rail - Sprung Couch (2 per couch)
•	057469-01-000		Leg Asm Sprung Couch (2 per couch)
•	M53248-01-P07	ĒĀ	Table Arm - Pedestal - w/o Heady are - Atyraid Brook -
•	009040-02-000	EA	Table Asm Pedestal - w/o Hardware - Almond Butcher Block
•	009040-03-000	EA	Leg - Pedestal Table - 27.5" x 2.25" O.D Chrome
•	041194-01-000	EA	Base - Table Leg - Mounts on Table
	058093-01-P07	EA	Base - Table Leg - Mounts in Floor
•	056093-01-P08	ĒĀ	Plug Asm Pedestal Table - Navy (P37)
•	056093-01-P09	= :	Plug Asm Pedestal Table - Rose (P38)
	062046-01-000	EA	Plug Asm Pedestal Table - Rust (P39)
		EA	Clip - Pedestal Leg
	Not Illustrated		

1983 WINNEBAGO TABLE OF CONTENTS

WC621RB	A-1 - B-16
WC723RH	8-17 - D-8
WC723RB	D-9 - E-24
WC823RH	F-1 - G-16
WC823AB	G-17 - I-3

Floor Plan	A-1 - A-2
Accessories Group	A-3 - A-5
Sath Group	A-6
Chassis Group	A-7
Curtain, Cushion & Pad Group	A-8 - A-13
Dinette Group	A-14
Driver's Compartment Group	A-15 - A-16
Electrical Group	A-17 - A-19
Exterior Body Group	A-20 - A-24
Salley Group	B-1
Heating & Air Conditioning Group	B-2
nterior Finish Group	B-3 - B-4
-P Group	B-5
ւոսուց e Group	B-6
Nater & Sewage Group	B-7 - B-8
Window, Vent & Exterior Door Group	B-9 - B-16
·	

WATER AND SEWAGE GROUP

PLUMBING REPAIR PARTS

Cey	Part Number 040539-01-(/20	U/M EA	
••	040540-01-000	EA	Kit - Repair - 3/8" O.D. Plastic Tube
••	040541-01-000	ĒĀ	Kit - Repair - 1/2" O.D. Plastic Tube Kit - Repair - 5/8" O.D. Plastic Tube
••	045729-01-000	EA	Pump - Water Flow 2 8 G P M
••	063646-01-000	ĒA	Pump - Water - 2 8 G P,M - Direct Drive - US
••	063646-02-000	ÉA	Pump - Water - 28 G P M - Direct Drive - CSA
	039647-03-000	EA	Filter - Water Pump - 1/2" MPT
••	052962-01-000	EA	Valve - Stool - 90° 1/2 F x 3/8 MPT
••	039818-01-000	ĒĀ	Riser Asm 3/8" O D x 24" Tube
••	039618-02-000	EA	Riser Asm - 3/8" O D x 36" Tube
• •	039618-04-000	EA	Riser Asm 3/8" O D x 72" Tube
••	039618-05-000	EA	Riser Asm - 3/8" O D x 48" Tube
	035539-01-000	EA	Elbow - Plastic - 3/8 MPT x 3/8 Barb
	052952-01-000	EA	Nut - Plastic - 1/2 F
	052953-01-000	EA	Nut - Faucet - 1/2 Tube x 1/2 FPT
	052954-01-000	EA	Adepter - Nose Cone - 3/8 or 1/2
	052958-01-000	ĒA	Tee - Plastic - 1/2 F x 1/2 F x 1/2 F
	052 959 -02-000	EA	Connector - Plastic - 1/2 F x 1/2 MPT
	052959-03-000	EA	Connector - Plastic - 1/2 F x 3/8 MPT
	052960-01-000	EΑ	Drain Valve - Line - 1/2 F x 1/2 F
	052961-01-000	EA	Header - 1/2 F x 1/2 F x 1/2 F x 1/2 F
	004029-01-900	QT	Adhesive - ABS Cement
••	010201-01-000	EA	Hose - Sewer - 3" x 8 ft w/Clamp
	062415-01-000	EA	Cap - Sewer - 3"
	062416-01-000	EA	Hose - Adapter - 3"
	062417-01-000	EA	Adapter - Termination - 3"
	062418-02-000	EΑ	Valve - 3" w/o Handle
	08241 9- 01-000	EA	Handle - Extension - w/6" Adapter
	062421-01-000	E٩	Valve - 1 1/2" - w/Handle
	010006-01-000	EΑ	Elbow - Plastic - 1/8 BD 1 1/2 x 45° H x H
	010008-01-000	EA	Elbow - Plastic - 1/4 BD 1 1/2 x 90° x Long Turn
	010134-01-000	EA	Adapter - Plastic - 1 1/2" M x MPT
	010154-01-000	EA	Ring - Closet - Plastic - 4" F x 3" MPT x L
	011031-01-000	EA	Waste - Continuous - Double Sink - 11 7/8"
••	011066-01-000	EA	P-Trap - Plastic - 1 1/4"
••	010079-01-000	EA	Tee - Plastic - 1 1/2 H x 1 1/2 H x 1 1/2 H
••	010091-01-000	EA	Wye - Plastic - 3" x 45° - H x H x H
- •	010121-01-000	EA	Bushing - Plastic - 1 1/2 S x 1 1/4 H
• •	031126-01-000	EA	Elbow - Plastic - 1/4 BD - 3" x 90° x Long Turn
	010133-01-000	EA	Adapter - Trap - Plastic - 1 1/2" H x MPT
	050780-01-000	EA	Coupler - Rubber - 3" x 3"
	010219-01-000	EA	Elbow - 1 1/4 Barb x 1 1/4 MPT - 90°
	044928-01-000	FT	Tubing - Flex - 1 1/4" ID x 10' Long
	061607-01-000 061607-02-000	EA	Grommet - Rubber - Holding Tank - 1 1/2" MPS
	010197-01-000	EA FT	Grommet - Rubber - Holding Tarik - 3" MPS
	065979-01-000	EA	Pipe - ABS Plastic - 3" x 240"
	052957-02-000	EA	Compartment Asm - Sewer Hose Elbow - Plastic - 1/2" F x 1/2" MP [
	052957-02-000	EA	Elbow - Plastic - 1/2" F x 1/2" MPT
	061607-01-000	EA	Grommet - Holding Tank - 1 1/2" NPS
	061607-02-000	EA	Grommet Holding Tank - 3" NPS
• •	046524-01-000	EA	Kit - Plastic Fittings - Holding Tank
••	046524-02-000	EA	Kit - Plastic Fittings - Water Tank
••			skdown for this item is provided on the Common Items Fiche
	· · · · · · · · · · · · · · · · · · ·		meeting to the training to the continuit its training the way to the

WATER & SEWAGE GROUP (CONTINUED)

HOLDING TANKS AND WATER HEATERS

Key	Part Number 0535:20-02-000 0535:20-01-000 064214-02-000	EA EA	Description Tank Asm Water - 20 Gallon w/Fittings Tank - Water - 20 Gallon w/c Fittings Tank Asm Water - 36 Gallon w/Fittings	1983 WINN TABLE OF C	
••	064214-01-000 054033-08-000	EΑ	Tank Asm - Holding - 32 Gallon - Sewage - w/Fittings	WC621RB	A-1 - B-16
••	054033-01-000 064308-02-000 064308-01-000	EA	Tank - Holding - 32 Gallon - Sewaye - w/o Fittings Tank Asm - Holding - 23 Gallon - w/Fittings	WC723RH WC723RB	B-17 - D-8 D-7 - E-24
••	051391-01-000	EA	Tank - Holding - 23 Gallon - w/o Fittings Water Heater - 6 Gallon w/Motor Ald - Atwood - GH63 kdown for this item is provided on the Common Items Ficho	WC823RH WC823RB	F-1 - G-16 G-17 - I-8

1983 WC621RB INDEX

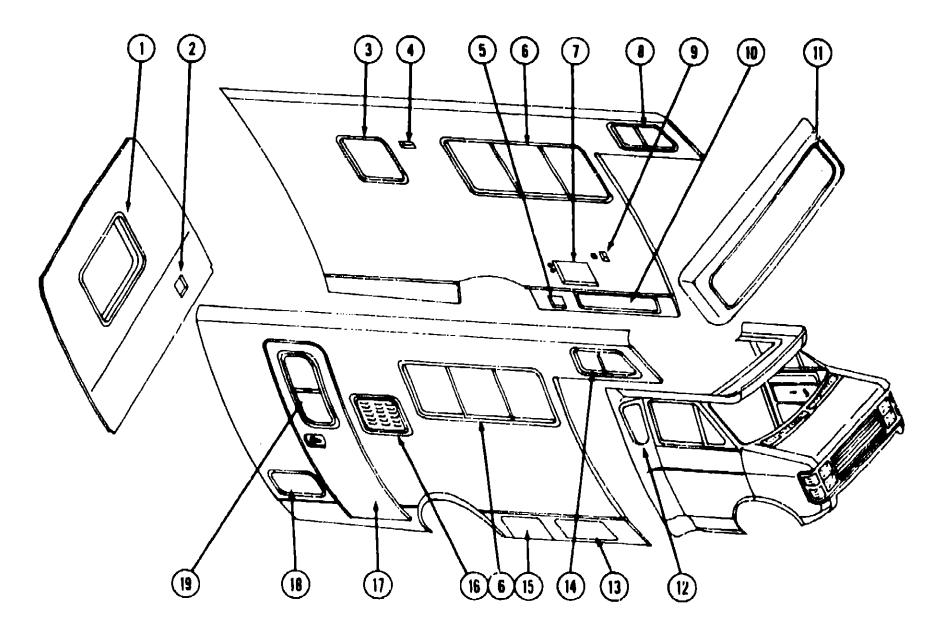
Floor Plan	A-1 - A-2
Accessories Group	A-3 - A-5
Bath Group	A-6
Chassis Group	A-7
Curtain, Cushion & Pad Group	A-8 - A-13
Dinette Group	A-14
Orlver's Compartment Group	A-15 - A-16
Electrical Group	A-17 - A-19
Exterior Body Group	A-20 - A-24
Salley Group	B-1
feating & Air Conditioning Group	B-2
nterior Finish Group	B-3 - B-4
-P Group	B-5
.ounge Group	
Nater & Sewage Group	B-6
	B-7 - B-8
Mindow, Vent & Exterior Door Group	U-9 - B-16

8-8

8-7

WINDOW, VENT & EXTERIOR DOOR GROUP

WINDOWS AND ACCESS DOORS



Key	Part Number	U/M	Description	Key	Part Number	U/M	Description
1	056772-01-000	EA	Window Asm Rear Escape - 24" x 33" - Batck Anod. (w/o inside frame)	11	054557-01-000		Glass - Upper Front Cap
2	081186-02-000	EΑ	Door - Fuel Fill	12	054558-01-000		Glass - Wingwall Transition Panel
3	U74853-01-00U	EΑ	Window Asm Slider - 12.6" x 20.6" - Black (w/o inside frame)	13	054369-06-000	EA	Door Asm LP - 23.6" x 9.6" - Beige
4	049352-02-000	EA	Vent - Stove Hood - Outside - Belge	14	056655-01-000	ĒĀ	Window Asm Bunk Slant Silder - Right (w/o inside frame)
5	NOTE	EΑ	Door Asm Power Cord w/Hatch - Beige (See Access Doors)	15	064567-02-000	EA	Door Asm Battery - 11.2" x 18.6" - Beige
6	0 6 6785-04-000	EA	Window Asm Single Slider - 27" x 65"	16	069762-03-000	EA	Door Asm Refrigerator Access - Beige - w/Twist Lock
7	05200 9 -02-000	EA	Door - Water I-leater - Beige	17	067688-04-000	EA	Door Asm Fiberglass Entry - w/Latch and Hinges - Beige
8	056655-02-000	EA	Window Asm Bunk Slant Slider - Left w/o Inside frame)	18	064842-02-000	ĒÀ	Door Asm Luggage - 24" x 10.36" - Beige - w/Key Lock
9	058808-02-000	EA	Fill - Water - Lockable - Beige	18	064841-02-000	EA	Door Asm Generator - Beige - w/Twist Lock
10	054369-07-000	EA	Door Asm LP Storage - 36.7" x 9.6" - Beige	19	066253-01-000	EA	Window Asm Vertical Slider - 26.9" x 17.6" (w/o inside frame)

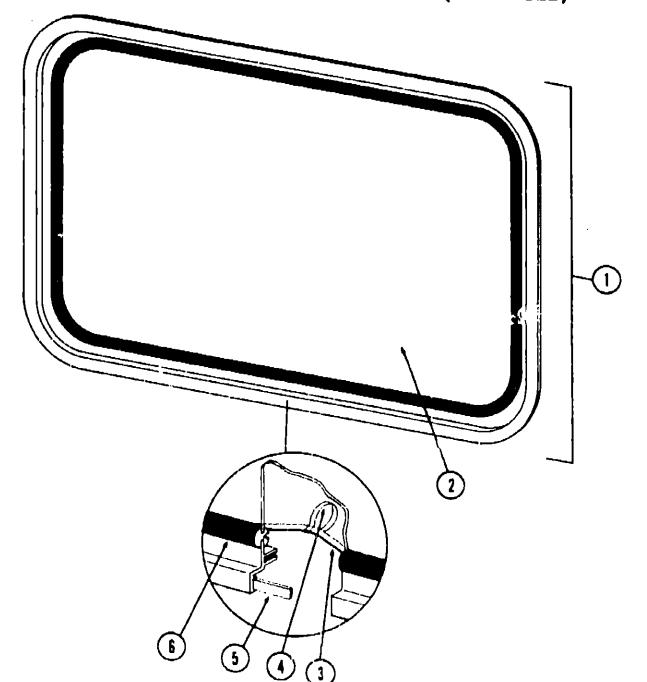
1983 WINNEBAGO TABLE OF CONTENTS

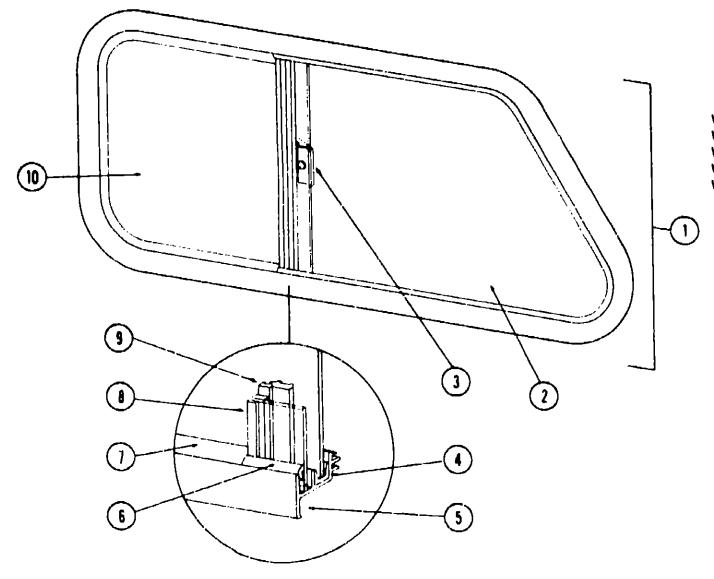
WC621RB	A-1 - B-16
WC723RH	B-17 - D-6
WC723RB	D-9 - E-24
WC823RH	F-1 - G-16
WC823RB	G-17 - I-8

Floor Plan	A 1 A 0
	A-1 - A-2
Accessories Group	A -3 - A -5
Bath Group	A-6
Chassis Group	A-7
Curtain, Cushion & Pad Group	A-8 - A-13
Pinette Group	A-14
Driver's Compartment Group	A-15 - A-16
Electrical Group	A-17 - A-19
Exterior Body Group	A-20 - A-24
Galley Group	B-1
Heating & Air Conditioning Group	B-2
Interior Finish Group	B-3 - B-4
I.P Group	B-5
Lounge Group	B-6
Water & Sewage Group	B-7 - B-8
Window, Vent & Exterior Door Group	B-9 - B-16
, in a manual book Gloup	D 0 - 10

WINDOW, VENT & EXTERIOR DOOR GROUP (CONTINUED)

WINDOW, VENT & EXTERIOR DOOR GROUP (CONTINUED)





1983 WINNEBAGO TABLE OF CONTENTS

WC621RB	A-1 - B-16
	A-1 - D-10
WC723RH	B-17 - D-8
WC723RB	D-9 - E-24
WC823RH	
	F-1 - G-18
WC823RB	G-17 - 1-8

1983 WC621RB INDEX

Floor Plan	A-1 - A-
Accessories Group	A-3 - A-
Bath Group	A-(
Chassis Group	A -
Curtain, Cushion & Pad Group	A-8 - A-1:
Dinette Group	A-14
Orlver's Compartment Group	A-15 - A-16
Electrical Group	A-17 - A-19
Exterior Body Group	A-20 - A-24
Galley Group	B-1
Heating & Air Conditioning Group	B-2
Interior Finish Group	B-3 - B-4
LP Group	B-5
Lounge Group	B-6
Water & Sewage Group	B-7 - B-8
Window, Vent & Exterior Door Group	p B-9 - B-16

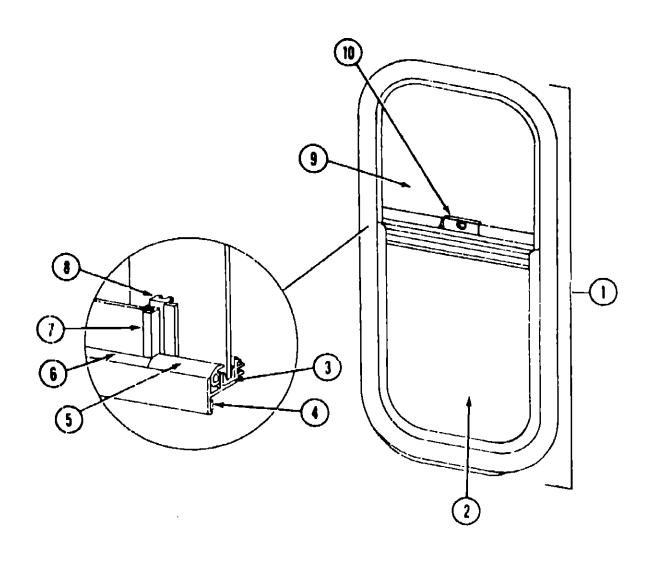
Key	Parl Number	U/M	Description
1	056772-01-000	EA	Window Asin - Rear Escape - 24" x 33" - Black Anod. (w/o inside frame)
2	041392-02-000	EA	Glass - 1/8" x 24.08" x 33.25"
3	002285-01-000	FT	Filler - Weatherstrip - Bluck
4	020395-01-000	ĒΑ	Pull Ring - Escape Window
5	053767-02-000	FT	Tape - 3/16" Bead x 25' - Gray
6	002282-01-000	FΪ	Weatherstrip125" Window
•	056770-01-000	ĖÁ	Frame - Incide - Escape Miledow (not be to de de
•	006199-01-000	ĒA	Frame - Inside - Escape Window (not included in assembly) Label - Exit - Escape Window
•	Not illustrated		rapel - Exit - Excabe MillionA

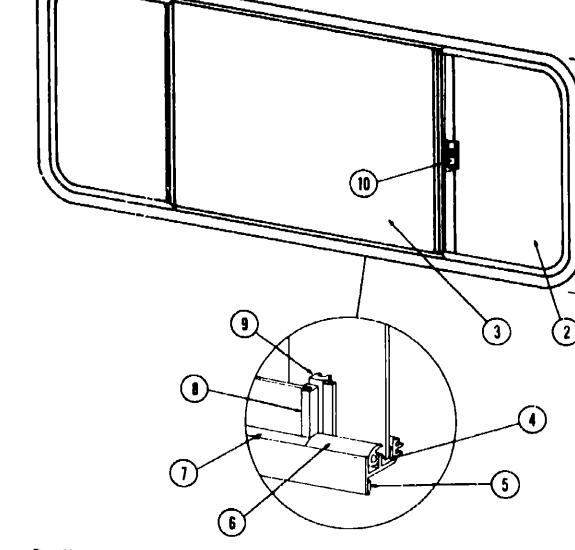
Key	Part Number	U/M	Description
1	056655-01-000	EA	Window Asm Bunk Slant Silder - Right (w/o Inside frame)
•	056655-02-000	EA	Window Asm Bunk Slant Slider - Left (w/o inside frame)
2	040919-02-000	EA	Glass - 1/8" x 9.54" x 16.62" - Gray - Stationary
3	047369-01-700	ĒA	Laich - Window - Plastic - w/Fastener
4	002324-01-000	FT	Channel - Weatherstrip - Glass Run - 1/8" Glass
5	004363-01-000	FT	Tape - Foam - 3/16" x 1/2" - Gray
6	002309-02-000	F٣	Spline - Glass - 1/8" - Black
7	057374-02-000	FT	Seal - Window Channel - 1/8" Glass - Black
8	002390-03-204	EA	Holder - Glass Seal - Extr Anod. Black - 8.38"
9	041894-22-000	EA	Mullion - 8" - Black Anod.
10	047815-02-000	EA	Glass - 1/8" - Gray - Sliding
•	056654-03-000	EA	Frame - Window - Inside - Bunk Stant - Right (not included in assembly)
•	056654-04-000	ĒΑ	Frame - Window - Inside - Bunk Slant - Left (not included in assembly)
•	023713-02-000	EA	Cover - Weephole - Black
•	002298-01-000	FT	Spline - Gray130" Dia. (Screen)
•	002291-01-000	SF	Screen - Gray - Window - 16"
•	Mot Illustrates		mercett cital triticom - 10

* Not illustrated

WINDOW, VENT & EXTERIOR DOOR GROUP (CONTINUED)

WINDOW, VENT & EXTERIOR DOOR GROUP (CONTINUED)





1983 WINNEBAGO TABLE OF CONTENTS

> A-1 - B-16 B-17 - D-8

> D-9 - E-24 F-1 - G-16 G-17 - I-8

WC621RB WC723RH WC723RB WC823RH

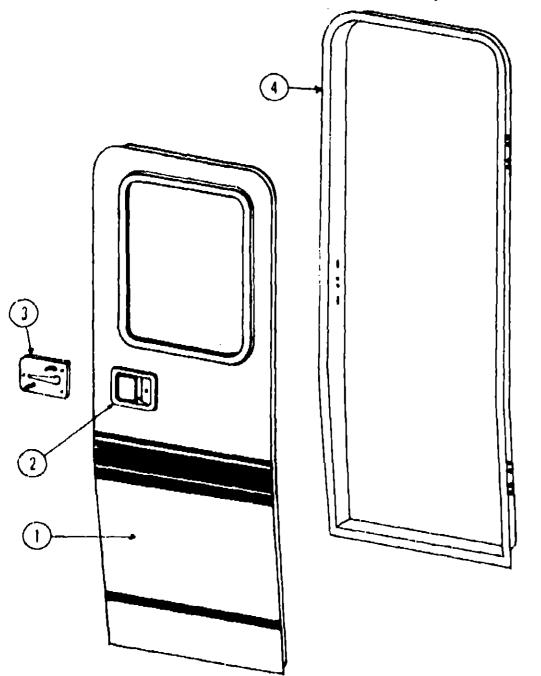
WC823RB

Key	Pert Number	U/M	Description
1	066785-04-000	EΑ	Window Asm Single Slider - 27" x 65" (w/o inside frame)
•	067609-09-000	EA	Inside Frame (Not included in assembly)
2	066726-03-000	EA	Glass - Stationary - 1/8" x 21" x 27"
3	066727-03-000	EA	Glass - Silding - 1/8" x 25.5" x 27"
4	002324-02-000	FT	Channel - Weatherstrip - Glass
5	053767-03-000	FΤ	Tape - 1/4" Bead x 20' - Gray
6	057374-02-000	FT	Extr. Vinyl - Window Seal - Black
7	002309-02-000	FŤ	Spline - Glass - 1/8" Material - Black
8	069666-03-004	ËÀ	Extr Holder - Glass Seal - 26.25" - Black
9	069896-03-000	EA	Mullion - Silder Window - 26" - Black
10	047369-01-000	EA	Latch - Window - Plastic - w/Fustener
•	002293-01-000	SF	Screen - Window - 26" - Gray
•	002298-01-000	FT	Spline130" Dia Gray (Screen)
•	042076-01-000	ĒΤ	Seal - Fin - Pile - ,34"
•	Not illustrated	, ,	יים דון - דוון - קוני, ישון - דוון - דוון - דוון - דוון - דוון

•	
Floor Plan	A-1 - A-2
Accessories Group	A-3 - A-5
Bath Group	A-6
Chassis Group	A-7
Curtain, Cushion & Pad Group	A-8 - A-13
Dinette Group	A-14
Driver's Compartment Group	A-15 - A-16
Electrical Group	A-17 - A-19
Exterior Body Group	
Galley Group	A-20 - A-24
Heating & Air Conditioning Group	B-1
	B-2
Interior Finish Group	B-3 - B-4
LP Group	B-5
Lounge Group	B-6
Water & Sewage Group	B-7 - B-8
Window, Vent & Exterior Door Group	B-9 - B-16

Key	Part Number	U/M	Description :
1	074853-01-000	EΑ	Window Asm Vertical Slider - 13" x 23" - Black (w/o inside frame)
•	067609-15-000	EA	Inside Frame - Window - Beige (not included in assembly)
2	074837-(11-000	EA	Glass - Sliding - 1/8" x 12" x 10.9"
3	002324-02-000	FT	Channel - Weatherstrip - Glass Run - 3/16"
4	069640-01-000	FT	Tape - 1/4" Bead x 20' - Gray - 3M
5	002309-02-000	FT	Spline - Glass - 1/8" - Black
6	057374-0:2-000	FT	Extr. Vinyl - Window Seal - Black
7	M69886-03-012	EA	Seal Holder w/Fin Seal - 11.18" - Black
8	069896-04-000	EA	Mullion - Silder Window
9	07 4896- 04-000	EΑ	Glass - Stationary - 1/8" x 12" x 10.9"
10	047369-01-700	EΑ	Latch - Window - Plastic w/Fastener
•	023320-01-000	EA	Foam Pad - 3/8" Dia. (used w/Plastic Latch)
•	073740-01-000	FΤ	Seal - Fin - Pile460"
•	002298-01-000	EA	Spline - Gray130" Dia. (Screen)
•	023713-02-000	EΑ	Weep Hole Cover - Plastic - Black
•	002291-01-000	SF	Screen - Window - 16" - Gray
•	Not illustrated		•

WINDOW, VENT & EXTERIOR DOOR GROUP (CONTINUED)



Key	Part Number	U/M	Description
1	067688-04-P07	ĒΑ	Door Asm Fiberglass Entry - w/Latch and Hinges - Beige
2	045017-01-000	EA	Paddle Asm Door Lock - Exterior
•	045017-01-700	EA	Lock Cylinder w/Keys - Lynor
•	033539-01-000	EΑ	Striker Bolt - Entry Door
•	033540-01-000	EA	Latch Claw - Entry Door
3	0317979-01-000	EA	Plate - Lock - Inside - Including Inside Handle
•	052186-01-000	EA	Lock Asm Complete - Lynor
•	066253-01-000	EΑ	Window Asm, - Vertical Slider - 26.9" x 17.6" (w/o inside frame)
•	002241-04-000	EΑ	Glass - Vertical Silder - 1/8" x 17.5" x 13.5"
•	047820-03-000	EΑ	Glass - Vertical Silder - 1/8" x 17.5" x 14,5"
•	047389-01-700	EΑ	Latch - Window - Black Plastic
•	067609-02-000	EA	Inside Frame - Vertical Slider
4	062545-02-000	EA	Jamb Asm Entry Door - Beige
•	064075-01-000	ĒΤ	Seal - Entry Door Jamb - Rubber
•	065040-01-000	EA	Hinge Asm Entry Door - Lower
•	065046-01-000	ĒΑ	Hinge Asin Entry Door - Upper
•	062409-01-000	EA	Pull - Interior - Door
•	Not illustrated	_,	The Miles of the Control of the Cont

WINDOW, VENT & EXTERIOR DOOR GROUP (CONTINUED)

ACCESS DOORS

(ey	Part Number	U/M	Description
•	054369-06-000	EA	Door Asm LP - 23.6" x 9.5" - Beige
	064567-02-000	EA	Door Asm Battery - 11.2" x 18.5" - Belge
	054369-07-000	EΑ	Door Asm LP Storage - 36.7" x 9.6" - Beige
	064842-02-000	EA	Door Asm Luggage - 24" x 10.36" - Beige - w/Key Lock
	052009-02-000	EA	Door - Water Heater - Beige
	069762-03-000	EA	Door Asm Refrigerator Access - Beige - w/Twist Lock
	064841-02-000	EA	Door Asm Generator - Beige - w/Twist Lock
	052743-02-000	EA	Baffle - Generator Door
	016945-02-000	EA	Holder Asm Luggage or Battery Door
	042442-01-000	EA	
	047305-01-000	EA	Lock Asm Key Type w/Clip (Luggage)
	042441-01-000	EA	Lock Asm Key Type (Gas Fill)
	061186-02-000	EA	_ * ** *
	059965-01-000	EΑ	Lock Asm Key Type - Fuel Fill & Valance Door
	009003-01-000	EA	· · · · · · · · · · · · · · · · · ·
	052424-02-000	EA	
	054543-02-000	EA	
	063742-02-000		Door - Power Cord - Belge
	041312-01-000	FT	

VENTS

Key	Parl Number	U/M	Description
_	071290-01-000	EA	Frame - Base - Refrigerator Vent (w/o cover)
	071290-02-000	EA	Cover - Vent - Refrigerator - Plastic
	049352-02-000	EA	Vent - Stove Hand - Oulside - Beige

WINDOWS

Key	Part Number	U/M	Description
•	054558-01-000	EA	Glass - Wingwall Transition Panel
	058044-01-000	FT	Weatherseal - Wingwall Transition Panel
	040795-02-000	EA	Glass - Windshield - Tinted
	054557-01-000	EA	Glass - Upper Front Cap
	071422-01-000	FT	Weatherseal - Upper Front Cap

1983 WINNEBAGO TABLE OF CONTENTS

•
A-1 - B-16
B-17 - D-8
D-9 - E-24
F-1 - G-16
G-17 - I-8

1983 WC621RB INDEX

Floor Plan	A-1 - A-2
Accessories Group	A-3 - A-5
Bath Group	A-6
Chassis Group	A-7
Curtain, Cushion & Pad Group	A-8 - A-13
Dinette Group	A-14
Driver's Compartment Group	A-15 - A-16
Electrical Group	A-17 - A-19
Exterior Body Group	A-20 - A-24
Galley Group	E-1
Heating & Air Conditioning Group	B-2
Interior Finish Group	8-3 - B-4
LP Group	B-5
Lounge Group	B-3
Water & Sewage Group	B-7 - B-8
Window, Vent & Exterior Door Group	B-9 - B-16

B-15