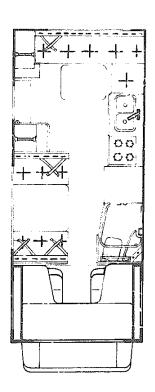
# 1983 IC420RG



#### 1983 ITASCA TABLE OF CONTENTS

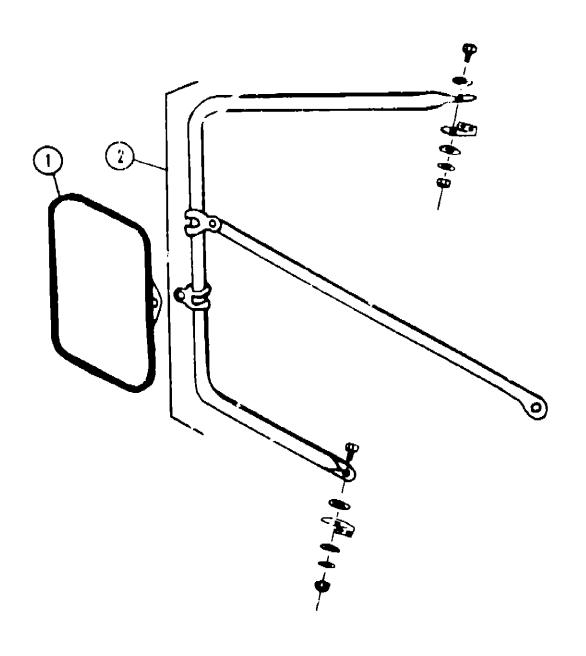
IC420RG A-1 - B-22 IC424RB B-23 - E-4 ICF26AB E-5 - G-12 ICN33RU G-13 - I-20

#### 1983 IC420FIG INDEX

Floor Plan A-1 - A-2 A-3 - A-5 Accessories Group Bath Group A-S Chassis Group A-7 - A-8 Curtain, Cushion & Pad Group A-9 - A-13 Dinette Group A-14 Driver's Compartment Group A-15 - A-16 Electrical Group A-17 - A-19 A-20 - B-2 Exterior Borly Group Galley Group B-3 - B-4 Heating & Air Conditioning Group Interior Finish Group B-5 B-6 - B-7 LP Group Lounge Group B-9 - B-10 Water & Sewage Group 8-11 - B-12 Window, Vent & Exterior Door Group 8-13 - B-22

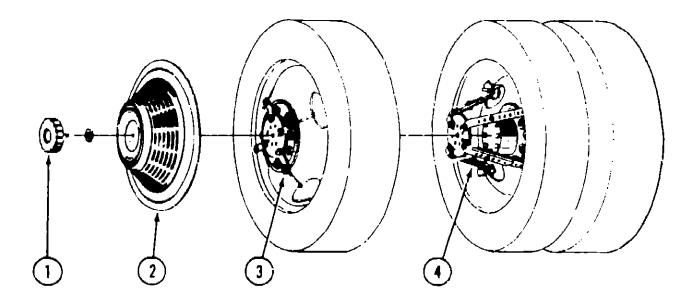
#### **ACCESSORIES GROUP**

# ACCESSORIES GROUP (CONTINUED)



#### EXTERIOR MIRRORS

(ey	Part Number	U/M	Description
1	049347-01-000	EΑ	Mirror Head - 7 1/2" x 10 1/2" - Stainless Steel
1	049347-02-000	EA	Mirror Head - 7 1/2" x 10 1/2" - Off White
2	062047-01-000	EΑ	Arm - West Coast Mirror - Stainless Steel
2	062047-02-000	EA	Arm - West Coast Mirror - Off White
•	006043-01-000	EΑ	Mirror - Convex - Adhesive Back
•	Not illustrated		



# 1983 ITASCA TABLE OF CONTENTS

IC420RG	A-1 - B-22
IC424RB	8-23 - E-4
ICF26RB	E-5 - G-12
!CN33RU	G-13 - I-20

#### WHEEL COVER AND MOUNTING HARDWARE

Key	Part Number	U/M	Description
1	064082-02-000	EA	Retaining Nut - Delmet - Wheel Cover
2	073426-01-700	EA	Wheel Cover - Boit On - 16" or 16.5" - Delmet (1)
3	073426-04-700	EΑ	Retention Bracket Asm Wheel Cover Support - Heavy Duty - Front (1)
4	073426-04-701	EA	Retention Bracket Asm Wheel Cover Support - Heavy Duty - Rear (1)
•	073426-04-000	EΑ	Retention Bracket Asm Wheel Cover Support - Heavy Duty (Set/4)
•	Not illustrated		-(, ,

#### **GENERATORS AND COMPONENTS**

Key	Part Number	U/M	Description
	051908-01-000	EA	Generator - Kohler - 3.5 kw
	701629-01-000	EA	Kohler Installation Package
	067753-01-000	EA	Muffler - Generator - w/Spark Arrestor - Nelson
	072724-01-000	EΑ	Tailpipe Exhaust - 90° - Short Turn
	052815-01-000	EΑ	Tailpipe Exhaust - 90° - Long Turn
	05:2077-02-000	EΑ	Tray - Generator - 3.5 kw - Kohler
	074008-01-000	EA	Conversion Kit - LP - Kohler Generator
••	054427-01-000	EA	Generator - Onan - 3.0 kw
	701629-02-000	EΑ	Onan Installation Package
	057652-01-000	EA	Muffler - Generator - 3.0 AJ
	024732-01-001	EA	Tailpipe - 1 1/2" O.D. x 23"
	740313-72-000	ĒΑ	Tray - Generator - 3.0 kw - Onan
	068046-01-000	EA	Conversion Kit - LP - Onan Generator
••	The Hustrated pa	rts brea	kdown for this item is provided on the Common Items Fiche.

Key	Part Number	U/M	Description
-	007004-01-000	EA	Antenna - Radio - Cab Mount
	031105-01-700	ĒA	Holder - Antenna - Radio - Upper
	064791-01-000	EA	Speaker - Recessed - 5 1/4"
	064792-01-00G	EA	Grille - Speaker - 5 1/4" - w/Mesh - Brown
	074979-01-000	EA	Speaker Cover Protector - Plastic
	064787-01-000	EΑ	Radio - AM/FM MPX - w/Cassette - Audiovox - WIMCHI
	074482-01-000	EA	Radio - AM/FM/MPX - w/Cassette - Audiovox - HCC 565
	064794-01-000	EA	Trim Plate - Radio
	068002-01-000	EA	Mounting Plate - Radio
	073432-01-000	EA	Amplifier - Radio - 4 x 15 Watts
	073433-01-000	EA	Adapter - Radic to Amplifier
	073439-01-000	E≜	Wiring Asm Radio Power Lead

RADIO AND RELATED COMPONENTS

#### 1983 IC420RG INDEX

Floor Plan	A-1 - A-2
Accessories Group	A-3 - A-5
Bath Group	A-6
Chassis Group	A-7 - A-8
Curtain, Cushion & Pad Group	A-9 - A-13
Dinette Group	A-14
Driver's Compartment Group	A-15 - A-16
Electrical Group	A-17 - A-19
Exterior Body Group	A-20 - B-2
Galle, Group	B-3 - B-4
Heating & Air Conditioning Group	<b>B-</b> 5
Interior Finish Group	B-6 - B-7
LP Group	B-8
Lounge Group	B-9 - B-10
Water & Sewage Group	B-11 - B-12
Window, Vent & Exterior Door Group	B-13 - B-22

A-3

# ACCESSCRIES GROUP (CONTINUED)

#### MISCELLANEOUS ACCESSORIES

Key	Part Number	U/M	
-	054185-19-000	EA	Owners Manual - 1983 - Itasca & Winnebago
	006053-01-000	EA	Antenna - TV Braund Delux
	006050-01-000	EΑ	Jack - TV - Ivory (Antenna)
	006054-01-000	FT	Lead Wire - TV - 22"
	017516-01-000	EA	Mud Flap - Black - 14" x 18" w/Holes
	041944-03-000	EA	Fire Extinguisher - w/Bracket - 5 BC
	05277 1-02-000	EΑ	
	053287-07-600	EΑ	
	053287-08-000	EΑ	Bracket Asm Microwave - Left
	067203-01-000	EA	Ladder Asm.
	067130-01-000	EΑ	Ladder Step
	076980-01-000	EA	End Cap - Ladder Step
	06/125-01-000	EΑ	
	067203-02-000	EΑ	
	064093-01-000	EΑ	
	039881-01-000	EΑ	
	072366-01-000	EA	
	069629-01-000	EΑ	
	072852-01-000	EA	
	072373-51-000	EA	Weather Genter - 7" x 7" x 2"
	006069-01-300	EA	Key Case - Leather
	040069-01-000	EΑ	Door Mat - 10.5" x 26" - Black Rubber
	069580-01-000	EA	
	<b>069</b> 580-02-000	EΑ	
	<b>006</b> 11:-01-000	EΑ	Jack - Hydraulic - 6 Ton - w/Handle
	072374-01-000	EΑ	Clock - 7" x 7" x 2"
	<b>006</b> 054-01-000	FT	
	073322-01-000	EΑ	Tire Cover - Vinyl - 29"
	063708-01-000	EA	Cover - Roof Air Conditioner - Vinyl

## BATH GROUP

#### BATH HARDWARE

Key	Part Number	U/M	Description
	011056-01-000	EA	Faucet - Lavatory - US
••	D11056-U2-J00	EΑ	Faucet - Lavatory - CSA
	011059-01-600	E٨	Faucet - Shower - CSA
	011059-03-000	EΑ	Faucet - Shower - IJS
	064595-01-000	EΑ	Sink - Lavatory - = ith
	011082 01-000	EA	Tail Piece 1.25" x 5" - Plastic - w/Stopper
••	011048-02-000	EA	Shower Head - w/60" Hose
• •	066729-01-000	EΑ	Strainer - Shower Pan & Tub
	066436-01-000	EA	Slip Nui - 1.5" Tail Piece - Bathlub
	011069-02-000	EΑ	Tail Piece - 1.5" x 1.25" x 4" - Brass
	069735-01-000	EA	Washer - Tail Piece - 1.5" - Plastic
	066435-01-000	EA	Nut - Strainer - Plastic
	009134-01-000	EA	Holder - Tissue
	009133-02-000	EA	Bar - Towel Rack - 18" - Plastic
	023449-01-000	EΑ	Support - Chrome - Towel Rack
	009151-01-000	EA	Warp Guard - 48"
	058335-02-000	EΑ	Latch - Bathroom Door - w/o Lock
	053272-01-001	EA	Track - Snower Curtain - 167
	072650-01-000	EA	Fanel - Shower - Plastic
	009112-01-000	ĒΑ	Flange - 1" Closet Rod
	057671-01-000	EA	Screw Cover (No. 8)
	064076-01-000	EΑ	Toilet - Thetford - Aqua Magic - Ivory - Model 50
	M01402-01-000	EΑ	Shower Pan
	066440-01 <b>-00</b> 0	EA	Strainer - Shower Pan - w/ Rubber Washer
	052586-01-000	EΑ	Ventilator - Skylight - Round
	009252-01-000	EA	Cabinet - Medicine - White - w/Light
	046112-04-000	EA	
	045   13-01-000		Rosette - Mirror Mounting
	M00823-01-P01	EΑ	Door Asm Bathroom - 21 5" x 69.8" - w/o Hardware
••	The illustrated pa	irts bre	akdown for this item is provided on the Common Items Fiche.

### 1983 ITASCA TABLE OF CONTENTS

IC420RG	A-1 - B-22
IC424RB	B-23 - E-4
ICF26RB	E-5 - G-12
ICN33RU	G-13 - I-20

#### 1983 IC420RG INDEX

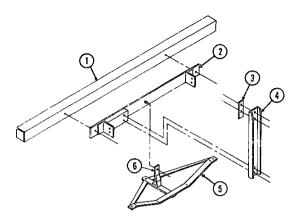
Floor Flan	A-1 - A-2
Accessories Group	A-3 - A-5
Bath Group	A-6
Chassis Group	A-7 - A-8
Curtain, Cushion & Pad Group	A-9 - A-13
Dinette Group	A-14
Driver's Compartment Group	A-15 - A-16
Electrical Group	A-17 - A-19
Exterior Body Group	A-20 - B-2
Galley Group	B-3 - B-4
Heating & Air Conditioning Group	B-5
Interior Finish Group	B-5 - B-7
LP Group	₿-8
Lounge Group	B-9 - B-10
Water & Sewage Group	B-11 - B-12
Window, Vent & Exterior Door Group	B-13 - B-22

A-5

. . .

#### CHASSIS GROUP

#### Chassis Group (Continued)



e y	Port Number	U/M	Description
1	064602-05-000	EA	Bumper Asm Squa
٠	039779-01-000	EA	Cap - Rubber - 4" x 4
2	084801-01-000	EA	Bracket - Bumper M
3	G40974-01-000	EA	Bracket - Square Tir
4	064598-01-000	ĘΑ	Bracket Asm Span
5	064833-02-000	EΑ	Trailer Hitch Asm.
6	064824-02-000	EΑ	Support - Trailer Hite
٠	041332-02-000	EA	Reflector - 6 1/2" x 3
٠	041332-03-000	EA	Bumper Cover - Alur
٠	Not illustrated		

U/M	Description
EΑ	Bumper Asm Square - 92" - Primed
EA	Cap - Rubber - 4" x 4" - Square Bumper
EΑ	Bracket - Bumper Mount
EΑ	Bracket - Square Tire Retainer - 2" x 6.75"
ĘΑ	Bracket Asm Spare Tire Carrier
EΑ	Trailer Hitch Asm.
EΑ	Support - Trailer Hitch
EΑ	Reflector - 6 1/2" x 3/4" - Bumper Cover
EA	Bumper Cover - Aluminum Fits 4" Square Rumper

Part Number	11/60	Description
		Gas Fill - w/Vent
064458-02-000	ĒΑ	Tube - Fuel Vent5" O.D. x 46"
024811-04-000	EA	Cap - Gas - Pressure - 1.50" - Chrome
024138-01-000	f	Hose - Fuel - 5/16" I.D. SAE 30RI
024141-01-000	. •	Hose - Rubber - 1/2" (.D.
007134-01-000	EA	Clamp - Hose - Spring Type 9/16"
007131-01-000	EΑ	Hanger - Terl Pipa
007111-02-000	FT	Hose - Fuol - 2" I.D. SAE 30RI (3")
024490-01-000	EΑ	Power Cord Box - Plastic
057724-01-000		Wheel Well - Plastic
052431-01-000		Tray - Luggage
007125-05-000		Clamp Asm Muffler - 2"
		Mud Flap - Black - 14" x 18" w/Holes
051697-01-000		Bracket - Battery Tie Down - 6.9"
065451-02-000		Tiedown Asm Battery - 10.8"
		Tiedown Asm Battery - 14"
		Bracket - Battery Tie Down - 12"
		Battery Tray Asm.
		Battery - 12 Volt - Gould
		Bumper Asm Rear Square - 92" - Prim
		Bracket - Bumper Mount
		Cap - Rubber - 4" x 4" - Square Bumper
		Step Asm Entry
		Battery Terminal - Horizontal Lug
		Boot - Battery Terminal - Double Cable
		Tire - 8.00 x 16.5 - 8 Ply Poly
		Rim - Wheel - 16.5 x 6.00
		Water Detector Probe - Fuel Line
		Water Detector Module - Fuel Line
		Lug Wrench - 1" x 1.25" x 16.3"
		Leverage Bar - 22" - Lug Wrench
		Jack - Hydraulic - 6 Ton - w/Handle
052165-03-000	EA	Shock Cord - Rubber - 24" (Spare Tire)
	024811-04-000 024138-01-000 024141-01-000 007134-01-000 007131-01-000 007111-02-000 024490-01-000 057724-01-000 007125-05-000 017518-01-000	089824-01-000 EA 084458-02-000 EA 084458-02-000 EA 084458-02-000 EA 024141-04-000 EA 024141-01-000 EA 007131-011-000 EA 007131-01-000 EA 007111-02-000 EA 007125-000 EA 03725-000 EA 037618-01-000 EA 055837-01-000 EA 055837-01-000 EA 058651-02-000 EA 058651-02-000 EA 058651-02-000 EA 057824-01-000 EA 057824-01-000 EA 057822-01-000 EA 07238-01-000 EA 07238-01-000 EA

#### 1983 ITASCA TABLE OF CONTENTS

IC420RG	A-1 - B-22
IC424RB	B-23 - E-4
ICF26RB	E-5 - G-12
ICN33RU	G-13 - I-20


loor Plan	A-1 - A-2
Accessories Group	A-3 - A-5
Bath Group	A-6
Chassis Group	A-7 - A-8
Curtain, Cushion & Pad Group	A-9 - A-13
Dinette Group	A-14
Priver's Compartment Group	A-15 - A-16
Sectrical Group	A-17 - A-19
xterior Body Group	A-20 - B-2
Salley Group	B-3 - B-4
leating & Air Conditioning Group	B-5
nterior Finish Group	B-6 - B-7
P Group	6-9
ounge Group	B-9 - B-10
Vater & Sewage Group	8-11 - B-12
Waden Mant & Exterior Door Group	R-13 - R-22

#### CURTAIN, CUSHION & PAD GROUP

#### NOTICE

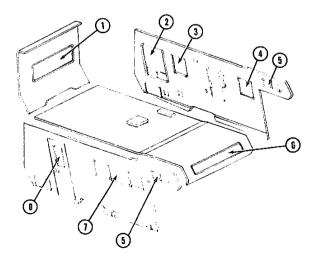
In order to easist our Parta Sales Dept. In providing interior software items, please include the serial number and the color code number from the vehicle certification label when ordering. This label is located on the left sidewall at the end of the deah (A-Body), or on the driver's door latch takes (C-Body).

An example of a color code number is P31, which designates an overall color scheme of a particular unit. The color listed after the item description on the microfiche, indicates the overall unit color. Order the item you desire according to unit color code.



#### NOTE

Use this illustration when determining length and width measurements for curtains. You will note the width measurement is taken on the top of the curtain with the curtain fully extended. The length measurement is taken from top to bottom.



#### Curtain, Cushion & Pad Group (Contimized)

#### CURTAVIS, VALANCES, SHADES AND TIEBACKS

×.ey	Part Number	U/M	Description
1	073251-14-P04	EA	Curtain w/Teps Top - 29.5" x 24"
1	073323-08-P01	EA	Curtain w/Rod Top - Sheer - 29" x 66"
1	073227-08-P04	EA	Valance Asm 6.5" x 83" - Stapled - Blue (734)
1	073227-96-P05	£Α	Valance Aam 6.5" x 83" - Stapled - Brown (P35)
1	073227-08-P08	EA	Valance Aam 6.5" x 83" - Stapled - Burgundy (P38)
1	065522-13-000	EA	Shada Asm Vinyl - 72.25" x 38"
2	073251-15-P04	EΑ	Curtain w/Tape Top - 40.5" x 24"
2	073323-04-P01	EA	Curtian w/Rod Top - Sheer - 41.5" x 30"
2	U73227-05-P04	EA	Valance Asm 6.5" x 69" - Stapled - Blue (P34)
2	073227-05-P05	EΑ	Valance Asm 6.5" x 69" - Stapled - Brown (P35)
2	073227-05-P06	EΑ	Valance Asm 6.5" x 69" - Stapled - Burgundy (P38)
2	065522-02-000	EA	Shada Asm Vinyl - 21.25" x 38"
3	073251-12-P04	EA	Curtain w/Tape Top - 39.5" x 9"
3	085522-07-000	EA	Shade Asm Vinyl - 33.25" x 50"
4	089777-02-000	ËΑ	Valance - Plastic - Light Oak
4	085522-02-000	EΑ	Shade Asm Vinyl - 21.25" x 38"
5	073304-11-PC4	EA	Curtain w/Snap Top - 15.5" x 42"
6	073226-05-F04	EA	Curtain w/Snap Top and Bottom - 17.5" x 42"
•	073295-02-P04	EΑ	Curtain w/Snap Top - Front Wraparound - 23" x 64"
7	073251-13-P04	ĘΑ	Curtain w/Tape Top - 30.5" x 24"
7	073323-05-901	EΑ	Curtain w/Rod Top - Shear - 30.8" x 66"
7	073227-04-P04	EΑ	Valance Asm 6.5" x 80" - Stapled - Blue (P34)
7	073227-04-P05	EA	Valance Asm 6.5" x 80" - Stapled - Brown (P35)
7	073227-04-P06	ËΑ	Valanca Asm 6.5" x 80" - Stapled - Burgundy (P38)
7	C65522-12-000	EA	Shade Asm Vinyl - 69.25" x 38"
8	073304-13-P04	EA	Curtain w/Snap Top - 34" x 37"
	073304-24-P04	EA	Curtain w/Snap Top - Bunk - 70" x 98"
•	073260-09-P04	EA	Tie Back Asm 2" x 18"
•	073260-04-P04	EA	Tie Back Asm 3" x 14" - Blue (P34)
•	073260-04-P05	EA	Tie Back Asm 3" x 14" - Brown (P35)
•	073260-04-P06	EA	Tie Back Asm 3" x 14" - Burgundy (P36)
•	057534-03-000	EΑ	Tie Back Asm 7.5" - Clear Plastic
:	057534-01-000	EA	Tie Back Asm 6" - Clear Plastic
•	Not illustrated		

#### CURTAIN HARDWARE

ev	Part Number	U/M	Description
•	058116-01-000	EA	
	053272-04-200	ĒΑ	Track - Curtain - 89" - Off White
	052327-05-009	EA	
	018031-48-000	ËA	Track - Curtain - "L" Rod - Alum, Extr 192"
	056001-01-000	EA	Bracket - Shade - Left
	058002-01-000	EA	Bracket - Shade - Right
	056003-01-000	ĒA	Bracket - Drapery Retainer - Right
	056003-02-000	EA	Bracket - Drapery Retainer - Left
	036003-03-000	EA	Bracket - Drapery Retainer - Universal
	009107-01-000	EA	Guide - Nylon Snap - Curtain
	056784-01-000	EA	Pull - Window Shage - Antique Brass
	039175-01-000	EA	Curtain Rod - Extension 48" - 84"
	039175-03-000	E4	Curtain Rod - Extension 28" - 48"
	039175-04-000	ĒA	Curtain Rod - Extension 16" - 28"
	039175-02-000	EA	Sracket - Curtain Rod
	056115-01-000	Yo	Tapa - Clear Plastic - w/Guides
	048394-01-000	ΥĎ	Tapa Hook - 1" x 25 YD - Beige
	048395-01-009	YD	Tapa Loop - 1" x 25 YD - Belge
	000701-01-000	EA	Carrier - Curtain - "L" Rod
	009702-01-000	EA	End - Stop - Curtain - "L" Rod

#### 1993 ITASCA TABLE OF CONTENTS

IC420RG	A-1 - B-22
IC42471B	8-23 - E-4
ICF26RB	E-5 - G-12
ICN33RU	G-13 - I-20

Floor Plan	A-1 - A-2
Accessories Group	A-3 - A-5
Bath Group	A-6
Chassis Group	A-7 - A-8
Curtain, Cushion & Pad Group	A-9 - A-13
Dinatta Group	A-14
Driver's Compartment Group	A-15 - A-16
Electrical Group	A-17 - A-19
Exterior Body Group	A-20 - B-2
Galley Group	B-3 - 8-4
Heating & Air Conditioning Group	<del>8-</del> 5
Interior Finish Group	8-6 - B-7
LP Group	8-8
Lounge Group	B-9 - B-10
Water & Sewage Group	8-11 - B-12
Window, Vent & Exterior Door Group	B-13 - B-22

#### Curtain, Cubhion & Pad Group (Continued)

#### CURTAIN, CUSHION & PAD GROUP (CONTINUED)

#### FRONT OVERHEAD BURK CUSHOMS

Key 3

074549-02-P34 074549-02-P35

074549-02-P36

A-11

	++++	-① ②
<b>(</b> )-	+ + + + + + + + + + + + + + + + + + + +	
(5)		
ļ		-3

#### REAR LOUNGE CUSHIONS

1 1 1 2 2 2 2	Part Number 073900-01-P04 073900-01-P05 073900-01-P08 M73900-01-P08 M73900-01-P06 072430-07-P06 072430-07-P06 M72430-07-P06 M72430-07-P08 M72430-07-P08 M72430-07-P08	U/M EAA EAA EAA EA EA EA	Description  Cushion - Lester Lounge - Back and Sottom - 76" - Biue (P34)  Cushion - Lester Lounge - Back and Sottom - 76" - Brown (P35)  Cushion - Lester Lounge - Back and Bottom - 76" - Bure (P34)  Cover - Lester Lounge - Back and Bottom - 76" - Biue (P34)  Cover - Lester Lounge - Back and Bottom - 76" - Brown (P35)  Cover - Lester Lounge - Back and Bottom - 76" - Brown (P35)  Cushion - Lounge Bottom - 22.5" x 15" x 5" - Burgundy (P36)  Cushion - Lounge Bottom - 22.5" x 15" x 5" - Burgundy (P36)  Cushion - Lounge Bottom - 22.5" x 15" x 5" - Burgundy (P36)  Cover - Lounge Bottom Cushion - 22.5" x 15" x 5" - Brown (P35)  Cover - Lounge Bottom Cushion - 22.5" x 15" x 5" - Brown (P35)  Cover - Lounge Bottom Cushion - 22.5" x 15" x 5" - Brown (P35)
---------------	--	--	---

ř	Part Number	U/M	Description		
ļ	073310-03-P04	EA	Mattress Cushion Asm Front Bunk - Two Fold - 24.5" x 29.5" x 76" x 4" Blue (P34)	•	
	073310-03-P05	EA	Mattress Cushion Asm Front Bunk - Two Fold - 24.5" x 29.5" x 76" x 4" - Brown (P35)		
•	073310-03-P06	EA	Mattress Cushion Asm Front Bunk - Two Fold - 24.5" x 29.5" x 76" x 4" - Burgundy (P38)		1983 ITASCA
	M73310-03-P04	EA	Cover - Front Bunk Cushion - Two Fold - 24.5" x 29.5" x 76" x 4" - Blue (P34)	٦	Table of Contents
	M73310-03-P05	EA	Cover - Front Bunk Cushion - Two Fold - 24.5" x 29.5" x 76" x 4" - Brown (P35)	IC420RG	A-1 - B-22
	M73310-03-P08	EA	Cover - Front Bunk Cushion - Two Fold - 24.5" x 29.5" x 76" x 4" -	IC424RB ICF26RB	B-23 - E-4
			Burgundy (P36)	ICFZOND	E-5 - G-12

ICN33RU

A-12

4000 IOAGODO INDEV

G-13 - I-20

#### DINETTE CUSHIONS

Kay	Parl Number	U/M	Description
4	072430-05-P04	EA	Cushion - Dinette Back - 19.2" x 38" x 5" - Blue (P34)
4	072430-05-P05	EA	Cushion - Dinette Back - 19.2" x 38" x 5" - Brown (P35)
4	072430-05-P08	EA	Cushion - Dinette Back - 19.2" x 38" x 5" - Burgundy (P36)
	M7243D-05-P04	EA	Cover - Dinette Back Cushion - 19.2" x 38" x 5" - Blue (P34)
	M72430-05-P05	ĒA	Cover - Dinette Back Cushion - 19.2" x 38" x 5" - Brown (P35)
	M72430-05-P06	EA	Cover - Dinette Back Cushion - 19.2" x 38" x 5" - Burgundy (P36)
5	072430-06-P04	EA	Cushion - Dinetta Bottom - 17.5" x 38" x 5" - Blue (P34)
5	072430-08-P05	EA	Cushion - Dinette Bottom - 17.5" x 38" x 5" - Brown (P35)
5	072430-08-P06	EA	Cushion - Dinette Bottom - 17.5" x 38" x 5" - Burgundy (P36)
	M72430-06-P04	EA	Cover - Dinette Bottom Cushion - 17.5" x 38" x 5" - Blue (P34)
	M72430-08-P05	EΑ	Cover - Dinette Bottom Cushion - 17.5" x 38" x 5" - Brown (P35)
	M72430-06-P08	EA	Cover - Dinette Bottom Cushion - 17.5" x 38" x 5" - Burgundy (P36)

EA Pad Asm. - Dinette - Left - Brown EA Pad Asm. - Dinette - Left - Burgundy

#### FABRICS, TRIMS AND PADS

Key	Pan Number		Description	1983 IC42°KG INDE	X.
	072333-08-000	YD	Fabric - Drapery	Floor Plan	A-1 - A-2
	072333-02-000	YD	Fabric - Drapery - Sheers	Accessories Group	A-3 - A-5
	072334-31-000	YD	Fabric - Drapery/Accent - Blue (P04, P34)		
	072334-32-000	YD	Fabric - Drapery/Accent - Brown (P05, P35)	Bath Group	A-6
	072334-30-000	YD	Fabric - Drapery/Accent - Burgund (P08, P36)	Chassis Group	8-A - 7-A
	072334-34-000	YD	Fabric w/Pattern - Upholatery - Blue (P04, P34)	Curtain, Cushion & Pad Group	A-9 - A-13
	072334-35-000	YD	Fabric w/Pattern - Upholstery - Brown (P05, P35)	Dinette Group	A-14
	072334-33-000	ΥÐ	Fabric w/Pattern - Upholstery - Burgundy (P08, P36)	Driver's Compartment Group	A-15 - A-18
	038421-01-000	YD	Fabric - Mattress Ticking	Electrical Group	A-17 - A-19
	072872-01-000	YĐ	Trim - Drapery	Exterior Body Group	A-20 - B-2
	052859-01-N01	FT	Trim Asm Accent	Galley Group	B-3 - B-4
	070502-01-000	YD	Vinyl - Non-Expanded - 12 Gauge Film	Heating & Air Conditioning Group	8-5
	057550-03-N07	EA	Button Asm Nail - #38 - 7/8" Shank - Vinyl	Interior Finish Group	B-6 - 6-7
	057550-05-N07	EA	Button Asm Nail - #38 - 3/8" Shank - Vinyl		B-8
	057093-01-N07	EA	Button Asm Covered #80 - Nail - Vinyl	LP Group	B-9 - B-10
	071127-03-P04	EA	Button Asm Square #85 - Blue (P34)	Lounge Group	
	071127-03-P05	EA	Button Asm Square #65 - Brown (P35)	Water & Sawage Group	B-11 - B-12
	071127-03-P06	EA	Button Asm Square #85 - Burgundy (P36)	Window, Vent & Exterior Door Group	B-13 - B-22
	075269-01-P04	EA	Button Asm Square #85 - w/3/4" Stud - Blue (P34)		
	075209-01-P05	EΑ	Button Asm Square #65 - w/3/4" St.: 4 - Brown (P35)		
	075269-01-P08	EA	Button Asm Square #85 - w/3/4" Stud - Burgundy (P36)		
	071848-09-F01	EΑ	Pad Asm End Cap - Dinette Overhead - Left - Vinyl		
	072442-01-P01	EΑ	Pad Asm Dinette - Right - Vinyl (P04, P05, P08)		
	072442-02-P01	EA	Pad Asm Dinette - Left - Vinyl (P04, P05, P08)		
	074549-01-P34	EA	Pad Asm Dinette - Right - Blue		
	074549-01-P35	ĒΑ	Pad Asm Dinette - Right - Brown		
	074549-01-P36	EA	Pad Asm Dinette - Right - Burgundy		
	074549-02-P34	EΑ	Pad Asm Dinette - Left - Blue		

# CURTAIN, CUSHION & PAD GROUP (CONTINUED)

#### BUCKET SEATS

Key	Part Number	U/M	Description
	072460-01-P04	EA	Ceat Asm - Youth Bed w/Left Armrest - Blue (P34)
	072460-01-P05	EA	Seat Asm Youth Bed w/Left Armrest - Brown (P35)
	072460-01-P06	EA	Seat Asm Youth Bed w/Left Armrest - Burgundy (P36)
	072460-02-PG4	EA	Seat Asm - Youth Bed w/Right Armrest - Blue (P34)
	072460-02-P05	EA	Seat Asm Youth Bed w/Right Armrest - Brown (P35)
	072460-02-P06	EA	Seat Asm Youth Bed w/Right Armrest - Burgundy (P35)
	070553-02-P04	EA	Cushion - Youth Bed Wedge - Blue (P34)
	070553-02-P05	EA	Cushion - Youth Bed Wedge - Brown (P35)
	070553-02-P06	EΑ	Cushion - Youth Bed Wedge - Burgundy (P36)
	M00784-05-PC4	EA	Cover - Seat Asm Bottom - Right or Left - Blue (P34)
	M00784-05-P05	EA	Cover - Seat Asm Bottom - Right or Left - Brown (P35)
	M00784-05-P06	EA	Cover - Seat Asm Bottom - Right or Left - Burgundy (P35)
	MG3784-66-P04	EA	Cover - Seat Asm Back - Right or Left - Blue (P34)
	M00784-06-P05	EA	Cover - Seat Asm Back - Right or Left - Brown (P35)
	M00784-06-P06	EA	Cover - Seat Asm Back - Right or Left - Burgundy (P36)
	071122-11-P04	EA	Armrest Asm Right - Blue (P34)
	071122-11-P05	EA	Armrest Asm Right -Brown (P35)
	071122-11-P06	EA	Armrest Asn., - Right - Burguildy (P36)
	071122-12-P04	EΑ	Armrest Asm Left - Blue (P34)
	071122-12-P05	EA	Armrest Asm Leit - Brown (P35)
	071122-12-P06	EA	Armrest Asm Left - Burgundy (P3f )
	071123-06-P04	EA	Cover - Armicst - Right or Left - Blue (P34)
	071123-06-P05	ĒΑ	Cover - Armrest - Right or Left- Brown (P35)
	071123-06-P06	EA	Cover - Armrest - Right or Left - Burgundy (P36)
	069651-01-P04	EA	Seat Asm Single Bucket - Low Back - Blue (P34)
	069651-01-P05	EA	Seat Asm Single Bucket - Low Sack - Brown (P35)
	069651-01-P06	EA	Seat Asm:Single Bucket -Low Back - Burgundy (P36)
	M00605-01-P04	EA	Cover - Back - Single Bucket - Low Back - Bitie (P34)
	M00605-01-P05	EA	Cover - Back - Single Bucket - Low Back - Brown (P35)
	M00605-01-PG3	EA	Cover - Back - Single Bucket - Low Back - Burgundy (P36)
	M00604-01-P04	ĒΑ	Cover - Bottom - Single Bucket - Low Back - Blue (P34)
	M00604-01-P05	EA	
	M00604-01-P06	EA	Cover - Bottom - Single Bucket - Low Back - Burgundy (P36)





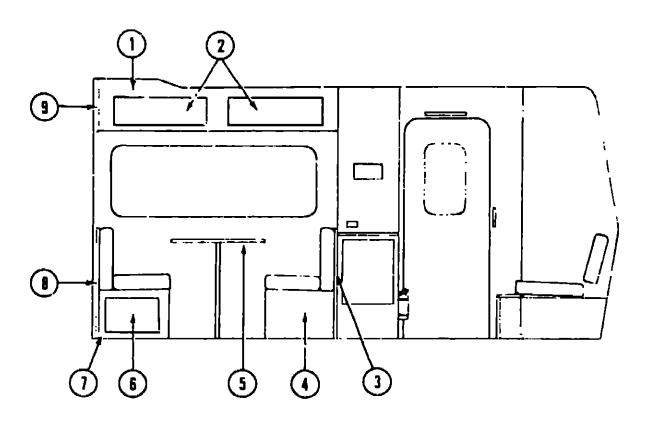






Key	Part Number	U/M	Description
1	029130-01-000	EA	Socket - Snap Fastener
2	029155-01-000	EA	Cap - Snap156" Dia. x .17" Barre
3	029156-01-000	ĒΑ	Socket - Snap Fastener
4	029092-01-000	EA	Stud - Nickel Finish
5	029093-01-000	EA	Eyelet - Nickel Finish

# DINETTE GROUP



#### 1983 ITASCA TABLE OF CONTENTS

IC420RG	A-1 - B-22
IC424rlB	B-23 - E-4
ICF26RB	E-5 - G-12
ICN33RU	G-13 · I-20

#### CONVENTIONAL DINETTE AND OVERHEAD CABINETRY

Key	Part Number	U/M	Description
í	073601-01-P01		Cabinet Asm Dinette Overhead - w/o Doors or Hardware
2	069852-46-P01	EA	Door Asm Dinette Overhead Cabinet - 10.2" x 35.1" - w/o Hardware
3	M01194-01-P01	ĒΑ	Cabinet Asm Dinette Back - Right
4	M00927-02-P01	EA	Cabinet Asm Dinette Seat - Right
5	M75195-01-P01	EA	Table Asm Dinette - w/o Hardware - Almond
6	069852-62-P01	EA	Door Asm Dinette Seat
7	M01183-01-P01	EA	Cabinet Asm Dinette Seat - Left
3	M00928-02-P01	EA	Cabinet Asm Dinette Back - Lett
9	971846-09-P01	EA	End Cap - Dinette Overhead Cabinet - Left
•	053200-05-000	EA	Bracket - Upper Wall Mount - 23.5" - Beige
••	053201-03-000	EA	Bracket - Table Mount - 23"
•	024275-05-000	EA	Rod - Table Lift - 8" x 23.5" - Beige
•	024281-G7-000	EA	Bracket - Lower Wall Mount - 22.12" - Beige
•	024276-05-000	EA	Leg Asin Table - Beige - 29.5"
••	064050-01-000	EA	Hinge - Table Leg
• •	024282-01-009	F.A	Brace - Table Leg
••	024283-01-000	EA	Clip - 1" O.D. Tube
•	049493-03-000		Catch - Table Leg - Mounts on Floor - Beige
•	064781-02-000	5A	
•	Not illustrated		•
••	The illustrated pa	arts bre	and own for this Item is provided on the Common Items Fiche.

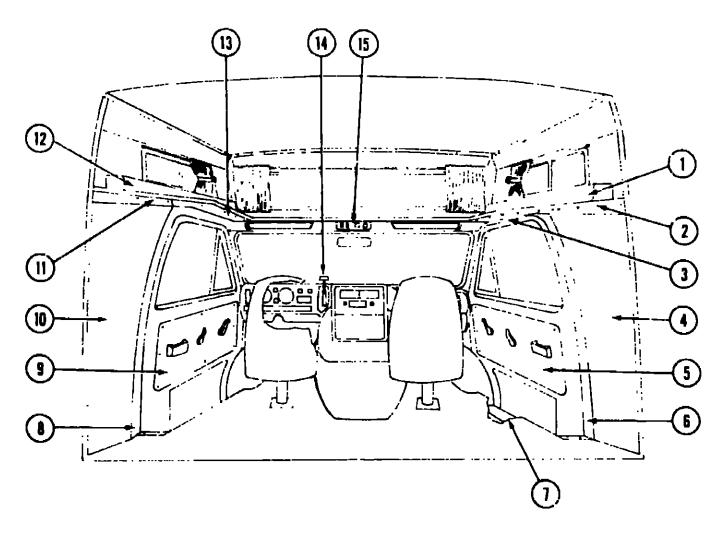
#### 1983 IC420RG INDEX

•
A-1 - A-2
A-3 - A-5
A-6
A-7 - A-8
A-9 - A-13
A-14
A-15 - A-16
A-17 - A-19
A-20 - B-2
B-3 - B-4
B-5
6-6 - B-7
B-8
B-9 - B-10
B-11 - 5-12
B-13 - B-22

A-13 A-14

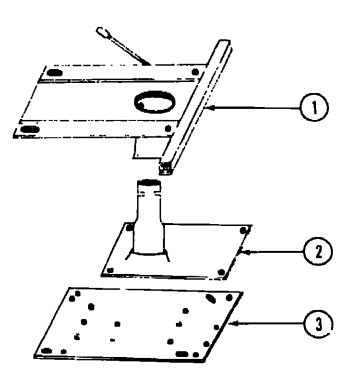
# DRIVER'S COMPARTMENT GROUP

# DRIVER'S COMPARTMENT GROUP (CONTINUED)



#### MISCELLANEOUS DRIVER'S COMPARTMENT COMPONENTS

Key	Part Number	U/k	Description
ī	057775-02-P01	EA	Cabinet Asm Head Board - Right
2	M56379-02-P01	EA	Panel Asm Sleeper Board
3	054014-02-P01	EA	Trìm Asm Over Door - Right - Beige Vinyl
•	054014-01-P31	EA	Trim Asm Over Door - Left - Beige Vinyl
4	075766-01-P01	EA	Panel Asm Wingwall Transition - Inner Right Hand
5	056567-02-PC1	EA	Side Panel - Cab Door - Right - Beige Vinyl
6	053955-02-F01	EA	Panel Asm Side - Right
7	044860-02-000	EA	Door Step Matt - Rubber - Black - Right Hand
•	044860-01-000	EA	Door Step Matt - Rubber - Black - Left Hand
8	053955 <b>-</b> 01-P01	EA	Panel Asm 3ide - Gas - Left
•	053955-03-P01	EA	Panel Asn: Side - Diesel - Left
9		EA	Side Panel - Cab Door - Left - Beige Vinyl
10	075766-02-P01	EA	Panel Asm Wingwall Transition - Inner Left Hand
11	052859-01-P01	FŤ	Accent Trim - Beige Vinyl
12	<del>_</del> .	EA	Cabinet Asm Head Board - Left
13		EA	Headliner Asπ Beige Vınyl
14	701 <b>5</b> 31-01-000	EA	Shifting Knob and Button - Transmission Control
•	701632-01-600	EA	Retainer - Shitting Knob - Transmission Control
15	049360-11-000	ĒA	Console - Overhead (Voltmeter, Battery Switch and Light)
•	049360-13-000	EA	Console - Overhead (Dome Light)
•	049360-10-700	EA	
•	056288-01-000	EA	Dome Light Asm.
•	024461-01-000	EA	Switch - Battery
•	024462-01-000	EA	
•	024976-01-000		Switch - Generator w/o Circuit Board
-	024459-03-000		Gauge - Voltmeter
•	031035-01-000	EA	0
•	072341-01-710	EA	Control Asm Heater A/C - A R A
•	Not illustrated		



#### BUCKET SEAT PEDESTAL AND SEAT BELTS

Key	Part Number	U/M	Description
1	069585-06-000	EA	Plate - Top - P. Jestal Asm Single - Bucket Seat
2	069585-03-000	EA	Plate - Sub - iredestal Asm Bucket Seat
3	069585-02-000	EA	Plate - Base - Pedestal Asm Bucket Seat
•	069585-05-200	EA	Hardware Kit - Boit/Acorn Nut - 4 ea Pedestal Asm.
•	007019-01-000	EA	Belt Asm Seat - 2" x 84" - Black
•	041322-01-000	EA	Washer - Flat 15/32" I.D. x 2 3/8" O.D Seat Belt
•	007021-01-000	EA	Belt Asm Seat - 2" x 90" - Black
•	007222-01-000	EA	Belt Asm Seat - 2" x 60" - Black
•	043910-01-000	EA	Bracket Asm Seat Belt
•	058375-01-000	EA	Bracket - Seat Belt - Washer
•	069246-01-000	EA	Adjuster Asm Seat - w/Lock
•	069246-02-000	EA	Adjuster Asm Seat - w/o Lock
•	056271-02-000	EA	Beit Asm Seat - 2" x 72" - Black
•	068601-01-000	EA	Recliner Drive - Single Bucket - Driver
•	068601-02-000	EA	Recliner Drive - Single Bucket - Passenger
•	Not illustrated		•

## 1983 ITASCA TABLE OF CONTENTS

C420RG	A-1 - B-22
C424RB	B-23 - E-4
ICF26RB	E-5 - G-12
ICN33RU	G-13 - I-20

#### 1983 IC420RG INDEX

Floor Plan	A-1 - A-2
Accessories Group	A-3- A-5
Bath Group	A-6
Chassis Group	A-7 - A-8
Curtain, Cushion & Pad Group	. <b>A-9</b> - A-13
Dinette Group	A-14
Driver's Compartment Group	A-15 - A-16
Electrical Group	A-17 - A-19
Exterior Body Group	A-20 - B-2
Galley Group	B-3 - E -4
Heating & Air Conditioning Group	B-5
Interior Finish Group	B-6 - B-7
LP Group	B-8
Lounge Group	B-9 - B-10
Water & Sewage Group	B-11 - B-12
Window, Vent & Exterior Door Group	B-13 - B-22

•

# **ELECTRICAL GROUP**

#### BULBS

			BULBZ
Key	Part Number	U/M	Description
,	037935-01-000		Bulb - 1157
	063914-01-000		Bulb - 1139
	008103-01-000	EA	Bulb - 53
	009213-01-000	EA	Bulh - 57
	008214-01-000	EA	Bulb - 67
	008215-01-000	EA	Bulb - 1603
	008216-01-000	EA	Buib - 1034
	C08217-01-000	EA	Bulb - 1073
	008218-01-000	ĒĀ	Bulb - 1141
	008220-01-000	EA	Bulb - 12V - 25W
	036196-01-000 067479-01-000	EΑ	Bulb - 194
	056288-02-000	EA EA	Bulb - 1076 - 12V - 1 80 Amp. Bulb - 9431808
	030200-02-000	EA	Pain - 240 1000
			FUSES AND CIRCUIT BREAKER
Key	Part Number	U/M	Description
	056473-02-000	FΛ	Fuse - Slow Blow - 5 Amp - 32 Volt Capacity
	056473-01-000	EΑ	Fuse - Slow Blow - 6 1/4 Amp
	008233-01-CO	EΑ	Fuse - 12 Voit - E Amp.
	008234-01-000	ĒΑ	₹use - 12 Volt - 10 Amp.
	046893-01-000	EA	Fuse - 12 Voit - 13 Amp.
	009235-01-000	EA	Fuse - 12 Voli - 15 Amp.
	008236-01-000	EA	Fuse - 12 Volt - 20 Amp.
	008248-01-000	EA	Fuse - 110 Volt - 30 Amp AGU
	008252-01-000 062901-02-000	EA EA	Fuse - 110 Vol1 - 50 Amp.
	062901-05-000	EA	Fuse - Automotive - 5 Amp. Fuse - Automotive - 15 Amp.
	008208-01-000	EA	Circuit Breaker - 12 Volt - 40 Amp.
	008211 01-000	EA	Circuit Breaker - 12 Volt - 6 Amp.
	008268-01-000	EA	Circuit Breaker - 12 Volt - 30 Amp. w/Mount
	033573-02-000	EA	Circuit Breaker - 12 Volt - 15 Amp. w/Mount
	033573-01-000	EΑ	Circuit Breaker - 12 Volt - 20 Amp. w/Mount
	040251-01-000	EA	Circuit Breaker - 110 Volt - 20 Amp. TQL
	071279-01-000	EA	Circuit Breaker - 120 Vo.t - 15/30 Amp. 120 Volt
	008273-03-000	EA	Circuit Breaker - 15/20 Amp. TQL
	008299-01-000 008297-01-000	ÉA	Circuit Breaker - 115 Amp TQL
	008293-01-000	EA EA	Circuit Breaker - 120 Amp. TOL
	071279-02-000	EA	Circuit Breaker - 130 Amp. TQL Circuit Breaker - 15/15 Amp - 120 Volt
	071279-03-000	EA	Circuit Breaker - 15/13 Amp 120 Volt
	071279-04-000	EA	Circuit Breaker - 30 Amp 120 Volt
	071279-05-000	EA	Circuit Breaker - 20 Amp 120 Volt
	071280-01-000	EA	Circuit Bieaker Blank
			PVPPAIANTIALINA
V.	See North		EXTERIOR LIGHTS
Key	Part Number 007309-01-000	U/M EA	
	058032-01-000	EA	
	059036-01-000	EA	Bracket - Tail Lamp
	059540-01-000	EA	
	062742-04-000	EA	
	062740-04-000	EA	Wedge - Tail Lamp - Off White - Right
	042405-03-000	EA	Base - Rectangular Clearance Light
	042405-01-000	EA	Lens - Clearance Light - Red w/Rellex
	042405-04-000	EA	Lens - Clearance Light - Red w/o Reflex
	042405-02-000	EA	
	042405-05-000	EA	
	058330-01-000 058330-02-000	EA EA	
	048017-01-000	EA	

# **ELECTRICAL GROUP (CONTINUED)**

#### INTERIOR LIGHTS

Key	Part Number	U/M	Description
	033508-02-000	EA	Light - Dome - Ivory - 1 Bulb - US - Progressive Dynamics, Inc.
	033508-03-000	EA	Light - Dome - Ivory - 1 Bulb - CSA - Progressive Dynamics, Inc. Light - Dome - Ivory - 2 Bulb - US - Progressive Dynamics, Inc. Light - Dome - Ivory - 2 Bulb - CSA - Progressive Dynamics, Inc.
	033509-02-000	EA	
	033509-03-000	EA	
	061424-01-000	EA	Light - 12 V Receptable - Aisle - IP
	053346-01-000	EA	Light - High Intensity - Brown
	007309-01-000	EA	Light - Step Well
	072353-01-000	EA	Light - Reading - Single - 350° Swivel - Silver
	072353-02-000	EA	Light - Reading - Double - 360° Swivel - Silver
	056288-01-000	EA	Light - Dome (Drivers Compartment)
			. ,

			WIRE, SWITCHES AND RECEPTACLES
Key	Parl Number	U/M	Description
	008024-01-000	FT	Wire - 18.5 Bonded - Orange/White/Yellow/Blue/Brown
	008025-01-000	FT	Wire - 18.5 Bonded - Orange/White/Yellow/Blue/Green
	008028-01-000	FT	Wire - 18 5 Bonded - Blue/Red/Yellow/Orange/White
	008030-01-000	FT	Wire - 18.4 Bonded - Red/Blue/Orange/Green
	008250-02-000	EΑ	Fuse Holder - In Line - 15 Amp.
	008277-01-000	EA	Holder - Fuse - Black - Pane; Mount
	006077-01-020	EA	Plaque - Compressor Switch
	046885-01-000	EA	Plaque - Mounting Switch
	008054-01-000	EA	Cord - Power - 10-3 30 Amp 25' - UL
	008052-01-000	EA	Cord - Power - 10-3 30 Amp 25' - CSA
	024571-03-000	EA	Cover Plate - Receptacle - Jumbo Plastic - Brown
	024571-04-000	EA	Cover Plate - Receptacle - Jumbo Plastic - Ivory
	008158-01-000	EA	Cover Plate - Receptacle - Single - Plastic - Brown
	008164-01-000	EA	Cover Plate - Switch - Brown
	006050-01-000	EA	TV Jack - Ivory
	058028-01-000	EA	Connector - Pigtail - Clear - Nylon
	008162-01-000	ĒΑ	Switch - Double Toggle - Spade Brown
	008163-01-000	EA	Switch - Toggle Brown
	008195-01-000	EA	Switch - Push Button - 12 Volt
	056264-01-000	EA	Switch - Leaf Actuator
	063912-01-000	EA	Relay - Canister Spot w/Ground
	069238-01-000	EΑ	Cover - Electrical - 4 x 4 Box
	008058-01-000	EA	Adapter - Power Cost
	024924-02-000	ΞA	Recaptacle - Power Cord
	053126-01-000	EA	Receptacle - Ground Fault Interrupter - 125 Volt - Ivory
	053126-02-000	EΑ	Receptable - Ground Fault Interrupter - 125 Volt - Brown
	058707-01-000	EA	Receptacle - Single - Brown
	058708-01- <b>JO</b> O	EA	Receptacle - Duplex - Biogram
	058708-02-000	EA	Receptacie - Discex - Ivory
	008157-01-000	EA	Receptacle - Duplex - Brow-, (Exterior Backwall)
	G58048-01-000	EA	Cover - Electrical Box - 4.5" x 2.75" - Rain Tight (Exterior)
	008294-01-000	EA	Cover - Steel - Flat Blank 4" x 4"
	008288-01-000	ĖΑ	Box - Electrical - Plastic - 3" x 3.5"
	008289-01-000	EA	Box - Electrical - Steel - 4 > 4 - 1/2 & 3/4 UL
	058049-C1-000	EA	Box - Electrical - 2" x 3" x 2.25" - Steel
	064398-01-000	EA	Housing Asm Trailer Receptacle
	064399-01-000	ĖΑ	Housing Asm Trailer Pin
	064450-01-000	EA	
	035417-01-000	EA	<u> </u>
	054532-01-000	EA	
	031968-01-000	EA	
	035290-17-000	EA	
	054865-01-000	ĖA	
		,	

# 1983 ITASCA TABLE OF CONTENTS

IC420RG	A-1 - B-22
IC424RB	B-23 - E-4
ICF26AB	E-5 - G-12
ICN33RU	G-13 - I-20

Floor Plan	A-1 - A-2
Accessories Group	A-3 - A-5
Bath Group	A-6
Chassis Group	A-7 - A-B
Curtain, Cushion & Pad Group	A-9 - A-13
Dinette Group	A-14
Driver's Compartment Group	A-15 - A-16
Electrical Group	A-17 - A-19
Exterior Body Group	A-20 - B-2
Galley Group	P-3 - B-4
Heating & Air Conditioning Group	B-5
Interior Finish Group	B-6 - B-7
LP Group	B-8
Lounge Group	B-9 - B-10
Water & Sewage Group	B-11 - B-12
Window, Vent & Exterior Door Group	B-13 - B-22
Times in Territ & Exterior Door Group	D-13 - D-22

# **ELECTRICAL GROUP (CONTINUED)**

# MISCELLANEOUS ELECTRICAL COMPONENTS

LUY	Pari Mumber	U/M	Description
	047338-03-000	EA	Isolator - Dual Battery - 70 Amp
	06373 <del>9</del> -01-000	EA	Battery - 12 Volt - 80 Amp. Gould
	008188-01-000	EA	Solenoid - Dual Battery - Relay
	039950-01-702	EA	Circuit Board - Control Center
	024459-03-000	EA	Gauge - Voltmeter - w/o Bracket
	031035-01-000	EA	Gauge - Hourmeter - Generator
	024460-03-000	ĒΑ	Gauge - Vacuum - w/o Brack-
	039861-01-000	EA	Sending Unit Kit - Wemac
	048812-12-000	EA	Refrigerator Sensor - Refrigerator Alarm
	C48812-04-000	EA	Control Panel - Basic
	048812-09-000	EΑ	
	072351-03-000	EA	Control Panel - Insert - w/LP Gauge - Digital Alarm - Refrigerator Alarm
	072351-01-000	EA	Control Panel Complete - Digital Alarm - LP Gauge
	022755-01-000	EA	Control Panel Complete - Digital Alarm - LP Gauge - Refrigerator Alarm
			Cover - Control Panel - Plastic
	067762-01-000	EA	Convertor - 40 Amp. w/Charger
	024461-01-000	ĘΑ	Switch - Dual Battery
	071278-02-000	EA	Control Center - 32 Amp.
	052367-01-000	EA	Lighter Asm Cigarette

#### EXTERIOR BODY GROUP

#### SEALANTS, ADHESIVES AND FASTENERS

Key	Part Number	U/M	Description
	034552-05-000	EA	Sealant - Off White Silicone
	034552-04-000	EA	
	034552-02-000	EA	Sealant - Clear Silicone
	069637-01-000	EA	
	004346-02-000	EA	Sealant - White Silicone
	009200-01-000		Tape - Furnace - 1.5"
	004353-01-000	FT	Tape - Gasket125" x .75" - White
	002825-01-000	FT	Weather Stripping - Roof Vent
	002337-01-000	EA	Adhesive - 3M - 1300 Tube
	004005-01-000	GL	
	004020-01-000	QT	
	D00G66-08-12R	EA	Screw #8 - 18 x .75" SDPH - Beige
	000G66-08-16S	EA	Screw #8 - 18 x .75" SDPH - Off White
	000G64-08-16R	EA	Screw #8 - 18 x 1" SDPH - Beige
	000G64-08-16S	EA	Screw #8 - 18 x 1" SDPH - Off White
	000G64-08-16M	ĒΑ	Screw #8 - 18 x 1" SDPh - Gray
	053766-01-000	EA	Bedding Compound - Tube Black - Schnee Morehead
	053766-02-000	EA	Bedding Compound - Tube White - Schnee Morehead
	035628-01-000	EA	Fastener - Blind Well Nut
	069640-01-000	FT	Tape25" Bead x 20' - Gray - 3M
	Of 3640-02-000	FT	Tape - : x .125" x 30' - Gray - 3M
	069640-03-000	FT	Tape75" x .125" x 30' - Gray - 3M
	069640-04-000	FT	Tapo - 2" x .09" x 45' - Gray - 3M
	069640-05-000	FT	"ape - 2.5" x .09" x 50' - Gray - 3M
	038886-01-000	EA	Tape - Butyl31" x .31" x 148" - Windshield

# MISCELLANEOUS EXTERNALLY MOUNTED PARTS

Key	Part Number	U/M	Description
~ •	01 1129-U1-000	EÁ	Plumbing Seal - Roof Vent - 1.5"
	048817-01-000	EA	Assist Handle - w/Light
	048817-01-700	ĒΑ	Lens - Assist Handle
	010230-02-000	EA	Fill - City Water - Recessed - Off White
	058808-01-000	EA	Water Fill - Lockable - White
	063303-04-000	EA	Shroud - Fuel Fill
	072447-01-000	EA	Shroud - Fuel Fill - Lower
	072309-02-000	EA	Shroud - Fill Neck
••	The illustrated par	rts brea	ikdowr. for this item is provided on the Common Items Fiche

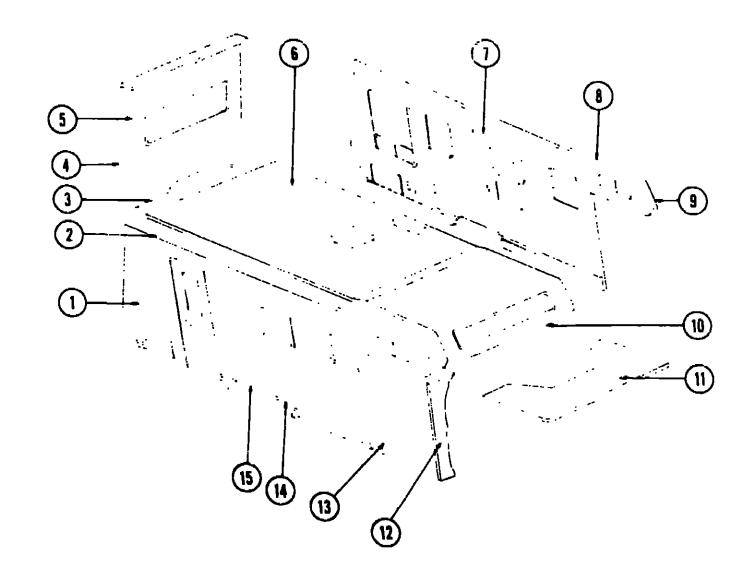
#### 1983 ITASCA TABLE OF CONTENTS

IC420RG	A-1 - B-22
IC424RB	B-23 - E-4
ICF26RB	E-5 - G-12
ICN33RU	G-13 - J-20

-loor Plan	A-1 - A-2
Accessories Group	A-3 - A-5
Bath Group	A-6
Chassis Group	A-7 - A-8
Curtain, Cushion & Pad Group	A-9 - A-13
Dinette Group	A-14
Driver's Compartment Group	A-15 - A-16
Electrical Group	A-17 - A-19
Exterior Body Group	A-20 - B-2
Galley Group	B-3 - B-4
Heating & Air Conditioning Group	B-5
Interior Finish Group	B-6 - B-7
LP Group	B-8
Lounge Group	B-9 - B-10
Water & Sewage Group	B-11 - B-12
Window, Vent & Exterior Door Group	B-13 - B-22
•	

# EXTERIOR BODY GROUP (CONTINUED)

# EXTERIOR BODY PANELS AND SHEET ALUMINUM



Key	Part Number	U/M	Description				
ī	M01125-02-P04	EA	Sidewall Asm Right	Key	Part Number	U/M	Description
2	042170-03-000	EA	Trim - Contour - Roof - Rear Right - Off White	12	058729-01-P01	EΑ	Wingwall Asm Right
•	042170-04-000	EA	Trim - Contour - Roof - Rear Left - Off White	•	058729-02-P01	EA	Wingwall Asm Left
3	050630-03-000	EA	Trim - Backwall - Lower - Left or Right	13	036176-09-000	EA	Trim - Corner - Wingwall - Right
4	039964-01-000	EA	Trim - Contour - Backwall - Right - Off White	•	036476-10-000	ĒA	Trim - Corner - Wingwall - Laft
•	039964-02-000	EA	Trim - Contour - Backwall - Left - Off White	14	059576-05-000	EA	Feature Strip - Extr. Alum 14' Off White
5	M01130-02-P01	EA	Backwall Asm.	•	001030-02-003	EA	Insert - Faa'ure Strip - 17' - Stucco - Off White
6	M65474-01-P01	EA	Roof Asm.	•	009731-01-000	EA	End Cap - Feature Strip
•	058146-01-700	EA	Roof Section - Cab Over to First Seam	•	041746-01-070	FT	Extr. Vinyl - Bubble Set Wingwall
7	M01124-02-P04	EA	Sidewall Asm Left (P34)	15		EA	Trim - Wheel Well - 'Brur - Left or Right
7	M01124-02-P05	EA	Sidewall Asm Left (P35)	•	202792-01-663	EA	Extrusion - Contour Trim - 222"
7	M01124-02-P06	EA	Sidewall Asm Left (P36)	•	039155-28-006	EA	Alum Off White - Mesa II024" x 48" x 360"
-	056240-01-000	ĒÀ	Trim - Contour Book Front Circle Course	•	039155-28-003	ĒĄ	Alum Off White - Mesa II024" x 36" x 360"
8	056240-02-000	EA	Trim - Contour - Roof - Front Right - Off White	•	039155-28-007	EA	Alum Off White - Mesa II024" x 12" x 360"
•	052799-01-000	EA	Trim - Contour - Roof - Front Left - Off White	•	039155-08-001	EA	Alum - Off White Growbound Dealer And Con-
9	052799-02-000	ĒĀ	Trim - Contour - Sleeper - Right - Off White	•	001018-01-024	EA	Alum Off White - Greyhound Design - 48" > 96"
10		EA	Trim - Contour - Sleeper - Left - Off White	•	044487-01-001	ĒÀ	Alum Off White - No Design - 48" x 96"
11	M56379-02-P01	EA	Trim - Sleper Board - Front	•	000868-01-000	SF	Alum Mill Finish - No Design (Roof) - 96" x 360"
• •	M-9001 8-06-LA I	EΛ	Sleeper Board Asm.	-	000870-01-000	SF	Styrcfoam75" x 24" x 96"
				\-21 ·	Not illustrated	31	Styrofoam - 1.5" x 24" x 96"

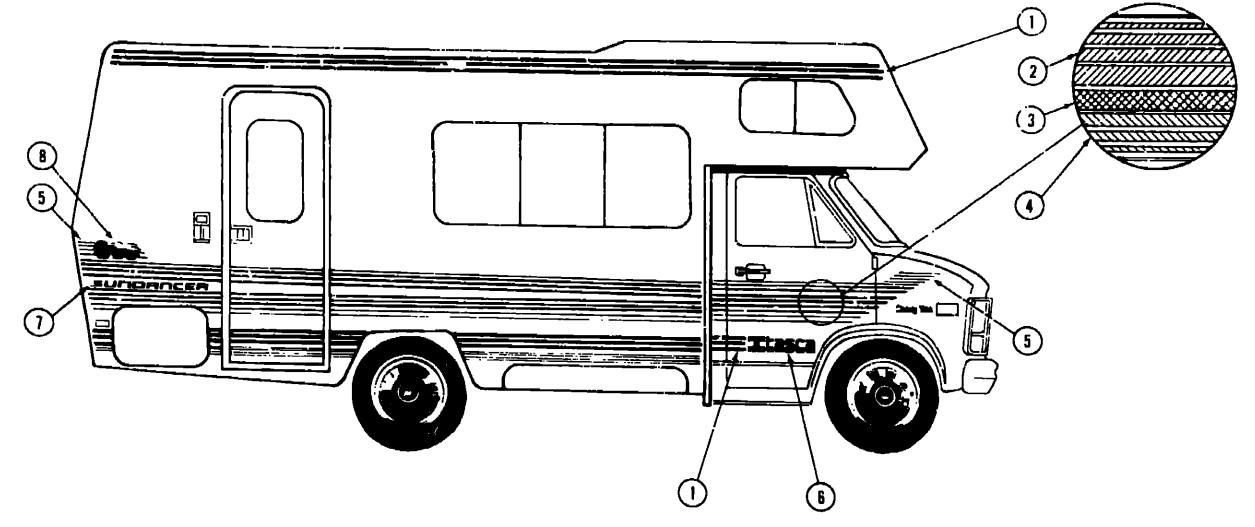
# 1983 ITASCA TABLE OF CONTENTS

IC420RG	A-1 - B-22
IC424RB	B-23 - E-4
ICF26RB	E-5 - G-12
ICN33RU	G-13 - I-20

Floor Plan	A-1 - A-2
Accessories Group	A-3 - A-5
Bath Group	<b>A-</b> 6
Chassis Group	A-7 - A-8
Curtain, Cushion & PaJ Group	A-9 - A-13
Dinette Group	A-14
Driver's Compartment Group	A-15 - A-16
Electrical Group	A-17 - A-19
Exterior Body Group	A-20 - B-2
Galley Group	B-3 - B-4
Heating & Air Conditioning Group	B-5
Interior Finish Group	B-6 - B-7
I.P Group	B-8
Lounge Group	B-9 - B-10
Water & Sewage Group	B-11 - B-12
Window, Vent & Exterior Door Group	B-13 - B-22
The same of the sa	U- 13 - D-22

# EXTERIOR BODY GROUP (CONTINUED)

#### LABELS, DECALS AND EXTERIOR PAINT



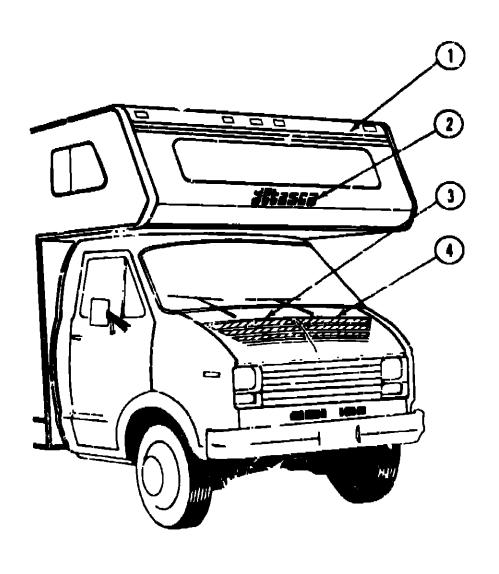
## 1983 ITASCA TABLE OF CONTENTS

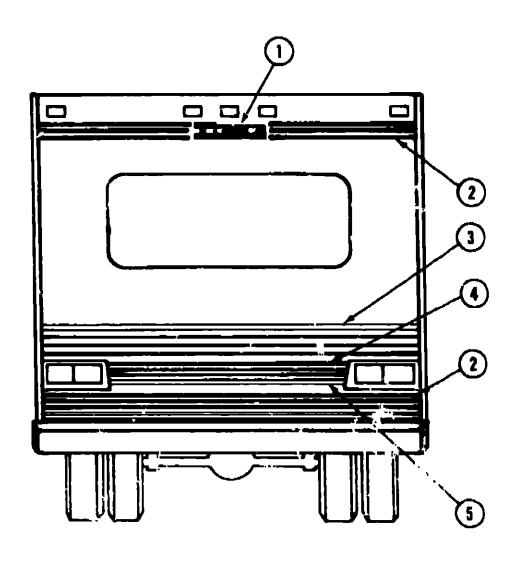
IC420RG	A-1 - B-22
IC424RB	9-23 - E-4
ICF26RB	Ė-5 - G-12
ICN33RU	G-13 - I-20

Floor Plan	A-1 - A-2
Accessories Group	A-3 - A-5
Bath Group	A-6
Chassis Group	A-7 - A-8
Curtain, Cushion & Pad Group	A-9 - A-13
Dinette Group	A-14
Driver's Compartment Group	A-15 - A-16
Electrical Group	A-17 - A-19
Exterior Body Group	A-20 - E-2
Galley Group	B-3 - B-4
Heating & Air Conditioning Group	<b>B-</b> 5
Interior Finish Group	C-6 - B-7
LP Group	B-8
Lounge Group	B-9 - B-10
Water & Sewage Group	B-11 - B-12
Window, Vent & Exterior Door Group	B-13 - B-22

# EXTERIOR BODY GROUP (CONTINUED)

### EXTERIOR BODY GROUP (CONTINUED)





#### 1983 ITASCA TABLE OF CONTENTS

IC420RG	A-1 - B-22
IC424RB	B-23 - E-4
ICF26RB	E-5 - G-12
:CN33RU	G-13 - I-20

## 1983 IC420RG INDEX

Floor Plan	A-1 - A-2
Accessories Group	A-3 - A-5
Bath Group	A-6
Chassis Group	A-7 - A-8
Curtain, Cushion & Pad Group	A-9 - A-13
Dinette Group	A-14
Driver's Compartment Group	A-15 - A-16
Electrical Group	A-17 · A-19
Exterior Body Group	A-20 - B-2
Galley Group	B-3 - B-4
Heating & Air Conditioning Group	B-5
Interior Finish Group	B-6 - B-7
LP Group	B-8
Lounge Group	B-9 - B-10
Water & Sewage Group	B-11 - B-12
Window, Vent & Exterior Door Group	B-13 - B-22

#### FRONT DECALS

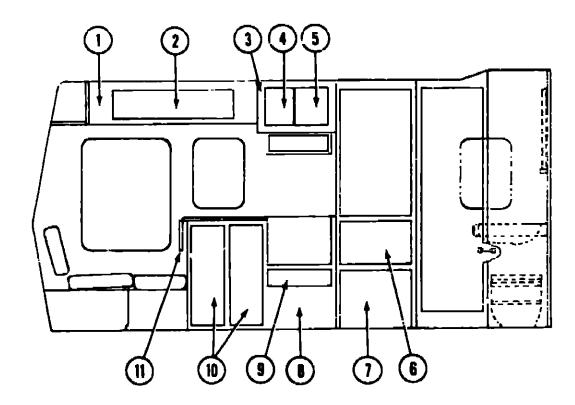
(ey	Part Number	U/M	Description
ī	069245-05-000	FT	Film - Multi-Stripe - 3.70" x 150' - Gold/Light Blue Metallic/Black (P04, P34);
1	063245-06-000	FT	Film - Multi-Stripe - 3.70" x 150" - Gold/Red/Brown Metallic/Black (P05, P35)
1	069245-07-000	FT	Film - Multi-Stripe - 3.70" x 150' - Gold/Burgundy Metallic/Black (P06, P36)
2	069227-04-000	EΑ	Decal - Logo - "Itasca" - 3.70" x 15 82"
3	073711-01-000	EA	Decal - Hood - Right - Gold Metallic/Black
4	073711-02-000	EA	Decal - Hold - Left - Gold Metallic/Black

(6)	Part Mumber		<b>Description</b>	Ŀ
1	069227-04-000	EA	Decal - Logo - "Itasca" - 3.76" x 15.82"	E
2	069245-05-000	FT	Film - Multi-Stripe - 3.70" x 150' - Gold/'.ight Blue Metallic/Black (F04, P34)	E
2	069245-06-000	FT	Film - Multi-Stripe - 3.70" x 150" - Gold/Red/Brown/Metanic/Black (P05, P35)	(
_	000016 07 000	CT	Film - Multi-Stripe - 3.70" x 159' - Gold/Burgundy Metallic/Black (P06, P36)	ł
- 2	069245-07-000	FT		- 1
3	073704-01-000	FΤ	Film - Multi-Stripe - 4.31" x 150' - Gold Metallic	
4	041273-54-000	FT	Decal - Striping - 1.25" - Black	
5	073703-01-000	FT	Film - Multi-Stripe - 3.66" x 150' - Light &: Metallic (P04, P34)	ı
5	G73703-U2-000	FΪ	Film - Multi-Stripe - 3.06" x 150' - Red/Brown Metallic (P05, P35)	١
5	073703-03-000	FT	Film: - Multi-Stripe - 3.06" x 150" - Burgundy Metallic (P06, P36)	,

REAR DECALS

B-1 B-2

# GALLEY GROUP



#### GALLEY CABINGTOY

Key	Part Number	U/M	Description
1	073597-01-P01	EA	Cabinat Asm Galley Overhead - w/o Doors or Hardware
2	0696 :2-46-P01	EA	Door Asm Galley Overhead Cabinet - 10.2" x 35.1" - w/o Hardy: '8
3	M73/:00-01-P01	EA	Cabinet Asm Microwave - w/o Doors or Hardware
·	073 21-05-P01	ĒA	Door Asm Microwave Cabinet - 11.6" x 15.8" - Left - w/o Hardware
·	073521-06-1901	EA	Door Asm Microwave Cabinet - 11.6" x 15.8" - Right - w/o Hardware
<b>'</b> 3	069852-44-P01	EA	Door Asm Refrigerator Cabine: - 14.6" x 23.3" - w/o Hardware
į	M73918-7 P01	EA	Access Panel - Refrigerator Cabinet - 19.9" x 23.3" - 19/0 Hardware
8	M73599-01-P01	E.A	Cabinet Asm Galley - w/o Countertop, Doors, Drawer or Hard#=re
•	1401153-01-P01	E.A	Countertop Asm Galley Cabinet - Almond
9	069852-48-P01	EA	Door Asm Galley Cabinet - 15 3" x 21 9" - w/o Hardware
10	069852-45-P01	EA	Door Asm Galley Cabinet - 11.7" x 31.5" - w/o Hardware
11	065529-01-P01	EA	Extension Asm Galley Countertop - w/o Hardware - Almond
•	059915-01-P01	EA	Drawer Asm Galley Cabinet - 10" x 5" x 20" - Deep
•	059915-02-P01	EA	Drawer Asm Galley Cabinet - 10" x 5" x 14" - Deep
	059915-05-P01	EA	Drawer Asm Galley Cabinet - 10" x 5" x 12" - Deep
•	Not illustrated		-

# GALLEY GROUP (CONTINUED)

## GALLEY HARDWARE AND APPLIANCES

Key	Part Number	U/M	Description
-	053424-04-P01	EA	
	068615-01-009	EA	
**	011053-01-000	EA	
••	011053-02-000	EA	
	066437-01-000	EA	
• •	011053-01-700	EA	
	058334-01-000	EA	Was.ebasket - 3 3/4" x 7" x 10" - White Rubbermaid
	G58 178-01-000	EA	
	009049-01-000	ΕA	Support - Drop Leaf Table
	058841-01-P01	EΑ	
	064473-02-C00	EA	Refrigerator - AC/DC/Gas - Norcold 6'
	052771-02-000	EA	Microwave Oven - Magic Chef - MW207
	053287-07-000	EA	Bracket Asm Microwave - Right
	053287-08-000	EA	Bracket Asm Microwave - Left
	055282-03-000	EA	Range - 4 Burner - Small Oven - Magic Chef
	749045-01-740	EA	Cover - Stovetop - Bifold - Chrome - Magic Chef
••	049930-03-000	EA	Hood - Stove - w/Black Face - Powered - US
	053333-01-000	£Α	Hood - Stove - w/Black Face - Non-Powered
4.0	052932-01-M1C	EA	Hinge Kit - Cabinet Door - Antique Brass
	009059-01-000	EA	
	074490-02-R10	EA	Spice Rack - Oak
	074491-02-R10	EA	Magazine Rack - Oak
	074951-01-000	EA	Cutting Board - Maple
•=	0578 <b>96-</b> C1-000	EA	Latch - Hidden - Cabinet Door
• •	057896-02-000	EΑ	
	047744-01-000	EA	Kit - Drawer Guide - Plastic
	054450-01-000	EA	Level - Refrigerator
	037688-01-000	EA	Rail - Drawer Guide - Steel
	059753-01-000	EA	Slide - Drawer - Left
	059753-02-000	EA	Slide - Drawer - Right
	009049-01-000	EA	
	The illustrated p	arts bre	akdown for this item is provided on the Common Items Fich

### 1983 ITASCA TABLE OF CONTENTS

IC420RG	ઠ-1 - B-22
IC424RB	6-23 - E-4
ICF26RB	E-5 - G-12
ICN33RU	G-13 - I-20

# 1983 IC420RG INDEX

loor Plan	A-1 - A-2
Accessories Group	A-3 - A-5
Bath Group	A-6
Chassis Group	A-7 - A-8
Curtain, Cushion & Pad Group	A-9 - A-13
Dinette Group	A-14
Driver's Compartment Group	A-15 - A-16
Electrical Group	A-17 - A-19
Exterior Body Group	A-20 - B-2
Galley Group	B-3 · B-4
Heating & Air Conditioning Group	B-5
nterior Finish Group	B-6 - B-7
בP Group	B-8
Lounge Group	B-9 - B-10
Water & Sewage Group	B-11 - B-12
Window, Vent & Exterior Door Group	B-13 - B-22

B-3

#### **HEATING & AIR CONDITIONING GROUP**

#### FURNACES AND ROOF AIR CONDITIONER

ley	Part Number	U/M	
•	075695-D1-000	EA	Furnace - 24,000 BTU - w/Direct Ignition - NT-24S
	009198-01-000	FT	Duct - Flexible - 4" I.D. x 25"
	056464-01-000	EA	Register - 4" Dia Plastic - w/Damper
	056464-02-000	EA	Register - 4" Dia Fiastic - w/o Damper
	009200-01-000	EA	Tape - Furnace - 1 1/2"
	023146-01-000	EA	Clamp - Screw Type - 4"
	069633-01-705	EA	Vent Packags - Furnace - Suburban
	069634-01-723	EA	Thermostat - Wall Mount - Suburban
	073743-01-000	EA	Shroud Asm Ceiling - Inside - Roof Air Cool Only - 13,500 BTU - Coleman
	073744-01-000	EA	Shroud Asm Ceiling - inside - Roof Air Heat and Cool - 13,500 BTU - Coleman
	073742-01-000	EA	Air Conditioner - 110 Volt - Roof Mount - 13,500 BTU Rotary

#### AUTOMOTIVE HEATER AND AIR CONDITIONER

N	Part Number	U/M	Description
	074025-01-000		A/C - Compressor Mount Package - 350 C.I D.
	072343-01-000		A/C - Compressor/Clutch - Sankyo 510
	073716-01-000	EA	A/C - Condenser Asm "C" - Tube O
	074027-01-000	EA	A/C - Evaporator Asm Cutaway
	056779-01-000	EA	
		EA	Control Asm Heater - 3 Speed
	055279-01-000	EA	Control Asm Heater A/C - 3 Speed
	U55280-01-(¥.0	E۸	Switch - Fan - 3 Speed - Control Asm Heater & A/C
	007076-01-700	FT	
	007108-01-000	FT	Hose - Heater - 5/8" I.D. SAE 20R3
	007261-01-700	F٦	Hose - Flexible PVC - 2 1/2" I.D.
	062401-04-000	EΑ	
	033258-01-000	EA	Hose - Refrigerant50" I.D. x 34.50"
	031960-01-060	EΑ	
	031961-02-05/	÷.	Hose - Refrigerant31" I.D. x 19"
	049401-01-0t:.z		Heater Ash Rear - Auxiliary
	049101-01-70	ΞA	Valve - Water Control (Aux. Heater)
	0494(-1-01-701	EA	Control Canie (Aux Heater)
	040401-01-702	EA	Motor Asa. (Nux. Heater)
	049401-01-703	EA	Heater Core (Aux Heater)
	049401-01-704	ĒΑ	Switch (Aux. Heater)
	058906-02-000	EA	Control Panel - Beige - (Auxiliary Rear Heater)
	058906-01-000	EA	Control Panel - Brown (Auxiliary Rear Heater)

#### INTERIOR FINISH GROUP

FT Molding - Outside Corner - .50" - Birch

Welting - Light Brown

FT T-Molding - .75" - Light Brown

FT Molding - Reverse Cove - White

FT U-Channel - 1.125" - Light Brown

FT Insert - Vinvl - Style and Rail Door

FT Extrusion - Plastic Trim - Rolled Door

EA Plug - Button - Mahogany - 3/8" Diameter

EA Batt Strip - 825 Buff - 8' (Ceiting)

YD Trim - Drapery - Jute/Beige

EA Batt Strip - Birch - 6' (Wall)

EA Batt Strip - Willow - 8' (Bath)

Welting - Beige

Molding - Outside Corner - .50" - Teak

Molding - Outside Corner - 1" - Birch

Molding - Outside Corner - 1 5" - Birch

FT Molding - Reverse Cove - Champagne White
FT U-Channel - .815" - Light Brown
FT U-Channel - 1" - Light Brown

FT Accent Trim - Medium Almond Vinyl (Beige)

009812-10-000 009812-08-000

009809-10-000

042357-07-000

009767-05-000 009767-06-000

009815-03-000

022992-01-000

022992-08-000 070504-02-000 009778-03-000

009779-03-000

072872-01-000

052859-01-N07

059352-01-000

047354-01-000

064386-01-000

069733-22-000

069733-21-000

069733-18-000

064382-01-000 042356-01-000

B-5

FT

FT

FT

FT

FT

#### PANELING AND COUNTERTOP MATERIALS

Key	Part Number 068344-04-000 045963-01-000 072336-10-000	U/M SF SF SF	Description Paneling - Birch - 48" x 84" (28 SF) (Wall) Paneling - 625 Buff - 48" x 96" (32 SF) (Ceiling) Paneling - Decor - French Glory - 48" x 84" (28 SF) - (Galley) (P04, P34)			
	072336-09-000	SF	Paneling - Decor - French Glory - 48" x 84" (28 SF) - (Galley) (P05, P06, P35, P36)		1983 ITASCA TABLE OF CONTENTS	
	072336-06-000	SF	Paneling - Decor - Willows - 48" x 84" (28 SF) (Bath)	(ADEL OI		
	057880-04-000	SF.	Pluswood Board - Birch (Door Asm.)			
	069731-02-000	SF	Plastic Laminate - Almond - 48" x 96" (32 SF) (Galley)	IC420RG	A-1 - B-22	
	069731-02-019	EA	Plastic Laminate - Almond - 1.19" x 96"	IC424RB	B-23 - E-4	
				(CF26RB	<b>E-5 - G-12</b>	
			INTERIOR MOLDINGS AND TRIMS	ICN33RU	G-13 - I-20	
Key	Part Number	U/M	Description			
-	024700-17-000	EA	Cover - Sidewall Roll Bar - Beige			
	042430-01-000	EA	Molding - Shelf - Wood			

#### 1983 iC420RG INDEX

Floor Plan

A-1 - A-2

1 100. 1 10	
Accessories Group	A-3 - A-5
Bath Group	A-6
Chassis Group	A-7 - A-8
Curtain, Cushion & Pad Group	A-9 - A-13
D nette Group	A-14
Driver's Compartment Group	A-15 - A-16
Electrical Group	A-17 - A-19
Exterior Body Group	A-20 - B-2
Galley Group	B-3 - B-4
Heating & Air Conditioning Group	B-5
Interior Finish Group	B-6 - B-7
LP Group	8-8
Lounge Group	B-9 - B-10
Water & Sewage Group	B-11 - B-12
Window, Vent & Exterior Door Group	B-13 - B-22

# CURTAIN HARDWARE

EA Batt Strip - French Glory - 8' (Galley) (P04, P34)

EA Batt Strip - French Glory - 8' (Galley) (P05, P06, P35, P36)

Key	Part Number	U/M	Description
•	052327-05-009	EA	Track - Curtain - Beige Alum 76" w/Holes
	056116-01-000	EA	Track - Curtain - Brown Plastic
	053272-04-200	EA	Track - Curtain - 89" - Off White
	018031-48-000	EA	Track - Curtain - "L" Rod - Alum Extr - 192"
	256001-01-000	Ē٨	Bracket - Shade - Left
	056002-01-000	EA	Bracket - Shade - Right
	056003-01-000	EA	Bracket - Drapery Retainer - Right
	056003-02-090	EA	Bracket - Drapery Retainer - Left
	056003-03-000	EA	Bracket - Drapery Retainer - Universal
	003107-31-000	EA	Guide - Nylon Snap - Curtain
	056784-01-000	EA	Pull - Window Shade - Antique Brass
	039175-01-C00	EA	Curtain Rod - Ext. 48" - 84"
	039175-03-000	EA	Curtain Rod - Ext. 28" - 48"
	039175-04-000	EA	Curtain Rod - Ex., 16" - 28"
	039175-02-000	EA	Bracket - Curtain Rod
	056115-01-000	Y.D	Tape - Clear Plastic - w/Guides
	048394-01-000	YD	Tape Hook - 1" x 25 YD - Beige
	048395-01-000	YD	

8-6

# INTERIOR FINISH GROUP (CONTINUED)

#### CABINETRY AND TABLE HARDWARE

Key	Part Number	U/M	Description
_	053200-05-000	EA	
••	053201-03-000		Bracket - Table Mount - 23"
	024275-05-000	ĘΑ	Rod - Table Lift - 8" x 23.5" - Beige
	024281-07-000	EA	Bracke: - Lower Wall Mount - Beige - 22.12"
	024276-08-000	EA	
	064050-01-000	EA	Hinge - Table Leg
••	024282-01-000	EA	Brace - Table Leg
••	024283-01-000	EA	
	049493-03-000	ĒΑ	
7*	057898-01-000	EΑ	Latch - Hidden - Cabinet Door
••	057898-02-000	EA	
	009112-01-000	EA	
	037688-01-000	EA	Rail - Drawer Guide - Steel
	059753-01-000	EA	Slide - Drawer - Left
	059753-02-000	ĒΑ	
	009049-01-000	EA	Table Support - Drop Leaf
	009059-01-000	EA	
	066740-01-000	EA	
••	037688-01-000	FT	Rail · Drawer - V Guide
••	047744-01-060	ĒA	
	057671-01-000	EA	
	0723 <del>69</del> -03-000	EA	
	009040-02-000	EA.	
	009040-03-000	EA	Base - Table i.eg - Mounts on Table
	041194-01-000	EA	Base - Table Leg - Mounts in Floor
	062046-01-000	EA	
	058335-U2-000	EA	
	009050-01-000	E.A	
	<b>0090</b> 51-01-000	EA	•
	009021-01-000	EA	•
	009021-02-000	EA	
	052932-01-M10	EA	
• •	טטט-ו ערכנקו דע	EA	Hinge Kit - Double Acoust - Constant Door
• •	The illustrated page	arts bre	akdown for this item is provided on the Common Items Fiche

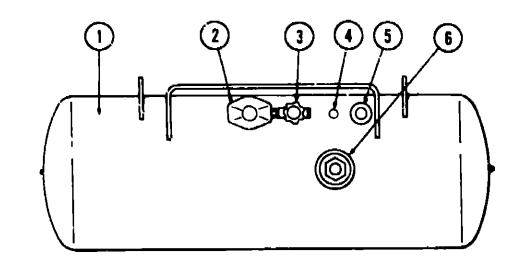
#### **FABRICS AND CARPET**

Key	Perl Number	U/M	Description
•	072333-02-000	YD	Fabric - Drapery - Ivory (Sheers)
	072333-06-000	YD	Fabric - Drapery - Ecru
	072334-31-000	YD	Fabric - Upholstery/Accent - B'ue Smoke (P04, P34)
	072334-32-00C	YD	Fabric - Upholstery/Accent - Saddle (P05, P35)
	072334-30-000	YD	Fabric - Upholstery /- scent - Mulberry (P06, P36)
	072334-34-000	ΥD	Fabric w/Pattern - Upholstery - Blue (P04, P34)
	072334-35-00 <del>0</del>	YD	Fabric w/Pattern - Upholstery - Brown (P05, P35)
	072334-33-000	YD	Fabric w/Pattern - Upholstery - Burgundy (P06, P36)
	038421-01-030	YD	Fabric - Mattress Ticking
	070502-01-000	YD	Vinyl - Non Expanded - 12 Gauge Firm - Medium Almond (Beige)
	072860-04-900	SY	Carpet - Steel Blue (P04, F34)
	072860-05-000	SY	Carpet - Special Brown (P05, P35)
	068340-05-000	ST	Carpet - Winesap Burgundy (P06, P36)

#### MISCELLANEOUS PARTS

Cey	Part Number	U/M	Description
-	053552-01-P01	EA	Handle Asm Interior Assist - Medium Almond Vinyl
	041944-03-000	EA	Fire Extinguisher - w/Bracket - 5BC
	000-ער -185 404	EA	Owner's Manual - 1983 Itasca & Winnebago
	040/369-01-000	EA	Door Mat - Black Rubber - 10 1/2" x 26"

## LP GROUP



### 1983 ITASCA TABLE OF CONTENTS

IC420RG	A-1 - B-22
IC424RB	B-23 - E-4
ICF26RB	E-5 - G-12
ICN33RU	G-13 - 1-20

Key	Part Number	U/M	Description
1	074143-02-000		Tank Asm L.P - Frame Mount - 85 Pound - 14" x 40"
1	074141-01-000		Tarix Asm LP - Frame Mount - 42 Pound - 12" x 28"
	065741-01-000		Detector - LP Gas Leak - Marshalltown Instruments
2	058706-01-000		Cover - Regulator - Two Stage
•	058705-01-000	EA	Regulator - Two Stage - LP Gas
3	040421-01-703		Valve - Vapor Relief
4	040421-01-700	EA	
5	040421-01-701		Vaive - Filler - LP
•	040421-01-702		Cap - Plastic Fill Valve
6	040421-01-707		Gauge - Float - w/Visible Dial
•	040421-01-706		Dia! - Visible Face - Float Gauge (Tank w/o Electric Transmitter)
•	040440-01-000	EA	
•	045703-01-000	ĒΑ	Hose Asm LP - 3/8" I D. x 24" - US
•	045703-02-000	EA	Hose Asm LP - 3/6" I.D. x 24" - CSA
•	045703-03-000	EA	Hose Asm LP - 3/8" I.D. x 18" - US
•	045703-04-000	EA	Hose Asm LP - 3/8" I.D. x 14" - CSA
•	047737-02-000	EA	Support - LP Tank - 89.25"
•	047737-03-000	EA	Support - LP Tank - 30.50"
•	053112-02-000	EA	• •
•	074008-01-00C	EA	Conversion Kit - LP - Kohle: Generalor
•	068046-01-000	EA	
•	Not illustrated		

#### WINN AIR WITH LANDI-HARTOG (C-BODY)

Key	Pa:l Number	U/M	Description
•	065287-02-000	EA	Valve - Gasoline Shut-Off
	068050-07-000	EA	I,P Mixer (350 Engine)
	065802-01-000	ĒΑ	Gauge - LP Level w/Hardware
	C68050-05-000	EA	Switch - LP/Gap Changeover
	068050-01-000	EA	Converter - L.P
	068050-02-003	EA	LP Lock Off
	068050-03-000	EA	Switch - LP - Vacuum Safety

## 1983 IC420RG (NVSX

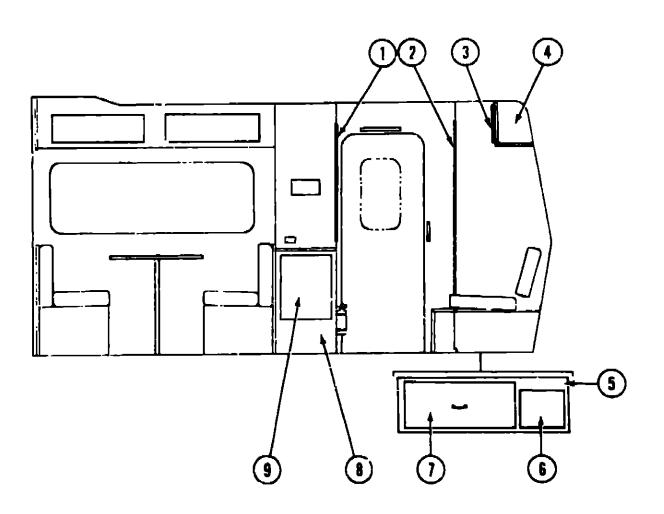
Toor Plan	A-1 - A-2
Accessories Group	A-3 - A-5
Bath Group	A-6
Chassis Group	A-7 - A-8
Curtain, Cushion & Pad Group	A-9 - A-13
Dinette Group	A-14
Driver's Compartment Group	A-15 - A-16
Electrical Group	A-17 - A-19
Exterior Body Group	A-20 - B-2
Galley Group	B-3 - B-4
Heating & Air Conditioning Group	B-5
Interior Finish Group	B-6 - B-7
LP Group	B 9
Lounge Group	B-9 - B-10
Water & Sewage Group	B-11 - B-12
Window, Vent & Exterior Door Group	B-13 - B-22

B-8

# LOUNGE GROUP

# LOUNGE GROUP (CONTINUED)

#### LOUNGE HARDWARE



Key	Part Number	U/M	Description
	009040-02-000	EA	
	009040-03-000	EA	
	041194-01-000	EA	Base - Table Leg - Mounts in Floor
	056875-02-000	EA	Leg Asm Couch
	022517-01-000	EA	End Cap - 1" x 1" - Brown
	053163-01-000	EA	Bracket Couch Slide
	053347-01-000	EA	Wire - Pin - Spring - 3/32"
	053348-01-000		
	054398-01-000	EA	Bracket - Center Support - Lester Lounge - Brown
	009151-01-000		Warp Guard - 48"
	009112-01-000	EA	
	062046-01-000	EA	Clip - Pedestal Leg
	009049-01-000	EA	Table Support - Drop Leaf
	009059-01-000	EA	Hinge - 2" - Gold
	05£093-01-PG1	EA	
	056093-01-P02	EA	
	056093-0 i- P03	EA	
	066740-01-000	EA	
	009021-01-000		Catch - Nylon - Furnace Door
	009021-02-000	EA	

## 1983 ITASCA TABLE OF CONTENTS

C420RG	A-1 - B-22
C424RB	R-23 - E-4
CF26RB	E-5 - G-12
CN33RU	G-13 - I-20

## LESTER LOUNGE, OVERHEAD, AND WARDADBE CABINET

Key	Part Number	U/M	Description
Ĭ	969852-47-P01	EA	Door Asr Wardrobe Cabinet - 11.9" x 41.3" - w/o Hardware
2	069852-43-P01	EA	Door Asm Wardrobe Cabinet - 11 9" x 60.9" - w/o Hardware
3	069852-46-P01	EA	Door Asm Rear Overhead Cabinet - 10.2" x 35.1" - w/o Hardware
4	073602-01-P01	EA	Cabinet Asm Rear Overhead - w/o Doors or Hardware
5	M72629-01-P01	EA	Cabinet Asm Couch - w/o Drawer, Door or Hardware
6	037688-01-P01	EA	Door Asm Couch Cabinet - 14.5" x 10.5" - w/o Hardware
7	M71149-01-P01	EA	Drawer Asm Blanket - 22 72" x 10.72" x 19.62" - Deep - w/o Hardware
•	053191-07-P01	ĒΑ	Table Asm Pedestal - w/u Hardware - Almond
8		EA	Capinet Asm Furnace - w/o Countertop, Door, or Hardwate
•	M00744-01-P01	EA	Countertop Asm Furnace Cabinet - Almond
9	M69856-03-P01	EA	Door Asm Furnace - w/Mesh Insert - 15.1" x 22.6" - w/o Hardware
•	072369 01-000	EA	Mesh - Expanded Aluminum - 14.50" x 10.10" - Gold
•	Not illustrated		

# 1983 IC420RG INDEX

Floor Plan	A-1 - A-2
Accessories Gracy	A-3 - A-5
Littn Broup	A-6
Chassis Group	A-7 - A-8
Curtain, Cushion & Pad Group	A-9 - A-13
Dinette Group	A-14
Driver's Compartment Group	A-15 - A-16
Electrical Group	A-17 - A-19
Exterior Body Group	A-20 - B-2
Galley Group	B-3 - B-4
Heating & Air Conditioning Group	B-5
Interior Finish Group	B-6 - B-7
LP Group	B-6
Lounge Group	9-9 - B-10
Water & Sewage Group	2-11 - B-12
Window, Vent & Exterior Door Group	B-13 - B-2

8-10

#### WATER & SEWAGE GROUP

#### PLUMBING AND REPAIR PARTS

(ey	Port Number	U/M	Description
,	045729-01-000	EA	Pump - Water - 2.8 G.P.M Direct Drive - Shurflo - US
	045729-02-000	EA	Pump - Water - 2.8 G.P.M Direct Drive - Shurflo - CSA
	029647-02-000	EA	Filter - Water Pump - 1/2" MPT
	039347-03-000	EA	Filter - Water Pump - 1/2" Flare
	05 <b>295</b> 9-03-000	EA	Connector - 1/2 F x 3/8 MPT - Plastic
	<b>052960-01-000</b>	EA	Drain Valve - 1/2 F x 1/2 F - Plastic
	052961-01-000	EA	Header - 1/2 F x 1/2 F x 1/2 F x 1/2F
••	046524-02-000	EA	Kit - Water Tank Fittings - Blank Tank
••	046524-01-000	ĒĀ	Kit - Holding Tank Fittings - Blank Tank
••	010079-01-000	EA	Tee - Plastic - 1 1/2 H x 1 1/2 H x 1 1/4 H
••	010121-01-000	EA	Bushing - Plastic - 1 1/2 S x 1 1/4 H Trap Adapter - Plastic - 1 1/2 H x MP1
	010133-01-000	ĒA EA	Adapter - Nose Cone - 3/8 or 1/2 - Plastic
	052954-01-000 010201-01-000	EA	Sewer Hose - 3" x 8' w/Clamp
	05078C-01-00C	ĒĀ	Coupler Rubber - 3" x 3"
	062415-01-000	EA	Cap - Sewer - 3"
	062416-01-000	ĒĀ	Hose Adapter - 3"
	062417-01-000	EA	Adapter - Termination - 3"
	062418-02-000	EA	Valve - 3" - w/o Handle
	062419-02-000	EA	Handle - Extension - w/6" Adapter
	062421-01-000	F.A	Valve - 1 1/2" - w/Handle
••	211066-01-000	EA	P-Trap - 1 1/4" - Plastic
	C10071-01-000	EA	Tee - Plastic - 1 1/2" x H x H x H
	0:0072-01-000	EA	Tee - Plastic - 1 1/2" H x 1 1/4 H x 1 1/2 H
	045172-01-000	EA	Tee - Plastic - 3/8 B x 3/8 B x 3/8 MPT
	C52955-01-000	EA	Tee - Plastic - 1/2 F x 1/2 F x 1/2 MPT
	052956-01-000	EA	Tee - Plastic - 1/2 F x 1/2 MP1 x 1/2 F
	0529:38-01-000	EA	Tet - Plastic - 1/2 F x 1/2 F x 1/2 F
	053335-01-006	EA	P-Trap - Plastic - 1 1/4 H x H - w/Union Weste - Continuous - Double Sink - 11 7/8"
	טטט-וט-וקטווט	EA EA	Grommet - Holding Tank Coupler - 1 1/2"
	961607-91-000 961607-02-000	EA	Grominet - Holding Tank Coupler - 3"
	0/1015-14-000	EA	Grommet38" 1.D. y .125' O.D.
	010700-01-000	EA	Elbow - Plastic - 1/6 BD x 1 1/4 x 45° H x H
	010006-01-000	EA	Elbow - Plastic - 1/8 BD x 1 1-2 x 45° H X H
	010008-01-000	EA	Elbow - Plastic - 1/4 BD x 1 1/2 x 90° Left
	610651-01-060	EA	Elbow - ST - Plastic - 1/8 BD x 1 1/2 x 45°
	01/0219-01-000	EA	Elbow - 1 1/4 Barb x 1 1/4 MPT x 90°
	C31111-01-000	EA	Elbow - Plastic - 1/4 BD x 1 1/4 x 90° Left
	<b>034250-01-000</b>	EA	
	0355 <b>39-</b> 01 <b>-00</b> 0	EA	
	05 <b>2957-01-000</b>	EA	
	052957-02-030	ΕA	
	<b>059536-</b> 01-080	EA	
	0 <del>5</del> 5120-01-0თ	EA	
	070924-01-000	EΛ	
	010123-01-000	EA EA	
	031602-02-000 033302-02-000	EA	•
	072346-01-000	EA	•
	039800-01-000	FT	
	044928-01-000	FT	
	004020-01-000	οT	
	037845-01-000	FT	
	062422-01-000	ĒΑ	
	052962-01-000	EA	
	010147-01-000	EA	Flange - Closet - 4" F x 3" FPT
	010224-01-000	EA	Aca, let - Plastic - 3/8 MPT x 3/8 Barb

# WATER & SEWAGE GROUP (CONTINUED)

#### PLUMBING AND REPAIR PARTS (CONT.)

Key	Part Number	U/M	Description	
,	007108-01-000	EA	Hose - Heater - 5/8"	
	010194-01-003	FT	Pine - Black - Plastic - 1.25" - ABS	
	010195-01-000	FT	Pipe - Black - Plastic - 1.5" - ABS	
	010197-01-000	FT	Pipe - Black - 3" - ABS	190
••	039818-01-000		Riser Asm 3/8" O.D. x 24" Tube	TABLE (
	039818-04-000	EA	Riser Asm 3/R" O.D. x 72" Tube	
••	039618-05-000	EA	Riser Asm 3/8" O.D. x 48" Tube	10.40000
	071: 32-01-000	EA	Regulator - Water Pressure	IC420RG
••			akdown for this item is provided on the Common Items Fiche.	IC424RB ICF26RB

HOLDING TANKS AND WATER HEATERS

Key	Litt lenunat		Description
•	M00070-24-000	EΑ	Tank Asm Water - 28 Gallon - w/Fittings
	057063-01-000		Tank - Water - 28 Gallon - w/o Fittings
	064370-01-000	EA	Tank - Holding - 12 Gallon - w/o Fittings - Wast: Water
	074870-01-000	EA	Tank - Holding - !2 Gallon - w/o Fittings - Sewage
••	051391-01-000	EA	Water Heater - w/o Motor Aid - G6A-3
••	051393-01-000	EΑ	Water Heater - w/Motor Aid - GH6-3E
••	The illustrated par	tr brea	kdown for this item is provided on the Common Items Fiche.

# 983 ITASCA E OF CONTENTS

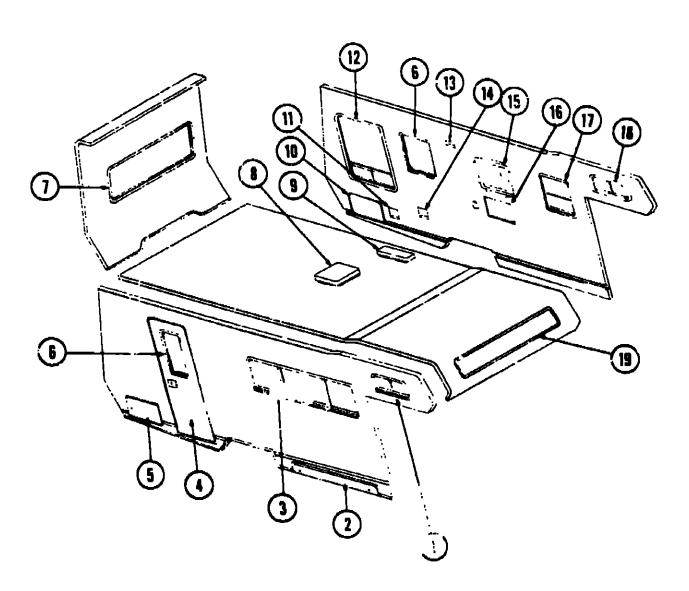
IC420RG	A-1 - B-22
IC424RB	B-23 - E-4
ICF26RB	E-5 - G-12
ICN33RU	G-13 - I-20

## 1383 IC420RG INDFX

loor Plan	A-1 - 4-2
cessories Group	A-3 - A-5
Bath Group	A-6
Chassis Group	A-7 - A-8
Curtain Cushion & Pad Group	A-9 - A-13
Dinette Group	A-14
Driver's Compartment Group	A-15 - A-16
Electrical Group	A-17 - A-19
Exterior Body Group	A-20 - B-2
Galley Group	B-3 - B-4
Heating & Air Conditioning Group	ତ-5
Interior Finish Group	9-6 - B-7
LP Group	R-8
Lounge Group	B-9 - B-10
Water & Sewage Group	B-11 - B-12
Window, Vent & Exterior Door Group	B-13 - B-22

5-12 B-11

# WINDOW, VENT & EXTERIOR DOOR GROUP



## WINDOWS AND ACCESS DOORS

Key	Pert Number	U/M	Description
1	048632-^3-000	EA	Window Asm Bunk - Slanted Slider - Right (w/o inside frame)
2	M33333 J-P01	EA	Door Asm Battery - Brown w/Decal and Twist Type Lock
3	266785-03-000	EA	Window Asm Single Slider - 25" x 65" - Black (w.o inside frame)
4	MJ1126-03-P01	EA	Door Asm Radius Entry w/Screen Door
•	M01126-02-P01	EA	Door Asm w/o Window - Radius Entry w/Screen Door
5		EA	Door Asm Luggage - 14 1/4" x 23" - Off White w/Key Type Lock
5		EA	Door Asm Generator - Off White w/Twist Type Lock
6		EA	Window Asm Picture - 17" x 25" - Black (w/o inside frame)
7	020754-03-000	EA	Window Asm Escape - 23" x 68" - Black (w/o inside frame)
8	048835-01-000	EA	Vent Asm Roof - Non Powered
9	065103-02-000	EA	Cover - Refrigerator Vent
10	052776-01-000	EA	Door Asm Luggage - 14 1/4" x 23" - Off White w/Key Type Lock
11		EA	
12	064236-01-000	EA	Window Asm Lower Slider - 29" x 36" - Black (w/o inside frame)
13	049352-01-000	EA	Vent - Off White
14	NOTE	EΑ	Door Asm Fuel Fill (See Access Doors)
15	069762-02-000	ĒΑ	Door Asm Refrigerator Access - Off White
16	052009-01-000	EA	Door Asm Water Heater Access - Off White - Atwood
17	069383-01-000	EA	Window Asm - Vertical Slider - 17" x 25" - Black (w/o inside frame)
18		EA	Window Asm. Bunk - Stanted Stider - Left (w/o inside frame)
19		EA	Window Asm Front Picture - 14" x 69" - Black (w/o inside frame)

# WINDOW, VENT & EXTERIOR DOOR GROUP (CONTINUED)

#### ACCESS DOORS

Key	Part Number	U/M	Description
,	052776-01-000	EA	Door Asm Luggage - 14 1/4" x 23" - Off White w/Key Type Lock
	052009-01-000	EA	Door Asm Water Heater Access - Off White - Atwood
	069762-02-000	EA	Door Asm Refrigerator Access - Off White w/Twist Type Lock
	M33333-58-P01	EA	Door Asm Battery - Brown w/Decal & Twist Type Lock
	052775-01-000	EA	Door Asm Generator - Off White w/Twist Type Lock
	052743-01-000	ĒA	Baffle - Generator Door
	052423-01-000		Door - Fuel Fill - Off White
	052424-01-000	EA	Jamb - Door - Fuel Fill/Power Cord - Off White
	063742-01-000	EA	Door - Power Cord - Off White
	054543-01-000	En	Hatch - Power Cord Door - Off White
	042441-01-000	EA	
	042442-01-000	EA	Lock Asm Power Cord Door - Twist Type - Straight Cam
	047305-01-009	EA	Lock Asm Key Type w/Clip - Metal (Luggage)
	052950-01-700	EA	Lock Asm Twist Type - White Plastic w/Ratainer Clip
	052951-01-000	ĒA	Clip - Twist - Lock Retainer
	016945-02-000	EA	Holder Asm Battery or Luggage Door (holds door open)

#### VENTS

Key	Part Number	U/M	Description
,	065103-02-000	EA	Cover - Refrigerator Vent - Plastic
	065103-01-000	EA	Base - Frame - Refrigerator Vent w/c Cover
**	048789-01-000	EA	Vent Asm Roof - Powered w/o Screen - Alum
	048835-01-000	EA	Vent Asm Roof - Non Powered - w/o Screen - Alum.
• *	056119-01-000	EA	Vent Asm Roof - Powered/Lighted - Jensen - White
	063257-01-000	EA	Vent Asm Roof - Powered - Hound - 6" Dia.
	052586-01-000	EA	Vent Asm Roof - Non Powered - Round - 6" Dia.
	049352-01-000		Vent - Stove Hood - Outside - Off White
	The illustrated na	rts bre	akdown for this Item is provided on the Common Items Fiche

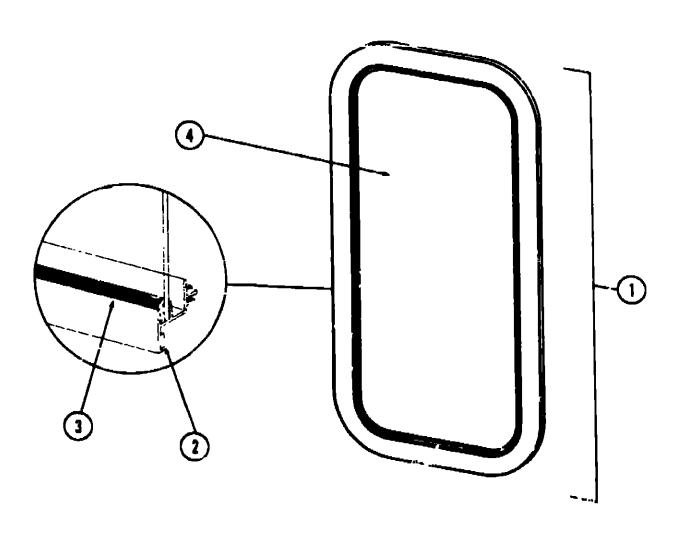
## 1983 ITASCA TABLE OF CONTENTS

IC420FG	A-1 - B-22
IC424RB	B-23 - E-4
ICF26RE	E-5 - G- 12
ICN33RU	G-13 - I-20

## 1983 IC420RG INDEX

loor Plan	A-1 - A &
Accessories Group	A-3 - A-5
Bath Group	A-6
Chassis Group	A-7 - A-8
Curtain, Cushion & Pad Group	A-9 - A-13
Dinette Group	A-14
Driver's Compartment Group	A-15 - A-16
Electrical Group	A-17 - A-19
Exterior Body Group	A-20 - B-2
Galley Group	B-3 - B-4
Heating & Air Conditioning Group	B-5
Interior Finish Group	B-6 - B-7
LP Group	B-8
Lounge Group	B-9- B-10
Water & Sewage Group	B-11 - B-12
Window, Vent & Exterior Door Group	B-13 - B-22

B-14



·		-	
	m		

041875-09-000 069640-01-000 3 002318-02-000

002181-06-000 067€09-03-000

Not !!iustrated

#### **U/M** Description

Window Asm. - Picture - 17" x 25" (w/o inside frame)

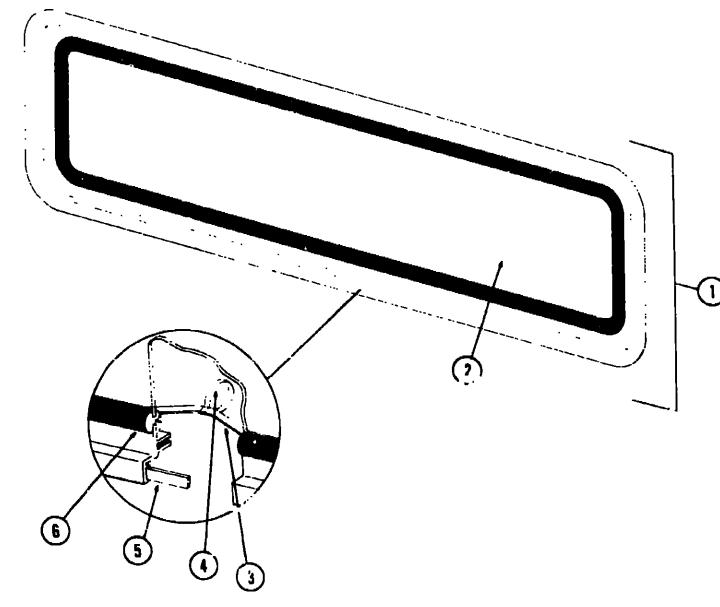
Tape - 1/4" Bead x 20' - Gray - 3M

FT Spline - Glass - 1/8" Black

EA Glass - TP - .115" x 16 25" x 24"

EA Inside Frame - Beige (not included in assembly)

# WINDOW, VENT & EXTERIOR DOOR GROUP (CONTINUED)



ley	Part Number	U/M	De

020754-03-000 002187-01-00C 002285-01-000 FT 020395-01-000 069640-01-000 (02282-01-000 042027-05-000 006199-01-000 Not illustrated

E/ Window Asm. - Escape - 23" x 68" - Black (w/o inside frame)

EA Glass - 1/8" x 19.6" x 64.8"

Weatherstrip - Filler - Black

EA St.p - Pull Ring - Escaph Window FT Tate - 1/4" Read x 20' - Gray - 3M FT Weatherstrip - Window - 120' - Black

EA Inside Frame - Escape - 23" - 58" - Beige (not included in assembly)

EA Label - Exit - Escape Window.

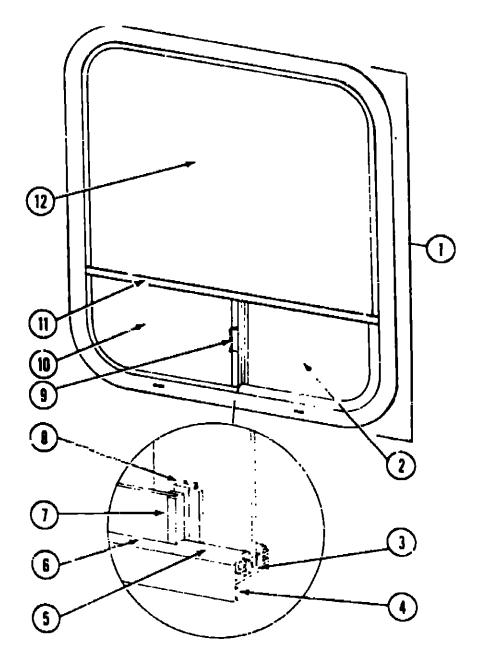
# 1983 ITASCA TABLE OF CONTENTS

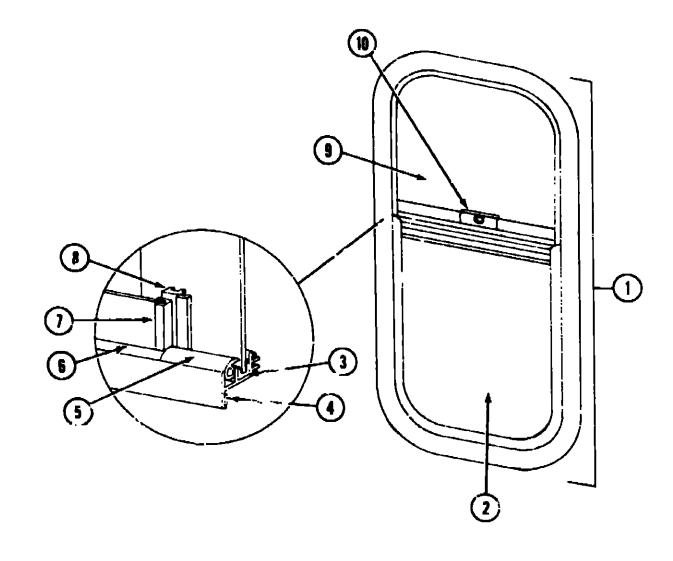
IC420RG A-1 - B-22 IC424RB B-23 - E-4 ICF2ERB E-5 - G-12 ICN33RU G-13 - I-20

#### **1983 IC420RG INDEX**

Ploor Plan	A-1 - A-2
Accessories Group	A-3 - A-5
Bath Group	A-6
Chassis Group	A-7 - A-8
Curtain, Cushion & Pad Group	A-9 - A-13
Dinette Group	A-14
Driver's Compartment Group	A-15 - A-16
Electrical Group	A-17 - A-19
Exterior Body Group	A-20 - B-2
Galley Group	B-3 - B-4
Heating & Air Conditioning Group	<del>B</del> -5
Interior Finish Group	B-6 - B-7
LP Group	B-8
Loung- Group	B-9 - B-10
Water & Sewage Group	B-11 - B-12
Window, Vent & Exterior Door Group	B-13 - B 🗻

B-15 B-16





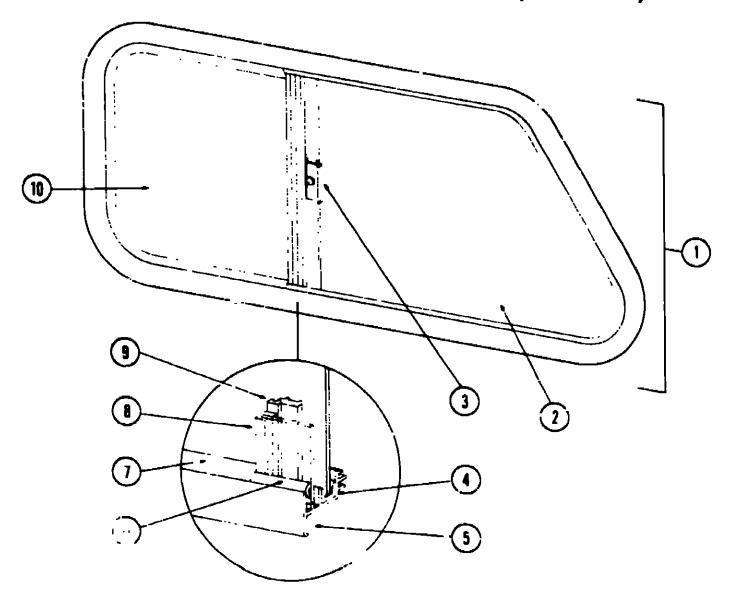
# 1983 ITASCA TABLE OF CONTENTS

IC420RG	A-1 - B-22
IC424RB	B-23 - E-4
ICF26RB	E-5 - G-12
ICN33RU	G-13 - I-20

Floor Plan	A-1 - A-2
Accessories Group	A-2 - A-5
Bath Group	A-6
Chassis Group	A-7 - A-6
Curtain, Cushion & Pad Group	A-9 - A-13
Dinette Group	A-14
Driver's Compartment Group	A-15 - A-16
Electrical Group	A-17 - A-19
Exterior Sody Group	A-20 - B-2
Galley Group	B-3 - B-4
Heating & Air Conditioning Group	B-!
Interior Finish Group	B-6 - B-7
LP Group	B-(
Lounge Group	B-9 - B-1(
Water & Sewage Group	
	B-11 - B-12
Window, Vent & Exterior Door Group	B-13 - B-2

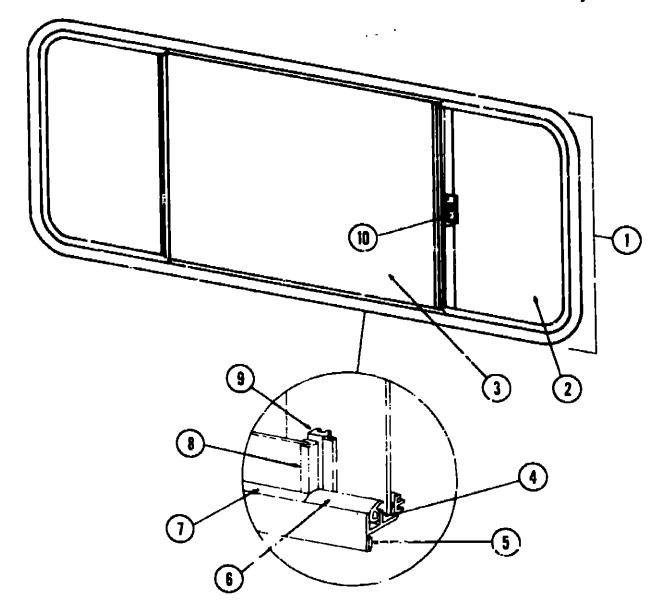
Key	Part Number	U/M	Description
1	064236-01-000	ĒΑ	Window Asm I ower Slider - 29" x 36" - Black (w/o inside frame)
2	064568-01-000	EA	Glass - Lower - Slider12"x 14 8" x 8,9"
3	002324-02-000	FT	Channel - Weatherstrip - Glass Run - 3/16" Glass
4	069640-01-000	FT	Tape - 1/4" Bead x 20' - Gray - 3M
5	041928-02-000	FT	Seal - Window Channel - Black
6	CO2309-02-000		Spline - Glass - Black
7	M69886-03-002	ĒΑ	
ь	064235-01-000	EA	
9	047369-01-700	EA	Latch - Window - Plastic w/Fasterer
10	064568-32-000	EA	Glass - Lower - Stationary12" x 14.8" x 8.9"
11	064234-01-000	EA	Mullion - Horizontal
12	002184-03-000	EΆ	Glass - Upper - Stationar / - 115" x 28.25" x 26.04"
•	073740-0:-000	FT	Seal - Fin - Pile - 460"
•	023320-01-000		Foam Pad - 3/8" Dia. (used with plastic latch)
•	067609-03-000	EA	Inside Frame - Window: ige (not included in assembly)
•	023713-02-000	EA	Weep Hole Cover - Plastic - Black
•	002298-01-000	FT	Spline - Gray130" Dia (Screen,
•	002291-01-000	SF	Screen - Window - 16" - Gray
•	Not illustrated		

Key	Part Number	U/M	Description
1	069383-01-000	EA	•
2	068743-01-000	ĒA	Window Asm Vertical Slider - 17" x 25" - Black on hinside frame) Glass - Sliding - 1/8" x 17.5" x 12.6"
3	002324-02-000	FT	Channel - Weatherstrip - Glass Run - 3/16" Glass
4	069640-01-000	FT	Tape - 1/4" Bead x 20" - Gray - 3M
5	057374-02-00C	Fī	Seal - Window Channel - Black
6	002309-02-000	FT	Spfine - Glass - Black
7	M18025-04-000	EA	Seal Holder w/Fin Seal - 1/8 - 3lack
B	069896-07-000	EA	Mullion - Vertical - Slider Window
9	068742-01-000	EA	
10			Latch - Window - Plastic w/Fastener
•	023320-01-000	EA	Foam Pad - 3/8" Dia. (used w/Plastic Latch)
•	073740-01-000	FT	Seal - Fin - Pile - ,460"
•	002298-01-00	ËA	Spline - Gray130 Dia. (Screen)
•	068752-01-000	ĒA	Inside Frame - Windows - Bring foot and stated in an
•	023713-02-000	EA	Inside Frame - Window - Beige (not included in assembly) Weep Hole Cover - Plastic - Black
•	17',585-01-000	SF	Screen - Window - 20" - Gray
•	'Nor illustrated	<b>J</b> ,	Golden - William - 20 - Gray



Key	Part Number	U/M	Description
Ĭ	048632-04-000		= <b></b>
1	048632-03-000	EA	Window Asm Bunk - Slanted Stider - Left - Black (w/o inside frame)
2	040919-C1-000	EA	Window Asm Bunk - Slanted Slider - Right - Black (w/o inside frame) Glass - 1/8" x 11 98" x 19.42" - Gray - Stationary
3	047369-01-700	EA	Latch - Window - Plastic w/Fastener
•	023320-01-000		Form Bad - 3/8" Dia /wast was all at a say
4	002324-02-კეე	FT	Foam Pad - 3/8" Dia. (used with plastic latch)
5	069640-01-000		Channel - Weatherstrip - Glass Run - 3/16" Glass
6	002309-02-009	FΤ	Tape - 1/4" Bead x 20' - Gray - 3M
7	024056-02-000	FT	-L
B	M69886-03-005		STATES CHARLES DIREK
9		EA	The state of the order of the o
		EA	
		ΕA	Glass - 1/8" x 11.98" - Gray - Sliding
	040916-05-000	EA	Inside Frame - Window - Bunk Slant - Left - Beige
_	040045 00 4		(Not included in assembly)
•	040916-06-000	EA	Inside Frame - Window - Bunk Slant - Right - Beige (not included in assembly)
•	023713-02-000	EA	Weephole Cover - Black
•	002268-01-000	FT	Spline - Gray130" Dia (Screen)
•	002291-01-00ს	SF	Screen - Gray - Window - 16"
-	073740-01-000	FT	
•	Not illustrated	• •	men - titi - tite - MM

# WINDOW, VENT & EXTERIOR DOOR GROUP (CONTINUED)



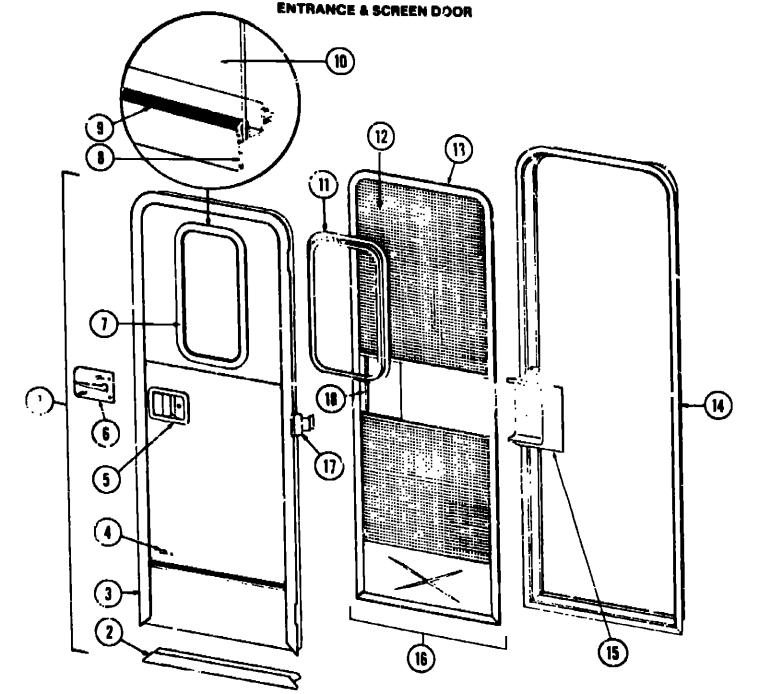
Key	Part Number	U/M	Description
1	066785-03-000	EA	Window Asm Single Slider - 25" x 65"
•	067609-06-000	EA	Inside Frame - Beige (not included in assembly)
2	066726-02-000	EA	Glass - Cistionary - 1/8" x 21.3" x 24"
3	066727-02-000	ĒA	Glass - Sliding - 1/8" x 12" x 24"
4	002324-02-000	FT	Channel - Weatherstrip - Glass
5	069640-01-000	FT	Table - 1/4" Bund + 20' Constant
6	05737/-02-000	FT	Tape - 1/4" Bead x 20' - Gray - 3M
7	202309-02-000	FT	Extr. Vinyl - Window Seal - Black
9	M69886-03-003	EA	Spline - Glass - 1/8" Material - Black
9	069896-02-000	ĒĀ	SOURCE MATERIAL EDIST.
10		ËA	Mullion - Suder Window - Black
	002293-01-000	SF	Latch - Window - Plastic - w/Fastener
•	002298-U1-000		Screen - Window - 26" - Gray
	073740-01-000	FT	Spline130" Dia Gray (Screen)
•		FT	Seal - Fin - Pile460"
	Not illustrated		

### 1983 ITASCA TABLE OF CONTENTS

IC420RG A-1 - B-22 IC424RB B-23 - E-4 ICF26RB E-5 - G-12 ICN33RU G-13 - I-20

## 1983 (C. LORG INDEX

A-1 - A-2 A-3 - A-5
A-6
A-7 - A-8
A-9 - A-13
A-14
A-15 - A-16
A-17 - A-16
A-20 - B-2
B-3 - B-4
B-5
B-S - B-7
B-8
B-9 - B-10
B-11 - B-12
B-13 - B-22



Part Number

Not illustrated

#### Part Number U/M Description M01126-03-P01 Door Asm. - Radius Entry w/Screen Door M01126-02-P01 Door Asm. - w/c Window - Radius Entry w/Screen Door 039737-01-000 FA Frame - Entry Door (Bottom Portion Only) Frame - Entry door (Except Bottom Portion) 03973/3-01-000 054530-01-000 Holder Asm. - Entry Door 045017-05-000 Paddle Asm. - Door Lock - Enterior 045017-01-700 EA Lock Cylinder w/Keys - Lynor 039539-01-000 EA Strike: Bolt - Entry Door 039540-01-000 Latch Claw - Entry Door 039738-01-000 Dead Bolt - Entry Door 039979-01-005 Plate - Lock - Inside - Including Inside Handle 052186-01-000 ್ಯಾಣ ' Asm. - Complete - Lynor 041875-09-000 Wine :w Asm. - Picture - 17" x 25" - Black (w/o inside frame) 069640-01-000 Tape - 1/4" Bead x 20' - Gray - 3M 002305-02-000 ΓŤ Spline- Class - 1/8" Black Glass - Picture Window - 1/8" x 16.25" x 24" - Gray 10 002181-06-000 067609-03-000 Inside Frame - Window - 17" x 25" - Beige (not included in assembly) 11 002293-01-000 Screen - Window - 26" - Gray 13 056795-01-000 FT Seal Tape - 1/8" x 0/8" - Press On B-21 14 053171-01-600 EA Jamb Asm. - Entry Door

#### U/M Description 15 015580-02-000 Slider - Screen Door - Light Oak Plastic 16 053170-05-000 Door Asm. - Screen w/Light Oak Trim 17 039520-01-000 Hinge - Entry Door (3 used per door) 015581-02-000 Cap - Screen Door - Light Oak Plastic 049176-01-000 Hadlok II - 3/4" Diameter - Screw Mount (Retains screen door to entry door) 009016-01-000 Catch - Eibow - Spring Loaded - Screen Door 039863-01-000 Catch Asm. - Single Roller w/Strike - Screen Doo: 051390-01-000 FT Seal - Bulb - Rubber 0398/10-03-000 Tubing - Polybutyl - 3/8" O.D. Jamb FT 058025-02-00C Clip - Roller Latch Catch EA 044582-02-000 EΑ Drip Cap - Of White 075802-01-000 Seal - Mucket - Entrance EA 075739-01-000 EΑ Stiffener - Entrance Door - Off White 075673-01-000 FT Seal - Pile - Adhesive book 075671-01-000 FT Seal - Sponge - Lazy "T" Snaped 002234-01-000 Spline - Black - 135 x 138 (Screen Door) FT 063638-01-000 Strike - Screen Door 063729-04-000 EA Rivnut - 10 - 32 UNF - .010 - .080

#### 1983 ITASCA TABLE OF CONTENTS

IC420RG	A-1 - B-22
IC424RB	B-23 - E-4
ICF26RB	E-5 - G-12
ICN33RU	G-13 - }-20

Floor Plan	A-1 - A-2
Accessories Group	A-3 - A-5
Bath Group	A-6
Chassis Group	A-7 - A-B
Curtain, Cushion & Pad Group	A-9 - A-13
Dinette Group	A-14
Driver's Compartment Group	A-15 - A-16
Electrical Group	A-17 - A-19
Exterior Body Group	A-20 - B-2
Galley Group	B-3 - 9-4
Heuting & Air Conditioning Group	8-5
Interior Finish Group	B-6 - B-7
LP Group	B-8
Lounge Group	6-9 - E-10
Water & Sewage Group	5-11 - B-12
Window, Vent & Exterior Door Group	B-13 - R-22