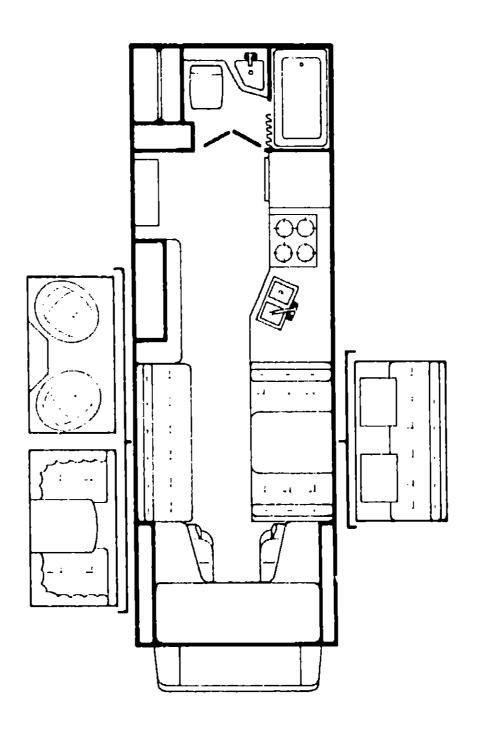
# 1978 WC525RB J2



#### 1978 WINNEBAGO TABLE OF CONTENTS

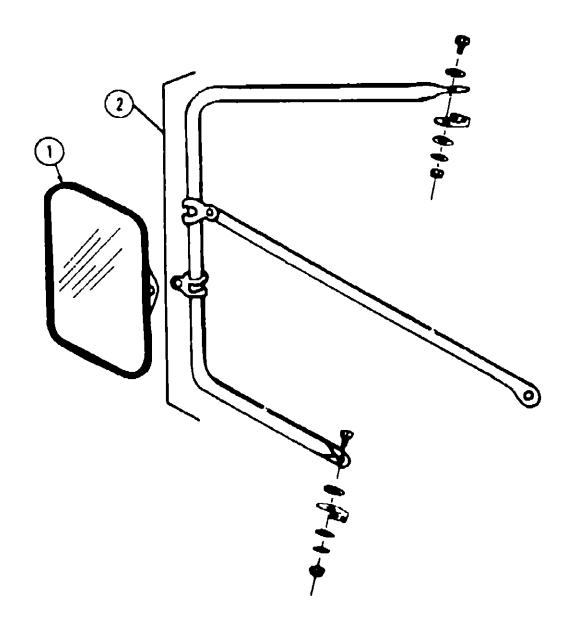
WD420RG	A-1 - B-12
WD423RB	B-13 - D-2
WC525RB J2	D-3 - E-16
WDF23RG	E-17 - G-6
WDF26RT	G-7 - H-24
WD424RH	I-1 - J-16
WDU32AU	J-17 - L-6

## 1978 WC525RB J2 INDEX

oor Pian	D-3 - D-4
ccessories Group	D-5 - D-6
eth Group	D-7 - D-8
hassis Group	D-0
urtein, Cushion & Pad Group	D-10 - D-14
inette Group	D-15
river's Compartment Group	D-16
lectrical Group	D-17 - D-18
xterior Body Group	D-19 - D-22
lalley Group	D-23
leating & Air Conditioning Group	D-24
nterior Finish Group	E-1 - E-2
P Group	E-3
ounge Group	E-4
Vater & Sewage Group	E-S
Vindow, Vent & Exterior Door Group	E-6 - E-16

D-3

#### **ACCESSORIES GROUP**



Key	Part Number
1	049347-01-000
2	049349-01-000

U/M Description

EA Mirror Head Only - 7 1/2" x 10 1/2" Stainless Steel

EA Arm West Coast Mirror Stainless Steel

#### ACCESSORIES GROUP (CONTINUED)

#### RADIOS AND RELATED COMPONENTS

040720 04 000		
048/30-01-000	EA	Radio - Clarion - AM w/Fader Switch
049731-01-000	EA	Radio - Clarion - AM/FM/MPX - w/Fader Switch
049732-01-000	EA	Radio - Clarion - AM/FM/MPX/8-Track - w/Fader Switch
050785-01-000	EA	Switch - Rear Volume Control
007004-01-000	EΑ	Antenna - Radio - Cab Mount
052774-01-000	EA	Radio - CB - 40 Channel - Hy Gain 9
048153-01-000	EA	Antenna - CB - Camper Style
053766-01-000	EA	Speaker - Recessed - 5 1/4" - 10 oz.
055299-01-000	EA	Grille - Speaker - 5 1/4"
	049732-01-000 050785-01-000 007004-01-000 052774-01-000 048153-01-000 053788-01-000	049731-01-000 EA 049732-01-000 EA 050785-01-000 EA 007004-01-000 EA 052774-01-000 EA 048153-01-000 EA 053788-01-000 EA

#### MISCELLANEOUS ACCESSOR'ES

Key	Part Number	U/M	Description
••	042713-01-000	EA	Speed Control Package - 350 Chev. C-Body
	006113-01-000	EA	Jack - Hydraulic w/Handle
	041944-01-700	EA	Fire Extinguisher w/Bracket - Dry Chemical
	054185-01-000	EA.	Owners Manual - 1978 Winnebago
	017516-01-000	EA	Mud Flap - Black - 14" x 18" w/Holes
	047389-01-700	EA	•
	052771-01-000		Oven - Microwave - Magic Chef 207-4
	008053-01-000	EA	
	006053-01-700	EA	Repair Parts Kit - Braund TV Antenna
	056254-01-000	EA	•
	056254-02-000	EA	_
	050413-01-000	EA	• • • • • • • • • • • • • • • • • • •
	050414-01-000	EA	·
	050415-01-000	EA	•
• •	•	EA	
	047226-03-000	EA	
	054428-01-000	EA	• · · · · · · · · · · · · · · · · · · ·
	701629-02-000	EA	
	049360-02-000		Overhead Console
	050015-01-000		Bracket Overhead Console
•••			lown for this Item is provided on the Common Items Fiche.

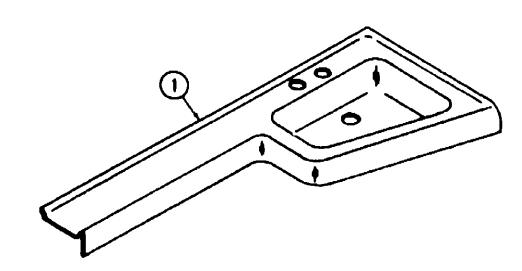
WD420RG	A-1 - B-12
WD423RB	B-13 - D-2
WC525RB J2	D-3 - E-16
WDF23RG	E-17 - G-6
WDF26RT	G-7 - H-24
WD424RH	I-1 - J-16
WDU32RU	J-17 - L-6

Floor Plan	D-3 - D-4
Accessories Group	D-5 - D-6
Bath Group	D-7 - D-8
Chassis Group	D-9
Curtain, Cushion & Pad Group	D-10 - D-14
Dinette Group	D-15
Driver's Compartment Group	D-16
Electrical Group	D-17 - D-18
Exterior Body Group	D-19 - D-22
Galley Group	D-23
Heating & Air Conditioning Group	D-24
Interior Finish Group	E-1 - E-2
LP Group	E-3
Lounge Group	E-4
Water & Sawage Group	E-5
Window, Vent & Exterior Door Group	E-8 - E-16

#### **BATH GROUP**

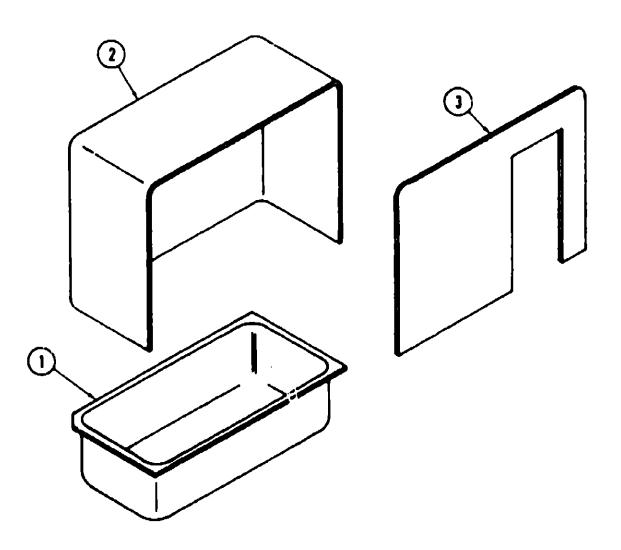
#### BATH HARDWARE

Key	Part Number	U/M	Description
••	011056-01-000	EA	Faucet - Lavatory
	011063-01-000	EA	Plug - Sink - 1 1/4" w/Chain
••	031558-01-000		Faucet - Tub and Shower
• •	011048-01-000		Shower Head - w/60" Hose
	011086-01-000		Strainer - Shower Pan
••	011070-01-000		Tailpiece - 1 1/4" x 6" - Brass
	009151-01-000		Warp Guard - 48"
	009134-01-000		Tissue Holder
	009112-01-000		Flange - 1" - Closet Rod
	053260-01-000		Trim - Shower Door - Bottom
	053261-01-000		Trim - Shower Door - Left
	053262-01-000		Trim - Shower Door - Right
	053338-01-000	EA	
	053338-02-000	EA	
	009096-01-060	EA	•
	046113-01-000	EA	
	047006-01-000	EA	· / · · · · · · · · · · · · · · · · ·
	047009-01-000	EA	
	047205-01-000		Insert - Door - Bress Mesh - 6 3/4" x 45 7/8"
••			Toilet - Thetford Aqua Magic Model SH - Ivory
••	041840-01-000	ĒĀ	
• •			down for this item is provided on the Common Items Fiche.



	·		
Kav	Part Number	U/M	Description
			Lavatory Top - Ivory Plastic w/o Hardwar
1	V-6113-01-000	E-C	FEATURE COL . (ACID LIESTIC MIC LIESTIGHT)

## **BATH GROUP (CONTINUED)**



#### 1978 WINNEBAGO TABLE OF CONTENTS

•	
WD420RG	A-1 - B-12
WD423RB	B-13 - D-2
WC525RB J2	D-3 - E-16
WDF23RG	E-17 - G-6
WDF26RT	G-7 - H-24
WD424RH	I-1 - J-16
WDU329U	.i-17 - L-A

#### 1978 WC525RB J2 INDEX

Floor Plan	D-3 - D-4
Accessories Group	D-5 - D-6
Bath Group	D-7 - D-8
Chassis Group	D-9
Curtain, Cushion & Pad Group	D-10-D-14
Dinette Group	D-15
Driver's Compartment Group	D-16
Electrical Group	D-17-D-18
Exterior Body Group	D-19 - D-22
Galley Group	D-23
Heating & Air Conditioning Group	D-24
Interior Finish Group	E-1 - E-2
LP Group	E-3
Lounge Group	E-4
Water & Sewage Group	E-5
Window, Vent & Exterior Door Group	E-6 - E-16

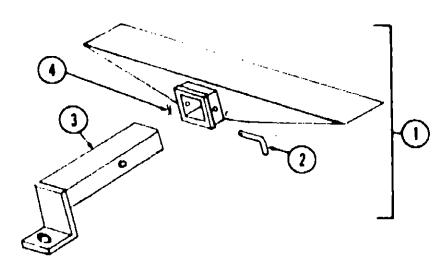
# Key Parl Number U/M Description 1 041626-01-000 EA Bathtub Bottom - Ivory Plastic 2 041853-01-000 EA Bathtub Back - Ivory Plastic 3 041852-01-000 EA Bathtub Rear - Ivory Plastic

#### BATH CASINETRY

(ey	Part Number	U/M	Description
-	053677-01-J15	EA	Cabinet Asm Vanity - w/o Sink, Doors or Hardware
	053853-07-J15	EA	Door Asm Vanity Cabinet - 25 1/8" x 15 13/16" - w/o Herdward
	053653-15-J15	EA	Door Asm Vanity Cabinet - 6 1/2" x 21" - w/o Hardware
	053653-05-J15	EA	Door Asm Wardrobe Cabinet - 57 3/8" x 18 1/2" - w/o Herdwar
	054834-01-J15	ËA	
	053533-03-J15	EA	Door Asm Wardrobe Cabinet - 49 7/8" x 9 13/16" - Right or Left w/insert w/o Hardware
	053130-02-000	EA	Cabinet - Medicine - 43.5" Wide
	053684-01-J15	EA	Panel Asm Folding Door (2 required per unit)
	047033-01-000	EA	Cork - 1/8" x 12" x 24" - Send Netural
	047033-02-000	EA	Cork - 1/8" x 12" x 24" - Terrazzo Natural
	047528-02-000	EA	Butt Plate - Gun Cabinet
	047529-02-000	EA	Barrel Plate - Gun Cabinet

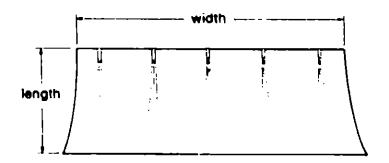
#### **CHASSIS GROUP**

7	Parl Number	U/M	Description
	053249-01-000	EA	Tray - Battery
	048592-01-000	EA	Hold Down - Double Battery
	039615-01-000	EA	Rod - Hold Open - Hood
	046746-01-000	EA	Support Asm Radiator/Grille
	041787-01-000	EA	Clip - Speed Cable or Rod
	044763-01-000	EA	Spiashguard - Front - Black Rubber
	046742-01-000	EA	Step Asm Assist - Front Door
	039640-01-000	EA	Bracket - Hood Pins
	037449-01-000	EA	Well Nut - 10-32 x .812"
	041200-01-000	EA	Pin - Clevis - 1/4" Dia, x 2,50"
	041228-01-000	EA	Pin - Hitch - 1/16" Wire
	044163-01-000	EA	Bracket - Fiberglass to Wheelwell
	044164-01-000	EA	Bracket - Fiberglass to Hinge Pillar
	044371-01-000	EA	Bracket - Fiberglass - Front Bottom
	044373-01-000	EA	Bracket - Fiberglass - Front Top
	045683-01-000	EA	Pivot - Hood
	041723-01-000	EA	Bracket - Center Hood Bumper
	044372-01-000	EA	Bracket - Fiberglass - Parking Light
	046703-01-000	EA	Brace - Fiberglass to Upper Cowl
	042377-01-000	EΑ	
	007125-06-000	ΕÀ	Clamp Asm Muffler - 3" Dia.
	040634-02-000	EA	Carrier - Stationary Spare Tire
	040974-01-000	EA	Bracket - Spare Tire
	046043-06-000	EA	
	046785-01-000	EA	
	017516-01-000	EA	Mud Flap - 14" x 18" - w/Holes
	049750-01-000	EΑ	Shroud - Fuel Fill - Inside Coach
	039649-01-000	EA	
	024652-01-700	EA	Step Asm Coach Entry Door



Part Number 023895-01-700 034512-01-000 024876-01-700 034513-01-000	EA EA	Description Hitch Kit - w/Drawbar Pin - Locking - Drawbar Drawbar Asm Trailer Hitch - Primed Pin - Hitch - 3/16" Wire Spring
034513-01-000	EA	Pin - Hitch - 3/16" Wire Spring
	02 <b>3695-</b> 01-700 034512-01-000	023695-01-700 EA 034512-01-000 EA 024876-01-700 EA

## **CURTAIN, CUSHION AND PAD GROUP**



#### NOTE:

Use this Illustration when determining length and width measurements for curtains. You will note the width measurement—is taken on the top of the curtain with the curtain fully extended. The length measurement is taken from top to bottom.

#### CURTAINS

Key	Part Number	U/M	Description
	054045-03-J15		Curtain w/Snaps Top and Bottom - 17.5" x 42" - Parchment
	054051-02-J15	EA	Curtain w/Snap Top - 34" x 37" - Parchment
	054103-01-J15		Curtain w/Snaps - 15.5" x 42" - Parchment
	054050-01-J15		Curtain - Blackout - 32" x 96" - Palomino Vinyl
	054052-01-J15		Curtain - Wraparound - 23" x 64" - Palomino Vinyl

#### SHADES

Key	Part Number	U/M	Description
•	052 <del>969</del> -01-000	EA	Shade - Woven Wood - 16" x 25" - Beige
	052971-01-000	EA	Shade - Woven Wood - 68 1/4" x 29" - Beige
	052973-01-000	EA	Shade - Woven Wood - 39 1/2" x 29" - Beige
	056124-01-000	EA	Shade - Woven Wood - 16" x 25" - Green
	052751-01-000	EA	Shade - Woven Wood - 68 1/4" x 29" - Green
	052755-01-000	EΑ	Shade - Woven Wood - 39 1/2" x 27" - Green
	056124-02-000	EA	Shade - Woven Wood - 16" x 25" - Gold
	052751-02-000	EA	Shade - Woven Wood - 68 1/4" x 29" - Gold
	052755-02-000	EA	Shade - Woven Wood - 39 1/2" x 27" - Gold
	058124-03-000	EA	Shade - Woven Wood - 16" x 25" - Rust
	052751-03-000	EA	Shade - Woven Wood - 68 1/4" x 29" - Rust
	052755-02-000	EA	Shade - Woven Wood - 39 1/2" x 27" - Rust

#### TIE BACKS

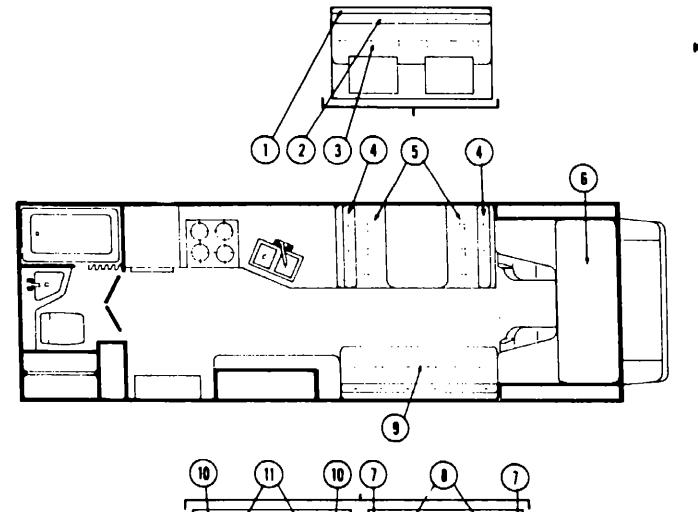
Key	Parl Number	U/M	Description
	054048-05-J15	EA	Tie Back - Curtain - 2" x 18" - Parchment
	054048-06-J15	EA	Tie Back - Curtain - 2" x 18" - Palomino Vinyl
	057534-01-000		Tie Back - Clear Plastic - 6"

## 1978 WINNEBAGO

ND420RG	A-1 - B-12
ND423RB	B-13 - D-2
NC525RB J2	D-3 - E-16
NDF23RG	E-17 - G-6
NDF26RT	G-7 - H-24
NU424RH	J-1 - J-16
NDU32RU	J-17 - L-6
	טים יוינ

Floor Plan	D-3 - D-4
Accessories Group	D-5 - D-6
Bath Group	D-7 - D-8
Chassis Group	D-9
Curtain, Cushion & Pad Group	D-10-D-14
Dinette Group	D-15
Driver's Compartment Group	D-16
Electrical Group	D-17 - D-18
Exterior Body Group	D-19 - D-22
Galley Group	D-23
Heating & Air Conditioning Group	D-24
Interior Finish Group	E-1 - E-2
LP Group	E-3
Lounge Group	E-4
Water & Sewage Group	E-5
Window, Vent & Exterior Door Group	E-6 - E-16

## CURTAIN, CUSHION AND PAD GROUP (CONTINUED)



#### DINETTE BENCH CUSHIONS

Key	Part Number	U/M	Description
Ĭ	055017-01-J15	EA	Cushion - Dinette Bench - 8" x 76" x 5" - Brown Corduray
1	055017-01-J24	EA	Cushion - Dinette Bench - 8" x 76" x 5" - Green
1	055017-01-J25	EA	Cushion - Dinette Bench - 8" x 76" x 5" - Gold
1	065017-01-J26	EA	Cushion - Dinette Bench - 8" x 76" x 5" - Rust
	055018-01-J15	EA	Cover - Cushion - Dinette Bench - 8" x 76" x 5" - Brown Corduroy
	055018-01-J24	EA	Cover - Cushion - Dinette Bench - 8" x 76" x 5" - Green
	055018-01-J25	EA	Cover - Cushion - Dinette Bench - 8" x 78" x 5" - Gold
	055018-01-J?6	EA	Cover - Cushion - Dinette Bench - 8" x 76" x 5" - Rust
•	J57071-01-J15	EA	Cushion - Dinette Bench - Back - 16" x 76" x 5" - Brown Corduray
2	057071-01-J24	EA	Cushion - Dinette Bench - Back - 16" x 76" x 5" - Green
2	057071-01-J25	EA	Cushion - Dinette Bench - Back - 16" x 76" x 5" - Gold
2	057071-01-J26	EA	Cushion - Dinette Bench - Back - 16" x 76" x 5" - Rust
	057077-01-J15	EA	Cover - Cushion - Dinette Bench - 16" x 76" x 5" - Brown Corduroy
	057077-01-J24	EA	Cover - Cushion - Dinette Bench - 18" x 78" x 5" - Green
	067077-01-J25	EA	Cover - Cushion - Dinette Bench - 16" x 76" x 5" - Gold
	057077-01-J26	EA	Cover - Cushion - Dinette Bench - 16" x 76" x 5" - Rust
3	057067-01-J15	EA	Cushion - Dinette Bench - Seat - 21" x 76" x 5" - Brown Corduray
3	057087-01-J24	EA	Cushion - Dinette Bench - Seet - 21" x 76" x 5" - Green
3	067067-01-J25	EA	Cushion - Dinette Bench - Sest - 21" x 78" x 5" - Gold
3	067067-01-J26	EA	Cushion - Dinette Bench - Seat - 21" x 78" x 5" - Rust
	067074-01-J15	EA	Cover - Cushion - Dinette Bench - Sect - 21" x 76" x 5" - Brown Corduray
	067074-01-J24	EA	Cover - Cushion - Dinette Bench - Seat - 21" x 76" x 5" - Green
	067074-01-J25	EA	Cover - Cushion - Dinette Bench - Seat - 21" x 76" x 5" - Gold
	067074-01-J26	EA	Cover - Cushion - Dinette Bench - Seet - 21" x 76" x 5" - Rust

## CURTAIN, CUSHION AND PAD GROUP (CONTINUED)

#### DINETTE SEAT CUSHIONS

Kig	Part Number	U/M	Description
4	055017-02-J15	EA	Cushion - Dinette - Back - 14 1/4" x 38" x 5" - Brown Corduroy
4	055017-02-J24	EA	Cushion - Dinette - Back - 14 1/4" x 38" x 5" - Green
4	055017-02-J25	EA	Cushion - Dinette - Back - 14 1/4" x 38" x 5" - Gold
4	055017-02-J26	EA	Cushion - Dinette - Back - 14 1/4" x 38" x 5" - Rust
	055018-02-J15	EA	Cover - Cushion - Dinette - Back - 14 1/4" x 38" x 5" - Brown Corduroy
	055018-02-J24	EA	Cover - Cushion - Dinette - Back - 14 1/4" x 38" x 5" - Green
	055018-02-J25	EA	Cover - Cushlon - Dinette - Back - 14 1/4" x 38" x 5" - Gold
	055018-02-J28	EA	Cover - Cushion - Dinette - Back - 14 1/4" x 38" x 5" - Rust
5	055017-03-J15	EA	Cushion - Dinette - Seat - 22.5" x 38" x 5" - Brown Corduroy
5	055017-03-J24	EA	Cushion - Dinette - Seat - 22.5" x 38" x 5" - Green
5	055017-03-J25	EA	Cushlon - Dinette - Seet - 22.5" x 38" x 5" - Gold
5	055017-03-J28	EA	Cushion - Dinette - Seat - 22.5" x 38" x 5" - Rust
	055018-03-J15	EA	Cover - Dinette Cushion - Seet - 22.5" x 38" x 5" - Brown Corduroy
	055018-03-J24	EA	Cover - Dinette Cushion - Seat - 22.5" x 38" x 5" - Green
	055018-03-J25	EA	Cover - Dinette Cushion - Seat - 22.5" x 38" x 5" - Gold
	055018-03-J26	EA	Cover - Dinette Cushion - Seet - 22.5" x 38" x 5" - Ruet

#### OVERHEAD BUNK CUSHION

Key	Part Number	U/M	Description
6	054 <del>69</del> 3-02-J15		Cushion - Bunk - 29.5" x 22.5" x 76" x 5" - Brown Corduroy
6	054693-02-J24		Cushion - Bunk - 29.5" x 22.5" x 76" x 5" - Green
6	0 <del>54693-</del> 02-J25	EA	Cushion - Bunk - 29.5" x 22.5" x 76" x 5" - Gold
6	054693-02-J26	EA	Cushion - Bunk - 29.5" x 22.5" x 76" x 5" - Rust
	054694-02-J15	EA	Cover - Bunk Cushion - 29.5" x 22.5" x 76" x 5" - Brown Corduroy
	0 <del>54694-</del> 02-J24		Cover - Bunk Cushlon - 29.5" x 22.5" x 76" x 5" - Green
	054 <del>89</del> 4-02-J25		Cover - Bunk Cushion - 29.5" x 22.5" x 76" x 5" - Gold
	054694-02-J26		Cover - Bunk Cushion - 29.5" x 22.5" x 76" x 5" - Rust

#### CORNER LOUNGE CHAIR CUSHIONS

Key	Part Number	U/M	<b>Description</b>
7	058636-01-J15	EA	Cushion - Back - Corner Lounge Chair - Brown Corduroy
7	058638-01-J24	EA	Cushion - Back - Corner Lounge Chair - Green
7	058836-01-J25	EA	Cushion - Back - Corner Lounge Chair - Gold
7	056636-01-J26		Cushion - Back - Corner Lounge Chair - Rust
8	058637-01-J15	EA	Cushion - Seat - Corner Lounge Chair - Brown Corduray
8	058637-01-J24		Cushion - Seat - Corner Lounge Chair - Green
8	05 <b>663</b> 7-01-J25	EA	Cushion - Seat - Corner Lounge Chair - Gold
6	05 <b>66</b> 37-01-J26		Cushion - Seat - Corner Lounge Chair - Rust

#### LOUNGE CUSHIONS

Key	Pari Number	U/M	Description
Ď	0571 <del>99-</del> 01-J15	EA	Cushion Asm Complete - Glideout - Right - Brown Cordurby
9	0571 <del>99-</del> 01-J24	EA	Cushion Asm Complete - Glideout - Right - Green
9	0571 <b>99-</b> 01-J25	EA	Cushion Asm Complete - Gildeout - Right - Gold
9	057199-01-J26	EA	Cushion Asm Complete - Gildeout - Right - Rust
	058948-05-J15	EA	Cushion - Boister - 15" x 36" x 7" x 10" - Brown Corduroy
	/J <del>56948-05-</del> J24	EA	Cushion - Boister - 15" x 36" x 7" x 10" - Green
	058948-05-J25	EA	Cushion - Boister - 15" x 36" x 7" x 10" - Gold
	056948-05-J26	EA	Cushion - Boister - 15" x 36" x 7" x 10" - Rust
	0 <del>58949-</del> 05-J15	EA	Cover - Cushion - Boister - 15" x 36" x 7" x 10" - Brown Corduray
	0 <del>58949-</del> 05-J24	EA	Cover - Cushion - Bolster - 15" x 36" x 7" x 10" - Green
	05 <del>6949-</del> 05-J25	EA	Cover - Cushion - Boister - 15" x 36" x 7" x 10" - Gold
	058949-05-J28	EA	Cover - Cushion - Bolster - 15" x 36" x 7" x 10" - Rust

				TT CHAIRS
	Key	Part Number	U/M	Description
	10	064674-02-J15	EA	
	10	054674-02-J24	EA	TT Chair - Complete - Green
	10	054674-02-J25		TT Chair - Complete - Gold
	10	054674-02-J26	EA	TT Chair - Complete - Rust
	11	054790-02-J15	EA	Cushion - TT Chair - Brown Corduroy
D-11	11	054700-02-J24	EA	Cushion - TT Chair - Green
B-11	11	054700-02-J25	EA	Cushion - TT Chair - Gold
	11	054700-02-J26	EA	Cushion - TT Chair - Rust

## 1978 WINNEBAGO TABLE OF CONTENTS

• •	
WD420RG	A-1 - B-12
WD423RB	B-13 - D-2
WC525RB J2	D-3 - E-16
WDF23RG	E-17 - G-6
WDF26RT	G-7 - H-24
WD424RH	I-1 - J-16
WDU32RU	J-17 - L-6

Floor Plan	D-3 - D-4
Accessories Group	D-5 - D <i>-</i> 6
Bath Group	D-7 - D-6
Chassis Group	D-9
Curtain, Cushion & Pad Group	D-10 - D-14
Dinette Group	D-15
Driver's Compartment Group	D-16
Electrical Group	D-17 - D-18
Exterior Body Group	D-19 - D-22
Galley Group	D-23
Heating & Air Conditioning Group	D-24
Interior Finish Group	E-1 - E-2
LP Group	E-3
Lounge Group	E-4
Water & Sewage Group	E-5
Window, Vent & Exterior Door Group	E-6 - E-16
. = =	

#### **CURTAIN, CUSHION AND PAD GROUP (CONTINUED)**

#### **CURTAIN, CUSHION AND PAD GROUP (CONTINUED)**

#### BUCKET SEATS, ARMRESTS AND HEADRESTS

Key	Part Number	U/M	Description
	054193-03-J15	EA	Seat Asm Single Bucket w/Left Armrest
			- w/o Slide or Headrest - Brown Corduroy
	054193-03-J24	EA	Seat Asm Single Bucket w/Left Armrest - w/o Slide or Headrest - Green
	054193-03-J25	EA	Seat Asm Single Bucket w/Left Armrest - w/o filde or Headrest - Gold
	054193-03-J26	EA	Seat Asm Single Bucket w/Left Armrest - w/o Slide or Headrest - Rust
	054193-04-J15	EA	Spat Asm Single Bucket - w/Right Armrest
			w/o Slide or Headrest - Brown Corduroy
	054193-04-J24	EA	Seat Asm Single Bucket w/Right Armrest - w/o Silde or Headrest - Green
	054193-04-J25	EA	Seat Asm Single Bucket w/Right Armrest - w/o Silde or Headrest - Gold
	054193-04-J26	EA	Seat Asm, - Single Bucket w/Right Armrest - w/o Slide or Headrest - Rust
	053358-01-J15	EA	Cover - Single Bucket - Bottom - Brown Corduroy
	053358-01-J24	EA	Cover - Single Bucket - Bottom - Green
	053356-01-J25	EA	Cover - Single Bucket - Bottom - Gold
	053356-01-J26	EA	Cover - Single Bucket - Bottom - Rust
	053356-02-J15	EA	Cover - Single Bucket - Back - Brown Corduroy
	053358-02-J24	EA	Cover - Single Bucket - Back - Green
	053358-02-J25	EA	Cover - Single Bucket - Back - Gold
	053358-02-J26	EA	Cover - Single Bucket - Back - Rust
	019722-01-000	EA	Headrest Asm Foam w/o Cover
	053354-01-J15	EA	Headrest Cover - Brown Corduroy
	053354-01-J24	EA	Headrest Cover - Green
	053354-01-J25	EA	Headrest Cover - Gold
	053354-01-J26	EA	Headrest Cover - Rust
	050275-01-700	EA	Armrest Asm Foam w/o Cover - Right
	050276-01-700	EA	Armrest Asm Foarri w/o Cover - Left
	053357-01-J15	EA	Armrest Cover - Right or Left - Brown Corduroy
	053357-01-J24	EA	
	053357-01-J25	EA	Armrest Cover - Right or Left - Gold
	053357-01-J26	EA	
	029136-01-000	EA	Grommet - Headrest - Brown Nylon
	031133-01-000	EA	· · · · · · · · · · · · · · · · · · ·
	038658-03-000	EA	Screw - Shoulder - 1/2" x 1 3/4" - Hex Socket (Armrest Fastener)

#### PAD8

Key	Part Number	U/M	Description	
-	055252-01-J15	EA	Pad - Pullout Table Cabinet - Palomino Vinyl	
	050051-01-J15	EA	Pad - Sleeper Board - Left - Palomino Vinyl	
	056051-02-J15	EA	Pad - Sleeper Board - Right - Palomino Vinyl	
	05 <b>60</b> 52-01-J15	EA	Pad - Locking Pillar - Left - Palomino Vinyl	
	056052-02-J15	EA	Pad - Locking Pillar - Right - Palomino Vinyl	
	056053-01-J15	ĒA	Pad - Hinging Pillar - Right - Palomino Vinyl	
	058053-02-J15	EA	Pad - Hinging Pillar - Left - Palomino Vinyi	
	056054-01-J15	EA	Pad - Headliner - Left - Palomino Vinyl	La
	058054-02-J15	EA	Pad - Headliner - Right - Palomino Viriyi	W
	045206-27-J15	EA	Pad - Sidepanel - Cab Door - Left - Brown Corduroy	W
	045208-27-J24	EΑ	Pad - Sidepanel - Cab Door - Left - Green	W
	045206-27-J25	EA	Pad - Sidepanel - Cab Door - Left - Gold	W
	045208-27-J28	EA	Pad - Sidepanel - Cab Door - Left - Rust	W
	045205-27-J15	EA	Pad - Sidepanel - Cab Door - Right - Brown Corduroy	W
	045205-27-J24	EA	Pad - Sidepanel - Cab Door - Right - Green	W
	045205-27-J25	EA	Pad - Sidepanel - Cab Door - Right - Gold	
	045205-27-J26	EA	Pad - Sidepanel - Cab Door - Right - Rust	

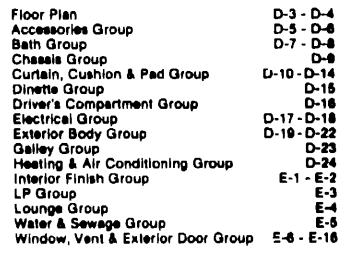
## 1978 WINNEBAGO TABLE OF CONTENTS

WD420RG	A-1 - B-12
WD423RB	B-13 - D-2
WC525RB J2	D-3 - E-16
WDF23RG	E-17 - G-6
WDF26RT	G-7 - H-24
WD424RH	i-1 - J-16
WDU32RU	J-17 - L-6

#### **CURTAIN HARDWARE**

Key	Part Number	U/M	Description
•	052327-04-236		Track - Curtain - Brown Alum 89" w/Holes
	053272-04-200	EA	Track - Curtain - Off White Atum 89" w/Holes
	056001-01-000	EA	Bracket - Shade - Lett
	056002-01-000	EA	Bracket - Shade - Right
	009107-01-000	EA	——————————————————————————————————————
	018031-42-000	EA	Track - Curtain - "L" Rod - Alum, Extr 90"
	009701-01-000		Carrier - "L" Rod - Curtain
	009702-01-000	EA	End Stop - "L" Rod - Curtain

#### 1978 WC525RB J2 INDEX



#### **FABRICS AND TRIMS**

Key	Parl Number	U/M	Description
-	053325-01-000	YD	Fabric - Drapery - Parchment
	045957-01-000	ΥD	Fabric - Upholstery - Brown Corduroy
	052352-01-000	YD	Fabric - Upholstery - Green
	052352-02-000	YD	Fabric - Upholstery - Gold
	052352-03-000	YD	Fabric - Upholstery - Rust
	045958-01-000	YD	Vinyl - Non Expanded 27 oz Palomino
	045058-02-000	YD	Vinyl - Expanded 28 oz Palomino
	045958-03-000	YD	Vinyl - Non Support 16 Gauge Film
	052859-02-J15	FT	Accent Trim - Brown Corduray
	052 <del>859</del> -02-J24	FT	Accent Trim - Green
	052859-02-J25	FT	Accent Trim - Gold
	052859-02-J26	FT	Accent Trim - Rust
	05285 <del>9-</del> 01-J15	FT	Accent Trim - Palomino Vinyl
	054676-03-J15	EA	Button Asm Covered - Brown Corduroy
	054676-03-J24	EA	
	054676-03-J25	EA	Button Asm Covered - Gold
	054676-03-J26	EA	Button Asm Covered - Rust



Parl Number

029130-01-000

029155-01-000

029156-01-000

029092-01-000

5 029093-01-000











#### **DINETTE GROUP**

#### **DRIVER'S COMPARTMENT GROUP**

Key	Part Number	U/M	Description
-	055056-01-J15	EA	Cabinet Asm Dinette Seat - Right - w/o Door or Hardware
	055057-01-J15	EA	Cabinet Asm Dinette Seat - Left - w/o Door or Hardware
	053653-14-J15	EA	Door Asm Dinette Seat Cabinet - 11 1/4" x 15 13/16" - w/o Hardware
	053698-01-J15	EA	Cabinet Asm Dinette Overhead - w/o Doors or Hardware
	053653-03-J15	EA	Door Asm Dinette Overhead Cabinet - 21 1/2" x 9 1/2" - w/o Hardware
	053192-01-J15	EA	Table Asm Dinette w/o Hardware - Mocha Leather
	047842-01-000	EA	Hardware Kit - Dinette Table Leg
	047809-03-000	EA	Hardware Kit - Dinette Table - Wall Mount

#### OPTIONAL DINETTE W/COUCH AND PEDESTAL TABLES

Key	Part Number	U/M	Description
•	053203-07-J15	EA	Table Asm Pedestal - w/o Hardware - Mocha Leather
	009040-02-000	EA	Leg - Pedestal Table - 2.25" O.D. x 27.5" - Chrome
	009040-03-000		Base - Table Leg (Mounts on Table)
	041194-01-000		Base - Table Leg (Mounts on Floor)
	053711-01-J15		Cabinet Asm Dinette Bench - w/o Slide Asm.
	054008-01-000		Slide Asm Couch - w/Legs
	022517-01-000		End Cap - Gaucho Leg - 1" x 1" - Brown

47	Part Number	U/M	Description
_	049943-01-000	EA	Pedestal - Complete - Swivel Seat
	007222-01-000	EA	Belt Asm Seat - 2" x 60" - Black
	041332-01-000	EA	Washer - Flat - 15/32" I.D. x 2 3/8" O.D.
	049360-03-000	EA	Console - Overhead - w/o Gauges or Switches
	031035-01-000	EA	Gauge - Hourmeter - Generator
	052577-01-000	EA	Gauge - Voltmeter
	024976-01-000	EA	Switch - Generator - w/o Circuit Board
	024462-01-000	EA	Switch - Battery Condition
	046685-01-000	EA	Plaque - Mounting - Battery Switch
	024461-01-000	EA	Switch - Battery Changeover
	050015-01-000	EA	Bracket - Overhead Console
	052367-01-000	EA	Lighter Asm Cigarette
	007041-01-000	EA	Bezal - Cigarette Lighter
	0 <b>39639-</b> 01 <b>-0</b> 00	EA	Bezel - Transmission Control
	041425-01-000	EA	* = : =:
	041329-01-000	EA	Bracket - Motor Cover/Floor
	048223-01-000	ĒΑ	Bracket - Motor Cover
	040697-03-000	EA	
	045205-27-J15	EA	
	045205-27-J24	EA	
	045205-27-J25	EA	
	045205-27-J26	EA	Side Panel - Cab Door - Right - Rust
	045206-27-J15	EA	
	045206-27-J24	EA	
	045206-27-J25	EA	
	045206-27-J26	EA	Side Panel - Cab Door - Left - Rust
	049797-01-000	EA	
	039646-06-000	EA	
	023812-04-000	EA	
	041476-01-000	FT	
	048656-01-000	ĒΑ	Bracket - Catch - Bunk

#### 1978 WINNEBAGO FABLE OF CONTENTS

WD420RG	A-1 - B-12
WD423RB	B-13 - D-2
WC525RB J2	· D-3 - E-18
WDF23RG	E-17 - G-6
WDF26RT	G-7 - H-24
WD424RH	I-1 - J-16
WDU32RU	J-17 - L-6

loor Plan	D-3 - D-4
ccessories Group	D-5 - D-6
ath Group	D-7 - D-8
hassis Group	D-9
iurtain, Cushion & Pad Group	D-10-D-14
Inette Group	D-15
river's Compartment Group	D-16
lectrical Group	D-17 - D-18
xterior Body Group	D-19 - D-22
lalley Group	D-23
leating & Air Conditioning Group	D-24
nterior Finish Group	E-1 - E-2
P Group	E-3
ounge Group	E-4
Vater & Sewage Group	Ē·5
Vindow, Vent & Exterior Door Group	E-6 - E-16

#### **ELECTRICAL GROUP**

#### **ELECTRICAL GROUP (CONTINUED)**

#### BULBS

Key	Parl Number	U/M	Description
•	037935-01-000	EA	Bulb - 1157
	038010-01-000	EA	Bulb - 1143
	008103-01-000	EA	Bulb - 53
	008213-01-000	EA	Bulb - 57
	008214-01-000	EA	Bulb - 67
	008215-01-000	ĒA	Bulb - 1003
	008216-01-000	EA	Bulb - 1034
	008217-01-000	EA	Bulb - 1073
	008218-01-000	EA	Bulb - 1141
	008219-01-000	EA	Bulb - 656
	008220-01-000	EA	Bulb - 12V - 25W
	036196-01-000	EA	Bulb - 194
	700020-01-000	EA	Bulb - 12V - 20W - 1383
	100050-01-000	<u>~</u> ~	BO:0 124 - 6444 - 1444

#### EXTERIOR LIGHTS

Key	Part Number	U/M	Description
• •	031054-02-000	EA	Lamp Asm Tail Light - Left w/Lens
	031055-02-000	EA	Lamp Asm Tail Light - Right w/Leni
	031054-01-701	EA	Lens - Tall Light - Left or Right
	042405-03-000	· EA	
	042405-04-000	EA	Lens - Clearance Light - Red
	042405-05-000	EA	Lens - Clearance Light - Amber

#### INTERIOR LIGHTS

Key	Parl Number	U/M	Description
•	033508-02-000		Light - Dome - Ivory - 1 Bulb - US
	033508-03-000	EA	Light - Dome - Ivory - 1 Bulb - CSA
	033509-02-000		Light - Dome - Ivory - 2 Bulb - US
	033509-03-000		Light - Dome - Ivory - 2 Bulb - CSA
	024642-01-000		Lens - Dome - Light - 1 Bulb
	024643-01-701	EA	Lens - Dome Light - 2 Bulb
	024418-01-000	EA	Lamp Asm Map/Gauge/Aisle
	024473-01-000		Light - Aircraft - 1 Bulb - Gold

#### FUSES AND CIRCUIT BREAKERS

Key	Part Number	U/M	Description
-	056473-01-000	EA	Fuse - Slow Blow - 6 1/4" Amp.
	008233-01-000	EA	Fuse - 12 Volt - 6 Arnp.
	008234-01-000	EA	
	008235-01-000	EA	
	008236-01-000	EA	
	008248-01-000	EA	
	008252-01-000	EA	
	008208-01-000	EA	Circuit Breaker - 12 Volt - 40 Amp.
	008211-01-000	EA	Circuit Breaker - 12 Volt - 6 Amp.
	008268-01-000	EA	Circuit Breaker - 12 Voit - 30 Amp. w/Mount
	033573-01-000	EA	Circuit Breaker - 12 Volt - 20 Amp, w/Mount
	040051-01-000	EA	Circuit Breaker - 110 Voit - 20 Amp TQL

#### WIRE, SWITCHES, AND RECEPTACLES

Key	Part Number	U/M	Description
-	008024-01-000	FT	Wire - 18.5 Bonded - Orange/White/Yellow/Blue/Brown
	006025-01-000		Wire - 18.5 Bonded - Orange/White/Yellow/Blue/Green
	006026-01-000		Wire - 18.5 Bonded - Blue/Red/Yellow/Orange/White
	008030-01-000	FT	Wire - 18.4 Bonded
	006251-01-000	EA	Holder - Fuse - Black - Screw Type
	008277-01-000	EA	Holder - Fuse - Black - Panel Mount
	008195-01-000	EA	Switch - Push Button - 12 Volt
	006077-01-000	EA	Plaque - Compressor Switch
	008054-01-000	EA	
	008052-01-000	EA	
	034818-04-000	EA	· · · · · · · · · · · · · · · · · · ·
	039338-01-000	EA	Cover Plate - Receptacle - Plastic - Brown
	039342-01-000	EA	Receptacle - Duplex Brown - T Junction
	024971-01-000	EA	Cover Plate - Receptacle - Jumbo Steel Brown
	039343-01-000	EA	Cap - End - Receptacle
	006162-01-000	EA	Switch - Double Toggle - Spade Brown
	008163-01-000	EA	
	006164-01-000	EA	Cover Plate - Switch - Brown
	024924-01-000	EA	Receptacle - Power Cord
	008058-01-000	EA	Adaptor - Power Cord
	047353-01-000	EA	•
	047351-01-000	EA	Receptacle - Ground Fault Interrupter - 125 Volt, Black

#### MISCELLANEOUS ELECTRICAL COMPONENTS

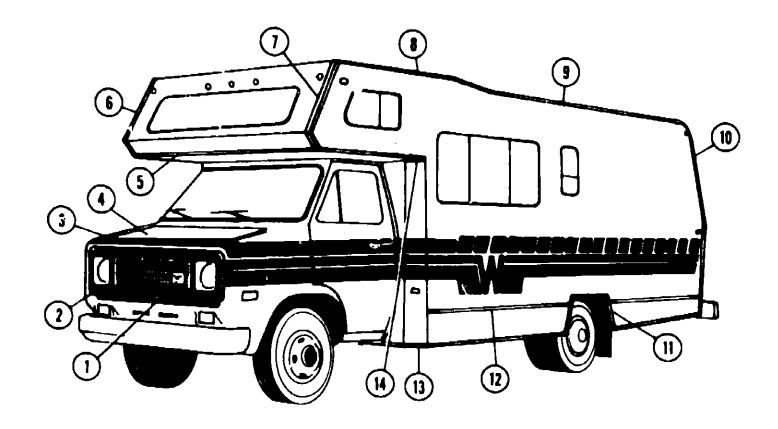
Key	Parl Number	U/M	Description
_	047338-01-000	EΑ	Iscilator - Dual Battery
	047389-01-700	EA	Battery - 12 Volt - 105 Amp. Deep Cycle - Dry
	008188-01-000	EA	
	046775-01-000	EA	
	039950-02-000	EA	Control Center - 30 Amp. w/Door - UL
	039950-01-702	EA	Circuit Board - 6 Prong - Control Center
	039950-01-701	EA	Circuit Board - 5 Prong - Control Center - w/Light
	039950-01-700	EΑ	Circuit Board - 3.5" x 2" - Control Center - w/o Light
	054544-01-000	EA	Control Center - 37 Arrip - VL
	048812-04-000	EA	•
	048812-C5-000		
	048812-06-000	EA	Insert - Control Panel - w/o Thermostat Mount Holes
	039661-01-000	EA	Sending Unit Kit - Wemac
	024459-01-000	EA	
	024462-01-000	EA	
	031035-01-000	EA	
	024976-01-000	EA	
	024460-01-000	EA	Gauge Vacuum
	036617-01-000	EA	
	008181-01-000	EA	

#### 1978 WINNEBAGO TABLE OF CONTENTS

WD420RG	A-1 - B-12
WD423RB	B-13 - D-2
WC525RB J2	D-3 - E-16
WDF23RG	E-17 - G-6
WDF26RT	G-7 - H-24
WD424RH	I-1 - J-16
WDU32RU	J-17 - L-6

Floor Plan	D-3 - D-4
Accessories Group	D-5 - D-6
Bath Group	D-7 - D-8
Chasels Group	D-9
Curtain, Cushion & Pad Group	D-10-D-14
Dinette Group	D-15
Driver's Compartment Group	D-16
Electrical Group	D-17 - D-18
Exterior Body Group	D-19 - D-22
Galley Group	D-23
Heating & Air Conditioning Group	D-24
Interior Finish Group	E-1 - E-2
LP Group	E-3
Lounge Group	E-4
Water & Sewage Group	E-5
Window, Vent & Exterior Door Group	E-6 - E-16

## **EXTERIOR BODY GROUP**



			·				
Coy	Part Number	U/M	Description	Key	Part Number	U/M	Description
1	031161-01-000	EA	Label - Grille - Flying "W"	10	039964-04-000	EA	Trim - Contour - Backwall - Left - Beige
2	045282-02-000	EA	Grille - Plastic - Bronze	•	039964-03-000	EA	Trim - Contour - Backwall - Right - Beige
3	040843-02-000	EA	Front End Asm Fiberglass - Beige - Includes Hood w/o Front Grille	11	039624-04-000	EA	Trim - Wheel Well - Rear - Left or Rig at
4	040845-02-000	EA	Hood Asm Beige	12	002444-02-003	EA	Extr Feature Strip - Alum, - 16' w/o Insert
5	039644-02-000	EA	Trim - Slesper Board - Beige	•	001030-04-002	EA	Insert - Feature Strip - Antique Bronze Stucco - 17'
•	039616-01-000	EA	Hinge - Hood - (2 used per hood)	•	009731-01-000		
•	035388-01-000	EA	Hood Pin Kit - 7/16" x 20 x 3.50" Long	13	043442-01-000	EA	Trim - Wingwall - Bottom - Left
•	007160-01-000	EΑ	Clasket - Tire Carcase - 3/16" x 2" x 2"	•	043442-02-000	EA	
•	037449-01-000	EA	Well Nut - 10 - 32 x .812" Long	14	048610-03-000	EA	— — — — — — — — — — — — — — — — — — —
6	039635-04-000	EA	Trim - Contour - Sleeper Section - Right - Beige	•	048610-04-000	EA	Trim - Corner - Wingwall - Right - Beige
7	039635-03-000	EA	Tri:n - Contour - Sleeper Section - Left - Beige	•	002365-02-001	ĒĀ	Extr U-Channel - 1" Serrated x 10" Anod.
8	039634-03-000	EA	Trim - Contour - Roof - Left - Beige	•	039629-01-000	FT	Extr Vinyl - Sleeper Joint
•	039634-04-000	EA	Trim - Contour - Roof - Right - Beige	•	043915-01-000	FT	Extr Vinyl - "B" Piller/Wingwell
9	034922-07-000	EA	Trim - Sidewall/Roof - Upper - Left or Right - Beige	•	Not Illustrated	• •	

#### 1976 WINNEBAGO TABLE OF CONTENTS

WD420RG	A-1 - B-12
WD423RB	B-13 - D-2
WC525RB J2	D-3 - E-16
WDF23RG	E-17 - G-6
WDF26RT	G-7 - H-24
WD424RH	i-1 - J-16
WDU32RU	J-17 - L-8

loor Plan	D-3 - D-4
ccessories Group	D-5 - D-6
ath Group	D-7 - D-8
hassis Group	D- <b>9</b>
urtain, Cushion & Pad Group	D-10-D-14
Inette Group	D-15
river's Compartment Group	D-16
lectrical Group	D-17 - D-18
xterior Body Group	D-19 - D-22
lalley Group	D-23
leating & Air Conditioning Group	D-24
nterior Finish Group	E-1 - E-2
P Group	E-3
ounge Group	E-4
Vater & Sewage Group	£-5
Vindow, Vent & Exterior Door Group	E-6 - E-16

#### EXTERIOR BODY GROUP (CONTINUED)

#### EXTERIOR BODY PANELS AND SHEET ALUMINUM

ley	Part Number	U/M	Description
•	054115-01-J15	EA	Backwall Asm.
	053723-01-J15	EA	Sidewall Asm Left
	053988-01-J15	EA	Sidewall Asm Right
	054016-01-J15	EA	Roof Asm.
	054016-01-700	EA	Roof Section - Sleeper Board to First Section
	054169-01-J15	EA	Sleeper Board Asm.
	039155-02-008	EA	Alum Beige - Mesa I Design024" x 36" x 60"
	039155-02-003	EA	Alum Beige - Mesa I Design024" x 36" x 360"
	039155-02-007	EA	Alum, - Beige - Mesa I Design024" x 48" x 60"
	039155-02-006	EA	Alum Belge - Mesa I Design024" x 48" x 360"
	039155-02-009	EA	Alum Beige - Mesa I Design024" x 12" x 360"
	044487-01-001	EA	
	028545-01-000	EA	Alum Beige Greyhound Design 48" x 96"
	001018-01-024	EA	Alum Beige - No Design - 48" x 96"
	000668-01-000	BF	Styrofoam - 3/4" x 24" x 96"
	039155-30-001	EA	•
	039155-30-004	EA	Alum Beige - Mesa II Design024" x 36" x 384"
	039155-30-005	EA	Alum Beige - Mesa II Design024" x 48" x 60"
	039155-30-008	EA	
	039155-30-009	EA	

NOTE: The raised portion of Mesa I aluminum is 1.6757" wide. The raised portion of Mesa II aluminum is .857" wide.

#### LABELS AND DECALS

Key	Parl Number	U/M	Description
	006010-01-000	EA	Decal - Winnebago - Brown/Chrome
	006023-01-000	EA	Label - Water Only
	00 <b>6</b> 025-01-000	EA	Label - Gas
	006028-01-000	EA	Label - Drain Cap - 2" x 3"
	006031-01-009	EA	Label - Potable Water Only
	006187-01-000	EA	Label - Sewage
	006166-01-000	EA	Label - Waster Water
	006199-01-000	EA	Label - Exit - Escape Window
	031161-01-000	EA	Label - Flying "W" - Grille
	0 <b>39268-</b> 01 <b>-00</b> 0	EA	Label - Warning Aux. Loading
	008092-01-000	EA	Reflector - Stick on - Rectangular - Red
	00 <b>8093-</b> 01-000	EA	Reflector - Stick on - Rectangular - Amber
	050302-03-000	EA	Decal - Flying "W" - 13.75" High - Dark Ginger
	047504-01-000	EA	Decal - "Sportsman's Den"62"
	050313-01-000	EA	Decal - Logo - "Winnebago" - 2.80"
	047508-01-000	EA	Decai - Stripe - Side Strobe - Front - Right
	047506-02-000	EA	Decal - Stripe - Side Strobe - Center - Right
	047506-03-000	EA	Decal - Stripe - Side Strobe - Rear Right
	047508-04-000	EA	Decal - Stripe - Side Strobe - Front - Left
	047508-05-000	EA	Decai - Stripe - Side Strobe - Center - Left
	047508-08-000	EA	Decal - Stripe - Side Strobe - Rear - Left
	046102-01-000	EA	Decal - Logo "Sportsman's Den" - 1,82" x 13"
	041273-11-000	FT	Decal - Stripe - 2,26" - Dark Ginger
	048639-01-000	EA	Decal - Grille Accent - Inside
	048640-01-000	EA	
	041273-05-000	FT	
	043475-01-000	EA	Stencil - Stripe - Lower Right
	043475-02-000	ĒA	
	047731-01-000	EA	
	054531-01-000	EA	
	006040-01-000	EA	Tag - Gas Refueling Warning

#### EXPERIOR BODY GROUP (CONTINUED)

#### MIBUSTLANEOUS EXTERNALLY MOUNTED PARTS

Key	Part Number	U/M	Description
•	010230-02-000	EA	Fill - City Water - Recessed w/Twist Csp
	011020-02-000		Fill - Water - Recessed - Beige w/Snap Cap
••	011129-01-000	EA	Plumbing Seal - Roof Vent - 1 1/2"
••	011124-01-000	EA	Plumbing Seal - Roof Vent - 1 1/4"
	009126-01-000	EA	Handle - Assist w/o Light
	048817-01-000		Handle - Assist w/Light
	049347-01-000	EA	Mirror Head - 7 1/2" x 10 1/2" - Stainless Steel
	049349-01-000	EA	Arm - West Coast Mirror - Stainless Steel
••	The illustrated parts		own for this item is provided on the Common Items Fiche.

#### EXTERIOR PAINT

Part Number	U/M	Description
044486-01-000		Paint - Beige Acrylic Enamel - 1 Gallon
044486-03-000		Paint - Beige - Acrylic Enamel - 16 oz. Aerosol
044486-04-000		Paint - Beige - Acryllc Lacquer - 1 Gallon
045681-01-000		
045681-03-000		Paint - High Gloss Black - Acrylic Enamel - 16 oz Aeroso
043877-01-000		Paint - Saddle Bronze Metallic - 1 Gallon
043877-03-000		Paint - Saddle Bronze Metallic - 16 oz. Aerosol
041574-03-000	_	Paint - Dark Ginger Metallic - 16 oz. Aerosol
	044486-03-000 044486-04-000 045681-01-000 045681-03-000 043877-01-000 043877-03-000 041574-01-000	044486-01-000 EA 044486-03-000 EA 044486-04-000 EA 045681-01-000 EA 045681-03-000 EA 043877-01-000 EA 043877-03-000 EA

#### 1978 WINNEBAGO TABLE OF CONTENTS

A-1 - B-12
B-13 - D-2
D-3 - E-16
E-17 - G-6
G-7 - H-24
I-1 - J-16
J-17 - L-6

#### 1978 WC525RB J2 INDEX

Floor Plan	D-3 - D-4
Accessories Group	D-5 - D-6
Bath Group	D-7 - D-8
Chassis Group	D-9
Curtain, Cushion & Pad Group	D-10-D-14
Dinette Group	D-15
Driver's Compartment Group	D-16
Electrical Group	D-17 - D-18
Exterior Body Group	D-19 - D-22
Galley Group	D-23
Heating & Air Conditioning Group	D-24
Interior Finish Group	E-1 - E-2
LP Group	E-3
Lounge Group	E-4
Water & Sewage Group	E-5
Window, Vent & Exterior Door Group	E-6 - E-16

D-21

#### GALLEY GROUP

#### **HEATING AND AIR CONDITIONING GROUP**

			GALLEY CABINETRY	Key	Part Number	Ų/M	Description
iey	Part Number 053979-01-J15 053800-01-J15 053853-10-J15 053853-11-J15 053853-01-J15 053853-03-J15 053853-02-J15 053853-02-J15 047033-01-000 053853-04-J15 047205-02-000 053853-08-J15 054842-01-J15 054842-01-J15 054853-08-J15 053853-09-J15 053853-09-J15 053853-09-J15 053853-12-J15 056497-01-J15	WAAAAAAAAAAAAAAAAAAAAAAAAAAAAAAAAAAAAA	Description Cabinet Asm Galley - w/o Countertop, Doors or Hardware Countertop Asm Galley Cabinet - Butcher Block Door Asm Galley Cabinet - 29 1/2" x 13 3/4" - w/o Hardware Door Asm Galley Cabinet - 9 3/8" x 21 1/4" - w/o Hardware Cabinet Asm Galley Overhead - w/o Doors or Hardware Door Asm Galley Overhead Cabinet - 21 1/2" x 9 1/2" - w/o Hardware Cabinet Asm Microwave - w/o Doors or Hardware Door Asm Microwave - w/o Doors or Hardware Door Asm Microwave Cabinet - 15 1/4" x 11 1/4" - Right or Left - w/o Hardware Cabinet Asm Beverage - w/o Doors or Hardware Cork - 1/8" x 12" x 24" - Sand Natural Door Asm Beverage Cabinet - 22 3/16" x 20 1/16" - w/Insert - w/o Hardware Insert - Brass Grille - 15 1/4" x 17 1/8" Cabinet Asm Buffet - w/o Countertop, Doors, Drawers or Hardware Countertop Asm Buffet Cabinet - 19 1/2" x 14 3/8" - w/o Hardware Drawer Asm Euffet Cabinet - 13 7/8" x 5" x 20" Deep - w/o Hardware Door Asm Furnace - 15 3/4" x 13 1/8" - w/Insert - w/o Hardware Insert - Furnace Door - 10 1/8" x 12 1/2" - Brass Mesh Door Asm Buffet Cabinet - Lower Right - 8 1/4" x 14 3/8" - w/o Hardware Door Asm Buffet Cabinet - Lower Right - 8 1/4" x 14 3/8" - w/o Hardware		051768-01-000 051770-01-000 051771-01-000 056455-01-000 056779-01-000 024985-01-000 031604-01-000 039505-02-000 009200-01-000 055279-01-000 056113-01-000 049777-01-000 049778-01-000	EA EA EA EA EA EA	A/C - Compressor Mount Package - 350 C.I.D. A/C - Compressor - Rotolock - 10.3 A/C - Condenser Asm 350 C.I.D. C-Body A/C - Evaporator Asm. A/C - Clutch - 7" Drive Register w/Damper - 9.9" x 4.8" Duct - Flexible - 4" I.D. x 25' Bonnet - Heat Register Thermostat - Horizontal Wall Mount - Black Tape - Furnace - 1 1/2" Control - Asm Heater and A/C  Furnace - 22,000 BTU - w/Electric Ignition - Coleman 4322-749 Furnace - 28,000 BTU - w/Electric Ignition - Coleman 4328-749 Air Conditioner - 110 Volt - Roof Mount - 11,000 BTU Ivory - Coleman (w/o Inside Shroud) Shroud Asm Ceiling - Inside - Roof Air - Cool Only 11,000 BTU - Coleman Air Conditioner - 110 Volt - Roof Mount - 13,500 BTU Ivory - Coleman (w/o Inside Shroud) Shroud Asm Ceiling - Inside - Roof Air - Cool Only 13,500 BTU - Coleman

<sup>\*\*</sup>The illustrated parts breakdown for this Item is provided on the Common Items Fiche.

#### 1978 WINNEBAGO TABLE OF CONTENTS

•
A-1 - B-12
B-13 - D-2
D-3 - E-16
E-17 - G-8
G-7 - H-24
I-1 - J-16
J-17 - L-8

#### 1978 WC525RB J2 INDEX

Floor Plan	D3 - D-4
Accessories Group	D-5 - D-6
Bath Group	D-7 - D-8
Chassis Group	D-9
Curtain, Cushion & Pad Group	D-10 - D-14
Dinette Group	D-15
Driver's Compartment Group	D-16
Electrical Group	D-17 - D-18
Exterior Body Group	D-19-D-22
Galley Group	D-23
Heating & Air Conditioning Group	D-24
Interior Finish Group	E-1 - E-2
LP Group	Ē-3
Lounge Group	E-4
Water & Sewage Group	E-5
Window, Vent & Exterior Door Group	
THISON, THIN & EXIGITOR DOOR GIOUP	E-6 - E-16

#### GALLEY HARDWARE AND APPLIANCES

Key	Parl Number	U/M	Description
-	011032-01-000		Sink - Stainless Steel - Double w/Bolts
••	011053-01-000		Faucet - 8" - Swing Spout
	011085-01-000		Strainer - Stak
	053424-01-J15	EA	
	046954-03-000	EA	Stove Hood - Powered - Black
••	052583-01-000	EA	
••	049045-01-000	EA	
••		EA	
••	049045-01-000 049174-02-000	EA EA	Range - 4 Burner - Large Oven - Chrome Refrigerator - AC/DC/Gan - Sibir ET230/2 - Two Door Mod

<sup>&</sup>quot;The illustrated parts breakdown for this Item is provided on the Common Items Fiche.

#### INTERIOR FINISH GROUP

#### PANELING AND COUNTERTOP MATERIAL

<b>W</b> -		41.04	
Key	Part Number	U/M	Description
	045963-01-000	SF	Paneling - Buff Ceiling - 48" x 96" (32 SF)
	047401-01-000	SF	Paneling - Monkscloth - 48" x 96" (32 SF)
	039188-04-000	SF	Paneling - 705 Hickory - 48" x 98" (32 SF)
	045962-01-000	SF	Paneling - Deer Chateay - 48" x 96" (32 SF)
	045965-01-000	SF	Plastic Larninate - 48" x 96" - Mocha Leather (32 SF)
	045965-01-001	EA	Plastic Laminate - 48" x 48" - Mocha Leather
	045965-01-002	EA	Plastic Laminate - 1.19" x 90" - Mocha Leather
	<b>045964</b> -01- <b>000</b>	SF	Plastic Laminate - 48" x 96" - Wide Butcher Block (32 SF)
	045 <del>964-</del> 01-001	EA	Plastic Laminate - 48" x 48" - Wide Butcher Block
	0 <del>45964-</del> 01-002	EA	Plastic Laminate - 1.1ú" x 96" - Wide Butcher Block
	037682-01-000	SF	Plastic Laminate - 48" x 96" - Narrow Butcher Block (32 SF)
	037682-01-008	EA	Plastic Laminate - 48" x 48" - Narrow Butcher Block
	037682-01-009	EA	Plastic Laminate - 1.19" x 96" - Narrow Butcher Block
	047033-01-000	SF	Cork - 1/8" x 12" x 24" - Sand Natural
	047033-02-000	SF	Cork - 1/8" x 12" x 24" - Terrazzo Natural
			INTERIOR MOLDINGS AND TRIM
Key	Part Number	U/M	Description
•	024700-04-000	EA	Cover - Sidewati Roll Bar - 707 Hickory
	024700-06-000	EA	Cover - Sidewall Roll Bar - Ivory
	039512-02-000	EA	Cover - Hat Section - 707 Hickory
	039512-06-000	EA	Cover - Hat Section - Ivory
	047488-01-000	EA	Cover - Corner Hat/Hat
	047489-01-000	EA	Cover - Corner Tube/Tube
	003778-01-000	FT	U-Channel - 1" Dark Brown
	009779-01-000	FT	U-Channel - 1 1/8" Dark Brown
	009767-01-000	FT	Welting - Brown
	000726-07-000	EA	Batt Strip - 8' - 709 Hickory
	047354-01-000	EA	Batt Strip - 8' - 825 Buff
	009615-02-000	FT	T-Molding - 3/4" Brown
	009809-01-000	FT	Molding - Plastic - Corner O/S 1"
	009812-01-600	FT	Molding - Plastic - Corner O/S .50"
			FABRICS AND CARPET
Key	Part Number	U/M	Description
•	045960-01-000	SY	
	045969-01-000	SF	
	045961-01-000	ĒA	The transfer of the transfer o
	062264 01 000	CV.	One of Fig. 1

SY Carpet - Fashion Place Green

SY Carpet - Fashion Place Gold

SY Carpet - Fashion Place Rust

YD Fabric - Upholstery - Rust

YD Fabric - Drapery - Parchment
YD Fabric - Upholstery - Brown Corduroy
YD Fabric - Upholstery - Green
YD Fabric - Upholstery - Gold

YD Vinyl - Non Expande 27 oz - Palomino

YD Vinyl - Expanded 28 oz. - Palomino YD Vinyl - Non Support 16 Gauge Film

052351-01-000

052351-02-000

052451-03-000

053325-01-000 045957-01-000 052352-01-000 052352-02-000 052352-03-000

045958-01-000

045958-02-000

045958-03-000

#### INTERIOR FINISH GROUP (CONTINUED)

#### CABINET AND TABLE HARDWARE

047205-01-000	EΑ	Mesh - Grille Brass - 6 3/4" x 45 7/8"		•
047205-02-000	EA	Mesh - Grille Brass - 15 1/4" x 17 1/8"		
047008-01-000	EA	Lock Asm Right Door - Key Type Antique Brass (Gun Cabinet Door)		
047009-01-000	EA	Lock Asm Left Door - Key Type Antique Brass (Gun Cabinet Door)		
047007-01-000	EΑ	Lock Asm Key Type (Drawer Lock)	4070 WILL	VED 4 0 0
009151-01-000	EA	Warp Guard 48"	1978 WINI TABLE OF C	AEBVRO.
041931-01-000	EA	Kit - Cabinet Door Hinge	TABLE OF C	ONIENIS
041838-01-000	EA	Screw - 5 x 5/8" POH Antique Brass		
046541-01-000	EA	Kit Cabinet Door Latch - Upper	WD420RG	A-1 - B-12
009047-01-000	EA	Support - Door Cabinet - Overhead	WD423AB	B-13 - D-2
047809-02-000	EA	Hardware Kit - Dinette Table - Wall Mount	WC525RB J2	D-3 - E-16
047842-01-000	EA	Hardware Kit - Dinette Table Leg	WDF23RG	E-17 - G-6
047744-01-000	EA	Klt - Drawer Glide w/o Rail - Includes Hardware	WDF26RT	G-7 - H-24
		to Mount One (1) Drawer	WD424RH	I-1 - J-16
037688-01-000	FT	Rail - Drawer Gulde V	WDU3zRU	J-17 - L-6
045967-01-700	EA	Kit - Knob - 1 1/2" Dia Rustic Early American		
046542-01-000	EA	Kit - Cabinet Door Latch - Lower		
048543-01-000	EΑ	Kit - Drawer Pull		
048149-02-700	EA	Kit - Latch Asm Cabinet Door - 1.72" Stem		

#### CURTAIN HARDWARE

Key	Part Number	U/M	Description
•	052327-04-236		Track - Curtain - Brown Alum, - 89" w/Holes
	053272-04-200		Track - Curtain - Off White Alum 89" w/Holes
	056001-01-000		Bracket - Shade - Left
	056002-01-000		Bracket - Shade - Right
	009107-01-000		Guide - Nylon Snap - Curtain
	018031-42-000		Track - Curtain - "L" Rod - Alum, Extr 90"
	009701-01-000		Carrier - "L" Rod - Curtain
	009702-01-000		End Stop - "L" Rod - Curtain

**U/M** Description

Key Part Number

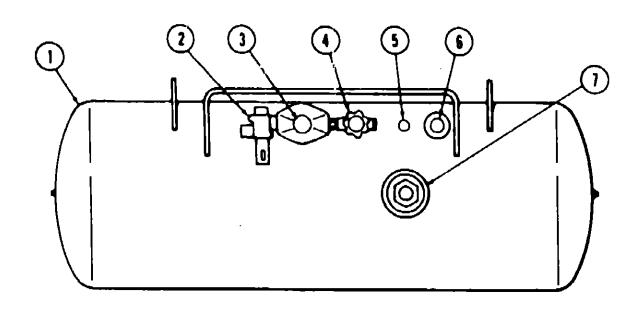
#### MISCELLANEOUS PARTS

Key	Part Number	U/M	Description
_	006113-01-000	EA	Jack - Hydraulic - 5 Ton w/Handle
	041944-01-700	EA	Fire Extinguisher - w/Bracket - Dry Chemical
	053552-01-J15	EA	Handle Asm Assist - Brown
	054185-01-000	EA	Owners Manual - Winnebago 1978
	034689-03-000	EA	Cover- Screw - PPH - 10 - Ivory
	009096-01-000	EA	Mirror - 1/8" x 12" x 42" - Beveled
	046113-01-000	EA	Rosette - Plastic - Mirror Mounting
	049797-01-000	EA	
	023812-04-000		Rail - Bunk - Brown - 75"
	041476-01-000		Track - Slide - PVC Dark Pecan - 12'
	048656-01-000		Bracket - Catch Bunk
	042933-03-000		Paint - Dark Brown - 16 oz. Aerosol
	042933-04-000		Paint - Dark Brown - 1 Gailon
	043568-04-000	EA	Paint - Saddle Brown Flat - 1 Gallon
	050413-01-000	ĒA	
	050414-01-000	EA	
	050415-01-000	EA	Humidity Meter - Ships Wheel

# 1978 WC525RB J2 INDEX

Floor Plan	D3 - D-4
Accessories Group	D-5 - D-6
Bath Group	D-7 - D-6
Chassis Group	D-9
Curtain, Cushion & Pad Group	D-10 - D-14
Dinette Group	D-15
Driver's Compartment Group	D-16
Electrical Group	D-17 - D-18
Exterior Body Group	D-19 - D-22
Galley Group	D-23
Heating & Air Conditioning Group	D-24
Interior Finish Group	E-1 - E-2
LP Group	E-3
Lounge Group	E-4
Water & Sewage Group	E-5
Window, Vent & Exterior Door Group	E-6 - E-16

#### LP GROUP



Key	Part Number	U/M	Description
Ĭ	040421-01-000		Tank Asm LP - Frame Mount - 83 Pound
•	042281-01-000		Tank Asm LP - Frame Mount - 42 Pound
2	047221-01-000	EA	Detector - LP Gas Leak
3	024712-01-000	_	Cover - LP Regulator
•	052163-01-000	EA	Regulator - Manual - LP Gas - 2 Stage
4	040421-01-703		Valve - Vapor Relief
5	040421-01-700	EA	Gauge - Liquid Level - 20% LP
6	040421-01-701		Valve - Filler - LP
•	040421-01-702		Cap - Plastic Fill Valve
7	040421-01-707	EA	Gauge - Float - w/Visible Dial - 83 Pound Tank
•	042281-01-700	EA	Gauge - Float - w/Visible Dial - 42 Pound Tank
•	040421-01-706	EA	Dial - Visible Face - Float Gauge (Tank w/o Electric Transmitter)
•	040421-01-705	EA	Dial - Transmitter - 0 - 90 Ohm (Float Gauge)
•	045703-03-000	EA	Hose Asm LP - 3/8" I.D. x 14"
•	047737-02-000	EA	
•	047737-03-000	EA	Support - LP Tank - 30.50"
•	Not Illustrated		opport to them 50.50

#### LOUNGE GROUP

#### STANDARD LOUNGE W/COUCH

Key	Part Number	U/M	Description
•	053712-01-J15	EA	Cabinet Asm Couch
	053656-01-J15	EA	Cabinet Asm Lounge Overhead - w/o Doors or Hardware
	053853-03-J15	EΑ	Door Asm Lounge Overhead Cabinet - 21 1/2" x 9 1/2" - w/o Hardware
	053956-01-J15	EA	Cabinet Asm Fishpole - Lounge Overhead
			·

#### OFTIONAL LOUNGE W/CORNER LOUNGE CHAIRS

Key	Part Number 053977-01-J15 053855-01-J15 054029-01-J15 054772-01-J15	EA EA EA	Description Countertop Asm Lounge - Table - Moche Leather Support Asm Lounge Table Cabinet Asm Corner Chair - Left Cabinet Asm Corner Chair - Right	WD420RG WD423RB WC525RB J2 WDF23RG WDF26RT WD424RH WDU32RU	A-1 - B-12 B-13 - D-2 D-3 - E-16 E-17 - G-6 G-7 - H-24 I-1 - J-16 J-17 - L-6
-----	---	----------------	---	--	--

## OPTIONAL LOUNGE W/SWIVEL CHAIRS

Key	Part Number 054555-01-J15 054553-01-J15 054552-01-J15	EA EA	Description Cabinet Asm Pullout Table - Mocha Leather - w/o Table or Pad Countertop Asm Pullout Table Cabinet - Mocha Leather Table Asm Pullout - Mocha Leather
	054552-01-J15 055252-01-J15 045795-01-000		Pad Asm Pullout - Mocha Leather Pad Asm Pullout Table Cabinet - Palomino Vinyl Glass Holder - Plastic

#### 1978 WC525RB J2 INDEX

loor Plan	D3 - D-4
Accessories Group	D-5 - D-6
Sath Group	D-7 - D-6
Chassis Group	D-9
Curtain, Cushion & Pad Group	D-10 - D-14
Dinette Group	D-15
Driver's Compartment Group	D-16
lectrical Group	D-17 - D-18
Exterior Body Group	D-19 - D-22
Gailey Group	D-23
Heating & Air Conditioning Group	D-24
nterior Finish Group	E-1 - E-2
.P Group	E-3
Lounge Group	E-4
Water & Sewage Group	<b>E</b> ∙5
Window, Vent & Exterior Door Group	E-6 - E-16

E-3 E-4

#### WATER AND SEWAGE GROUP

#### PLUMBING REPAIR PARTS

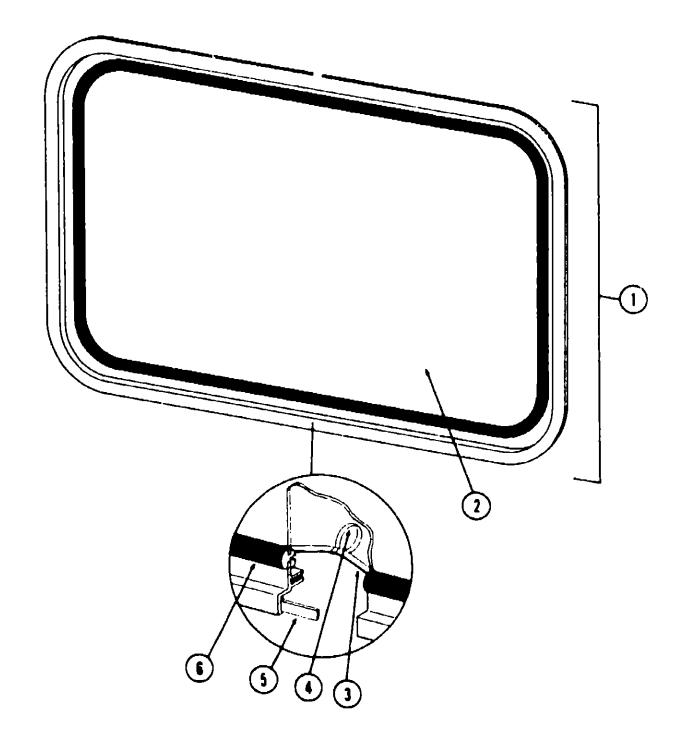
Key	Parl Humber	U/M	Description
••	040539-01-000	EA	Kit - Repair - 3/6" O.D. Plastic Tube
••	040540-01-000	EA	Kit - Repair - 1/2" O.D. Plastic Tube
••	040541-01-000	EA ·	Kit - Repair - 5/8" O.D. Plastic Tube
••	041279-02-000	EA	Pump - Water Flow 2.8 G.P.M PAR
	039647-02-000	EA	Filter - Water Pump 1/2" MPT
••	039609-01-000	EA	Valve - Stool - Plastic 3/6" x 1/2" F.P.T.
• •	039618-01-000	EA	Riser Asm 3/8" O.D. x 24" Tube
• •	039616-02-000	EA	Riser Asm 3/8" O.D. x 36" Tube
••	039818-04-000	EA	Riser Asm 3/8" O.D. x 72" Tube
••	041819-01-000	EΑ	Nut and Cone - Plastic 1/2" O.D. Tube
• •	039807-01-000	EA	Valve - Drain - Brass - 1/2" MPT
	004020-01-000	QT	Adhesive - ABS Cement
••	010201-01-000	EA	Hose - Sewer 3" x 10 FT m/Clamp
• •	010235-01-000	EA	Cap - Sewage 3"
••	010236-01-000	EA	Adapter - Hose 3" Sewage
• •	010234-01-00Ü	EA	Adapter - Bayonet
••	011091-01-000	EA	Waste - Continuous - Double Sink 11 7/8"
• •	011066-01-000	EA	P-Trap - Plastic - 1 1/4"
••	010205-01-000	EA	Valve - Sanitary - Thetford 3 x B
• •	010210-01-000	EA	Valve - Sanitary - Thetford 3HB
••	010133-01-000	EA	Adapter - Trap - Plastic 1 1/2" H x MPT
	010071-01-000	EA	Tee - Plastic - 1 1/2" H x H x H
	010079-01-000	EA	Tee - Plastic - 1 1/2" H x 1 1/2" H x 1 1/4" H
••	010091-01-000	EA	Wye - Plastic - 3" x 45 H x H x H
	010117-01-000	EA	Coupling - Plastic - 3" H x H
••	010134-01-000	EA	Adapter - Plastic - 1 1/2" M x MPT
••	050780-01-000	EA	Coupler - Rubber - 3" x 3"
••	0-002-01-000	EA	Kit - Plastic Fittings - Holding Tank
••	046524-02-000	EA	
	010209-05-000	EA	
	037845-01-000	FT	Tape - Butyl - 3/16" - Bead - Black
••	The illustrated parts	s break	down for this item is provided on the Common Items Fiche

<sup>\*</sup>The illustrated parts breakdown for this item is provided on the Common Items Fiche.

#### HOLDING TANKS AND WATER HEATERS

Key	Part Number	U/M	Description
•	054032-03-000		Tank Asm Holding w/Fittings - 25 Gallon
	054032-01-000	EA	Tank Asm Holding w/o Fittings - 25 Gallon
	054033-03-000		Tank Asm Holding w/Fittings - 32 Gallon
	054033-01-000		Tank Asm Holding w/o Fittings - 32 Gallon
	053519-02-000	ĒΑ	Tank Asm Water w/Fittings - 40 Gallon
	053519-01-000		Tank Asm Water w/c Fittings - 40 Gallon
	053520-02-000		Tank Asm Water w/Fittings - 20 Gallon
	053520-01-000		Yank Asm Water w/o Fittings - 20 Gallon
• •	051391-01-000	EΑ	——————————————————————————————————————
••1	he illustrated parts	breekd	own for this item is provided on the Common Items Fiche.

## WINDOW, VENT AND EXTERIOR DOOR GROUP

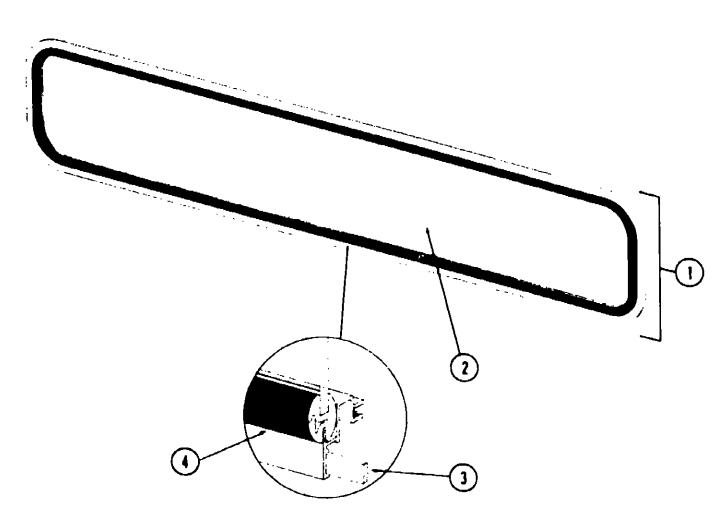


Key	Part Number	U/M	Description
1	042 <del>959-</del> 01-000	EA	
2	041392-01-000	ÉA	Glass - 1/8" x 19.61" x 33.25"
3	002285-01-000	FT	Filler - Weatherstrip - Black
4	020395-01-000	EA	Slip - Pull Ring - Escape Window
5	004363-01-000	FŤ	Tape - Foam - 3/16" x 1/2" - Gray
6	002282-01-000	FŤ	Weatherstrip125" - Black
•	042027-02-000	EA	Frame - Inside - Escape Window - 23" x 36" (not included in assembly)
•	006199-01-000	EA	- ·
•	Mad Huntraled		•

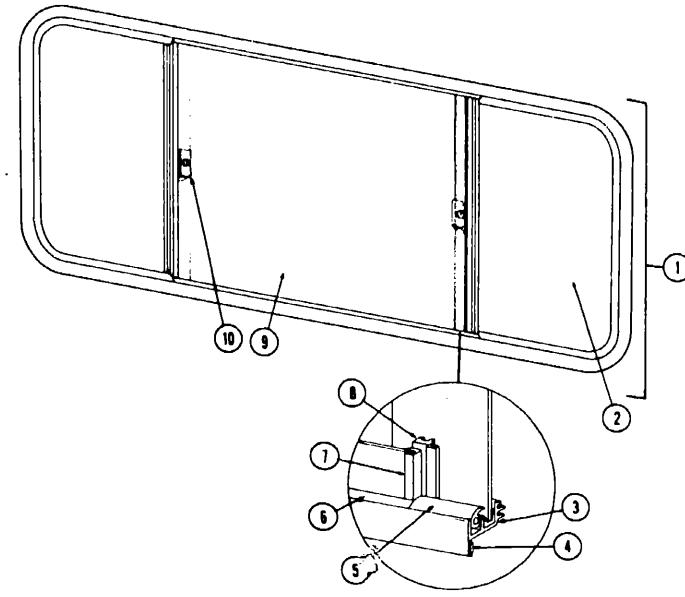
#### 1978 WINNEBAGO TABLE OF CONTENTS

WD420RG	A-1 - B-12
WD423RB	B-13 - D-2
WC525RB J2	D-3 - E-16
WDF23RG	E-17 - G-6
WDF26RT	G-7 - H-24
WD424RH	I-1 - J-16
WDU32RU	J-17 - L-6

loor Plan	D3 - D-4
Accessories Group	D-5 - D-6
lath Group	D-7 - D-6
Chassis Group	D-0
Curtain, Cushion & Pad Group	D-10-D-14
Dinette Group	D-15
Orlver's Compartment Group	D-16
lectrical Group	D-17 - D-18
Exterior Body Group	D-19 - D-22
Salley Group	D-23
leating & Air Conditioning Group	D-24
nterior Finish Group	E-1 - E-2
_P Group	E-3
Lounge Group	E-4
Nater & Sewage Group	E-5
Window, Vent & Exterior Door Group	E-6 - E-16



Key	Part Number	U/M	Description
1	041936-01-000	EA	Window Asm Front Picture - 14" x 69" - Black (w/o Inside frame)
2	002200-02-000	EA	Glass - TP - Picture Window
3	004363-01-000	FT	Tape - Sealer - 3/16" x 1/2" Foam
4	002261-01-000	FT	Weatherstrip - Self Seal06" Panel x 3/16" Black
•	037845-01-000	FT	
•	041938-01-000	EA	Frame - Inside - Picture Window (not included in assembly)
•	Not Hustraled		, , , , , , , , , , , , , , , , , , , ,

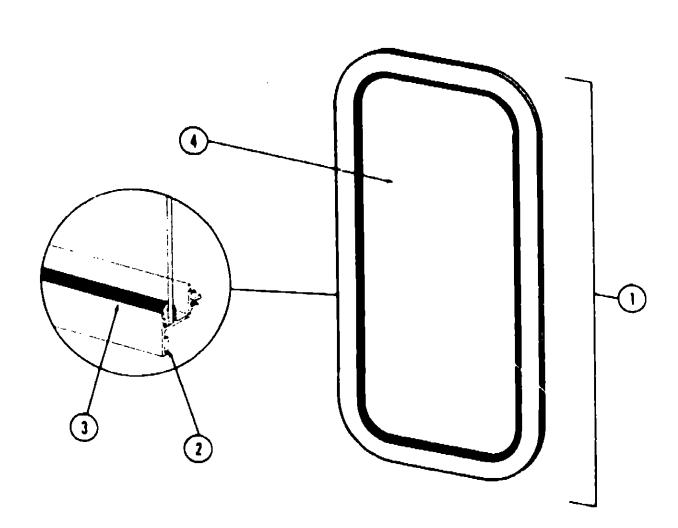


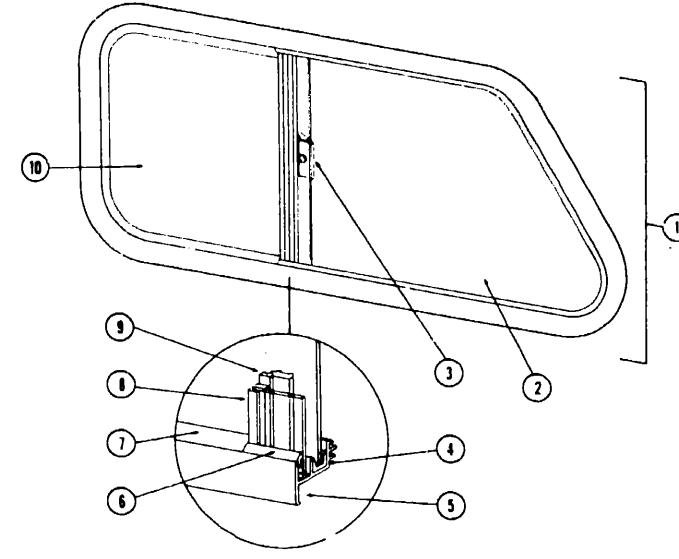
Key	Parl Number	U/M	Description
1	048630-08-000	EA	
2	047822-01-000	EA	Glass - Sliding - 3/16" x 24" x 21.03"
3	042077-01-000	FT	
4	004363-01-000	FT	
5	041928-02-000	FT	
6	050218-02-000	FT	
7	002389-03-201	EA	_ •
8	041894-04-000	EA	Mullion - Silder Window - 25"
9	002188-02-000		Glass - 3/16" x 24" x 25.50" - Stationary
10	047369-01-700		Latch - Window - Plastic
•	042133-04-000	EA	
•	023713-02-000	EA	<u>-</u>
•	002296-01-000	FT	
•	002293-01-000	SF	Screen - Window - 26" - Gray
•	Not illustrated		contact to willy

#### 1978 WINNEBAGO TABLE OF CONTENTS

WD420RG	A-1 - B-12
WD423RB	B-13 · D-2
WC525RB J2	D-3 - E-16
WDF23RG	E-17 - G-6
WDF26RT	G-7 - H-24
WD424RH	I-1 - J-16
WDU32RU	J-17 - L-6

· loor Plan	D3 - D-4
Accessories Group	D-5 - D-6
Bath Group	D-7 - D-8
Chassis Group	D-9
Curtain, Cushion & Pad Group	D-10 - D-14
Dinette Group	D-15
Driver's Compartment Group	D-16
Electrical Group	D-17 - D-18
Exterior Body Group	D-19 - D-22
Galley Group	D-23
Heating & Air Conditioning Group	D-24
nterior Finish Group	E-1 - E-2
LP Group	E-3
Lounge Group	E-4
Water & Sewage Group	E-5
Window, Vent & Exterior Door Group	E-6 - E-16





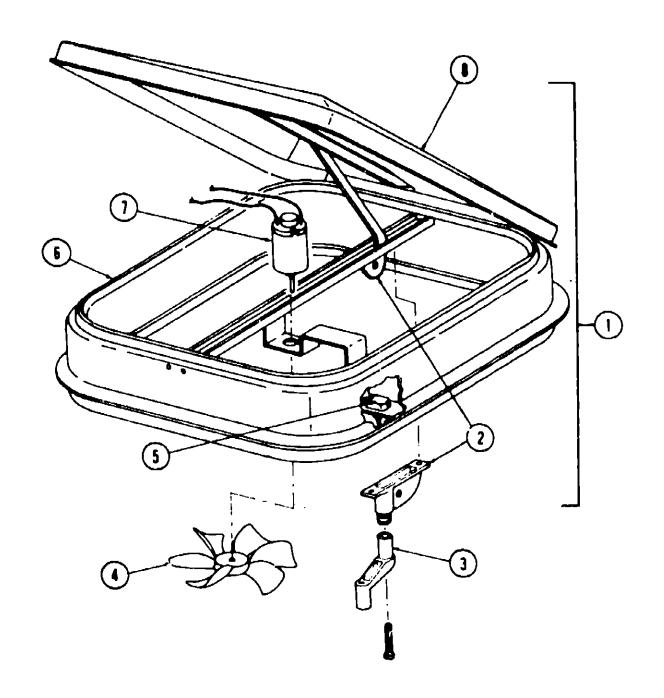
#### 1978 WINNEBAGO TABLE OF CONTENTS

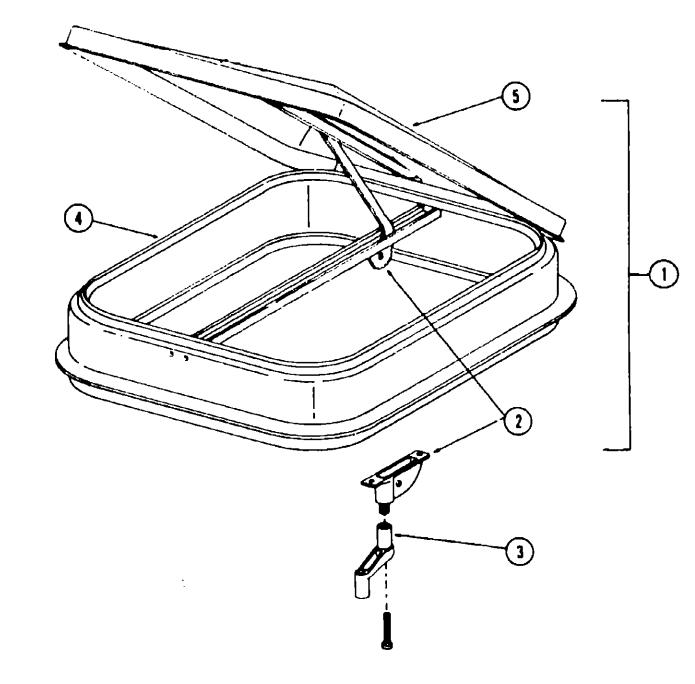
WD420RG	A-1 - B-12
WD423RB	B-13 - D-2
WC525RB J2	D-3 - E-16
WDF23RG	E-17 - G-6
WDF26RT	G-7 - H-24
WD424RH	I-1 - J-16
WDU32RU	J-17 - L-6

Floor Plan	D3 - D-4
Accessories Group	D-5 - D-6
Bath Group	D-7 - D-8
Chassis Group	D4
Curtain, Cushion & Pad Group	D-10 - D-14
Dinette Group	D-15
Driver's Compartment Group	D-10
Electrical Group	D-17 - D-10
Exterior Body Group	D-19 - D-2
Galley Group	D-2
Heating & Air Conditioning Group	D-24
Interior Finish Group	E-1 - E-
LP Group	E-:
Lounge Group	Ē-
Water & Sewage Group	Ē-
Window, Vent & Exterior Door Group	E-6 - E-10
== = = = =	1

	Part Number	U/M	Description
1	041875-06-000		Window Asm Picture - 13" x 20" (w/o inside frame)
2	004363-01-000		Tape - Foam - 3/16" x 1/2" - Gray
3	002309-02-000		Spline - Glass - 1/8" Black
4	002203-01-000		Glass - TP - 1/8" x 12" x 19"
•	041695-09-000		Frame - Window - Inside - 13" x 20" (not included in assembly)
•	Net Mederical		The state of the s

Key	Part Number	U/M	Description
1	048632-03-000	ĒA	Window Asm Bunk - Stanted Stider - Right - Black
	048632-04-000	EA	(w/o Inside Frame) Window Asm Bunk - Slanted Stider - Left - Black (w/o Inside Frame)
2	040919-01-000	EA	_
3	047369-01-700	_	Latch - Window - Plastic - w/Fastener
4	002324-01-000	FT	
5	004363-01-00G	FT	The state of t
6	002309-02-000	FT	
7	024096-02-000	FT	
â	002390-03-200	ĒÀ	
9	041894-07-000	EA:	THE PARTY OF THE P
_		EA	Glass - 1/8" x 11.96" x 11.81" - Gray - Sliding
•	040916-03-000	EA	Frame - Window - Inside - Bunk Slant - Left (not included in assembly)
•	040916-04-000	EA	
•	023713-02-000	EA	
•	002298-01-000	FT	
.•	002291-01-000	SF	Screen - Gray - Window - 16"
•	Not Mustrated	-	and the second s





1972	WC525PR	J2 INDEX

1978 WINNEBAGO TABLE OF CONTENTS

A-1 - B-12 B-13 - D-2 D-3 - E-16 E-17 - G-6 G-7 - H-24 I-1 - J-16 J-17 - L-6

WD420RG WD423RB WC525RB J2 WDF23RG WDF26RT WD424RH

WDU32RU

Floor Plan	D3 - D-
Accessories Group	D-5 - D-
Bath Group	D-7 - D-
Chassis Group	D-4
Curtain, Cushion & Pad Group	D-10 - D-1
Dinette Group	D-1:
Driver's Compartment Group	D-1
Electrical Group	D-17 - D-1
Exterior Body Group	D-19 - D-2
Galley Group	D-2
Heating & Air Conditioning Gro	uo D-2
Interior Finish Group	E-1 - E-
LP Group	E٠
Lounge Group	Ē.
Water & Sewage Group	Ē-
Window, Vent & Exterior Door C	<del>-</del>

ey.	Parl Number	U/M	Description
ī	048789-01-000	EA	Vent Asm. Roof - Powered - w/o Screen
2	009440-01-000	EA	
3	009439-01-000	EA	Crank - Roof Vent
4	048649-01-000		Fan - Blade - 6" Plastic
5	008195-01-000		Switch - Push Button - 12 Volt
6	002825-01-000		Weatherstrip - Roof Vent
7	048648-01-000		Motor - 12 Voit
8	046825-01-000		Cover - Plastic - Roof Vent
•	048685-01-000		Screen Asm Powered Roof Vent - Clear Anod.
			(not included in assembly)
•	048895-03-000	EA	· · · · · · · · · · · · · · · · · ·

1	048835-01-000
2	009440-01-000
3	009439-01-000
4	002825-01-000
5	046625-01-000
•	016335-01-000
•	016335-03-000
•	Not Hustrated

7	Part reconsists	U/III	Description
1	048835-01-000	EA	Vent Asm Roof - Nonpowered - w/o Screen
2	009440-01-000	EA	Gear - Arm - Roof Vent
3	009439-01-000	EA	Crank - Roof Vent
4	002825-01-000	FT	Weatherstrip - Roof Vent
5	046825-01-000	EA	Cover - Plestic - Roof Vent
•	016335-01-000	EA	Screen Asm Non Powered Roof Vent - Clear Anod. (not included in assembly)
•	016335-03-000	EA	Screen Asm Non Powered Roof Vent - Beige (not included in assembly)

#### WINDOW, VENT AND EXTERIOR DOOR GROUP (CONTINUED) (12)(14) (1) (5) 16 U/M Parl Number 10 002181-02-000 Glass - Picture Window - 3/16" x 12" x 24" - Gray Frame - Window - Inside - 13" x 25" Brown 041696-04-000 11 053170-01-000 Door Asm. - Screen 13 Seal - Vinyl - Flex U Channel - Brown 041791-01-000 FT 053169-03-000 Door Asm. - Radius Entry w/Screen Door 053171-01-000 Jamb Asm. - Entry Door 14 039737-02-000 Frame - Entry Door - (Bottom Portion Only) Slider - Screen Door - Brown Plastic 15 015580-01-000 039736-02-000 Frame - Entry Door - (Except Bottom Portion) 002293-01-000 Screen - Window - 26" - Gray Hinge - Entry Door (3 used per door) Cap - Screen Door - Brown Plastic 039674-01-000 Holder Asm. - Entry Door 039520-01-000 Lock Asm. - Radius Entry Door - Lynor 052166-01-000 015581-01-000 045017-01-700 Lock Cylinder w/Keys - Lynor EA 043176-01-000 Hedlok II - 3/4" Diameter - Screw Mount Striker - Entry Door Lock 039539-01-000 EA (Retains Screen Door to Entry Door 036979-01-000 Plate - Lock - Interior - Including Inside Handle 049797-01-000 Hedlok II - 1" - Diameter - Screw Mount 041875-04-000 Window Asm. - Picture - 13" x 25" - Black Anod. (Retains Screen Door to Entry Door) (inside frame not included in assembly) Striker - Screen Door 018019-01-000 004363-01-000 Tape - Foam - 3/16" x 1/2" - Gray 039863-01-000 Catch Asm. - Single Roller w/Strike - Screen Door 002318-02-000 FT Spline - Glass - .18" Black 051390-01-000 Seel - Bulb - Rubber E-13 039600-03-000 Tubing - Polybutyl - 3/8" O.D. - Jamb Not librated

#### 1978 WINNEBAGO TABLE OF CONTENTS

•	
WD420RG	A-1 - B-12
WD423RB	B-13 - D-2
WC525RB J2	D-3 - E-16
WDF23RG	E-17 - G-6
WDF26RT	G-7 - H-24
WD424RH	I-1 - J-16
WDU32RU	J-17 - L-6

Floor Plan	D3 - D-4
Accessories Group	D-5 - D-6
Bath Group	D-7 - D-8
Chassis Group	D-9
Curtain, Cushion & Pad Group	D-10-D-14
Dinette Group	D-15
Driver's Compartment Group	D-16
Electrical Group	D-17 - D-18
Exterior Body Group	D-19-D-22
Galley Group	D-23
Heating & Air Conditioning Group	D-24
Interior Finish Group	E-1 - E-2
LP Group	E-3
Lounge Group	E-4
Water & Sewage Group	E-5
Window, Vent & Exterior Door Group	E-6 - E-16

#### VENTS

Key	Part Number	U/M	Description
•	009407-01-000	EA	Frame - Base - Refrigerator Vent (w/o cover
	039778-01-000	EA	Cover - Vent - Refrigerator - Plastic
	049352-02-000	EA	Vent - Stove Hood - Outside - Beige

#### ACCESS DOORS

Key	Part Number	U/M	Description
•	044210-02-000	EA	Door Asm 6" x 10" - Power Cord - Beige Plastic w/Quarter Turn Latch
	043942-01-000	EA	Latch - Quarter Turn - Power Cord Door
	037804-20-000	EA	Door Asm Battery - Beige w/Twist Type Lock
	037804-13-000	EA	Door Asm Luggage - Beige w/Key Type Locks
	055041-01-000	EA	Door Asm Storage - Right - Beige w/Key Type Locks
	054271-04-000	EA	Door Asm Refrigerator Access - Beige w/Twist Type Locks
	052009-02-000	EA	Door Asm, - Water Hezter Access - Beige
	016945-02-000	EA	Holder Asm Luggage or Battery Door
	047305-01-000	EA	Lock Asm Key Type w/Clip
	052950-01-700	EA	Lock Asm Twist Type - w/Clip
	052179-04-000	EA	Door Asm Generator - Beige w/Twist Lock

#### 1978 WINNEBAGO ABLE OF CONTENTS

VD420RG	A-1 - B-12
VD423RB	B-13 - D-2
NC525RB J2	D-3 - E-16
NDF23RG	E-17 - G-6
NDF26RT	G-7 - H-24
VD424RH	I-1 - J-16
VDU32RU	J-17 - L-6

## .1978 WC525RB J2 INDEX

Floor Plan -	D3 - D-4
Accessories Group	D-5 - D-6
Bath Group	D-7 - D-8
Chassis Group	D-9
Curtain, Cushion & Pad Group	D-10 - D-14
Dinette Group	D-15
Driver's Compartment Group	D-16
Electrical Group	D-17 - D-18
Exterior Body Group	D-19 - D-22
Galley Group	D-23
Heating & Air Conditioning Group	D-24
Interior Finish Group	E-1 - E-2
LP Group	É-3
Lounge Group	E-4
Water & Sewage Group	E-5
Window, Vent & Exterior Door Group	E-6 - E-16

E-15